

2022 WILEO GAME NOTES

G-N AT HOME

GAME CENTER

GAME TEN // SATURDAY, NOVEMBER 12, 2022 // FOX // NOON ET OHIO STADIUM (102,780) // COLUMBUS, OHIO



TELEVISION: FOX

Gus Johnson (pbp), Joel Klatt (analyst), Jenny Taft (sideline)



RADIO: Indiana Hoosier Sports Network Don Fischer (pbp), Rhett Lewis (analyst), Joe Smith, John Herrick



SIRIUS/ONLINE: XM (98 OR 205) // SXM APP (968)

INDIANA **HOOSIERS**

Ranking (AP/Coaches/CFP). NR/NR/NR Last Game. . L, 14-45 vs. No. 16/16 Penn State Career Record (Year) 29-38 (6th) Record at IU (Year) Same



N-3 ON THE ROAD

OHIO STATE BUCKEYES

Ranking (AP/Coaches/CFP). 2/2/2 Last Game. W, 21-7 at Northwestern Head Coach Ryan Day Record at OSU (Year) Same

2022 SCHEDULE



ILLINOIS // W, 23-20 // 44,357 Memorial Stadium // Bloomington, Indiana // FS1



IDAHO // W, 35-22 // 46,785 Memorial Stadium // Bloomington, Indiana // BTN



WESTERN KENTUCKY // W, 33-30 (OT) // 48,952 Memorial Stadium // Bloomington, Indiana // BTN



at RV/RV CINCINNATI // L, 24-45 // 38,464 Nippert Stadium // Cincinnati, Ohio // ESPN2



at NEBRASKA // L, 21-35 // 86,804 Memorial Stadium // Lincoln, Nebraska // BTN



NO. 4/4 MICHIGAN // L, 10-31 // 50,805 Memorial Stadium // Bloomington, Indiana // FOX



RV/RV MARYLAND // L. 33-38 // 41.154 Memorial Stadium // Bloomington, Indiana // ESPN2



at RUTGERS // L, 17-24 // 43,255 SHI Stadium // Piscataway, New Jersey // BTN



NO. 16/16/15 PENN STATE // L, 14-45 // 45,142 Memorial Stadium // Bloomington, Indiana // ABC



at No. 2/2 OHIO STATE // Noon // FOX Ohio Stadium // Columbus, Ohio



at MICHIGAN STATE



Spartan Stadium // East Lansing, Michigan



Memorial Stadium // Bloomington, Indiana

SETTING THE SCENE

- Indiana (3-6, 1-5 B1G) will face off with No. 2/2 Ohio State (9-0, 6-0 B1G) on the muddy banks of the Olentangy on Saturday with Big Noon Kickoff on site. The Hoosiers and Buckeyes will kick off at Noon inside Ohio Stadium (102,780; Field Turf) on FOX.
- The Hoosiers and Buckeyes will meet for the 96th time in program history and the 63rd time in Columbus. The last meeting in Ohio Stadium was a one-possession setback to the Buckeyes, 42-35, in 2020.

MORE ON PAGE 3

• Saturday's game continues a streak of five opponents in a seven-game stretch that are ranked or receiving votes in the top 25.

NEWS & NOTES

• Cornerback Tiawan Mullen pulled in his second interception of the season against No. 16/16 Penn State and grabbed the team lead in career takeaways with his 11th forced takeaway in four seasons.

MORE ON PAGE 13

• Running back Jaylin Lucas returned the opening kickoff at Rutgers for a touchdown to mark the first IU kickoff return for a score since 2012 and the first return of the opening kickoff for a score since 2009. Lucas also led the FBS in kick return yardage during Week 8 and currently sits No. 6 the FBS in kickoff return average (28.2 ypkor).

MORE ON PAGE 8

• Running back Josh Henderson has scored at least one touchdown in five of the last eight games for Indiana. He has rushed for three and caught three passing touchdowns, including one of each versus Maryland for his first career multi-touchdown game.

MORE ON PAGE 8

- Head coach Tom Allen is on pace to join a select group of coaches in IU history, as he is one victory away from the 30-win mark. **MORE ON PAGE 4 & 19**
- Place kicker Charles Campbell continues to move up the career field goals made and scoring charts at IU. He sits among the top 10 in field goals made (No. 8; 37) and extra points made (No. 10; 66), and the top 15 in career scoring (No. 14; 177).

MORE ON PAGE 4 & 11

• Outside linebacker Dasan McCullough is tied for the lead among all FBS true freshmen in tackles for loss or no gain, and is tied for No. 3 in sacks and defensive stops (solo tackle or sack that led to an offensive failure) per Pro Football Focus.

- For the second straight season, the Indiana special teams units have blocked multiple kicks in a year for special teams coordinator Kasey Teegardin. The two blocked field goals in 2022 mark the seventh and eighth blocked kicks in that span. **MORE ON PAGE 11**
- Running backs **Shaun Shivers** and Henderson became the first pair of running backs with receiving touchdowns in the same game since 2001 when they each hauled in touchdown passes at Cincinnati.

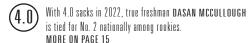
BY THE NUMBERS





MORE ON PAGE 15









GAME WEEK MEDIA SCHEDULE

MONDAY

Noon Weekly Press Conference Zoom

Noon - Tom Allen 12:30 - Bell/Wilt

TUESDAY

No media availability **11:15 a.m.**Student-Athlete Availability
(Football Team Room)

Student-Athletes can be requested through Jeff Keag

WEDNESDAY

7:05 p.m. Inside Indiana Football w/ Tom Allen at Southern Stone

THURSDAY 11:30 a.m.

Tom Allen Press Conference Zoom

Contact Jeff Keag for Zoom information

FRIDAY

No media availability

Indiana at Ohio State Ohio Stadium

Noon

Head coach Tom Allen and selected student-athletes will be available following the game.

SATURDAY

MEDIA INFORMATION

STRATEGIC COMMUNICATIONS CONTACTS

Senior assistant athletic director for strategic communications and football contact <code>Jeff Keag</code> (812-855-6209 office, 812-219-2925 cell, <code>jkeag@indiana.edu</code>) and assistant director of strategic communications <code>Greg Campbell</code> (812-856-2939 office, 814-876-0824 cell, <code>campbeg@iu.edu</code>) handle all media requests for the Indiana football program.

WEEKLY PRESS CONFERENCE

Indiana head coach **Tom Allen** will hold his weekly press conference every Monday during the regular season at 11 a.m. ET in the Henke Hall of Champions.

Selected student-athletes will be available at 11:20 a.m., followed by Allen at Noon. Offensive coordinator/quarterbacks **Walt Bell** and defensive coordinator/linebackers **Chad Wilt** will follow Allen at 12:30 and 12:45, respectively.

Lunch will be provided. Live streaming will be made available on IUHoosiers.com and a transcript will be provided by ASAP Sports.

PRACTICE SCHEDULE

Practices are closed to the media. Requested coaches and studentathletes will be available in the Football Team Room in the North End Zone complex for post-practice interviews on Tuesdays.

Allen, Bell, Wilt, and student-athletes made available at Monday's press conference will not be available.

INTERVIEW REQUESTS

All student-athlete and coaching staff interview requests should be directed to **Jeff Keag**. Requests for post-practice interviews should be made at least 24 hours in advance. Personal phone numbers will not be made available to media. Student-Athletes have been instructed not to conduct interviews when contacted without prior approval from the strategic communications staff. Please contact Keag if you would like to contact student-athlete family members.

POST-GAME INTERVIEW POLICY

The Indiana locker room is closed at all times. A strategic communications staff member will collect student-athlete requests in the press box midway through the fourth quarter. Requested student-athletes will be available in the weight room of the North End Zone Complex immediately following head coach Tom Allen's post-game press conference.

Allen will be available in the Football Team Room of the North End Zone Complex following his post-game radio duties. Post-game interviews on the road will be held in accordance with the host school's procedures.

CREDENTIALS

Working credentials for the 2022 Indiana football season must be requested at clients.sportssystems.com/clients/indiana.

Credentials may be mailed to a provided address. To guarantee that your credential is mailed in a timely fashion, your request should be made 10 days prior to the game. All requests made during the week of the game will be held at media will call, which is located at ticket booth No. 3 located on the west side of Memorial Stadium and opens three hours prior to kickoff.

IUHOOSIERS.COM

IUHoosiers.com is the official web site of the Indiana football program. This is the best and most efficient way for media wishing to receive updated information on Indiana football.

SOCIAL MEDIA

Follow Indiana Football on Twitter and Instagram (@IndianaFootball) and Facebook (facebook.com/IndianaFootball). Head coach **Tom Allen** is on Twitter (@CoachAllenIU) and Facebook (facebook.com/CoachAllenIU).

QUICK FACTS

UNIVERSITY FACTS

Location
Population
Founded
Joined Big Ten
First Year of Big Ten Football
Enrollment
Nickname
Colors
Marching Band Marching Hundred
President
Director of Athletics Scott Dolson
Senior Woman Administrator
Faculty Representative
Ticket Office Phone
Website
Twitter
Facebook/Instagram

HEAD COACH

Head Coach	Tom Allen
Alma Mater	. (Maranatha Baptist '92; Indiana '02)
Career Record (Yrs)	29-38 (Sixth Year)*
Record at Indiana (Yrs) .	
*Coachad in the 2016 Factor	Farme Rowl

*Coached in the 2016 Foster Farms Bow

COACHING STAFF

Craig Johnson - Associate Head Coach/Running Backs Brandon Shelby - Assistant Head Coach/Cornerbacks Walt Bell - Offensive Coordinator/Quarterbacks Rod Carey - Run Game Coordinator/Offensive Line Adam Henry - Co-Offensive Coordinator/Wide Receiver

Jason Jones - Safeties Paul Randolph - Defensive Line

Kasey Teegardin - Special Teams Coordinator/Outside Linebackers

Chad Wilt - Defensive Coordinator/Linebackers

Kevin Wright - Tight End

STRATEGIC COMMUNICATIONS

FUULDATI CUITACE			-			-			Jeli keay
Office Phone									812-855-6209
Cell Phone									812-219-2925
Email									jkeag@indiana.edu
Secondary Contact									Greg Campbell
Office Phone									812-856-2939
Cell Phone									814-876-0824
Email									. campbeg@iu.edu
Fax									812-855-9401
Press Box Phone .									812-855-2754

Joff Voor

TEAM INFORMATION

Offensive Formation								. [۷l	ultiple
Defensive Formation								. 1	۷ı	ultiple
Letterwinners Returning/Lost										50/45
Offense										24/17
Defense										20/26
Special Teams										. 4/2
Starters Returning/Lost										14/12
2021 Overall Record										. 2-10
2021 Big Ten Record/Finish						0-	.9,	/7	th	(East)

collegepressbox

COLLEGEPRESSBOX.COM is the official media website for FBS football. Access and download game notes, quotes, statistics, media guides, headshots, logos and more for each conference and its member institutions, postseason games, awards and the College Football Playoff. Register for access at collegepressbox.com/register.

OHIO STATE: PAST AND PRESENT



INDIANA HOOSIERS

3-6, 1-5 B1G (Home: 3-3, Away: 0-3)

2022 STATISTICAL LEADERS

Passing	Connor Bazelak 208-of-379, 2,099 yds, 12 TD/9 INT
Rushing	Shaun Shivers 106 for 399 yds, 4 TD
_	Josh Henderson 63 for 286 yds, 3 TD
Receiving	Cam Camper
ŭ	Emery Simmons
	Josh Henderson 18 for 232 yds, 3 TD
Tackles	Aaron Casey, LB 70 tkls, 9.0 TFL, 1.5 sack, 2 FF
	Cam Jones, LB 55 tkls, 3.0 TFL, 2.0 sack, 1 FF, 1 FR
	Bradley Jennings Jr., LB 51 tkls, 4.5 TFL, 5 PBU
Sacks	Dasan McCullough, OLB 4.0
ouono	Noah Pierre, DB
Interceptions	
Scoring	Charles Campbell, K
ocorning	Josh Henderson, RB
	Shaun Shivers, RB
	AJ Barner, TE
	Cam Camper, WR
	Jaylin Lucas, RB
	D.J. Matthews Jr., WR 12 pts

OHIO STATE BUCKEYES

9-0, 6-0 B1G (Home: 6-0, Away: 3-0)

2022 STATISTICAL LEADERS

Passing Rushing	C.J. Stroud 169-of-249, 2,453 yds, 29 TD/4 INT Miyan Williams 102 for 636 yds, 12 TD TreVeyon Henderson
Receiving	Marvin Harrison Jr. 53 for 834 yds, 10 TD Emeka Egbuka 49 for 794 yds, 7 TD Julian Fleming 20 for 361 yds, 6 TD
Tackles	Tommy Eichenberg, LB 85 tkls, 8.0 TFL, 2.5 sacks J.T. Tuimoloau, DE 19 tkls, 7.5 TFL, 2.5 sacks, 2 INT Lathan Ransom, S 45 tkls, 1.0 TFL, 1 INT, 1 FF
Sacks	Mike Hall Jr., DT 4.5 Javontae Jean-Baptiste, DE 3.5
Interceptions	Tanner McCalister, S
Scoring	Noah Ruggles, K 82 pts
•	Miyan Williams, RB
	Marvin Harrison Jr., WR 60 pts
	Emeka Egbuka, WR 54 pts
	Juliam Fleming, WR
	TreVeyon Henderson, RB



NATIONAL RANKINGS

3

Indian	а	Category	Ohio	State
Avg.	NCAA Rank		NCAA Rank	Avg.
329	112	Total Offense	14	484.1
78.7	129	Rushing Offense	32	193.2
250.3	55	Passing Yards Gained	19	290.9
23.3	100	Scoring Offense	1	45.8
422.3	104	Total Defense	6	271.8
157.9	83	Rushing Defense	13	105.9
264.4	108	Passing Yards Allowed	7	165.9
32.2	114	Scoring Defense	8	15.8
-0.56	100	Turnover Margin	7	1
0.361	96	3rd Down Conversion Pct	24	0.468
0.333	115	4th Down Conversion Pct	3	0.857
0.765	105	Red Zone Offense	2	0.977
8.0	38	Red Zone Defense	89	0.867
182	74	First Downs Gained	34	210
200	96	First Downs Allowed	5	124
5.33	31	Fewest Penalties Per Game	25	5.11
24:19	131	Time of Possession	61	30:12
56.8	126	PFF Offensive Grade	3	93.2
70.8	100	PFF Defensive Grade	4	93.8
		PFF Special Teams Grade		

LAST MEETING

	10	20	30	40	F
	14	30	7	3	54
(III)	7				7

GAME 7 \\ OCTOBER 23, 2021 MEMORIAL STADIUM \\ BLOOMINGTON, IND.

1st	09:50 OSU Williams 11 yd run (Ruggles kick) 12 plays, 75 yards, TOP 5:10	7-0
	02:58 IND Hendershot 7 yd pass from Tuttle (Campbell	,
	15 plays, 75 ayrds, TOP 6:52 01:25 OSU Henderson 21 yd run (Ruggles kick)	7-7
	5 plays, 75 yards, TOP 1:33	14-7
2nd	12:47 OSU Henderson 14 yd pass from Stroud (Ruggles	kick)
	6 plays, 51 yards TOP 2:43	21-7
	10:11 OSU Safety	
		23-7
	08:24 OSU Olave 16 yd pass from Stroud (Ruggles kick)	
	5 plays, 39 yards, TOP 1:35	30-7
	05:45 OSU Henderson 6 yd run (Ruggles kick)	
		37-7
	00:31 OSU Ruckert 14 yd pass from Stroud (Ruggles kid	k)
	, ,	44-7
3rd	01:15 OSU Ruckert 2 vd pass from Stroud (Ruggles kick)
3rd	01:15 OSU Ruckert 2 yd pass from Stroud (Ruggles kick 10 plays, 78 yards, TOP 5:04) 51-7
	10 plays, 78 yards, TOP 5:04	,
3rd 4th	10 plays, 78 yards, TOP 5:04 08:49 OSU Ruggles 26 yd field goal	,

First Downs	0SU 31	IND 10
Rushing Attempts-Yards (Net)	32-187	37-34
Passing Yards (Net)	352	80
Att-Comp-Int	37-28-0	17-8-0
Total Offensive Plays-Yards	69-539	54-114
Fumble Returns-Yards		
Punt Returns-Yards	1-20	1-0
Kickoff Returns-Yards	1-42	2-33
Interception Returns-Yards		
Punts (Number-Avg)	2-40.0	6-42.0
Fumbles-Lost		3-0
Penalties-Yards	5-40	1-7
Possession Time	32:01	27:59
Third-Down Conversions	6-of-9	5-of-14
Fourth-Down Conversions		0-of-2
Red-Zone Scores-Chances	7-7	1-1
Sacks By: Number-Yards	5-19	1-11

RUSHING (Att-Yards): Ohio State- Henderson, TreVeyon 9-81; Williams, Miyan 8-60; Pryor, Evan 11-48; Stroud, C.J. 3-1; Miller III, Jack 1-minus 3. Indiana- Howland, Trent 5-17; Carr, Stephen 10-13; Childers, Chris 2-10; McCulley, Donaven 11-9; Ervin-Poindexter, Davion 1-7; Hewitt, Jacolby 1-6; Gremel, Grant 1-minus 6; Tuttle, Jack 4-minus 7; TEAM 2-minus 15.

PASSING (Att-Comp-TD-Yards): Ohio State- Stroud, C.J. 21-28-0-266; McCord, Kyle 5-6-0-51; Miller III, Jack 2-3-0-35. Indiana-Tuttle, Jack 4-7-0-41; McCulley, Donaven 1-6-0-30; Gremel, Grant 3-4-0-9

RECEIVING (Rec-Yards): Ohio State- Smith-Njigba, Jaxon 6-99; Wilson, Garrett 5-59; Ruckert, Jeremy 5-47; Harrison Jr., Marvin 2-34; Egbuka, Emeka 2-29; Olave, Chris 2-24; Pryor, Evan 2-8; Stover, Cade 1-18; Henderson, TreVeyon 1-14; Booker, Chris 1-11; Royer, Joe 1-9. Indiana- Hendershot, Peyton 5-35; Fryfogle, Ty 1-30; Marshall, Miles 1-12; Swinton, Javon 1-3.

INTERCEPTIONS (INT-Yards): Ohio State- None. Indiana- None

FUMBLES (FR-Yards): Ohio State- None. Indiana- Tuttle, Jack 1-0; TEAM 1-0; Carr, Stephen 1-0.

SACKS (UA-A): Ohio State- Hamilton, Ty 1-0; Smith, Tyreke 1-0; Harrison, Zach 1-0; Tuimoloau, J.T. 0-1; Garrett, Haskell 1-0; Vincent, Taron 0-1. Indiana- McFadden, Micah 1-0.

TACKLES (UA-A): Ohio State- Eichenberg, Tommy 3-1; Shaw, Bryson 3-1; Mitchell, Teradja 2-2; Williams, Kourt 3-0; Sawyer, Jack 3-0; Ransom, Lathan 2-1; Cage, Jerron 1-2; Simon, Cody 1-2; Harrison, Zach 2-0; Hamilton, Ty 2-0; Williamson, Marc 2-0; Jackson, Antwuan 1-1; Hickman, Ronnie 0-2; Martinez, Camero 1-0; McCall, Demario 1-0; Banks, Sevyn 1-0; Kacherski, Cade 1-0; Jean-Baptiste, Javontae 1-0; Chambers, Steele 1-0; Williams, Tyleik 1-0; Cowan, Jacolbe 1-0; Smith, Tyreke 1-0; Harrison Jr., Ma 1-0; TEAM 1-0; Garrett, Haskell 1-0; Batsch, Ryan 1-0; Hall Jr., Mike 0-1; Gaoteote IV, Palaie 0-1; Tuimoloau, J.T. 0-1; Vincent, Taron 0-1. Indiana- Pierre, Noah 7-0; Williams, Jaylin 5-2; Layne, Raheem 5-1; McFadden, Micah 5-1; Fitzgerald, Bryant 3-2; Jones, Cam 4-0; Sanguinetti, Josh 2-0; Miller, James 2-0; Matthews, Devon 2-0; Casey, Aaron 2-0; Ziemba, Michael 2-0; Kramer, Weston 1-1; Bryant, Alfred 1-0; Hendershot, Peyton 1-0; Elliott, Demarcus 0-1; Person, C.J. 0-1; McCrary-Ball, Marcelino 0-1.

SERIES HISTORY

In Columbus	Ohio State leads, 78-12-5 Ohio State leads, 27-3-1 Ohio State leads, 49-9-4 Ohio State leads, 2-0
Longest Indiana Win Streak Longest Ohio State Win Streak	
Largest Margin of Victory Largest Margin of Defeat	
Most Points Scored	

Most Poi	nts Allowed			. 56 - 1957 & 198	3
Date	Winner - Score	Site	Date	Winner - Score	Site
10/23/21	Ohio State, 7-54	H	10/5/63	Ohio State, 0-21	Н
11/21/20	Ohio State, 35-42	Α	11/10/62	Ohio State, 7-10	Α
9/14/19	Ohio State, 10-51	Н	11/11/61	Ohio State, 7-16	Н
10/6/18	Ohio State, 26-49	Α	11/5/60	Ohio State, 7-36	A
8/31/17	Ohio State, 21-49	Н	11/7/59	Tied, 0-0	A
10/8/16	Ohio State, 17-38	Α	10/18/58	Ohio State, 8-49	Α
10/3/15	Ohio State, 27-34	H	10/19/57	Ohio State, 0-56	A
11/22/14	Ohio State, 27-42	A	11/9/56	Ohio State, 14-35	A
11/23/13	Ohio State, 14-42	Α	11/5/55	Ohio State, 13-20	A
10/13/12	Ohio State, 49-52	H	9/25/54	Ohio State, 0-28	A
11/5/11	Ohio State, 20-34	A	9/26/53	Ohio State, 12-36	Α
10/9/10	Ohio State, 10-38	Α	9/27/52	Ohio State, 13-33	Α
10/3/09	Ohio State, 14-33	Н	10/20/51	Indiana, 32-10	Α
10/21/06	Ohio State, 3-44	Α	10/14/50	Ohio State, 14-26	Н
10/22/05	Ohio State, 10-41	Н	10/1/49	Ohio State, 7-46	Α
10/23/04	Ohio State, 7-30	Α	10/16/48	Ohio State, 0-17	Н
10/25/03	Ohio State, 6-35	Н	1947	Indiana, 7-0	Α
9/28/2002	Ohio State, 17-45	Α	1944	Ohio State, 7-21	Α
9/29/2001	Ohio State, 14-27	Н	1943	Indiana, 20-14	Α
10/31/98	Ohio State, 7-38	Н	1942	Ohio State, 21-32	Α
10/18/97	Ohio State, 0-31	Α	1940	Ohio State, 6-21	Α
11/16/96	Ohio State, 17-27	Н	1939	Ohio State, 0-24	Α
11/18/95	Ohio State, 3-42	Α	1938	Ohio State, 0-6	Α
11/12/94	Ohio State, 17-32	Н	1937	Indiana, 10-0	Α
11/13/93	Ohio State, 17-23	Α	1936	Ohio State, 0-7	Α
11/14/92	Ohio State, 10-27	Н	1935	Ohio State, 6-28	Н
11/16/91	Ohio State, 16-20	Α	1934	Ohio State, 0-33	Α
10/13/90	Tied, 27-27	Н	1933	Ohio State, 0-21	Α
10/14/89	Ohio State, 31-35	Α	1932	Tied, 7-7	Α
10/8/88	Indiana, 41-7	Н	1931	Ohio State, 6-13	Н
10/10/87	Indiana, 31-10	Α	1930	Ohio State, 0-23	Α
10/11/86	Ohio State, 22-24	Н	1929	Tied, 0-0	Α
10/12/85	Ohio State, 7-48	Α	1928	Ohio State, 0-13	Н
11/3/84	Ohio State, 7-50	Α	1925	Ohio State, 0-7	Α
11/5/83	Ohio State, 17-56	Н	1924	Indiana, 12-7	Α
10/23/82	Ohio State, 25-49	Н	1917	Ohio State, 3-26	N @
10/24/81	Ohio State, 10-29	Α	1916	Ohio State, 0-46	Α
10/18/80	Ohio State, 17-27	Α	1915	Ohio State, 9-10	Α
10/11/79	Ohio State, 6-47	Α	11/7/14	Ohio State, 3-13	N @
11/18/78	Ohio State, 18-21	Н	11/1/13	Indiana, 7-6	Α
11/12/77	Ohio State, 7-35	Α	1905	Indiana, 11-0	Α
10/30/76	Ohio State, 7-47	Н	1904	Indiana, 8-0	Н
11/1/75	Ohio State, 14-24	Α	1903	Indiana, 17-16	Н
10/19/74	Ohio State, 9-49	Α	1902	Tied, 6-6	Α
10/20/73	Ohio State, 7-37	Н	1901	Indiana, 18-6	Α
12/21/72	Ohio State, 7-44	Α			
10/16/71	Ohio State, 7-27	Н			
11/5/66	Ohio State, 0-7	Α			
11/6/65	Ohio State, 10-17	A			
		A	@ - Game n	nlaved in Indianapolis. In	d.
10/3/64	Ohio State, 9-17	Α	@ - Game p	nlayed in Indianapolis, In	d.

TEAM NOTES

L-E-O EQUATES TO W-I-N

Indiana head coach ${f Tom~Allen}$ is closing in on 30 career wins as the frontman for the Hoosiers, a feat accomplished by six other IU head coaches in program history.

Over the first five seasons, Allen's 26 wins were tied for the most by a Hoosier head coach with the program's all-time winningest coach, **Bill Mallory**.

Allen is on pace to join some legendary names on IU's list, which includes College Football Hall of Famer *Alvin "Bo" McMillin* and legendary college football coach/personality *Lee Corso*.

Overall			First Five
Wins	Head Coach	Years	Seasons
69	Bill Mallory	1984-96	26
63	Alvin "Bo" McMillin	1934-47	18
41	Lee Corso	1973-82	15
35	James M. Sheldon	1905-13	21
33	James H. Horne	1898-1904	23
31	John Pont	1965-72	22
29	Tom Allen	2016-presen	t 26

O CAPTAIN! MY CAPTAIN!

When Walt Whitman penned his famous metaphoric poem he wasn't referring to fall football camp when he said "our fearful trip is done," but the five captains for Indiana are ready to win the sought after prize.

Tight end AJ Barner, linebacker Cam Jones, safety Devon Matthews, cornerback Tiawan Mullen and quarterback Jack Tuttle each earned the honor from their teammates.

While four of them are first-time captains, Jones becomes just the third Indiana football student-athlete to serve as team captain three times, joining **Antwan Randle EI** (1999-2000-01) and **Emmett King** (1895-96-97)

BIG DEBUTS

A pair of newcomers wrote their names into the Indiana record books on Friday (Sept. 2) against Illinois, as quarterback **Connor Bazelak** and wide receiver **Cam Camper** each had record-setting debuts.

For Camper, his 156 yards receiving are the most by an Indiana pass catcher in a debut in program history. He caught 11 passes, six that went for a first down, with three coming on the game-winning drive late in the fourth quarter.

Bazelak threw for 330 yards and completed 28 passes with one touchdown. His 330 yards passing are the most in a debut since **Antwaan Randle EI** threw for 385 against Western Michigan on September 12, 1998.

LEO, 3-0

Indiana improved to 3-0 on the season with its second come-frombehind victory of the season versus Western Kentucky on Sept. 17. It is the 19th time in IU history that a team began a season 3-0 and the third time under head coach **Tom Allen**.

Allen started the 2020 season with a 4-0 mark and the 2018 season with a 3-0 record. Prior to Allen, IU had started just two seasons 3-0 or better since 2010.

CENTURY MARK DUO

Indiana has been know for some bruising running backs in the past, but in the season opener against Illinois it was the receivers that stole the show. Junior **Cam Camper** (156 yards) and graduate student **D.J. Matthews**Jr. (109 yards) became the 14th IU duo to rack up 100 receiving yards in the same game and first since Nick Westbrook (109 yards) and J-Shun Harris II (104 yards) against Ohio State in 2018.

Kentucky (9/21/91) Northwestern (10/12/91) Michigan State (10/3/92) Ball State (9/13/1997) Nicholls State (9/10/05) Ball State (11/3/07) Arkansas State (10/16/10) lowa (11/3/12) Rutgers (11/17/15)

Wake Forest (9/24/16) at Maryland (10/28/17) at Purdue (11/25/17) at Ohio State (10/6/18) Illinois (9/2/22) Scott McGowan (113) & Thomas Lewis (108)
Thomas Lewis (123) & Scott McGowan (115)
Eddie Baety (120) & Scott McGowan (106)
O.J. Conner (140) & Dorian Wilkerson (130)
James Hardy (122) & Jahkeen Gilmore (107)
Ray Fisher (134) & James Hardy (122)
Damarlo Belcher (121) & Tendon Doss (103)
Cody Latimer (113) & Kofi Hughes (110)
Ricky Jones (119), Simmie Bobbs Jr. (107) &
Mitchell Paige (100)
Ricky Jones (208) & Nick Westbrook (120)
Simmie Cobbs Jr. (138) & Whop Philyor (127)
Taysir Mack (132) & Simmie Cobbs Jr. (105)
Nick Westbrook (109) & J-Shun Harris II (104)

Cam Camper (156) & D.J. Matthews Jr. (109)

CAMPBELL KICKIN' IT

Charles Campbell has been the primary place kicker for the Hoosiers since the start of the 2020 season and in that span has pushed his name among some of the best to do it in Bloomington.

In 30 career appearances, Campbell has made 37 field goals (1.23 fgpg) to sit among the top 10 in career field goals made in program history.

	FGM	Student-Athlete	Years
1.	69	Griffin Oakes	2014-17
2.	53	Mitch Ewald	2010-13
3.	48	Scott Bonnell	1989-92
4.	47	Pete Stoyanovich	1985-88
5.	44	Bill Manolopoulos	1993-96
6.	43	Andy Payne	1997-2000
	43	Austin Starr	2006-08
8.	37	Charles Campbell	2019-present
9.	33	Bryan Robertson	2001-04
10.	32	Logan Justus	2016-19

His 64 career extra points rank No. 11 all-time at IU and is one shy equaling **Bryan Robertson** (65: 2001-04) for No. 10 in program history

With 37 field goals and 64 extra points, Campbell has accounted for 175 career points to sit No. 14 all-time at Indiana.

	Pts.	Student-Athlete (Pos.)	Years
1.	412	Anthony Thompson (RB)	1986-89
2.	354	Griffin Oakes (K)	2014-17
3.	320	Mitch Ewald (K)	2010-13
4.	270	Antwaan Randle El (QB)	1998-2001
5.	261	Scott Bonnell (K)	1989-92
10.	226	Bill Manolopoulos (K)	1993-96
11.	216	James Hardy (WR)	2005-07
12.	192	Stevie Scott III (RB)	2018-20
13.	180	Jade Butcher (WR)	1967-69
14.	177	Charles Campbell (K)	2019-present
15.	174	Coleman, Tevin (RB)	2012-14
16.	173	Logan Justus (K)	2016-19

#PROIU

Indiana are again well represented in the National Football League as 15 former Hoosiers are part of NFL organizations, including **Rodger Saffold** in his 13th NFL season to lead the group.

Of the 14 Hoosiers, six of those finished their careers during the 2021 season, including Ryder Anderson, Peyton Hendershot, Caleb Jones, Raheem Layne, Marcelino McCrary-Ball and Micah McFadden

The longest tenured Hoosier in the NFL is Saffold, who will begin his 13th season (missed 2019 due to injury) in 2022. *Tevin Coleman* (8th), *Dan Feeney* (6th), *Nate Sudfeld* (6th) and *Ian Thomas* (5th) have all spent at least five seasons in the NFL. *Nick Westbrook-Ikhine* begins his third season with the Tennessee Titans.

Ryder Anderson New York Giants Tevin Coleman San Francisco 49ers Nan Feeney New York Jets Peyton Hendershot Dallas Cowbovs Jordan Howard New Orleans Saints Caleb Jones Green Bay Packers Raheem Lavne Los Angeles Chargers Wes Martin Washington Commanders Marcelino McCrary-Ball San Francisco 49ers Micah McFadden New York Giants Rodger Saffold Buffalo Bills Tegray Scales Cincinnati Bengals Nate Sudfeld Detroit Lions lan Thomas Carolina Panthers Nick Westbrook-Ikhine Tennessee Titans

AT THE START					
Opponent	Coin Toss	Choice	IU 1st Drive	Opponent 1st Drive	Game Camptains
ILLINOIS	Illinois	Receive	Field Goal	Punt	AJ Barner, Devon Matthews, Tiawan Mullen, Jack Tuttle
IDAH0	Idaho	Deferred (IU Received)	3-and-out	3-and-out	AJ Barner, Devon Matthews, Tiawan Mullen, Jack Tuttle
WESTERN KENTUCKY	Indiana	Deferred (WKU Received)	Field Goal	Punt	AJ Barner, Devon Matthews, Tiawan Mullen, Jack Tuttle
at Cincinnati	Cincinnati	Deferred (IU Received)	Punt	Punt	AJ Barner, Devon Matthews, Tiawan Mullen, Jack Tuttle
at Nebraska	Nebraska	Deferred (IU Received)	Punt	Touchdown	AJ Barner, Devon Matthews, Tiawan Mullen, Jack Tuttle
MICHIGAN	Indiana	Deferred (UM Received)	Punt	Touchdown	AJ Barner, Devon Matthews, Tiawan Mullen, Jack Tuttle
MARYLAND	Maryland	Deferred (IU Received)	Interception	Touchdown	Cam Jones, Devon Matthews, Tiawan Mullen, Jack Tuttle
at Rutgers	Rutgers	Deferred (IU Received)	Kickoff Touchdown	Punt	AJ Barner, Devon Matthews, Tiawan Mullen, Jack Tuttle
PENN STATE	Indiana	Deferred (PSU Received)	3-and-out	Punt	AJ Barner, Devon Matthews, Tiawan Mullen, Jack Tuttle
at Ohio State					
at Michigan State					
PURDUE					

TRANSFER TALENT

Indiana added a handful of transfer student-athletes in the offseason, as head coach **Tom Allen** brought in 13 student-athletes with prior NCAA Division I gridiron experience.

That list includes six on the offensive side of the ball and seven defensive players.

Connor Bazelak, QB - Missouri Jared Casey, LB - Kentucky Andison Coby, WR - Tennessee LeDarrius Cox, DL - Ole Miss Parker Hanna, QL - West Texas A&M Josh Henderson, RB - North Carolina Myles Jackson, OLB - UCLA Brylan Lanier, DB - Alabama Patrick Lucas Jr., DL - Ole Miss Shaun Shivers, RB - Auburn Emery Simmons, WR - North Carolina JH Tevis, DL - Cal

Against Illinois, all 13 transfer student-athletes saw time on the field, with Bazelak, Jackson and Shivers each earning starts in Week One. Add in junior college transfers **Cam Camper** and **Louis Moore** and IU played 15 transfer student-athletes in the season opener.

FRESH FACES ON THE FIELD

Season openers are always memorable for the newcomers that get to see the field and versus Illinois, Indiana had 21 student-athletes make their debuts for the Cream and Crimson.

In all 43 players have made their debuts. The 2022 season has featured 13 true freshmen, 16 transfer student-athletes and 14 current Hoosiers make debuts

Offensive lineman **Kahlil Benson** and tight end **James Bomba** each made their collegiate debuts against Illinois, while 12 more have appeared for the first time this season after spending at least one year on campus.

True freshmen wide receiver Omar Cooper Jr., defensive back Phillip Dunnam, defensive lineman Nick James, outside linebacker Dasan McCullough and defensive back Jamari Sharpe all debuted in the opener, while running back Jaylin Lucas and offensive lineman Bray Lynch debuted in game two. Six more rookies have debuted since.

Sixteen transfer student-athletes also made their Indiana debut: Connor Bazelak, Cam Camper, Jared Casey, Andison Coby, LeDarrius Cox, Parker Hanna, Josh Henderson, Myles Jackson, Bradley Jennings Jr., Brylan Lanier, Patrick Lucas Jr., Louis Moore, Alejandro Quintero, Shaun Shivers, Emery Simmons and JH Tevis.

BACK HOME IN INDIANA

The Hoosiers historically hit the road early in the season. The 2022 season was a different story with the first three games of the season inside the confines of Memorial Stadium.

A win over Idaho marked just the 30th time (since 1897 - 126 years) that the program played consecutive games at home to start a season.

It was just the fifth time since 2000 that Indiana played back-to-back games to open a season in front of the home crowd. IU started the 2015 (2-0), 2013 (1-1), 2009 (2-0) and 2008 (2-0) seasons with consecutive home games, as well.

Over the 30 seasons with two straight at home to open the year, IU has gone 2-0 on 18 occasions and posted a 1-0-1 record during the 1900 season.

An overtime win over Western Kentucky in Week Three was the 12th time in IU history the program played three straight games at home to start a season

Going 3-0, IU joined the 2015 and 1917 teams as the only teams to start a season with three straight wins at home.

SCHOLARSHIP SURPRISES

The week leading up to the season opener is always filled with excitement and head coach ${\bf Tom\ Allen}$ added to that for three student-athletes.

Allen awarded tight ends **Ryan Barnes** and **James Bomba** and wide receiver **Christian Harris** scholarships during the week.

Bomba is the third generation of his family to earn a football scholarship for Indiana. His father, Matt, was a letterman from 1990-92), while both grandfathers, Brad (1954-56) and Bob Van Pelt (1964-66) were each IU football student-athletes.

Barnes has appeared in seven games over his four years on campus and Harris owns 14 career appearances and was the 2020 Chris Beaty Outstanding Walk-On Player of the Year for the program.

FRIDAY NIGHT LIGHTS

Parents, students and fans all remember those Friday nights sitting in the stands at local high schools around the country. However, **Tom Allen** was once roaming the high school sidelines in the Indiana as a head coach.

For the second time in his tenure as IU's head coach, Allen walked the sidelines coaching a college game.

The game marked the fifth time in program history that IU played on a Friday night in the fall and its first since 2018. Four of the five Friday night games have been Big Ten contests.

The 1995 contest was a battle for the Old Oaken Bucket and was the only other Friday night game played in Memorial Stadium.

Date	Opponent	Score
Sept. 2, 2022	Illinois	W, 23-20
Oct. 26, 2018	at Minnesota	L, 31-38
Sept. 2, 2005	at Central Michigan	W, 20-13
Nov. 24, 1995	Purdue	L, 14-51
Oct. 16, 1987	at Minnesota	W, 18-17

The regular season non-Saturday history with Illinois started on November 26, 1931 in Champaign. That game ended in a 0-0 tie, but the win was awarded to Indiana by virtue of an 8-4 edge in first downs.

The first non-Saturday contest in IU history was against border rival Kentucky on Thursday, November 30, 1893. The two teams played to a 24-24 tie in Lexington.

In all, Indiana holds a 9-3-1 mark in non-Saturday games in program history, with the last non-Saturday contest a setback to Ohio State (49-21) to open the 2017 season at Memorial Stadium on Thursday.

B1G GRADS

Entering the 2022 season, Indiana's roster will feature 17 student-athletes that have already earned their degrees.

Of the 17 graduates, 11 of them own degrees from Indiana (*), while six of them came to Indiana with degrees already in hand.

Alfred Bryant * Charles Campbell * Aaron Casey * Bryant Fitzgerald * Parker Hanna Christian Harris * Jonathan Haynes James Head Jr. * Bradley Jennings Jr. Cam Jones * Devon Matthews * D.J. Matthews Jr. Noah Pierre * Beau Robbins * Shaun Shivers	Liberal Studies Finance Public Financial Management Media Mechanical Engineering Liberal Studies Criminal Justice Media Criminology Liberal Studies/Social & Historical Studies Interdisciplinary Social Science Exercise Science Finance Interdisciplinary Studies
JH Tevis	American Studies (Dutch Studies minor)
Jack Tuttle *	Supply Chain Management

J-WILL TAKES IT AWAY

Jaylin Williams made the decision to return for his fifth season at Indiana because of what he called unfinished business. That statement was aimed towards the 2021 season and its results, but it might also be personal

Williams collected at least one interception in each of his first three seasons on campus, before being shut out in 2021. He is back for 2022 and looking to join the top-10 all-time in Hoosier history.

Williams will need three interceptions to move into a tie for No. 8 on the all-time list and he is looking to return to his 2020 form that saw him rank No. 8 nationally - third in the B1G - with four interceptions.

Rank	Name	INT
1.	Tim Wilbur (1978-82)	19
2.	Tracy Porter (2004-07)	16
6.	John McDonald (1943, 46-48)	10
	Eric Allen (1994-96)	10
8.	Seven Tied	9
	Last: Jonathan Crawford (2015-18.)

ASSOCIATED PRESS TOP 25

Rk	Team (1st Place Votes)	Record	Pts	Prev.
1.	Georgia (62)	9-0	1,574	1
2.	Ohio State (1)	9-0	1,500	T-2
3.	Michigan	9-0	1,455	4
4.	TCU	9-0	1,361	7
5.	Tennessee	8-1	1,339	T-2
6.	Oregon	8-1	1,258	8
7.	LSU	7-2	1,132	15
8.	USC	8-1	1,061	9
9.	UCLA	8-1	1,040	10
10.	Alabama	7-2	1,009	6
11.	Ole Miss	8-1	962	11
12.	Clemson	8-1	938	5
13.	Utah	7-2	881	12
14.	Penn State	7-2	735	16
15.	North Carolina	8-1	676	17
16.	Tulane	8-1	607	19
17.	NC State	7-2	547	21
18.	Texas	6-3	399	18
19.	Liberty	8-1	358	23
20.	Notre Dame	6-3	316	NF
21.	Illinois	7-2	262	14
22.	UCF	7-2	257	25
23.	Kansas State	6-3	247	13
24.	Washington	7-2	187	NR
25.	Florida State	6-3	78	NR
_				

Receiving Votes: Cincinnati 74, Kentucky 61, Coastal Carolina 46, Wake Forest 34, Oklahoma State 21, Baylor 19, Kansas 10, Mississippi State 8, South Carolina 6, Troy 5, UTSA 5, Louisville 3, Oregon State 3, San Jose State 1.

USA TODAY/AFCA COACHES POLL

Rk	Team (1st Place Votes)	Record	Pts	Prev.
1.	Georgia (61)	9-0	1,572	1
2.	Ohio State	9-0	1,505	2
3.	Michigan (2)	9-0	1,447	4
4.	TCU	9-0	1,355	7
5.	Tennessee	8-1	1,284	3
6.	Oregon	8-1	1,272	8
7.	USC	8-1	1,140	9
8.	LSU	7-2	1,082	17
9.	Ole Miss	8-1	1,056	10
10.	UCLA	8-1	988	11
11.	Alabama	7-2	973	6
12.	Clemson	8-1	896	5
13.	Utah	7-2	888	12
14.	North Carolina	8-1	737	15
15.	Penn State	7-2	717	16
16.	NC State	7-2	568	20
17.	Tulane	8-1	555	21
18.	Texas	6-3	368	NR
19.	Liberty	8-1	366	23
20.	Illinois	7-2	302	13
21.	UCF	7-2	273	25
22.	Kansas State	6-3	243	14
23.	Washington	7-2	175	NR
24.	Kentucky	6-3	173	24
25.	Notre Dame	6-3	133	NR
Z0.	Notre Dame	0-3	133	IVI

Receiving Votes: Coastal Carolina 77; Cincinnati 70; Wake Forest 53; Oklahoma State 53; Baylor 46; Florida State 22; Syracuse 20; Kansas 12; Mississippi State 11; Troy 10; Louisville 9; UTSA 6; Pittsburgh 4; Minnesota 4; South Carolina 3; Oregon State 3: Maryland 3; Boise State 1.

COLLEGE FOOTBALL PLAYOFF

1. 2. 3. 4. 5. 6. 7.	Georgia Ohio State Michigan TCU Tennessee Oregon LSU	16. 17. 18. 19. 20. 21. 22.	NC State Tulane Texas Kansas State Notre Dame Illinois UCF
8. 9.	USC Alahama	23. 24.	Florida State Kentucky
3. 10.	Clemson	25.	Washington
11.	Ole Miss	25.	vvasiiiigtuii
12.	UCLA		
13.	Utah		
14.	Penn State		
15.	North Carolina	As of	Nov. 8, 2022

PRESEASON HONORS

Indiana saw a number of football student-athletes earn preseason honors prior to the 2022 season, with representatives from the offense, defense and special teams.

The following Hoosiers found themselves on preseason watch lists for national awards:

AFCA Good Works Team – Jack Tuttle
Doak Walker Award – Shawn Shivers
Wuerffel Trophy – Jack Tuttle
Paul Hornung Award – D.J. Matthews Jr.
Bednarik Award – Tiawan Mullen
Patrick Mannelly Award – Sean Wracher
Polynesian Player of the Year Award – Sio Nofoagatoto'a

Ray Guy Award – James Evans

Ray Guy Award – James Evans Campbell Trophy - Beau Robbins

On top of the watch lists, cornerbacks **Tiawan Mullen** earned preseason All-America honors from Pro Football Focus and was rated as the No. 9 collegiate cornerback by the publication entering 2022.

Offensive lineman **Luke Haggard** was named as one of the top-10 offensive tackles for the 2023 NFL Draft by PFF. The senior was ranked as the No. 9 draft-eligible offensive tackle by the publication.

Seven Indiana student-athletes were named to the preseason watch list for the Reese's Senior Bowl, as Haggard and Mullen were joined by offensive lineman Matthew Bedford, linebacker Cam Jones, safety Devon Matthews, running back Shaun Shivers and cornerback Jaylin Williams.

STAFF UPDATE

Head coach **Tom Allen** has two new coordinators and a total of five new coaches on his staff in 2022.

The offensive is led by **Walt Bell** in his sixth season as a collegiate offensive coordinator, to go along with three seasons as the head coach at UMass.

Bell is joined on the offensive staff by a pair of NFL veteran coaches in associate head coach **Craig Johnson** and co-offensive coordinator **Adam Henry**. Johnson coaches the running backs, while Henry works with the wide receivers.

Defensively, **Chad Wilt** joined the staff as the defensive coordinator and linebackers coach. The defensive line is led by **Paul Randolph**.

Of the 15 countable on-field coaches for IU, nine of them were new faces for the 2022 season: all four GAs, along with the five position coaches mentioned above.

RHETT RETURNS TO B-TOWN

As Don Fischer spends his 50th year in the radio booth for the Hoosiers, former letterwinner Rhett Lewis is in his first season on the call for Indiana Football.

A wide receiver for the Hoosiers for three seasons, he saw action in 27 games during the 2002, 04-05 seasons.

Kleinschmidt, who began using his middle name of Lewis as his last name professionally in 2014, is the son of Dean Kleinschmidt, a 1970 IU graduate and head football trainer at IU from 2004-06.

Dean was a head trainer in the NFL for 41 seasons — with the New Orleans Saints (31 years), Washington Redskins (2), and Detroit Lions (8).

Lewis is currently a host across several NFL Network programs, including NFL Now, NFL Total Access, and Path to the Draft. He also hosts various SiriusXM shows, including regular appearances on SiriusXM Big Ten Radio.

TWO HOOSIERS ON COLLEGE FOOTBALL HALL OF FAME BALLOT

A pair of Indiana All-Americans in running back **Vaughn Dunbar** (1990-91) and quarterback **Antwaan Randle EI** (1998-2001) are on the ballot for the College Football Hall of Fame in 2022.

Randle El earned All-Big Ten distinction in 1999, 2000 and 2001, and was named Big Ten Freshman of the Year in 1998. The Big Ten MVP, and first-team All-American in 2001, Randle El finished sixth in the Heisman Trophy balloting that season.

The Riverdale, Illinois, native was the first in NCAA history to score 40 career touchdowns (45) and throw 40 career touchdown passes (42). He was also the first to record over 2,500 total yards in four seasons, and the first to both pass for over 6,000 and rush for over 3,000 career yards.

Dunbar was a first-team All-B1G pick and unanimous first-team All-American in 1991 when he led the nation in rushing (1,805) and finished sixth in Heisman voting.

The Fort Wayne, Indian, native posted consecutive 1,000-yard

The Fort Wayne, Indian, native posted consecutive 1,000-yard seasons and finished his career No. 3 on the career rushing charts at IU with 3,029 yards, a total that currently sits No. 7 all-time in program history. He led IU to a pair of bowl appearances and a win in the 1991 Copper Bowl as the game's offensive MVP.

Six Indiana football student-athletes are already among the less than one percent enshrined in the CFB Hall of Fame: **Zora Clevenger** (HB; 1900-03), **Alvin "Bo" McMillin** (Coach; 1934-47), **Pete Pihos** (End/FB' 1942-43, 45-47), **George Taliaferro** (HB; 1945, 47-48), **Anthony Thompson** (RB; 1986-89) and **John Tavener** (1941-44).

FISCHER 50TH SEASON FEATURES NFF AWARD, IU HALL OF FAME HONORS

In his 50th season with the Indiana football program, the legendary "Voice of the Hoosiers" Don Fischer was named the 2022 recipient of the National Football Foundation and College Hall of Fame's Chris Schenkel Award.

His iconic career also earned him an induction into the IU Hall of Fame Class of 2022.

The Schenkel Award recognizes individuals who have had long, distinguished careers broadcasting college football with direct ties to a specific university. Fischer will be honored during the 64th NFF Annual Awards Dinner Presented by Las Vegas on Dec. 6.

Fischer is the second longest tenured radio play-by-play announcer in

Fischer is the second longest tenured radio play-by-play announcer in college football, tied with Tommy Suggs of Clemson.

Announcer	School	Year in 2022
Bill Hillgrove	Pitt	54th
Don Fischer	Indiana	50th
Tommy Suggs	Clemson	50th
Joe Sarkey	Cal	49th
Dave Nitz	Louisiana Tech	48th

SIX EARN PRESEASON ALL-B1G

The national Preseason All-Big Ten lists included eight different Hoosiers entering 2022, as Phil Steele and Pro Football Focus each released their lists in the offseason.

Defensively, linebacker Cam Jones, defensive back Devon Matthews, defensive back Tiawan Mullen and defensive back Jaylin Williams were among the four-team list released by Phil Steele. Specialists Place kicker Charles Campbell and long snapper Sean Wracher were also among Steele's list.

Campbell, Matthews, Mullen and Williams joined offensive lineman **Luke Haggard** and return specialist **D.J. Matthews Jr.** on the Pro Football Focus Preseason All-B1G squad.

PLAYERS OF THE GAME

6

The Indiana coaching staff will select offensive, defensive and special teams players of the week after each win in 2022. The staff will also recognize scout team players of the game each week.

Defense Alfred Bryant, Cam	Jones
Special Teams Charles Campbell, Noah Pierre, Josh Sangu	inetti
Scout Team	
Offense Kamryn	Perry
Defense	ewart
Special Teams	'earce

IDAHO Offense Shaun Shivers

Defense	
Special Teams	James Evans, Andison Coby
Scout Team	
Offense	Ricky Tamis
Defense	
Special Teams	Mitchell Evans

WESTERN KENTUCKY

Uttense	
Defense	
Special Teams	Charles Campbell, Jaylin Williams
Scout Team	
Offense	Brendan Sorsby
Defense	Nicholas Griesei
Special Teams	Trevell Muller

AT CINCINNATI

Scout Team

Offense	Will Jontz, Luke Wiginton
Defense	Jeff Utzinge
Special Teams	Mitchell Evans, Jeff Utzinge

AT NEBRASKA

Scout leam	
Offense	David Holloman, Peter Schulz
Defense	Patrick Finley
Special Teams	Liam Zaccheo

MICHIGAN

Scout Team	
Offense	Declan McMahon, Carter Smith
Defense	Venson Sneed Jr.
Special Teams	Camdon Jordan

MARYLAND

Scout Team

Ullelise	Jack Greer, Drady Similions
Defense	
Special Teams	Jackson Schot

look Croor Produ Cir

AT RUTGERS

Scout Team

Detense	. Connor Hole, Irevell Muller
Offense	Luke Wiginton, Reece Lozano
Special Teams	

PENN STATE Scout Team

Defense	. Carter Smith, Jackson Wasserstron
Offense	Mitchell Evans
Special Teams	Brady Simmons

AT OHIO STATE

Offense Defense Special Teams Scout Team

AT MICHIGAN STATE

Offense Defense Special Teams Scout Team

PURDUE

Offense Defense Special Teams Scout Team

HONORS TRACKER

AJ BARNER

Team Captain

CONNOR BAZELAK

Unitas Golden Arm Award Preseason Watch List

CHARLES CAMPBELL

Lou Groza Award Star of the Week (9/5) B1G Special Teams Player of the Week (9/19) Lou Groza Award Star of the Week (9/19)

CAM CAMPER

Earl Campbell Tyler Rose Player of the Week Honorable Mention (9/6)

JAMES EVANS

Ray Guy Award Preseason Watch List Ray's 8 (10/24)

CAM JONES

Team Captain

D.J. MATTHEWS JR.

Paul Hornung Trophy Preseason Watch List

DEVON MATTHEWS

Team Captain

DASAN McCULLOUGH

24/7 Sports Top Freshmen - Week One (9/6) On 3 Midseason True Freshman All-America Team The Athletic Midseason Freshman All-America Team

TIAWAN MULLEN

Team Captain Bednarik Award Preseason Watch List No. 9 rated FBS cornerback per PFF

SIO NOFOAGATOTO'A

Polynesian Player of the Year Preseason Watch List

BEAU ROBBINS

William V. Campbell Trophy Semifinalist

SHAUN SHIVERS

Doak Walker Award Preseason Watch List

JACK TUTTLE

Team Captain AFCA Good Works Team nominee Wuerffel Trophy nominee

SEAN WRACHER

Patrick Mannelly Award Preseason Watch List

QUARTERBACKS

QUARTERBACKS (5)

No.	Name	Ht.	Wt.	Yr.	State
5	Williams II, Dexter	6-1	209	SoR	Ga.
9	Bazelak, Connor	6-3	224	JrR	Ohio
14	Tuttle, Jack ***	6-4	212	SrR	Calif.
15	Sorsby, Brendan	6-3	221	Fr.	Texas
16	Gremel, Grant *	6-3	206	JrR	Ind.

- Indiana's quarterback room has a pair of experienced quarterbacks that offensive coordinator and position coach Walt Bell can look to during 2022 in Connor Bazelak and Jack Tuttle
- Bazelak began his career at Missouri, where he was the 2020 SEC Co-Freshman of the Year after throwing for 2,366 yards and seven touchdowns in eight starts (10 games played).
- The Dayton, Ohio, native followed that up with 2,548 yards passing and 16 touchdowns in 11 starts in 2021.
- The four-star recruit out of Archbishop Alter finished his twoyear stay in Columbia, as just the ninth Tiger quarterback to pass for at least 5,000 yards in a career.
- At IU, Bazelak has engineered two game-winning or gametying drives in the fourth quarter to go along with four multi-TD pass games.
- Against Illinois in the season opener, he became the first IU quarterback to pass for 300 yards in a debut since **Antwaan Randle EI** (385) against Western Michigan on Sept. 12, 1998.
- A fourth-quarter touchdown drive and two-point conversion against Western Kentucky came with under four minutes left in the fourth quarter and **Charles Campbell** won it for IU with a 51-yard field goal in overtime.
- With a 31-for-66 outing at Cincinnati, Bazelak set a program single-game record for passing attempts. His 66 throws were one more than **Richard Lagow**'s 65 tosses against Ohio State in the 2017 season opener.
- Bazelak's 33 completions against Western Kentucky are tied for No. 8 on the single-game list at Indiana. His career high for completions is 34 versus Kentucky in 2021 at Missouri.
- Through eight games, Bazelak is among the IU single season leaders in multiple categories, closing in on the top 10 in program history in multiple categories.

Category	Kank	No. 10 on List
Touchdown Passes	12 - T-22nd	15 - Three Tied
Attempts	378 - 9th	
Completions	207 - 11th	208 - Steve Bradley, 1984
Passing Yards	2,099 - 19th	2,532 - Nate Sudfeld, 2013

• **Jack Tuttle** stepped into a starting role in each of the last three seasons after injuries and has appeared in 15 games with five starts in his Hoosier career.

7

- Stepping in for the final three games of the 2020 season, Tuttle went 44-of-72 (61.1 percent) for 362 yards with two touchdowns and one interception and led the Hoosiers to a pair of victories and a berth in the Outback Bowl.
- In his first career start, he guided IU to a 14-6 win at No. 16 Wisconsin, the program's first win in Madison since 2001. Tuttle completed 13-of-22 for 130 yards with two touchdowns and zero interceptions.
- Tuttle made the start against No. 16/16 Penn State in 2022, but left in the second quarter due to injury.
- The redshirt senior graduated with a supply chain management degree in May 2021 and is a two-time Academic All-Big Ten honoree and 2021 semifinalist for the William V. Campbell Trophy.
- Tuttle transferred from the University of Utah in 2018, practiced with the team, and was ruled eligible for the 2019 campaign in the spring. He did not see action at Utah.
- A graduate of Mission Hills High School in San Marcos, California, Tuttle was a Rivals and 247Sports four-star prospect, and the No. 4 and 5 pro-style quarterback per the publications, respectively. He was also rated the No. 13 player in California by 247Sports.
- Tuttle's father, Jay, was a walk-on kicker at IU (1986-88).
- Redshirt sophomore **Dexter Williams II** made his collegiate debut against No. 16/16 Penn State in the third quarter and completed 4-of-11 passes for 41 yards in the game. He also rushed for 24 yards and was not sacked in the game.
- Williams was among the top dual-threat quarterbacks in the country as a senior at Mount de Sales Academy in Georgia.
 24/7Sports rated him the No. 13 dual-threat quarterback nationally.
 He redshirted his first season on campus, before an ACL injury ended his 2021 season during spring practice.
- True freshman **Brendan Sorsby** debuted after an injury to Tuttle against No. 16/16 Penn State in the second quarter. He completed 3-of-6 passes for 8 yards.
- Sorsby was the No. 13 rated pocket passer nationally per ESPN after he threw for 14 touchdowns in 2021 at Lake Dallas High School in Corinth, Texas. He threw for 1,271 yards in seven games during an injury-shortened senior season.



RUNNING BACKS

RUNNING BACKS (8)

No.	Name	Ht.	Wt.	Yr.	State
2	Shivers, Shaun	5-7	188	Sr.+	Fla.
12	Lucas, Jaylin	5-9	170	Fr.	La.
26	Henderson, Josh	5-11	215	Sr.	N.J.
28	Spegal, Charlie *	5-10	221	SoR	Ind.
33	Holloman, David *	6-0	205	FrR	Mich.
35	Wethington, Brett	6-0	216	SoR	Ind.
36	Lozano, Reece	6-1	190	Fr.	Ind.
37	McMahon, Declan	6-0	192	Fr.	N.Y.

- Associate head coach and 38-year coaching veteran Craig Johnson is in his first season with the Cream and Crimson and his 21st in collegiate football.
- Johnson returns to the college sidelines in a coaching capacity for the first time since 1999, as he spent the 20 seasons in the NFL between 1999 and 2019.
- A quarterback during his time at the University of Wyoming, Johnson has tutored five NFL All-Pro selections, including running backs Saguon Barkley and Chris Johnson.
- The most experienced back in the room is Auburn transfer Shaun Shivers. His 51 games played are the second most college football games played on the IU roster (52, Fitzgerald).
- In four seasons at Auburn, Shivers compiled 1,464 all-purpose yards as a runner, receiver and kick returner. He rushed for 1,020 yards and eight touchdowns in his career.
- In his second appearance for the Cream and Crimson, Shivers rushed for a career-high 155 yards on a career-best 20 carries.
- He scored a rushing touchdown in the first two games of the season, which marked the third time in his career (2019, Samford & Alabama; 2018, Alabama State & LSU) he found the end zone on the ground in back-to-back games.
- Shivers caught a 2-yard touchdown pass then bounced outside for a 47-yard touchdown run at Cincinnati. He is first Hoosier running back with a rushing and receiving score in the same game since **Stevie Scott** against Northwestern (11/2/19).
- Against the Bearcats in the fourth game of the season, Shaun Shivers and Josh Henderson each caught touchdown passes to mark the first time since 2001. Henderson caught a 19-yard touchdown pass in the second quarter and Shivers grabbed a 2-yard scoring pass in the third quarter.

In 2001, **Jeremi Johnson** and **Levron Williams** each caught scoring passes versus Northwestern in a 56-21 victory at Memorial Stadium. **Antwaan Randle EI** threw both touchdown passes, 27 yards to Williams and 10 yards to Johnson in the first quarter.

- `• **Josh Henderson** joined the program after appearing in 23 games during three seasons at North Carolina.
- Henderson scored rushing touchdowns in back-to-back games for the first time in his career with scores against Idaho and Western Kentucky. The score against Idaho was his first collegiate touchdown.

8

- The Pennington, New Jersey, native ranks tied for No. 12 in the Big Ten with six touchdowns scored and has scored at least one touchdown in five of the last eight games.
- True freshman **Jaylin Lucas** enrolled and participated in spring practice and has worked his way into the running backs rotation as the season progresses.
- Lucas has seen time as a running back and kickoff return specialist, logging 517 all-purpose yards (130 rushing, 77 receiving, 310 kick return).
- His 28.2 yards per kickoff return currently lead the Big Ten and ranks No. 6 in the FBS. He is one of three true freshmen to return a kickoff for a touchdown in 2022.
- With his kickoff return touchdown on the opening kickoff at Rutgers, Lucas became the first Hoosier to return a kickoff for a score since *Tevin Coleman* in 2012 (at Northwestern) and the first to return the opening kickoff since *Ray Fisher* in 2009 (at Akron).
- With 124 return yards at Rutgers, Lucas led the FBS in kickoff return yardage during Week 8 and his 190 all-purpose yards paced all Big Ten student-athletes for the week.
- Lucas was rated as the No. 12 all-purpose back in the class of 2022 by Rivals and earned first-team All-Louisiana during his senior season at Edna Carr High School in New Orleans. He played his first three prep seasons at Terrebonne High School prior to Hurricane Ida.
- On the track, Lucas finished No. 6 at the LHSAA state track and field championships as a senior.
- Five of the last six featured running backs have reached the NFL **Stevie Scott III** (New Orleans, Denver), **Devine Redding** (Kansas City, Tampa Bay), **Jordan Howard** (Philadelphia, Miami, Chicago), **Tevin Coleman** (New York Jets, San Francisco, Atlanta), and **Stephen Houston** (New England, Pittsburgh, Baltimore).



WIDE RECEIVERS

WIDE RECEIVERS (18)

No.	Name	Ht.	Wt.	Yr.	State
0	Simmons, Emery	6-1	188	Sr.	N.C.
1	McCulley, Donaven *	6-5	210	So.	Ind.
3	Cooper Jr., Omar	6-1	191	Fr.	Ind.
4	Baker, David *	6-3	202	SoR	Ind.
6	Camper, Cam	6-2	200	Jr.	Texas
7	Matthews Jr., D.J. *	5-11	160	Gr.+	Fla.
8	Smith, Jaquez	6-1	200	FrR	Ga.
10	Coby, Andison	6-2	175	Jr.	Fla.
13	Perry, Kamryn	5-9	162	Fr.	Ga.
18	Swinton, Javon **	6-2	190	Jr.	Va.
19	Holt-Bennett, Malachi *	6-3	191	So.	Ala.
38	Wasserstrom, Jackson	6-1	175	Fr.	Ind.
80	Delp, Connor	5-10	165	R-Fr.	Ind.
81	Simmons, Brady	6-1	165	Fr.	Ind.
82	Harris, Christian ***	6-3	185	SrR+	III.
83	Jochem, Eli	6-1	187	FrR	Pa.
85	Ray, McCall *	5-11	190	JrR	Ind.
89	Jordan, Camden	6-0	185	So.	Ind.

- First-year co-offensive coordinator and wide receivers coach **Adam Henry** returns to college coaching after spending the last seven years working with some of the best NFL wideouts.
- His previous two collegiate coaching stops both came in the state of Louisiana, as he spent 10 years at McNeese State and three at LSU.
- His time at LSU produced three NFL Draft picks from the wide receiver spot from just the 2014 draft class. Jarvis Landry, Odell Beckham Jr. and James Wright were all taken in the 2014 draft.
- **D.J. Matthews Jr.** is in his second year with the program after being a graduate transfer (Florida State) during the 2021 season, but his 2021 season was cut short by a knee injury in the fourth game of the season at Western Kentucky.
- Matthews Jr. posted his third career 100-yard receiving game second as a Hoosier with 109 yards on seven catches in the 2022 opener versus Illinois. His total included a 52-yard touchdown grab in the second quarter.
- In four 2021 games, Matthews Jr. caught 13 passes for 165 yards and returned four punts for 83 yards and one touchdown. He took a punt 81 yards for a score against Idaho in week two.
- In 35 games (16 starts) at FSU, Matthews had 84 receptions for 809 yards and five touchdowns to go along with one punt return TD.
- The Jacksonville, Florida, native finished his FSU career No. 10 on the program's career punt return yards (582) and returns (56). He also holds two of the top-4 single-game marks.
- Matthews did not play in 2020 while finishing his interdisciplinary social science degree.
- Emery Simmons joined the program after being recruited by IU out of high school, but spent three seasons at North Carolina before heading to Bloomington.
- Simmons has a reception in each of his nine games at IU, including three straight games with 6-or-more receptions in Weeks 5-7: at Nebraska (6 for 57 yards), against Michigan (7 for 57 yards) and versus Maryland (6 for 99 yards).

- Cam Camper is a self-proclaimed late bloomer and spent two seasons at Trinity Valley C.C. before he joined the Hoosiers, and left his mark on the program prior to suffering a seasonending injury at Rutgers in Week 8.
- Through four games, Camper had logged a pair of double-digit catch games and owned the most receptions for an IU wideout over the first four games of a season this century (33).
- Camper's two double-digit reception games finished one shy of the program record for a single season. He is the eighth wideout (10th occurrence) in IU history with multiple games of 10-plus catches.

Whop Philyor	3	2019
Damarlo Belcher	3	2010
3. Cam Camper	2	2022
Whop Philyor	2	2020
Simmie Cobbs Jr.	2	2017
Luke Timian	2	2017
Shane Wynn	2	2012
James Hardy	2	2007
James Hardy	2	2005
Kenny Allen	2	1985

- With his 156 yards receiving, Camper totaled the highest yardage total in an Indiana debut in program history. He then caught his first collegiate touchdown pass to set up the gametying two-point conversion versus Western Kentucky in the fourth quarter of the overtime win.
- Camper was a football walk-on at Sam Houston State for one season before he spent two years at Trinity Valley C.C. in Texas where he caught 50 passes for 858 yards and four touchdowns.
- From his senior year of high school to this season, Camper grew five inches and gained 40 pounds thanks to a late growth spurt.
- One of the most followed storyline during fall camp was the move of sophomore **Donaven McCulley** from quarterback to wide receiver after one season on campus.
- After staring four games at quarterback in 2021, McCulley made the move to wide receiver during spring practice.
- Thus far in 2022, McCulley has 12 catches for 112 yards and caught a two-point conversion against Western Kentucky.



TIGHT ENDS

TIGHT ENDS (9)

No.	Name	Ht.	Wt.	Yr.	State
25	Jontz, Will *	6-3	228	JrR	Mich.
39	Barnes, Ryan **	6-4	240	SrR	Ind.
45	Walker, Trey *	6-5	245	JrR	III.
48	Bomba, James	6-6	245	FrR	Ind.
49	Daugstrup, Sam	6-5	240	SoR	Ohio
84	Steinfeldt, Aaron *	6-5	245	FrR	Ind.
86	Foley, Brody	6-6	248	Fr.	Ohio
87	Miller, Ryan	6-6	225	Fr.	Ohio
88	Barner, AJ **	6-6	250	Jr.	Ohio

- In his third season coaching the tight ends, Kevin Wright entered with the most inexperienced group on the roster (44 career games played).
- The most experience in the room comes in the form of 6-foot-6 former high school linebacker AJ Barner and his 26 games played.
- Barner started the first five games before missing the contest against Michigan and Maryland due to injury. He returned at Rutgers and caught five passes for 11 yards in a start.
- He currently has a streak of 11 straight games with a reception dating back to Week 9 of the 2021 season. Nine of those games have featured multiple catches.
- His career ledger includes 34 receptions for 318 yards (9.3 ypr) and three touchdown passes. Two career touchdowns are against Idaho (76 yards, 2021; 43 yards, 2022), while he caught his first scoring pass in Big Ten play against No. 16/16 Penn State in Week 10 of the 2022 season.
- With a blocked punt during the 2021 season versus Idaho, Barner is a part of the special teams unit that has at least one blocked kick in each of special teams coordinator Kasey Teegardin's seasons in charge of the unit.
- Barner was his conference defensive player of the year as a senior in high school.

- Behind Barner are a pair of redshirt freshmen in **James Bomba** and **Aaron Steinfeldt**, while true freshmen **Brody Foley** and **Ryan Miller** enter as heralded recruits.
- Bomba is an Indiana legacy, as his father, *Matt Bomba* (1990-92), and grandfathers, *Brad Bomba* (1954-56) and *Bob Van Pelt* (1964-66), all lettered in football at IU. His mother, Kelly, is an executive associate athletic director for the Hoosiers.
- Bomba and Steinfeldt each made their first career catches versus Western Kentucky in Week 3.
- Bomba went to Bloomington South High School and was a two-time all-state pick who joined the team as a walk-on in 2021 and earned a scholarship in 2022.
- Steinfeldt is a Bloomington North product and earned all-state honors twice as a prep standout. He was the Indiana Football Coaches Association Mr. Football positional winner as a senior.
- The 6-foot-5, 245-pounder made his first career start against Michigan on Homecoming and followed that up with his first career touchdown catch versus Maryland.
- A three-sport all-conference performer that also earned honorable mention all-state honors in basketball.
- He appeared in one game during his true freshman season, the series finale at Purdue.

* - Varsity letter earned

OFFENSIVE LINE

OFFENSIVE LINE (21)

No.	Name	Ht.	Wt.	Yr.	State
50	Carpenter, Zach *	6-5	300	JrR	Ohio
51	Hanna, Parker	6-5	300	Sr.+	Texas
53	Fiacable, Vinny	6-4	304	FrR	Ind.
54	Greer, Jack	6-3	303	Fr.	Ind.
55	Murphy, Caleb *	6-4	295	SoR	Ind.
56	Katic, Mike **	6-4	310	JrR	Pa.
58	Bradberry, Chris	6-6	295	SrR+	Calif.
61	Tamis, Ricky	6-3	290	JrR	Fla.
62	Knight, Cameron *	6-3	295	SoR	Ind.
65	Smith, Carter	6-5	293	Fr.	Ohio
67	Benson, Kahlil	6-6	312	SoR	Miss.
69	Schulz, Peter	6-2	245	JrR	Mich.
70	Haggard, Luke **	6-7	305	Sr.+	Calif.
71	Holtz, Randy **	6-7	325	SoR	Ind.
72	Moore, DJ	6-5	320	Fr.	Ind.
73	Weaver, Tim **	6-6	306	JrR	Pa.
74	Lynch, Bray	6-5	290	Fr.	Texas
75	Wiginton, Luke	6-5	307	SoR	Ind.
76	Bedford, Matthew ***	6-6	310	Sr.	Tenn.
77	Sales Jr., Joshua *	6-6	310	FrR	Ind.
79	Williams, Max	6-6	300	Fr.	Ind.

- A three-year starter at center, **Rod Carey** returned to Bloomington as a quality control coach in 2022 and moved into the role of run game coordinator/offensive line coach after Week 6.
- Carey spent 10 seasons as an FBS head coach with seven years at Northern Illinois and three at Temple. His time at NIU featured a trip to the 2013 Orange Bowl.
- Senior **Matthew Bedford** planted roots on the Indiana offensive line upon his arrival in Bloomington and started 28 of 29 career games played for the Cream and Crimson.
- Bedford started the 2022 season opener, but will miss the remainder of the season due to injury. Graduate transfer **Parker** Hanna - a four-year starter at West Texas A&M - started the next six games at right tackle.
- IU's 2019 Offensive Newcomer of the Year, Bedford has made nine starts at right tackle, eight starts each at right guard and left tackle, and three starts at left guard.
- An honorable-mention All-Big Ten pick as a junior, Bedford saw 475 snaps in pass protection during the 2021 season and allowed just 20 total pressures for a 97.6% pass blocking efficiency rating from *Pro Football Focus*.
- Luke Haggard (6-7, 305) gained 30 pounds in the 2021 offseason after he started all six games he appeared in at left tackle in his FBS debut in 2021.
- Haggard was rated as the No. 9 NFL Draft offensive tackle prospect by *Pro Football Focus* during the 2022 offseason.
- Redshirt sophomore **Mike Katic** (6-4, 312) was named IU's 2020 Offensive Newcomer of the Year after starting four games at left guard with six appearances overall during his redshirt freshman season.

- After earning a starting spot in 2020, Katic has started 22 of his 24 career appearances. Of his 22 starts, 18 have come at right guard and four at center. He made his first career start at center at Nebraska (Oct. 1), and moved back to left guard versus Penn State.
- Katic appeared in six games as a redshirt freshman, nine games in 2021 missing three due to injury and has started every game of the 2022 campaign.
- Per Pro Football Focus, Katic ranks No. 9 nationally in Pressure Percentage Allowed at 2.3%. His 475 pass blocking snaps are No. 6 in the FBS.
- Zach Carpenter (6-5, 320) joined the program as a transfer from the University of Michigan and has appeared in 12 games with 10 starts during his IU career.
- He started the first two games of 2022 at center, injured his hand prior to the Western Kentucky game and returned at left guard at Nebraska and started four straight at that spot on the line. He moved back to center against Penn State.
- Redshirt freshman and top-55 national prospect our of Brownsburg (Ind.) High School, **Joshua Sales Jr.** earned his first career start at right tackle at Rutgers. Sales Jr. has appeared in nine career games with two starts, including eight games and two starts in 2022.
- An ACL injury in fall camp in 2020 was followed by a redshirt season in 2021, but **Kahlil Benson** has appeared in all nine games on the offensive line with two starts this season. He earned his first career start at Rutgers at right guard. He was the No. 38 offensive guard nationally by ESPN out of Southaven (Miss.) High School.
- The NFL features four former Hoosiers in *Dan Feeney* (6th season; New York Jets), *Caleb Jones* (1st season; Green Bay),
 Wes Martin (4th season; Washington) and *Rodger Saffold* (13th season; Buffalo).

SPECIALISTS

	PLA	CE KICKERS (3)				
	No. 80 93 96	Name Freeman, Chris** Campbell, Charles*** Quintero, Alejandro	Ht. 6-2 5-9 6-1	Wt. 192 175 195	SrR	Ind Tenn Texas
PUNTERS (2)						
		Name Evans, James* Quintero, Alejandro	Ht. 6-1 6-1	Wt. 218 195	Yr. So. So.	State NZ Texas
	LON	G SNAPPERS (3)				
	81 95	Name Robinson, Kurtis Wracher, Sean*** Wellmann, Jake	Ht. 6-3 6-4 6-1	Wt. 185 208 215	Yr. R-Fr. Sr. SoR	State Ga Ohio Ind

- Special teams coordinator **Kasey Teegardin** is in his third season and has helped turn the unit into one of the more consistent in the Big Ten.
- Teegardin's units have blocked at least one kick in each of his three seasons as the corps leader. The ledger includes eight blocked kicks: three field goals, four punts and one extra point.
- Two of those blocks have come during the 2022 season, both field goals. The Hoosiers got a hand on an overtime kick versus Western Kentucky (Jaylin Williams) and Michigan (James Head Jr.).
- The kickoff return unit paved the way for the first return for a touchdown since *Tevin Coleman* in 2012, as **Jaylin Lucas** raced 93 yards on the opening kickoff for a score at Rutgers.
- Place kicker **Charles Campbell** continues his move up the kicking record books in 2022. He sits No. 8 on the career field goals made charts at 36 successful tries.
- His 177 career points are No. 14 all-time at Indiana, just three points away from **Jade Butcher** (180; 1967-69).
- In 2022, Campbell ranks No. 2 in the Big Ten in field goals made per game (1.33), No. 4 in field goal percentage (.800), No. 12 in total points (56).
- Campbell owns five career games two in 2022 with at least three made field goals. Those games include Western Kentucky (4-for-4, 2022), Illinois (3-for-3, 2022), Michigan State (3-for-4; 2021), at Western Kentucky (4-for-4; 2021) and at Rutgers (3-for-3; 2020).
- His 13-point effort versus WKU marked his fourth career double-digit point game: Western Kentucky (13; 2022), Illinois (11, 2022), at Western Kentucky (15; 2021) and at Rutgers (13; 2020).
- He was Phil Steele's first-team All-Big Ten kicker in 2020 after he won the starting role during camp and connected on 10-of-11 field goals (90.9 percent) and all 25 extra points.
- The Jackson, Tennessee, native led the conference in field goal percentage (No. 9 nationally), finished third in field goals made and scoring per game among kickers (6.9), and tied for sixth in scoring per game among all players.

- Campbell made all three of his attempts from 50-plus yards in 2020 to become the second Hoosier to record three 50-yarders in one season (*Pete Stoyanovich*, 1988).
- The redshirt senior is No. 2 in IU history with four 50-yard field goals in his career (Stoyanovich, 6). His makes came against Western Kentucky (2022), at Maryland (2021) and vs. Ole Miss (2; 2020).
- His 53-yarder versus Ole Miss in the Outback Bowl set an Indiana and Outback Bowl record and shares No. 3 in school history. His 55-yard make at Maryland is tied for No. 2 in program history.
- Campbell is a three-time Groza Star of the Week: a three field goal performance versus Rutgers (2020) and a program-record-tying four made field goals against Western Kentucky in 2021 and 2022.
- Campbell was a U.S. Army All-American and kicked in the 2018 U.S. Army All-American Bowl out of University School of Jackson.
- Sophomore **James Evans** took over the reins at punter in 2021 after he enrolled in 2021 spring classes and participated in practice after committing to Indiana sight unseen in person.
- In 2022, Evans ranks No. 5 in the B1G and No. 17 nationally in punting average at 44.8 yards per punt. The IU record for a season is 44.8 ypp by **Drew Hagan** in 1999.
- Against No. 16/16 Penn State, Evans had five punts downed inside the 20-yard line, with three of those landing inside the 10-yard line of the Nittany Lions. Both totals are career highs.
- He trained under Nathan Chapman and John Smith at Prokick Australia and hadn't played a down of American football or visited the United States prior to his arrival in Bloomington.
- **Sean Wracher** earned third-team All-Big Ten honors from Phil Steele in each of his three seasons on campus and is a Patrick Mannelly Award watch list member entering 2022.
- He has started all 42 games since stepping foot on campus and has snapped for all-league kickers Justus (2019) and Campbell (2020), and a Ray Guy Award semifinalist in Whitehead (2020).
- The Akron, Ohio, native was a Kohl'sKicking.com five-star prospect and ranked the No. 1 long snapper nationally by Kornblue Kicking.



LINEBACKERS

LINEBACKERS (11)

No.	Name	Ht.	Wt.	Yr.	State
4	Jones, Cam ****	6-3	228	Sr.+	Tenn.
5	Jennings Jr., Bradley	6-1	222	SrR+	Fla.
8	Casey, Jared	6-3	215	JrR	Ky.
14	Turner, Kaiden	6-2	223	Fr.	Ark.
27	Howland, Trent *	6-3	235	FrR	III.
27	Trueblood, Xavier	5-11	215	SoR	Ind.
34	Utzinger, Jeff	6-2	222	Fr.	Ind.
43	Hohlt, Matt*	6-2	222	FrR	Ind.
44	Casey, Aaron ***	6-2	228	SrR	Ga.
46	Jones, Isaiah	6-2	220	Fr.	Ohio
48	Tallen, Sam	6-2	210	Fr.	III.

- There is no drop off at linebacker due to the departure of **Micah McFadden** to the NFL, as **Cam Jones** is back for his final collegiate season as the anchor of the IU defense.
- Jones piled up 55 tackles over the first five games, the most by an IU defender since at least 2005. He missed Weeks 6-10 due to injury and is projected out several weeks.
- Jones started off 2022 with his first career double-digit tackle effort, as he racked up 12 tackles six solo and added a first-quarter sack and fumble recovery versus Illinois.
- He racked up 13 tackles against Western Kentucky seven solo with 1.0 tackle for loss. He forced a fourth-quarter fumble that **Myles Jackson** recovered and led to an IU field goal.
- At Cincinnati and Nebraska, Jones piled up 11 stops each to lead the team.
- An honorable-mention All-Big Ten pick in 2020, a threetime team captain, and Academic All-Big Ten selection, Jones started his career at the husky position, but has appeared in 36 games at linebacker since moving in 2019.
- He made his first career start in the 2020 opener and win over No. 8 Penn State, where he made a then-career-best seven stops, one for loss, and matched a then-career-high with six solos.
- In 2021, Jones nearly doubled his career high in single season tackles with 64 after back-to-back 35-stops seasons in 2019 and 2020.
- Jones' 10 career takeaways are No. 2 among IU defenders with **Tiawan Mullen**'s 11 atop the list. His takeaway ledger includes five forced fumbles, three fumble recoveries and two interceptions.

- Aaron Casey dons the iconic No. 44 this season in honor of IU legend *George Taliaferro*, who was the first African American drafted by an NFL team.
- With his public financial management degree already complete, Casey earned a starting spot and has started all nine games this season.
- In the first three games of 2022, Casey surpassed his career tackles for loss total entering the season (5.5) with 6.0.
- His first double-digit tackle game at Cincinnati (10 tackles) pushed his season total to 31 stops. That four-game total in 2022 surpassed his single-season career high of 25 in 2021.
- In Week 6, Casey stepped into the middle linebacker spot vacated by the injury to Jones. In three starts calling the defense, he has piled up 28 tackles, 2.0 tackles for loss, 1.0 sack and forced his first two fumbles both against Maryland.
- Casey currently ranks No. 3 in the Big Ten in solo tackles (43) and is No. 7 in total tackles (70) after Week 10. His total is bolstered by the first three career double-digit tackles games in 2022, inducing back-to-back games against Maryland (10) and at Rutgers (11).
- Transfers **Jared Casey** and **Bradley Jennings Jr.** add depth to an otherwise young corps.
- Casey played three seasons at Kentucky before arriving in Bloomington, where he appeared in 27 games with 30 tackles.
- Jennings Jr. is in his fifth season of college football with 43 games played and 115 tackles in a career that began at the University of Miami.
- In his first start for the Cream and Crimson, Jennings Jr. piled up his first double-digit tackle game against Michigan with 13 stops six solo.
- With four straight starts since the injury to Cam Jones, Jennings Jr. has 34 tackles, 2.0 tackles for loss and four pass breakups in that span. He logged his first two career doubledigit tackle games over his last four games, as well.



DEFENSIVE LINE

DEFENSIVE LINE (15)

No.	Name	Ht.	Wt.	Yr.	State
6	Head Jr., James ****	6-5	257	Sr.+	Fla.
41	Robbins, Beau **	6-5	272	JrR	Ind.
47	Tevis, JH	6-4	282	SrR	Calif.
50	Nofoagatoto'a, Sio ***	6-3	315	Sr.	USAS
51	Lucas Jr., Patrick	6-3	317	JrR	Ala.
55	Sneed Jr., Venson	6-4	245	Fr.	Fla.
57	Kameristy, Julian	6-2	265	FrR	III.
58	Cannon, Aden	6-6	243	Fr.	Ind.
60	Davis, Dalton	6-1	282	JrR	Ind.
64	Stewart, Race	6-3	315	FrR	Ind.
90	Monette, J'mari	6-4	280	Fr.	La.
91	Cox, LeDarrius	6-4	312	JrR	Ala.
94	Elliott, Demarcus ***	6-3	315	Sr.+	Kan.
98	Jones, Cooper	6-6	280	FrR	Ind.
99	James, Nick	6-2	290	Fr.	Fla.

- While the defense returns the most experience on the team, the defensive line brought back 115 career games played at Indiana and 172 collegiate appearances entering the year.
- Along with three-year letterwinner and 2019 honorable mention All-Big Ten pick **Demarcus Elliott, Sio Nofoagatoto'a** (three letters) and **James Head Jr.** (four letters) have played their fair share of football.
- Elliott has started 39 of the 42 games in which he has appeared since his arrival in Bloomington from Garden City (Kan.) Community College in 2019, the most starts on the team.
- With his media degree in hand, Head Jr. has appeared in 46 games with 25 starts.
- Limited to just seven games due to injury in 2021, Head has produced 58 tackles in his 39 appearances with 10.0 tackles for loss in his career.
- The Miami, Florida, native produced a sterling career at Southridge High School, where he finished with 250 stops, 47 for loss and 45 sacks.
- Nofoagatoto'a was born in New Zealand and lived there until 2008, when he moved to American Samoa. He relocated to Australia in 2015, before attending his final two years of high school at Clearwater (Fla.) Academy International.
- He is the first Hoosier from American Samoa since offensive lineman *Pita Elisara* (1998-99).

- Even some of the new faces on the line entered the 2022 season with extensive experience in the college game, with transfer student-athletes **LeDarrius Cox** (Ole Miss), **Patrick Lucas Jr.** (Ole Miss) and **JH Tevis** (Cal) all appearing in double-digit games prior to arriving on campus.
- Tevis had the most experience with 21 career games at Cal, where he earned honorable-mention All-Pac-12 once during his three seasons
- His 2021 season featured 37 tackles, 5.5 for loss and one sack on his way to earning postseason honors from the Pac-12.
- Cox and Lucas Jr. appeared in 13 and 11 games, respectively, during two seasons on the defensive line together at Ole Miss.
- The true freshman trio of **Nick James**, **J'Mari Monette** and **Venson Sneed Jr.** are among those that impressed during fall camp.
- Two of those three (James and Sneed) enrolled early and participated in spring classes and practice, and made their debuts during the 2022 season.
- James debuted against Illinois in the season opener and owns three tackles in four games played in 2022. He was among the top recruits nationally with a No. 229 ranking nationally per ESPN out of IMG Academy.
- Sneed made his collegiate debut against No. 16/16 Penn State and made his first career tackle. The four-star prospect was among the top-30 defensive end prospects nationally, while he also participated in basketball and weight lifting at Winter Park (Fla.) High School.
- Monette was a part of the Louisiana High School Athletic Association 5A state runner up squad Alexandria High School.

* - Varsity letter earned

CORNERBACKS

CORNERBACKS (10)

No.	Name	Ht.	Wt.	Yr.	State
2	Monds III, James	5-11	182	Fr.	Fla.
3	Mullen, Tiawan ***	5-10	180	Sr.	Fla.
7	Keys, Christopher **	6-0	183	SoR	Miss.
9	Lanier, Brylan	6-1	182	FrR	Ala.
12	Watley-Neely, Lem *	6-0	180	SoR	Mich.
13	Mullen, Trevell	5-11	160	Fr.	Fla.
22	Sharpe, Jamari	6-1	187	Fr.	Fla.
23	Williams, Jaylin ****	6-0	188	Sr.+	Tenn.
29	Zaccheo, Liam	6-0	185	SoR	Fla.
35	Stewart, Aaron	5-11	175	Fr.	Ind.

- The cornerbacks room features **Tiawan Mullen** (1st team) and **Jaylin Williams** (2nd team), the first cornerback duo in Indiana history to earn All-Big Ten honors in the same season during the 2020 campaign.
- Mullen, who allowed just 14 completions in 2020, earned first-team All-America accolades from the Football Writers Association of America, the first cornerback in school history to collect first-team recognition and just the second (Tim Wilbur, 2nd team in 1980) to achieve All-America status.
- The Fort Lauderdale, Florida, native was the program's first cornerback to secure first-team all-conference honors since *Tracy Porter* in 2007.
- For the third straight season, Mullen finds himself on the preseason watch list for the Bednarik Award, as he leads the team with 11 career takeaways (5 interceptions, 4 forced fumbles, and 2 fumble recoveries).
- In the 2020 victory at Michigan State, Mullen recorded the first two interceptions of his career to mark the first multi-pick game at IU since *Jonathan Crawford* vs. Purdue in 2016.
- Along with his 2020 All-America honors, Mullen was a Freshman All-American (247Sports, The Athletic) and honorable-mention All-Big Ten in 2019.
- His older brother, Trayvon, played cornerback at Clemson University (2016-18) and is a member of the Arizona Cardinals, and his cousin (mother's side), Lamar Jackson, played at Louisville (2015-17) and is the Baltimore Ravens quarterback.
- Trevell Mullen joins his older brother on the Indiana roster this season after a standout prep career that earned him a top-200 national ranking from ESPN and Rivals while at Coconut Creek High School in Fort Lauderdale, Florida.

- Williams, a senior out of Memphis, is the team's active leader in interceptions (6) and ranks No. 3 on the team in career games played (51).
- His seven career takeaways are tied for No. 3 on the team with **Bryant Fitzgerald**, and behind Mullen (11) and **Cam Jones** (10). His 137 career stops are No. 4 on the team, as well.
- He opened 2020 with interceptions in three-consecutive games and finished with four overall, which tied for the team lead, ranked third in the Big Ten, and shared eighth nationally.
- After missing the final 10 games of the 2021 season due to injury, redshirt sophomore **Christopher Keys** has moved his way up the depth chart in 2022 and earned his first career start versus Michigan.
- The No. 15 prospect in Mississippi and No. 46 cornerback nationally by 247Sports, Keys has piled up 15 tackles and one pass breakup in eight appearances two starts in 2022.
- Redshirt sophomore **Lem Watley-Neely** and Alabama transfer **Brylan Lanier** add depth to a position that was ravaged with injury in 2021.
- Watley-Neely has 10 appearances under his belt in his third season on campus. An all-state pick from Harper Woods (Mich.) High School, he played nine different positions in his senior season and hauled in three interceptions.
- It doesn't get more Alabama than Lanier, who attended Paul W. Bryant High School in Tuscaloosa and then walked on for the Crimson Tide in 2021. He received his redshirt season prior to transferring to Indiana.

SAFETIES

SAFETIES (14)

No.	Name	Ht.	Wt.	Yr.	State
1	Matthews, Devon ****	6-2	205	Sr.+	Fla.
15	Dunnam, Phillip	6-1	180	Fr.	Fla.
16	Grier, Jordan *	6-0	202	So.	Ga.
17	Haynes, Jonathan *	5-11	200	Gr.+	Miss.
19	Sanguinetti, Josh ***	6-1	190	JrR	Fla.
20	Moore, Louis	6-1	190	Jr.	Texas
21	Pierre, Noah ****	5-11	180	SrR	Fla.
24	Bonds, Bryson **	6-1	204	SoR	Texas
30	Evans, Mitchell	5-11	190	Fr.	Ind.
31	Fitzgerald, Bryant ****	6-0	205	SrR+	Ind.
33	Hole, Connor	5-11	180	SoR	Ind.
36	Grieser, Nicholas *	6-0	190	JrR	Ind.
38	Pearce, Drew	5-11	187	FrR	Ind.
39	Finley, Patrick	6-0	186	SoR	Ind.

- Big Ten football is nothing new for **Jason Jones**' group in 2022, as the room returns seven letterwinners on the back end.
- A 2020 third-team All-Big Ten selection, **Devon "Monster" Matthews** handles strong safety duties for the fourth straight season. His 49 career games played are tied for No. 5 on the team (**Alfred Bryant**).
- In nine games last season, Matthews racked up 54 tackles, 4.0 tackles for loss and hauled in one interception. He also missed three games due to injury.
- His 198 tackles rank No. 2 on the current team, behind **Cam Jones**' 209 stops.
- Versus Michigan, Matthews came up with this fourth career interception - three coming against the Wolverines. He picked off a UM quarterback in 2022, 2021 and 2020, while grabbing a 2018 interception versus Ohio State.
- A Jacksonville, Florida, native, Matthews earned the nickname "Monster" as an 8-year old defensive end when he knocked a quarterback's helmet off on a sack.
- **Noah Pierre** was one of the unsung heroes on the back end of the 2021 defense with six starts in 12 appearances in a multitude of spots on the defense and moved to Husky in 2022.
- The versatile Pierre owns 3.0 sacks this season to rank tied for No. 21 in the Big Ten.
- Pierre came up with one of the bigger defensive plays against Western Kentucky in 2022 with a solo sack and forced fumble to force a third-and-long in overtime prior to the blocked field goal.
- His 35 tackles in 2021 were 7x his career total (7 in 19 games) and he added his first career interception against Michigan State (10/16/21) in his first career start.
- **Josh Sanguinetti** missed four games due to injury in 2021, but was productive on the back end in his eight appearances two starts with 17 stops and one interception.
- Sanguinetti got the first interception of the 2022 season with a diving interception to stop an Illinois scoring threat inside the IU 30-yard line.

- Bryant Fitzgerald leads all Hoosiers with 53 games played, which includes 31 starts overall (20 at husky). He missed Week 10 due to injury, his first game missed during his IU career.
- Fitzgerald's seven career takeaways are tied for No. 3 among IU defenders with **Jaylin Williams**.
- Fitzgerald owns 164 career tackles, which sits No. 3 on the team, just behind **Cam Jones** (209) and Matthews (194).
- With 10 stops against Western Kentucky, Fitzgerald posted his first career double-digit tackle game.
- He led the team with three interceptions during his redshirt freshman season, a total that was tied for the most among freshmen in the Big Ten and No. 7 nationally.
- After using his graduate transfer in 2021, **Jonathan Haynes** returns for his fourth season of Division I football (two at Ole Miss) after missing most of the 2021 campaign with injury.
- Haynes has appeared in 32 career games with 114 career tackles and two career interceptions.
- Newcomers in true freshman **Phillip Dunnam** and junior college transfer **Louis Moore** add depth on the back end after strong fall camp showings.
- Dunnam broke up his first career pass breakup at Nebraska and logged his first career tackles against No. 16/16 Penn State with two stops.
- The No. 40 safety nationally by ESPN, Dunnam played on both sides of the ball at North Miami (Fla.) Beach Senior High School and athleticism runs in the family. Cousins E.J. Biggers (cornerback) and Louis Delmas (safety) both played in the NFL and his uncle. Udonis Haslem. is a 19-year yeteran in the NBA.
- A two-way player while at Navarro (Texas) College the last two seasons, Moore appeared in 16 games. He caught 48 passes as a wide receiver over two seasons and posted 18 tackles as a sophomore playing safety.
- Moore logged his first career sack and forced a fumble that was recovered in the end zone for a touchdown at Nebraska.



OUTSIDE LINEBACKERS (BULLS)

BULLS (5)

No.	Name	Ht.	Wt.	Yr.	State
0	McCullough, Dasan	6-5	225	Fr.	Ind.
10	Jackson, Myles	6-2	251	SoR	Ga.
37	Schott, Jackson	6-3	190	R-Fr.	Ind.
40	Thomas Jr., Richard	6-2	245	Fr.	Fla.
45	Turvy, Andrew	6-2	237	FrR	Ind.
92	Bryant, Alfred ****	6-2	250	SrR+	Texas

- The highest rated prospect to sign with Indiana, Dasan McCullough has already made an impact during his true freshman season on campus after starring as a senior at Bloomington South High School.
- Pro Football Focus has McCullough tied as the national leader among true freshmen in tackles for loss or no gain (6). He also ranks tied for No. 3 in sacks (4.0) and No. 4 in total pressures (19) among true freshmen.
- With 19 "stops" a solo tackle or sack and leads to an offensive failure he ranks No. 3 nationally among true freshmen per Pro Football Focus.
- In his first career game versus Illinois, McCullough chipped in six tackles a total that led all B1G true freshmen defenders. His first stop came on special teams and he added a combined tackle for loss with **JH Tevis** in the fourth quarter.
- Game two of his career featured five tackles, each of them going for a loss or no gain against Idaho. He posted a solo sack and added two combined sacks to log the top pass rushing grade among true freshman in the FBS during Week Two. His 2.0 sacks were tied for the most in the FBS among true freshmen during the week.
- At Rutgers in Week 8, McCullough logged eight tackles and combined with Alfred Bryant for a tackle for loss. Four of his eight stops were solo.
- A consensus four-star recruit, McCullough was rated as the 40th prospect and No. 4 outside linebacker nationally, and the No. 1 prospect in Indiana by ESPN.
- He played his first three prep seasons at Blue Valley High School in Kansas, while his father, Deland, was a part of the Kansas City Chiefs coaching staff.

- After playing in 28 games during his first three seasons on the field, redshirt senior **Alfred Bryant** took over the starting role at the program's hybrid BULL position.
- After starting 18 straight games dating back to 2021, Bryant sits tied for No. 5 on the team with 49 career appearances (Devon Matthews).
- Bryant's production has increased each of the last three seasons, with 2022 featuring a career-high 32 tackles and his first two career sacks.
- The first sack of his career came at Cincinnati in his 44th career appearance and he added the second against No. 16/16 Penn State
- UCLA transfer **Myles Jackson** enrolled in the spring to attend classes and participate in spring practice and add another veteran for the group.
- Jackson made his biggest impact to date versus Western Kentucky with an interception in the end zone in the third quarter and a fourth-quarter fumble recovery in the red zone.
- His nose for the football showed again at Nebraska, as he recovered a fumble in the end zone for a touchdown in the second quarter.
- In eight career games at UCLA, Jackson made seven tackles with two for a loss. He also forced one fumble and came away with his first career sack at Arizona on Oct. 9, 2021.

* - Varsity letter earned

RECORD BREAKDOWN

2022	Allen at IU
Overall 3-6 Big Ten 1-5	29-38 16-33
Day Games 1-5 Night Games 2-1	22-30 7-8
Televised Games 3-6 ABC 0-1 Big Ten Network 1-2 ESPN 0-0 ESPNZ/ESPNU 0-2 FOX 0-1 FS1 1-0 CBSSN 0-0	28-37 2-9 16-10 0-4 3-4 0-6 5-4 3-0
vs. Ranked Opponents	3-22
Scoring First 2-1 Opponent Scores First 1-5	18-12 11-26
Leading at the Half 1-2 Trailing at the Half 2-2 Tied at the Half 0-2	25-6 4-29 0-3
Leading after Three Quarters 1-0 Trailing after Three Quarters 2-5 Tied after Three Quarters 0-1	26-4 3-33 0-1
In Overtime	3-1

2022	Allen at IU
Games decided by 7 or fewer points 2-2	11-15
Scoring less than 20 points 0-3 Scoring 20-29 points 1-2 Scoring 30-39 points 2-1 Scoring 40+ points 0-0	2-20 6-13 16-6 5-0
Allowing 10 points or less 0-0 Allowing 11-20 points 1-0 Allowing 21-30 points 2-1 Allowing 31+ points 0-5	9-0 8-3 7-6 5-29
Rushing for less than 100 yards 1-6 Rushing for 100-199 yards 1-0 Rushing for 200-299 yards 1-0 Rushing for 300+ yards 0-0	3-25 18-11 8-2 0-0
Passing for less than 200 yards. 1-1 Passing for 200-299 yards. 0-4 Passing for 300-399 yards. 2-1 Passing for 400+ yards. 0-0	8-12 9-17 11-6 1-3
Totaling less than 300 yards total offense 0-4 Totaling 300-399 yards total offense 1-2 Totaling 400-499 yards total offense 2-0 Totaling 500+ yards of total offense 0-0	2-15 7-14 14-8 6-1

2022	Allen at IU
Allowing less than 100 yards rushing 0-1 Allowing 100+ yards rushing	13-5 16-33
Allowing less than 300 yards total offense0-0 Allowing 300+ yards total offense	12-2 17-36
Having one 100-yard rusher	12-4 1-0 8-17
No turnovers .0-0 1-3 turnovers 3-6 4+ turnovers .0-0	8-2 21-32 0-4
No takeaways .1-2 1-2 takeaways .1-4 3+ takeaways .1-0	5-11 14-22 10-5
Winning in turnover margin	18-7 7-23 4-8
More than 30:00 of possession	19-11 10-27

BIG TEN BRIEFING

					31G 9	STANDI	IGS					
EAST DIVIS												
	B1G	PCT.	<u>H</u>	Α	DIV	STREAK	OVERALL	PCT.	HOME	AWAY	NTRL	STREAK
Michigan	6-0	1.000	3-0	3-0	5-0	W6	9-0	1.000	6-0	3-0		W9
Ohio State	6-0	1.000	3-0	3-0	3-0	W6	9-0	1.000	6-0	3-0		W9
Penn State	4-2	.667	2-1	2-1	1-2	W1	7-2	.778	4-1	3-1		W1
Maryland	3-3	.500	2-1	1-2	2-1	L1	6-3	.667	4-1	2-2		L1
Michigan State	2-4	.333	1-2	1-2	0-3	W1	4-5	.444	3-2	1-3		W1
Indiana	1-5	.167	1-3	0-2	0-4	L5	3-6	.333	3-3	0-3		L6
Rutgers	1-5	.167	1-3	0-2	1-2	L2	4-5	.444	2-3	2-2		L2
WEST DIVI	SION											
	B1G	PCT.	Н	Α	DIV	STREAK	OVERALL	PCT.	HOME	AWAY	NTRL	STREAK
Illinois	4-2	.667	2-1	2-1	4-0	L1	7-2	.778	5-1	2-1		L1
lowa	3-3	.500	1-1	2-2	2-1	W2	5-4	.556	3-2	2-2		W2
Purdue	3-3	.500	1-2	2-1	2-2	L2	5-4	.556	3-2	2-2		L2
Wisconsin	3-3	.500	2-1	1-2	2-1	W2	5-4	.556	4-2	1-2		W2
Minnesota	3-3	.500	1-1	2-2	1-2	W2	6-3	.667	4-1	2-2		W2
Nebraska	2-4	.333	1-2	1-1	0-4	L3	3-6	.333	2-4	1-1	0-1	L3
Northwestern	1-5	.167	0-2	0-3	1-2	L5	1-8	.111	0-5	0-3	1-0	L8

THIS WEEK IN THE B1G

Saturday, Nov. 12		
Rutgers at Michigan State	Noon	BTN
Purdue at Illinois	Noon	ESPN2
Indiana at Ohio State	Noon	FOX
Northwestern at Minnesota	3:30 p.m.	BTN
Wisconsin at Iowa	3:30 p.m.	FS1
Maryland at Penn State	3:30 p.m.	FOX
Nehraska at Michigan	3:30 n.m.	ARC

All Times ET

NCAA/BIG TEN RANKINGS SUMMARY

I EAW NA	NKING	iS	
OFFENSE	NCAA	B1G	TOTA
3rd Down Conversion Pct	96	12	.36
4th Down Conversion Pct	115	12	.33
Completion Percentage	116	13	.55
First Downs Offense	74	7	18
Fumbles Lost	41	7	
Passes Had Intercepted	119	12	1
Passing Offense	55	5	250
Passing Yards per Completion	121	13	10.0
Red Zone Offense	105	12	.76
Rushing Offense	129	14	78.
Sacks Allowed	113	14	3.1
Scoring Offense	100	11	23.
Tackles for Loss Allowed	122	14	8.2
Team Passing Efficiency	124	13	105.9
Total Offense	112	12	329.
DEFENSE		B1G	TOTA
3rd Down Conversion Pct Defense	NCAA 98	11	101A .42
4th Down Conversion Pct Defense	98 78	7	.53
Defensive TDs	78 49	7	
			00
First Downs Defense	96	11	20
Fumbles Recovered	46	3	
Passes Intercepted	80	12	00.4
Passing Yards Allowed	108	14	264.
Red Zone Defense	38 83	6 11	.80
Rushing Defense		14	157. 32
Scoring Defense	114 108	13	
Team Passing Efficiency Defense Team Sacks	89	10	147. 1.8
Team Tackles for Loss	72	10 8	1.8 5.
100111 10011100 101 2000			5. 422
Total Defense	104	12	
SPECIAL TEAMS	NCAA	B1G	TOTA
Blocked Kicks	24	3	
Blocked Kicks Allowed	91	11	
Blocked Punts			-
Blocked Punts Allowed	81	8	
Kickoff Return Defense	102	12	22.6
Kickoff Returns	10	2	24.1
Net Punting	48	10	39.
Punt Return Defense	103	13	10.
Punt Returns	113	12	4.7
TEAM	NCAA	B1G	TOTA
Fewest Penalties	33	6	4
Fewest Penalties Per Game	31	6	5.3
Fewest Penalty Yards	51	8	45
Fewest Penalty Yards Per Game	51	8	50.4
Time of Possession	131	14	24:1
Turnover Margin	100	11	(-0.56
Turnovers Gained	80	8	1
Turnovers Cost Winning Percentage	108 97	11 12	.33

		IND	IVII	DUAL
OFFENSE	NAME	NCAA	B1G	TTL
All Purpose	Cam Camper	135	18	81.29
Completion Percentage	Connor Bazelak	110	14	0.549
Completions Per Game	Connor Bazelak	8	2	26.0
Passing Efficiency	Connor Bazelak	112	14	107.1
Passing TDs	Connor Bazelak	67	8	12
Passing Yards	Connor Bazelak	42	3	2,099
Passing Yards Per Game	Connor Bazelak	28	3	262.4
Passing Yards per Completion	Connor Bazelak	111	14	10.09
Receiving TDs	Josh Henderson	166	16	3
Receiving Yards	Cam Camper	91	7	569
Receiving Yards Per Game	Cam Camper	34	5	81.3
Receptions Per Game	Cam Camper	17	3	6.6
	Emery Simmons	185	19	3.6
Rush Yards Per Carry	Shaun Shivers	138	16	3.76
Rushing TDs	Shaun Shivers	151	16	4
Rushing Yards	Shaun Shivers	158	16	399
Rushing Yards Per Game	Shaun Shivers	177	18	44.3
Total Offense	Connor Bazelak	60	5	244.2
Yards per Pass Attempt	Connor Bazelak	115	14	5.54
Yards per Reception				J.J4
raids per riccoption				
SCORING	NAME	NCAA	B1G	ΠL
Points Responsible For	Connor Bazelak	100	14	80
Points Responsible For Per Game	Connor Bazelak	82	11	10.0
Scoring	Charles Campbell	123	14	6.2
Total Points Scored	Charles Campbell	104	12	56
Total Touchdowns	Josh Henderson	122	12	6

\L	RANKINGS				
١	DEFENSE	NAME	NCAA	B1G	ΠL
	Forced Fumbles				
	Fumbles Recovered	Myles Jackson	9	1	2
		Cam Jones	85	7	1
		Jaylin Lucas	85	7	1
		Noah Pierre	85	7	1
		Jaylin Williams	85	7	1
	Interceptions Per Game	Tiawan Mullen	97	14	0.20
	Passes Defended				
	Sacks	Dasan McCullough	117	10	0.44
	Solo Tackles				
	Tackles For Loss				
	Total Interceptions	Tiawan Mullen	64	13	2
	Total Tackles	Aaron Casey	84	9	7.8
		Bryant Fitzgerald	230	22	6
		Bradley Jennings J		28	5.7
		Devon Matthews	373	35	5.1
		Tiawan Mullen	465	45	4.7
	SPECIAL TEAMS	NAME	NCAA	B1G	ΠL
	Combined Kick Returns	Jaylin Lucas	42	3	310
	Field Goal Percentage	Charles Campbell	45	4	.800
	Field Goals Per Game	Charles Campbell	30	2	1.33
	Kickoff Return TDs	Jaylin Lucas	1	1	1
	Kickoff Returns	Jaylin Lucas	6	1	28.2
	Punt Return TDs				
	Punt Returns				
	Punting	James Evans	17	5	44.8



ILLINOIS FIGHTING ILLINI

(7-2, 4-2 BIG TEN)

	[1 4, 1 4 0	10 1111/
Date	Opponent	Time (ET)/Result
A.27	Wyoming	W, 38-6
S.2	at Indiana *	L, 20-23
S.10	Virginia	W, 24-3
S.22	Chattanooga	W, 31-0
0.1	at Wisconsin *	W, 34-10
8.0	lowa *	W, 9-6
0.15	Minnesota *	W, 26-14
0.29	at Nebraska *	W, 26-9
N.5	Michigan State *	L, 15-23
N.12	Purdue *	Noon
N.19	at Michigan *	
N.26	at Northwestern	

^{*-}Big Ten game | West Division game in bold



IDAHO VANDALS (6-3, 5-1 BIG SKY)

Date	Opponent	Time (ET)/Result
S.3	at Washington State	L, 17-24
S.10	at Indiana	L, 22-35
S.17	Drake	W, 42-14
S.24	at Northern Arizona*	W, 27-10
0.1	Northern Colorado *	W, 53-35
0.15	at Montana *	W, 30-23
0.22	Portland State *	W, 56-21
0.29	at Sacramento State *	L, 28-31
N.5	Eastern Washington *	W, 48-16
N.12	UC Davis*	6 p.m.
N.19	at Idaho State *	2 p.m.

^{*-}Big Sky game



WESTERN KENTUCKY HILLTOPPERS (6-4, 4-2 CONFERENCE USA)

Date	Opponent '	Time (ET)/Result
A.27	Austin Peay	W, 38-27
S.3	at Hawaii	W, 49-17
S.17	at Indiana	L, 30-33 (OT)
S.24	FIU*	W, 73-0
0.1	Troy	L, 27-34
8.0	at UTSA *	L, 28-31
0.15	at Middle Tennessee *	W, 35-17
0.21	at UAB *	W, 20-17
0.29	North Texas *	L, 13-40
N.5	at Charlotte *	W, 59-7
N.12	Rice*	2 p.m.
N.19	at Auburn	
N.26	at Florida Atlantic*	Noon

^{*-}Conference USA game



CINCINNATI BEARCATS

(7-2, 4-1 AAC)

_	(7 2, 7 1 1/10)				
Date	Opponent	Time (ET)/Result			
S.3	at No. 19 Arkansas	L, 24-31			
S.10	Kennesaw State	W, 63-10			
S.17	vs. Miami (Ohio)	W, 38-17			
S.24	Indiana	W, 45-24			
0.1	at Tulsa *	W, 31-21			
8.0	South Florida *	W, 28-24			
0.22	at SMU *	W, 29-27			
0.29	at UCF *	L, 21-25			
N.5	Navy *	W, 20-10			
N.11	East Carolina *	8 p.m.			
N.19	at Temple *				
N.26	Tulane *	Noon or 3:30 p.m.			

^{*-}American Athletic Conference game



NEBRASKA CORNHUSKERS

' (3-6, 2-4 BIG TEN)			
t	Time (ET)/Result		
western *	L, 28-31		
ota	W, 38-17		
outhern	L, 42-45		
	L, 14-49		
	W, 35-21		
*	W, 14-13		
*	L, 37-43		
	L, 9-26		
ta *	L, 13-20		
*	3:30 p.m.		
in *			
•	4 p.m.		
	t western * ota outhern * * * * * * * * * * *		

^{*-}Big Ten game | West Division game in bold



MICHIGAN WOLVERINES (9-0. 6-0 BIG TEN)

_	(0 0, 0 0 DIG ILN)			
Date	Opponent	Time (ET)/Result		
S.3	Colorado State	W, 51-7		
S.10	Hawaii	W, 56-10		
S.17	Connecticut	W, 59-0		
S.24	Maryland *	W, 34-27		
0.1	at lowa *	W, 27-14		
0.8	at Indiana *	W, 31-10		
0.15	Penn State *	W, 41-17		
0.29	Michigan State *	W, 29-7		
N.5	at Rutgers *	W, 52-17		
N.12	Nebraska *	3:30 p.m.		
N.19	Illinois *			
N.26	at Ohio State *	Noon		

^{*-}Big Ten game | East Division game in bold



MARYLAND TERRAPINS

(6-3, 3-3 BIG TEN)

Date	Opponent	Time (ET)/Result
S.2	Buffalo	W, 31-10
S.11	at Charlotte	W, 56-21
S.18	SMU	W, 34-27
S.24	at Michigan *	L, 27-34
0.2	Michigan State *	W, 27-13
8.0	Purdue *	L, 29-31
0.15	at Indiana *	W, 38-33
0.29	Northwestern *	W, 31-24
N.5	at Wisconsin *	L, 10-23
N.12	at Penn State *	3:30 p.m.
N.19	at Ohio State *	
N.26	Rutgers *	

^{*-}Big Ten game | East Division game in bold



RUTGERS SCARLET KNIGHTS

(4-5 1-5 RIG TEN)

	[10,100]	u ILII)
Date	Opponent	Time (ET)/Result
S.3	at Boston College	W, 22-21
S.10	Wagner	W, 66-7
S.17	at Temple	W, 16-14
S.24	lowa *	L, 10-27
0.1	at Ohio State *	L, 10-49
0.7	Nebraska *	L, 13-14
0.22	Indiana *	W, 24-17
0.29	at Minnesota *	L, 0-31
N.5	Michigan *	L, 17-52
N.12	at Michigan State *	Noon
N.19	Penn State *	
N.26	at Maryland *	

^{*-}Big Ten game | East Division game in bold



PENN STATE **NITTANY LIONS**

(7-2, 4-2 BIG TEN)

Date	Opponent	Time (ET)/Result
S.1	at Purdue *	W, 35-31
S.10	Ohio	W, 46-10
S.17	at Auburn	W, 42-12
S.24	Central Michigan	W, 33-14
0.1	Northwestern *	W, 17-7
0.15	at Michigan *	L, 17-41
0.22	Minnesota *	7:30 p.m.
0.29	Ohio State *	L, 31-44
N.5	at Indiana *	W, 45-14
N.12	Maryland *	3:30 p.m.
N.19	at Rutgers *	·
N.26	Michigan State *	

^{*-}Big Ten game | East Division game in bold



OHIO STATE BUCKEYES

	ַ טום טיס, טיט (טיט)	(9-U, 0-U DIU IEN)			
Date	Opponent	Time (ET)/Result			
S.3	No. 5 Notre Dame	W, 21-10			
S.10	Arkansas State	W, 45-12			
S.17	Toledo	W, 77-21			
S.24	Wisconsin *	W, 52-21			
0.1	Rutgers *	W, 49-10			
0.8	at Michigan State *	W, 49-20			
0.22	lowa *	W, 54-10			
0.29	at Penn State *	W, 44-31			
N.5	at Northwestern *	W, 21-7			
N.12	at Indiana *	Noon			
N.19	at Maryland *				
N.26	Michigan *	Noon			

^{*-}Big Ten game | East Division game in bold



MICHIGAN STATE SPARTANS

(4-J, Z-4 D	16 1EN)
Opponent	Time (ET)/Result
Western Michigan	W, 35-13
Akron	W, 52-0
at Washington	L, 28-39
Minnesota *	L, 7-34
at Maryland *	L, 13-27
at Ohio State *	L, 20-49
Wisconsin *	W, 34-28 (20T)
at Michigan *	L, 7-29
at Illinois *	W, 23-15
Rutgers *	Noon
Indiana *	
at Penn State *	
	Opponent Western Michigan Akron at Washington Minnesota * at Maryland * at Ohio State * Wisconsin * at Michigan * at Illinois * Rutgers * Indiana *

^{*-}Big Ten game | East Division game in bold



PURDUE BOILERMAKERS /5_1 3_3 RIG TEN)

(3-4, 3-3 816 1		516 IEN)
Date	Opponent	Time (ET)/Result
S.1	Penn State *	L, 31-35
S.10	Indiana State	W, 56-0
S.17	at Syracuse	L, 29-32
S.24	FAU	W, 28-26
0.1	at Minnesota *	W, 20-10
0.8	at Maryland *	W, 31-29
0.15	Nebraska *	W, 43-37
0.22	at Wisconsin *	L, 24-35
N.6	lowa *	L, 3-24
N.12	at Illinois *	Noon
N.19	Northwestern *	
N.26	at Indiana *	

^{*-}Big Ten game | West Division game in bold



PERSONAL

Family	Wife - Tracy;
	Daughters - Hannah (25) & Brittney (21)
	Son - Thomas (23)
High School	New Castle
College	Maranatha Baptist University, '92 Indiana '02

COACHING EXPERIENCE

Temple Heights High School (Fla.)

1992-94: Head Coach

Armwood High School (Fla.) 1995-96: Defensive Coordinator

Marion High School (Ind.)

1997: Defensive Coordinator

Ben Davis High School (Ind.)

1998-2003: Defensive Coordinator

2004-06: Head Coach

Wabash College (11-2)

2007: Special Teams Coordinator/Secondary Lambuth (20-5)

2008-09: Assistant Head Coach/Defensive Coordinator/Linebackers Drake (8-4)

2010: Defensive Coordinator/Linebackers

Arkansas State (10-3) 2011: Assistant Head Coach

Mississippi (24-15)

2012-14: Linebackers/Special Teams Coordinator

South Florida (8-5)

2015: Defensive Coordinator

Indiana (29-38 as Head Coach)

2016: Associate Head Coach/Defense

2016-: Head Coach

ROWI EXPERIENCE

DO III EMI	EIIIEIIOE
2012	GoDaddy.com Arkansas State
2013	BBVA Compass Mississippi
2013	Music City Mississippi
2014	Peach Mississippi
2015	Miami Beach South Florida
2016	Foster Farms Indiana
2020	Gator Bowl Indiana
2021	Outback Bowl Indiana

- The 2020 American Football Coaches Association National Coach of the Year, Tom Allen's 26 wins are tied for the most for an Indiana head football coach over his first six seasons with the program's all-time winningest coach Bill Mallory.
- Named the 2020 Hayes-Schembechler Coach of the Year (Big Ten coaches vote) and the Dave McClain Coach of the Year (Big Ten media vote).
- Joined Mallory (1986, 1987) as the only Hoosier head coaches to earn the honor.
- Received the 2020 Grant Teaff Coach of the Year from the Fellowship of Christian Athletes.
- Became the third IU head coach to be named AFCA National Coach of the Year along with Bo McMillin (1945) and John Pont (1967).
- Allen was also a finalist for the 2020 Paul "Bear" Bryant Coach of the Year Award, the George Munger College Coach of the Year Award, the Dodd Trophy, and the Eddie Robinson Coach of the
- A 30-year coaching veteran, Allen was named the program's 29th head football coach on Dec. 1, 2016.
- Made his head coaching debut in the 2016 Foster Farms Bowl.
- The New Castle, Ind., native joined Indiana's staff as associate head coach/defense on Jan. 15, 2016, and he promptly went on to become a Broyles Award nominee.
- Allen has strong ties to the Hoosier state as he served as head coach at Ben Davis High School (2004-06), defensive coordinator at Ben Davis (1998-03) and Marion High School (1997), and earned his master's degree from IU (2002).
- Over the past 28 seasons, the teams for which Allen has been a member of the coaching staff have posted a combined record of 251-106 (.704).

MAKING HISTORY (2020)

- Indiana (6-2, 6-1 B1G) finished the year ranked for a program record 10-consecutive weeks, including a No. 12 final rating from the Associated Press, its highest final ranking since 1967 (No. 4).
- IU played in consecutive January bowl games for the first time in school history with its invitation to the 2021 Outback Bowl.
- The Hoosiers were ranked in the Top 10 six times, the secondmost in program history behind the 1945 team (9 weeks).
- Indiana collected its first Top-10 ranking in the Nov. 8 AP Poll (No. 10) since Sept. 22, 1969 (No. 10).
- IU's No. 7 rating (Dec. 13, 20) was its best in the AP Poll since Nov. 27, 1967 (No. 4).
- The Hoosiers three Top-25 victories tied for the third-most in the country and matched the school record (1945).
- Indiana clinched a winning league record in consecutive seasons for the first time since 1987-88 and for the sixth time overall (1967-68, 1944-46, 1936-37).
- IU's six conference wins tied for the most in program history
- The Hoosiers 11 Big Ten victories over the 2019-20 seasons tied for the most in a two-year span in school history (1987-88).
- Indiana collected its first win over No. 16 Wisconsin (14-6) since defeating the Badgers in 2001 and 2002, the former coming at Camp Randall Stadium.
- IU recorded its first road victory over a ranked opponent since No. 18 Missouri in 2014, and its first B1G road win over a ranked opponent since No. 22 Michigan State in 2001.
- The Hoosiers matched a program record with five-straight league victories (1967) before losing at No. 3 Ohio State and have won 11 of their last 14, their most successful stretch in conference games in school history.
- Indiana defeated Michigan State, 24-0, to reclaim the Old Brass Spittoon for the first time since 2016 and earn its first win in East Lansing since 2001.
- IU's 38-21 victory over No. 23 Michigan was its first over the Wolverines since 1987.
- The Hoosiers 36-35, overtime win against No. 8 Penn State in the season opener was the sixth against a Top-10 opponent in program history, with the last coming at No. 9 Ohio State in 1987.
- It marked Indiana's first Top-10 victory at Memorial Stadium since 1967 (No. 3 Purdue).
- IU defeated PSU, U-M, MSU, and UW in the same season for the first time in school history and beat the Wolverines and Spartans in the same year for the first time since 1967.

BREAKTHROUGH SEASON (2019)

- · Guided the Hoosiers to the 2020 TaxSlayer Bowl, the program's first bowl game in the state of Florida.
- Indiana finished with an 8-5 record and a 5-4 Big Ten mark.
- . IU reached eight wins for just the eighth time in school history and the first time since 1993, and it finished one win shy of matching the program record set in 1945 and 1967.
- The Hoosiers five-conference wins tied for the fourth-most in school history, one off the program record of six (1967, 1987, 2020).
- Indiana posted a winning conference mark for the first time since 1993 (5-3) and its first winning season overall since 2007 (7-6).
- . On Nov. 10, IU entered the Associated Press Poll (No. 24) for the first time since Sept. 20, 1994, and moved into the Coaches Poll (No. 25) for the first time since Oct. 17, 1994.

HOOSIER HONORS

- · Achieved unparalleled recruiting success. IU's 2022 signing class was the highest rated in program history and finished in the Top 25 nationally, besting the previous top-ranked classes of 2018 and 2019, and included a record eight four-star prospects.
- The 2021 class locked in five of the Top 11 prospects in the state of Indiana
- · Three coaches on Allen's staffs have been candidates for the Broyles Award, including 2020 finalist Kane Wommack and 2019 semifinalist Kalen DeBoer.
- · Wommack is currently the South Alabama head coach and DeBoer is the Washington head coach.
- In his four seasons as head coach, 54 Hoosiers have earned All-Big Ten honors.
- Tiawan Mullen became the first cornerback in program history to garner first-team All-America recognition in 2020.
- Wide receiver Ty Fryfogle and linebacker Micah McFadden collected third-team All-America accolades, giving Indiana three All-Americans in the same campaign for the first time since 2007.
- A school record 16 IU standouts received All-Big Ten honors in 2021 and Fryfogle became the first wideout in Indiana history to be named the Big Ten Richter-Howard Receiver of the Year.
- Fryfogle also was one of 11 Biletnikoff Award semifinalists, and Michael Penix Jr. was one of 17 Davey O'Brien Award semifinalists.
- · A program record seven Hoosiers, including a school record four first-teamers, earned defensive recognition in 2021.
- Thirteen IU players secured 2017 all-conference honors, including six defenders, which matched 2016's mark.
- Mullen was named a 2019 True Freshman All-American.
- Thirty Hoosiers have been drafted or invited to NFL camps over the last five seasons, including a school-record 11 in 2018.
- · Fifteen have worked out over the last four NFL Combines, highlighted by a program-record five in 2018.
- Linebacker Micah McFadden (5th round, New York Giants-2022), safety Jamar Johnson (5th round, Denver-2021), guard Simon Stepaniak (6th round, Green Bay-2020), guard Wes Martin (4th round, Washington-2019), tight end Ian Thomas (4th round, Carolina-2018), and linebacker Chris Covington (6th round, Dallas-2018) have been selected in the NFL Draft.
- Wide receiver Simmie Cobbs Jr., kicker Griffin Oakes, and linebacker Tegray Scales garnered 2017 first-team all-league recognition. Oakes was named the Bakken-Andersen Kicker of the Year.
- Harry Crider became the 10th Hoosier to receive Academic All-America honors in 2021.
- A school-record 39 student-athletes collected Academic All-Big Ten in 2021, and Allen's five-year mark stands at 134.

- . Tom and his wife, Tracy, have three children, Hannah (25), Thomas (23), and Brittney (21). Thomas was a linebacker for the Hoosiers from 2018-21.
- Earned his bachelor's degree from Maranatha Baptist University (Wis.) in 1992.

COACHING STAFF

CRAIG JOHNSON (FIELD)

Associate Head Coach/Running Backs 1st season at Indiana

• Owns 38 years of coaching experience, including 20 in the collegiate and 18 in the professional ranks.



- Mentored five All-Pros, highlighted by 2018 NFL Rookie of the Year Saquon Barkley and three-time Pro-Bowler Chris Johnson.
 Also tutored 2003 Co-MVP Steve McNair and 2006 Offensive Rookie of the Year Vince Young.
- Worked at three of the current Big Ten institutions: Maryland (1997-98), Northwestern (1992-96) and Rutgers (1986-88). Won back-to-back Big Ten titles while at Northwestern (1995-96).

BRANDON SHELBY (FIELD)

Assistant Head Coach/Cornerbacks 13th season at Indiana

- Brings 17 seasons on the collegiate sideline in 2022, including the last 13 at Indiana.
- In 2020, Tiawan Mullen became the first cornerback in program history to earn first-team All-America honors and was IU's first first-team All-Big Ten selection since Tracy Porter (2007).
- Jaylin Williams collected second-team all-league recognition in 2020 to mark the first time in program history two cornerbacks received All-B1G honors in the same season.



Offensive Coordinator/Quarterbacks 1st season at Indiana





- In one season as the offensive coordinator at Florida State (2018), the Seminoles ranked No. 2 in the ACC and No. 28 nationally in passing yards per game (270.1).
- In 2012, helped North Carolina win the ACC's Coastal Division and finish No. 14 in the nation in total yards (485.6).
- Spent the last three seasons as the head coach at UMass.

ADAM HENRY (FIELD)

Co-Offensive Coordinator/Wide Receivers 1st season at Indiana

• Brings 25 years of coaching experience, including 13 in the collegiate and 12 in the professional ranks.



- Coached Pro Bowlers Odell Beckham Jr., Anquan Boldin, Amari Cooper, CeeDee Lamb, Jarvis Landry, and Zach Miller.
- Developed Beckham and Landry at LSU, as the duo became the first pair of receivers in program history to finish with over 1,000 yards in the same year (2013).
- Spent 10 seasons at his alma mater, McNeese State, to begin his coaching career and is a member of the MSU Hall of Fame.

ROD CAREY (FIELD)

Run Game Coordinator/Offensive Line 1st season at Indiana

- A 25-year coaching veteran, with 10 years as a collegiate head coach.
- Reached seven bowl games in 10 seasons as a head coach, including the 2013 Orange Bowl while at Northern Illinois.
- Won 64 games as a head coach (64-50) at Northern Illinois (2012-18) and Temple (2019-21).
- Tutored seven All-Americans while at NIU, including the first two-time All-American in defensive end Sutton Smith.

JASON JONES (FIELD)

Safeties 3rd season at Indiana

- Enters 20th season on a collegiate sideline, including 16 seasons with Power 5 programs.
- Mentored nine first-team all-conference honorees and 20 all-league selections, including eight in the SEC and five in the Big 12. Tutored four Jim Thorpe Award semifinalists and one Bronko Nagurksi Award finalist.
- A member of five conference championship teams and coached in 14 bowl games, including two New Year's Six games.
- Two-year starters at Alabama and part of 1999 SEC title team.

PAUL RANDOLPH (FIELD)

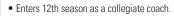
Defensive Line

1st season at Indiana

- Spent all 24 years in coaching at the college ranks, with 21 coaching the defensive line. Has coached in all five Power 5 conferences.
- Helped programs to a bowl game on 17 occasions, including nine straight from 2010-2018
- Played 10 seasons in the Canadian Football League (Winnipeg, 1988-95; Montreal, 1996-97). Served two years as a team captain and player-coach in Montreal and won two Grey Cups (1988, 1990) in Winnipeg.

KASEY TEEGARDIN (FIELD)

Special Teams Coordinator/Outside Linebackers 5th season at Indiana



• Kicker Charles Campbell earned 2020 secondteam All-Big Ten honors and punter Haydon

Whitehead carded honorable-mention recognition, as Whitehead was a Ray Guy Award semifinalist.

- The Hoosiers finished 2021 tied for first in the country with four blocked punts.
- Hired as the then-youngest defensive coordinator in the NCAA (24 years old) at the University of Charleston in 2010.

CHAD WILT (FIELD)

Defensive Coordinator/Linebackers 1st season at Indiana

- The two-time All-American defensive end at Taylor (Ind.) University owns 21 seasons as a collegiate coach.
- Spent 2020-21 at Big Ten member Minnesota and helped develop a top-10 defense in all four major categories in 2021.
- Appeared in 12 bowl games as a coach and posted a 3-0 record versus Navy during his time at Army.
- In two seasons at Maryland, developed three NFL Draft choices on the defensive line, including Yannick Ngakoue and Quinton Jefferson in 2016.

KEVIN WRIGHT (FIELD)

Tight Ends

3rd season at Indiana

- A 20-years coaching veteran with experience in both high school and college. Was a high school head coach for 16 years, along with two seasons as the offensive coordinator at Western Kentucky.
- The 2022 inductee into the Indiana Football Hall of Fame has coached 13 years in the state of Indiana and spent five seasons at IMG Academy in Bradenton, Fla (2015-19).
- Tutored Peyton Hendershot to third-team All-Big Ten honors in 2021, as he left IU as the Hoosiers' tight ends receptions (136) and yardage (1,479) leader, and was No. 2 with 14 touchdowns.

ATHLETIC PERFORMANCE



AARON WELLMAN

Senior Assistant AD for Football Performance 3rd season at Indiana

- Owns 25 years of experience, including 14 in the Big Ten.
- Led strength and conditioning efforts for 16 years with stints at the Michigan (2011-14), San Diego State (2009-10), and Ball State

(2004-08), in addition to the New York Giants (2016-19).

- Started his career as a graduate assistant at Indiana (1997-98) before being elevated to assistant strength and conditioning coach (1998-2001).
- Earned his degree in exercise science in 1996, added a master's degrees from Indiana in applied sport science (1998) and nutrition science (2009), and his PhD (2018) from Bond University in Queensland, Australia.
- A native of Ligonier, Indiana, was a four-year member of the Manchester (Ind.) University football team.

JUSTIN COLLETT

Athletic Performance Coach 3rd season at Indiana

- Owns five seasons as a college strength and conditioning coach, including stops at two Power 5 programs, Tennessee and Indiana.
- Spent the 2019 campaign as a football strength and conditioning assistant at Tennessee.
- Head strength and conditioning coordinator from 2017-19 at his alma mater, Maryville College.
- Played offensive line and was a team-captain and all-conference pick as a senior.

JORDAN HICKS

Athletic Performance Coach 2nd season at Indiana

- Owns 13 seasons as a collegiate athletic performance coach, with stops at Kentucky (2009), North Alabama (2010-11), Utah (2012-18) and Utah State (2019-20).
- Served as the director of strength and conditioning at Utah State for the two seasons prior to joining Indiana.
- Assistant director of sports performance at the University of Utah for seven years, where he worked with the football (2012-19) and track and field (2012-14) programs.
- Collegiate defensive end at Southern Illinois (2000-01) and Georgetown (Ky.) College (2002-04). Played for the Tampa Bay Buccaneers and with two NFL Europe franchises.

CAMERON JOSSE

Athletic Performance Coach 3rd season at Indiana

- Owns eight years of experience preparing and managing multiple levels of athletes, including one season at UNC Charlotte where he worked as the associate director of football performance.
- Trained over 40 professional athletes, including NFL, NHL, UFC, and WWE talents.
- Played defensive back at Rhode Island (2010-13).

DRUE HARRIS

Athletic Performance Coach 1st season at Indiana

- Enters his third year in the collegiate athletic performance profession, with stops at Grambling, Campbell, Florida State and Hawaii.
- Served as interim director of sports performance at Grambling in the spring of 2022.
- Played football at Army (2015-16) and Colorado State (2017-20).



DEPTH CHART

OF	FENSE			
<u>LT</u> 70 77	Luke Haggard Joshua Sales Jr.	6-7 6-6	305 311	Sr.+ FrR
LG 50 53	Zach Carpenter Vinny Fiacable	6-5 6-4	305 308	JrR FrR
<u>C</u> 56 62 55	Mike Katic Cameron Knight Caleb Murphy	6-4 6-3 6-4	310 295 295	JrR SoR SoR
RG 67 73	Kahlil Benson Tim Weaver	6-6 6-6	313 313	SoR JrR
RT 77 51	Joshua Sales Jr. Parker Hanna	6-6 6-5	311 302	FrR Sr.+
WF 10 1	_	6-2 6-5	175 210	Jr. So.
WF 7 18	D.J. Matthews Jr. Javon Swinton	5-11 6-2	160 190	Gr.+ Jr.
TE 88 48 0	Carrioo Borriba	6-6 6-6	252 251	Jr. FrR
	Aaron Steinfeldt	6-5	246	FrR
WF 0 19	Emery Simmons	6-1 6-3	186 188	Sr. So.
QB 9 14	Connor Bazelak	6-3 6-4	224 212	JrR SrR
2 26 12	Shaun Shivers Josh Henderson Jaylin Lucas	5-7 5-11 5-9	186 215 185	Sr.+ Sr. Fr.

DE	FENSE			
DE 6 41 10	James Head Jr. Beau Robbins Myles Jackson	6-5 6-5 6-2	257 272 255	Sr.+ JrR SoR
DT 94 47 91	Demarcus Elliott	6-3 6-4 6-4	315 283 320	Sr.+ SrR JrR
DT 50 51	Sio Nofoagatoto'a Patrick Lucas Jr.	6-3 6-3	315 322	Sr. JrR
BU 92 0		6-2 6-5	250 230	SrR+ Fr.
<u>LB</u> 44 14 4	, laron oacoj	6-2 6-2 6-3	225 223 228	SrR Fr. Sr.+
LB 5 43	Bradley Jennings Jr. Matt Hohlt	6-1 6-2	221 222	SrR+ FrR
HU 21 16		5-11 6-0	176 199	SrR So.
CB 23 7	Jaylin Williams Christopher Keys	6-0 6-0	185 183	Sr.+ SoR
S 1 19	Devon Matthews Josh Sanguinetti	6-2 6-1	206 190	Sr.+ JrR
24	Bryson Bonds	6-1	207	Jr.
S 31 17	Bryant Fitzgerald Jonathan Haynes	6-0 5-11	206 202	SrR+ Gr.+
CB 3 9	Tiawan Mullen Brylan Lanier	5-10 6-1	181 176	Sr. FrR

SP	ECIAL TEAMS			
93 80	Charles Campbell Chris Freeman	5-9 6-2	170 192	SrR SoR
- 00	Chris Freeman Charles Campbell	6-2 5-9	192 170	SoR SrR
	James Evans Alejandro Quintero	6-1 6-1	218 195	So. So.
	Sean Wracher Jake Wellmann	6-4 6-1	207 216	Sr. SoR
	James Evans Alejandro Quintero	6-1 6-1	218 195	So. So.
	Jaylin Lucas Andison Coby	5-9 6-2	185 175	Fr. Jr.
PR 7 80	D.J. Matthews Jr. Connor Delp	5-11 5-10	160 170	Gr.+ FrR

PRONUNCIATION GUIDE

Connor Bazelak	bays-lack
Kahlil Benson	
Andison Coby	
LeDarrius Cox	luh-dare-E-us
Vinny Fiacable	FEE-uh-cable
Matt Hohlt	
Malachi Holt-Bennett	Mal-uh-kie
Mike Katic	Kay-dick
Brylan Lanier	BRY-lynn luh-near
Devon Matthews	duh-von
Dasan McCullough	duh-sawn
J'mari Monette	juh-mar-E moe-net
Sio Nofoagatoto'a	See-oh Nofo-onga-tuh-toe-a
Alejandro Quintero	kwin-tear-0
	Sane-gwah-net-ee
Shaun Shivers	SHY-vurs
Aaron Steinfeldt	Stine-felt
JH Tevis	
Sean Wracher	Ratcher

Any extra seasons of eligibility awarded due to COVID-19 will be recognized following a player's regular senior season. A "+" will be added to indicate the extra season.

COACHING STAFF



Tom Allen Head Coach/ Defensive Play Caller Field



Adam Henry Co-Offensive Coordinator/ Wide Receivers Field



Kasey Teegardin Special Teams Coordinator/ Outside Linebackers Field



Craig Johnson
Associate Head Coach/
Running Backs
Field



Rod Carey Run Game Coordinator/ Offensive Line Field



Chad Wilt
Defensive Coordinator/
Linebackers



Brandon Shelby Assistant Head Coach/ Cornerbacks Field



Jason Jones Safeties



Kevin Wright
Tight Ends
Field



Walt Bell
Offensive Coordinator/
Quarterbacks
Booth



Paul Randolph
Defensive Line
Field



Aaron Wellman Senior Assistant AD for Football Performance Field

NUMERICAL ROSTER

NOTE: IU Athletics advanced players eligibility forward as normal in 2020-21. Any extra seasons of eligibility awarded due to COVID-19 will be recognized following a player's regular senior season. A "+" will be added to indicate the extra season.

No.	Name	Pos.	Ht.	Wt.	Yr.	Hometown/Last School
0	McCullough, Dasan	OLB	6-5	225	Fr.	Bloomington, Ind./Bloomington South
0	Simmons, Emery	WR	6-1	188	Sr.	Parkton, N.C./University of North Carolina
1	Matthews, Devon****	DB	6-2	205	Sr.+	Jacksonville, Fla./Ribault
1	McCulley, Donaven*	WR	6-5	210	So.	Indianapolis, Ind./Lawrence North
2	Monds III, James	DB	5-11	182	Fr.	Fort Pierce, Fla./Vero Beach
2	Shivers, Shaun	RB	5-7	188	Sr.+	Fort Lauderdale, Fla./Auburn University
3	Mullen, Tiawan***	DB	5-10	180	Sr.	Fort Lauderdale, Fla./Coconut Creek
3	Cooper Jr., Omar	WR	6-1	191	Fr.	Indianapolis, Ind./Lawrence North
4	Jones, Cam****	LB	6-3	228	Sr.+	Memphis, Tenn./Saint Benedict at Auburndale
4	Baker, David*	WR	6-3	202	SoR	Indianapolis, Ind./Scecina Memorial
5	Jennings Jr., Bradley	LB	6-1	222	SrR+	Jacksonville, Fla./University of Miami (Fla.)
5	Williams II, Dexter	QB	6-1	200	SoR	Macon, Ga./Mount de Sales
6	Head Jr., James****	DL	6-5	257	Sr.+	Miami, Fla./Southridge
6	Camper, Cam	WR	6-2	200	Jr.	Lancaster, Texas/Trinity Valley C.C.
7	Keys, Christopher**	DB	6-0	183	SoR	Collins, Miss./Collins
7	Matthews Jr., D.J.*	WR/RS	5-11	160	Gr.+	Jacksonville, Fla./Florida State University
8	Casey, Jared	LB	6-3	215	JrR	Louisville, Ky./University of Kentucky
8	Smith, Jaquez	WR	6-1	200	FrR	Fairburn, Ga./Westlake
9	Lanier, Brylan	DB	6-1	182	FrR	Tuscaloosa, Ala./University of Alabama
			6-3		JrR	
9	Bazelak, Connor	QB		220		Dayton, Ohio/University of Missouri Jonesboro, Ga./UCLA
10	Jackson, Myles	OLB	6-2	251	SoR	, ,
10	Coby, Andison	WR	6-2	175	Jr.	Fort Lauderdale, Fla./University of Tennessee
12	Watley-Neely, Lem*	DB	6-0	180	SoR	Harper Woods, Mich./Harper Woods
12	Lucas, Jaylin	RB	5-9	170	Fr.	Houma, La./Edna Karr
13	Mullen, Trevell	DB	5-11	160	Fr.	Fort Lauderdale, Fla./Coconut Creek
13	Perry, Kamryn	WR	5-9	162	Fr.	Marietta, Ga./Marietta
14	Turner, Kaiden	LB	6-2	223	Fr.	Fayetteville, Ark./Fayetteville
14	Tuttle, Jack***	QB	6-4	210	SrR	San Marcos, Calif./University of Utah
15	Dunnam, Phillip	DB	6-1	180	Fr.	Miami, Fla./North Miami Beach
15	Sorsby, Brendan	QB	6-3	221	Fr.	Corinth, Texas/Lake Dallas
16	Grier, Jordan*	DB	6-0	202	So.	Ellenwood, Ga./Cedar Grove
16	Gremel, Grant*	QB	6-3	202	JrR	Noblesville, Ind./Noblesville
17	Haynes, Jonathan*	DB	5-11	200	Gr.+	Benoit, Miss./Ole Miss
18	Swinton, Javon**	WR	6-2	190	Jr.	Stafford, Va./North Stafford
19	Sanguinetti, Josh***	DB	6-1	190	JrR	Lauderdale Lakes, Fla./University School
19	Holt-Bennett, Malachi*	WR	6-3	191	So.	Birmingham, Ala./Fairfield High
20	Moore, Louis	DB	6-1	190	Jr.	Mesquite, Texas/Navarro (Texas) College
21	Pierre, Noah****	DB	5-11	180	SrR	Hialeah, Fla./Champagnat Catholic
22	Sharpe, Jamari	DB	6-1	187	Fr.	Miami, Fla./Northwestern
23	Williams, Jaylin****	DB	6-0	188	Sr.+	Memphis, Tenn./Germantown
24	Bonds, Bryson**	DB	6-1	204	SoR	Crowley, Texas/Crowley
25	Jontz, Will*	TE	6-3	220	JrR	Brighton, Mich./Brighton
26	Henderson, Josh	RB	5-11	215	Sr.	Pennington, N.J./University of North Carolina
27	Trueblood, Xavier	LB	5-11	215	SoR	Bloomington, Ind./Bloomington North
27	Howland, Trent*	LB	6-3	235	FrR	Joliet, III./Joliet West
28	Spegal, Charlie*	RB	5-10	221	SoR	New Palestine, Ind./New Palestine
29	Zaccheo, Liam	DB	6-0	185	SoR	Jensen Beach, Fla./Jensen Beach
30	Evans, Mitchell	DB	5-11	190	Fr.	Greenwood, Ind./Center Grove
31	Fitzgerald, Bryant****	DB	6-0	205	SrR+	Indianapolis, Ind./Avon
33	Hole, Connor	DB	5-11	180	SoR	Jamestown, Ind./Western Boone
33	Holloman, David*	RB	6-0	205	FrR	Auburn Hills, Mich./Avondale
34	Utzinger, Jeff	LB	6-2	222	Fr.	Indianapolis, Ind./Cathedral
35	Stewart, Aaron	DB	5-11	175	Fr.	Fort Wayne, Ind./Carroll
35	Wethington, Brett	RB	6-0	216	SoR	Thorntown, Ind./Western Boone
36	Grieser, Nicholas*	DB	6-0	190	JrR	New Castle, Ind./New Castle
36	Lozano, Reece	RB	6-1	190	Fr.	Bloomington, Ind./Bloomington North
37	Schott, Jackson	OLB	6-3	190	FrR	Greenwood, Ind./Miami (Ohio) University
37	McMahon, Declan	RB	6-0	192	Fr.	Brooklyn, N.Y./Poly Prep Country Day School
38	Pearce, Drew	DB	5-11	187	FrR	Tipton, Ind./Tipton
38	Wasserstrom, Jackson	WR	6-1	175	Fr.	Westfield, Ind./Westfield
39	Barnes, Ryan**	TE	6-4	240	гі. SrR	Noblesville, Ind./Noblesville
40	Thomas Jr., Richard	OLB	6-2	245	Fr.	Fort Lauderdale, Fla./American Heritage
41	Robbins, Beau**	DL	6-5	272	JrR	Carmel, Ind./Carmel
42	Finley, Patrick	DB	6-0	186	SoR	Fort Wayne, Ind./Bishop Dwenger
	Hohlt, Matt*	LB	6-2	222	FrR	Greenwood, Ind./Center Grove
43						
44	Casey, Aaron***	LB	6-2	228	SrR	Douglasville, Ga./Alexander
		LB OLB TE	6-2 6-2 6-5	228 237 245	SrR FrR JrR	Douglasville, Ga./Alexander Carmel, Ind./Carmel Winnetka, III./New Trier

ALPHABETICAL ROSTER

No.	Name	Pos.
4	Baker, David*	. WR
88	Barner, AJ**	TE
39	Barnes, Ryan**	
9	Bazelak, Connor	
76	Bedford, Matthew***	
67	Benson, Kahlil	
48	Bomba, James	
24	Bonds, Bryson**	
58 92	Bradberry, Chris	
93	Campbell, Charles***	. ULD
6	Camper, Cam	W/R
58	Cannon, Aden	
50	Carpenter, Zach*	
44	Casey, Aaron***	
8	Casey, Jared	
10	Coby, Andison	
3	Cooper Jr., Omar	
91	Cox, LeDarrius.	
49	Daugstrup, Sam	
60	Davis, Dalton	
80	Delp, Connor	. WR
15	Dunnam, Phillip	DB
94	Elliott, Demarcus***	DL
94	Evans, James*	P
30	Evans, Mitchell	
53	Fiacable, Vinny	OL
42	Finley, Patrick	DB
31	Fitzgerald, Bryant****	DB
86	Foley, Brody	TE
80	Freeman, Chris**	K
54	Greer, Jack	OL
16	Gremel, Grant*	
16	Grier, Jordan*	
36	Grieser, Nicholas*	
70	Haggard, Luke**	
51	Hanna, Parker	
82	Harris, Christian***	. WR
17	Haynes, Jonathan*	DR
6	Head Jr., James****	
26	Henderson, Josh	
43	- , -	
33 33	Hole, Connor	
აა 19	Holt-Bennett, Malachi*	ND
71		OL
27	Howland, Trent*	
10	Jackson, Myles	
99	James, Nick	
5	Jennings Jr., Bradley	
83	Jochem, Eli	
4	Jones, Cam****	LB
98	Jones, Cooper	
46	Jones, Isaiah	
25	Jontz, Will*	TE
89	Jordan, Camden	. WR
57	Kameristy, Julian	DL
56	Katic, Mike**	OL
7	Keys, Christopher**	DB
62	Knight, Cameron*	OL
9	Lanier, Brylan	DB
36	Lozano, Reece	
51	Lucas Jr., Patrick	
12	Lucas, Jaylin	
74	Lynch, Bray	
7	Matthews Jr., D.J.* W	
1	Matthews, Devon****	
1	McCulley, Donaven*	
0	McCullough, Dasan.	
37 87	McMahon, Declan	KB

	2022 INDIANA I COTDALL											
No.	Name	Pos.	Ht.	Wt.	Yr.	Hometown/Last School						
46	Jones, Isaiah	LB	6-2	220	Fr.	London, Ohio/London						
47	Tevis, JH	DL	6-4	282	SrR	Portola Valley, Calif./University of California						
48	Tallen, Sam	LB	6-2	210	Fr.	Bloomington, III./Midwest Prep						
48	Bomba, James	TE	6-6	245	FrR	Bloomington, Ind./Miami (Ohio) University						
49	Daugstrup, Sam	TE	6-5	240	SoR	Cleveland, Ohio/Saint Ignatius						
50	Nofoagatoto'a, Sio***	DL	6-3	315	Sr.	Ili'ili, American Samoa/Clearwater Academy						
50	Carpenter, Zach*	OL	6-5	300	JrR	Cincinnati, Ohio/University of Michigan						
51	Lucas Jr., Patrick	DL	6-3	317	JrR	Prattville, Ala./Ole Miss						
51	Hanna, Parker	OL	6-5	300	Sr.+	Stratford, Texas/West Texas A&M						
53	Fiacable, Vinny	OL	6-4	304	FrR	Fort Wayne, Ind./Bishop Dwenger						
54	Greer, Jack	OL OL	6-3	303	Fr.	Fishers, Ind./Hamilton Southeastern						
55	Sneed Jr., Venson	DL	6-4	245	Fr.	Winter Park, Fla./Winter Park						
	Murphy, Caleb*				SoR							
55	1 1	OL	6-4	295		Campbellsburg, Ind./West Washington						
56	Katic, Mike**	OL.	6-4	310	JrR	Gibsonia, Pa./Pine-Richland						
57	Kameristy, Julian	DL	6-2	265	FrR	Chicago, III./IMG Academy						
58	Cannon, Aden	DL	6-6	243	Fr.	Noblesville, Ind./Guerin Catholic						
58	Bradberry, Chris	OL	6-6	295	SrR+	Rancho Cucamonga, Calif./Riverside C.C.						
60	Davis, Dalton	DL	6-1	282	JrR	Noblesville, Ind./Noblesville						
61	Tamis, Ricky	OL	6-3	290	JrR	Miami Beach, Fla./Miami Beach Senior						
62	Knight, Cameron*	OL	6-3	295	SoR	Noblesville, Ind./Noblesville						
64	Stewart, Race	DL	6-3	315	FrR	Bloomington, Ind./Bloomington North						
65	Smith, Carter	OL	6-5	293	Fr.	Powell, Ohio/Olentangy Liberty						
67	Benson, Kahlil	OL	6-6	312	SoR	Southaven, Miss./Southaven						
69	Schulz, Peter	OL	6-2	245	JrR	Franklin, Mich./Brother Rice						
70	Haggard, Luke**	OL	6-7	305	Sr.+	Petaluma, Calif./Santa Rosa J.C. (Calif.)						
71	Holtz, Randy**	OL	6-7	325	SoR	Fort Wayne, Ind./Snider						
72	Moore, DJ	OL	6-5	320	Fr.	Fort Wayne, Ind./Snider						
73	Weaver, Tim**	OL	6-6	306	JrR	Hellertown, Pa./Saucon Valley						
74	Lynch, Bray	OL	6-5	290	Fr.	Austin, Texas/Westlake						
75	Wiginton, Luke	OL	6-5	307	SoR	Fort Wayne, Ind./Bishop Dwenger						
76	Bedford, Matthew***	OL OL	6-6	310	Sr.	Cordova, Tenn./Cordova						
70 77	Sales Jr., Joshua*	OL OL	6-6	310	FrR	Brownsburg, Ind./Brownsburg						
79	Williams, Max	0L	6-6	300	Fr.	Lebanon, Indiana/Lebanon						
80	Freeman, Chris**	K	6-2	192	SoR	Zionsville, Ind./Zionsville						
80	Delp, Connor	WR	5-10	165	FrR	Greenwood, Ind./Center Grove						
81	Robinson, Kurtis	LS	6-3	185	FrR	Alpharetta, Ga./Johns Creek						
81	Simmons, Brady	WR	6-1	165	Fr.	Indianapolis, Ind./Ben Davis						
82	Harris, Christian***	WR	6-3	185	SrR+	Wheaton, III./College of DuPage (III.)						
83	Jochem, Eli	WR	6-1	187	FrR	Gibsonia, Pa./Pine-Richland						
84	Steinfeldt, Aaron*	TE	6-5	245	FrR	Bloomington, Ind./Bloomington North						
85	Ray, McCall*	WR	5-11	190	JrR	Bedford, Ind./Bedford North Lawrence						
86	Foley, Brody	TE	6-6	248	Fr.	Cincinnati, Ohio/Anderson						
87	Miller, Ryan	TE	6-6	225	Fr.	Chagrin Falls, Ohio/Kenston						
88	Barner, AJ**	TE	6-6	250	Jr.	Aurora, Ohio/Aurora						
89	Jordan, Camden	WR	6-0	185	So.	Indianapolis, Ind./San Jacinto College						
90	Monette, J'mari	DL	6-4	280	Fr.	Alexandria, La./Alexandria						
91	Cox, LeDarrius	DL	6-4	312	JrR	Mobile, Ala./Ole Miss						
92	Bryant, Alfred****	OLB	6-2	250	SrR+	Fresno, Texas/Manvel						
93	Campbell, Charles***	K	5-9	175	SrR	Jackson, Tenn./University School of Jackson						
94	Elliott, Demarcus***	DL	6-3	315	Sr.+	Garden City, Kan./Garden City C.C. (Kan.)						
	Evans, James*	P	6-1	218	So.	Auckland, New Zealand/Sacred Heart College						
94												
95	Wracher, Sean***	LS	6-4	208	Sr.	Akron, Ohio/Saint Ignatius						
96	Quintero, Alejandro	K/P	6-1	195	So.	Tyler, Texas/Blinn College (Texas)						
97	Wellmann, Jake	LS	6-1	215	SoR	Indianapolis, Ind./Warren Central						
98	Jones, Cooper	DL	6-6	280	FrR	Valparaiso, Ind./Valparaiso						
99	James, Nick	DL	6-2	290	Fr.	Bradenton, Fla./IMG Academy						
* - Ir	ndicates number of varsity le	etters earned a	t Indiana									

No.	Name	Pos
2	Monds III, James	
90	Monette, J'mari	
72	Moore, DJ	
20	Moore, Louis	
3	Mullen, Tiawan***	םם
ა 13		
	Mullen, Trevell	
55	Murphy, Caleb*	UL
50		
38	Pearce, Drew	
13	Perry, Kamryn	VVK
21	Pierre, Noah****	
96	Quintero, Alejandro	
85	Ray, McCall*	
41	Robbins, Beau**	
81	Robinson, Kurtis	
77	Sales Jr., Joshua*	
19	Sanguinetti, Josh***	DB
37	Schott, Jackson	OLB
69	Schulz, Peter	OL
22	Sharpe, Jamari	DB
2	Shivers, Shaun	RB
81	Simmons, Brady	
0	Simmons, Emery	WR
65	Smith, Carter	OL
8	Smith, Jaquez	
55	Sneed Jr., Venson	
15	Sorsby, Brendan	
28	Spegal, Charlie*	
84	Steinfeldt, Aaron*	
35	Steward, Aaron	
64	Stewart, Race	
18	Swinton, Javon**	
48	Tallen, Sam	
	•	
61	Tamis, Ricky	
47	Tevis, JH	
40	Thomas Jr., Richard	
27	Trueblood, Xavier	
14	Turner, Kaiden	
45	Turvy, Andrew	
14	Tuttle, Jack***	
34	Utzinger, Jeff	
45	Walker, Trey*	TE
38	Wasserstrom, Jackson	
12	Watley-Neely, Lem*	
73	Weaver, Tim**	OL
97	Wellmann, Jake	LS
35	Wethington, Brett	RB
75	Wiginton, Luke	OL
5		
23	Williams II, Dexter	DB
79	Williams, Max	OL
95	Wracher, Sean***	
29	Zaccheo, Liam	
-		

COACHING STAFF

Tom Allen Head Coach Craig Johnson Associate Head Coach/Running Backs Assistant Head Coach/Cornerbacks Brandon Shelby Walt Bell Offensive Coordinator/Quarterbacks Rod Carey Run Game Coordinator/Offensive Line Co-Offensive Coordinator/Wide Receivers Adam Henry Jason Jones Safeties Paul Randolph Defensive Line Special Teams Coordinator/Outside Linebackers Kasey Teegardin Chad Wilt Defensive Coordinator/Linebackers Kevin Wright Tight Ends Aaron Wellman Senior Assistant AD for Football Performance

Justin Collett Jordan Hicks Cameron Josse Drue Harris Mike Doig Mike Pechac

Jeff McInerney

Ryan McInerney

Danny Friend

Athletic Performance Coach Director of Football Operations Director of Player Development/NFL Liaison & Player Academic Enhancement Quality Control - Defense Quality Control - Special Teams Quality Control - Offense

Athletic Performance Coach

Athletic Performance Coach

Athletic Performance Coach

Thomas Allen Graduate Assistant - Defense Demarcus Ayers David Reese Kyle Schmidt

Graduate Assistant - Offense Graduate Assistant - Defense Graduate Assistant - Offense Director of Student-Athlete Development

John Powell Lee Wilbanks Senior Director of Recruiting Director of Player Personnel Ryan Hansen Mark Deal Assistant Athletic Director for Alumni Relations

Kyle Blackman Head Athletic Trainer Director of Football Rehabilitation Jacob Laverman Isaac Hicks III Director of Sports Performance Nutrition

ROSTER BREAKDOWN

BY POSITION

Offensive Line (21)

- 76 Bedford, Matthew
- Benson, Kahlil
- Bradberry, Chris
- Carpenter, Zach 50
- 53 54 Fiacable, Vinny
- Greer, Jack
- 70 Haggard, Luke
- 51 Hanna, Parker
- 71 Holtz, Randy 56
- Katic, Mike Knight, Cameron 62
- 74 Lynch, Bray
- 72 Moore, DJ
- 55 77 Murphy, Caleb
- Sales Jr. Joshua 69 Schulz, Peter
- 65 Smith, Carter
- 61 Tamis, Ricky
- 73 Weaver, Tim
- 75 Wiginton, Luke Williams, Max
- Wide Receivers (18)
- Baker, David
- 6 Camper, Cam Coby, Andison
- Cooper Jr., Omar
- 80 Delp, Connor
- 82 Harris, Christian
- 19 Holt-Bennett, Malachi
- 83 Jochem, Eli
- 89 Jordan, Camden
- 7 Matthews Jr., D.J.
- McCulley, Donaven
- Perry, Kamryn 13
- 85 Ray, McCall 81
- Simmons, Brady
- 0 Simmons, Emery 8 Smith, Jaquez
- 18 Swinton, Javon
- 38 Wasserstrom, Jackson

Running Backs (8)

- Henderson, Josh Holloman, David
- Lozano, Reece
- 12 Lucas, Javlin
- 37 McMahon, Declan
- Shivers, Shaun
- 28 Spegal, Charlie
- Wethington, Brett

Tight Ends (9)

- Barner, AJ 39 Barnes, Ryan
- 48 Bomba, James
- 49 Daugstrup, Sam
- 86 Foley, Brody
- 25 Jontz, Will
- 87 Miller, Ryan
- 84 Steinfeldt, Aaron
- 45 Walker, Trey

Quarterbacks (5)

- Bazelak, Connor
- 16 Gremel, Grant Sorsby, Brendan
- 14 Tuttle, Jack
- Williams II. Dexter

Defensive Line (15)

- Cannon, Aden Cox, LeDarrius
- Davis, Dalton Elliott Demarcus
- Head Jr. James 99 James, Nick
- 98 Jones, Cooper
- Kameristy, Julian 51 Lucas Jr., Patrick
- 90 Monette, J'mari Nofoagatoto'a, Sio 50
- Robbins, Beau Sneed Jr., Venson
- 64 Stewart, Race
- 47 Tevis, JH

Defensive Backs (26)

- 24 Bonds, Bryson Dunnam, Phillip 15
- Evans, Mitchell
- Finley, Patrick Fitzgerald, Bryant
- 16 Grier, Jordan
- Grieser, Nicholas 36 17 Haynes, Jonathan
- 33 Hole, Connor
- Keys, Christopher 9 Lanier, Brylan
- Matthews, Devon
- Monds III. James 20 Moore, Louis
- Mullen, Tiawan
- 13 Mullen, Trevell
- 38 Pearce. Drew
- 21 Pierre, Noah Sanguinetti, Josh 19
- 22 Sharpe, Jamari
- Stewart, Aaron Watley-Neely, Lem 12
- 23 Williams, Jaylin Zaccheo, Liam

Linebackers (11)

- Casey, Aaron
- Casey, Jared Hohlt, Matt
- Howland, Trent
- Jennings Jr., Bradley 4 Jones, Cam
- 46 Jones, Isaiah
- Tallen, Sam
- Trueblood, Xavier Turner Kaiden
- Utzinger, Jeff

Outside Linebackers (6)

- Bryant, Alfred 10 Jackson, Myles
- McCullough, Dasan
- Schott, Jackson Thomas Jr., Richard Turvy, Andrew

Kickers (3)

- Campbell, Charles Freeman, Chris
- Quintero, Alejandro

Long Snappers (3)

- Robinson, Kurtis Wellmann, Jake
- Wracher, Sean

Punters (2)

Evans, James Quintero, Alejandro

BY ELIGIBILITY

Graduate+ (2)

Haynes, Jonathan*

Matthews Jr., D.J.*

Redshirt-Senior+ (5)

- Bradberry, Chris Bryant, Alfred****
- Fitzgerald, Bryant**** Harris, Christian*** 5 Jennings Jr., Bradley

Redshirt-Senior (6)

31

- Barnes, Ryan³ Campbell, Charles***
- Casey, Aaron*** Pierre, Noah**** 21
- 47 Tevis, JH
- Tuttle, Jack*** 14
- Senior+ (8) Elliott, Demarcus*** Haggard, Luke*
- 51 Hanna, Parker Head Jr., James**** 6
- Jones, Cam** Matthews, Devon****
- Shivers, Shaun Williams, Jaylin****

Senior (6)

- Bedford, Matthew*** Henderson, Josh
- Mullen, Tiawan*
- Nofoagatoto'a, Sio*** 50 Simmons, Emery Wracher, Sean***

- Redshirt Junior (17) Bazelak, Connor
- Carpenter, Zach* 50
- Casey, Jared 91 Cox, LeDarrius
- 60 Davis, Dalton Gremel, Grant*
- Grieser, Nicholas* 36 Jontz, Will* 25 56
- Katic, Mike** 51 Lucas Jr., Patrick
- Ray, McCall* Robbins, Beau** 41
- Sanguinetti, Josh*** 19 Schulz, Peter 69
- 61 Tamis, Ricky
- 45 Walker, Trey Weaver, Tim**

20

- Junior (5) Barner, AJ**
- 6 Camper, Cam 10 Coby, Andison Moore, Louis

Swinton, Javon**

Redshirt Sophomore (20)

- Baker, David*
- Benson, Kahlil Bonds, Bryson**
- 49 Daugstrup, Sam
- 39 Finley, Patrick Freeman, Chris** 80
- Hole, Connor 33
- Holtz, Randy**
- Jackson, Myles 10 Keys, Christopher**
- 62 Knight, Cameron*
- Murphy, Caleb* Spegal, Charlie*
- 27 Trueblood, Xavier Watley-Neely, Lem* 12
- 97 Wellmann, Jake 35 Wethington, Brett
- Wiginton, Luke Williams II, Dexter 7accheo Liam

Sophomore (6)

- Evans, James*
- 16 Grier, Jordan* Holt-Bennett, Malachi*
- Jordan, Camden McCulley, Donaven*

Quintero, Alejandro 96

- Redshirt Freshman (18) Bomba, James 48
- RΠ Delp, Connor 53 Fiacable, Vinny
- 43 Hohlt, Matt*
- Holloman, David* 33 27 Howland, Trent*
- 83 Jochem, Eli 98 Jones, Cooper
- 57 Kameristy, Julian Lanier, Brylan
- 38 Pearce, Drew 81 Robinson, Kurtis
- 77 Sales Jr., Joshua* 37 Schott, Jackson Smith, Jaquez
- Steinfeldt, Aaron* Stewart, Race

Turvy, Andrew 45

- True Freshman (31) Cannon, Aden Cooper Jr., Omar
- 15 Dunnam, Phillip Evans, Mitchell
- 86 Foley, Brody 54 Greer, Jack
- qq James, Nick 46 Jones, Isaiah
- Lozano, Reece 36 12 Lucas, Jaylin Lynch, Bray
- McCullough, Dasan N 37 McMahon, Declan
- 87 Miller, Ryan Monds III, James
- Monette, J'mari 72 Moore, DJ 13 Mullen, Trevell
- 13 Perry, Kamryn 22 Sharpe, Jamari

Simmons, Brady

Sorsby, Brendan

Williams, Max

- 65 Smith, Carter Sneed Jr., Venson 55
- 35 Stewart, Aaron Tallen, Sam Thomas Jr., Richard 40

15

Turner Kaiden 14 Utzinger, Jeff Wasserstrom, Jackson

BY STATE/COUNTRY

Indiana (44)

- Baker, David* Barnes, Ryan**
- Bomba, James 58 Cannon, Aden
- Cooper Jr., Omar
- 60 Davis, Dalton
- 80 Delp. Connor 30 Evans Mitchell
- 53 39 Finley, Patrick
- 31 Fitzgerald, Bryant**** 80 Freeman, Chris*
- 54 Greer, Jack
- 16 Gremel, Grant* 36 Grieser, Nicholas*
- 43 Hohlt, Matt* 33 Hole, Connor
- 71 Holtz, Randy**
- 98 Jones, Cooper 89 Jordan, Camden 62
- Knight, Cameron* 36 Lozano, Reece McCulley, Donaven*
- McCullough, Dasan 0 72 Moore, DJ
- 55 Murphy, Caleb* 38 Pearce, Drew
- Ray, McCall* Robbins, Beau** 41
- Sales Jr., Joshua*
- 37 Schott, Jackson 81 Simmons, Brady Spegal, Charlie
- 84 Steinfeldt, Aaron* 35 Stewart, Aaron
- 64 Stewart, Race 27 Trueblood, Xavier
- Turvy, Andrew 34 Utzinger, Jeff 38 Wasserstrom, Jackson
- 97 Wellmann, Jake 35 Wethington, Brett

75 Wiginton, Luke 79

- Williams, Max
- Florida (18) Coby, Andison 10
- Dunnam, Phillip Head Jr., James****
- James, Nick
- Jennings Jr., Bradley Matthews Jr., D.J.* Matthews, Devon****
- Monds III, James 2
- Mullen, Tiawan*** 13 Mullen, Trevell
- Pierre, Noah**** Sanguinetti, Josh***
- 22 Sharne Jamari Shivers, Shaun 55 Sneed Jr., Venson

61 Tamis, Ricky Thomas Jr., Richard Zaccheo, Liam

29

86

46

- Ohio (9) Barner, AJ** 88
- Bazelak, Connor 50 Carpenter, Zach* 49 Daugstrup, Sam Foley, Brody
- Jones, Isaiah 87 Miller, Ryan 65 Smith, Carter Wracher, Sean***

- Texas (8) Bonds, Bryson**
- Bryant, Alfred**** Camper, Cam 51
- Hanna, Parker 74 Lynch, Bray
- 20 Moore, Louis Quintero, Alejandro

Sorsby, Brendan

- Casey, Aaron*** Grier, Jordan*
- Jackson, Myles 10
- 81 Robinson, Kurtis Smith, Jaquez

- Illinois (5)
- 57 Kameristy, Julian Tallen, Sam

Walker, Trey*

48

- Alabama (4) Cox, LeDarrius
- Lanier, Brylan Lucas Jr., Patrick 51
- Bradberry, Chris

Tevis, JH

- Tuttle, Jack***
- Holloman, David* 33
- Tennessee (4)

Jones, Cam**

Williams, Jaylin****

- Keys, Christopher**

12 Lucas, Jaylin 90 Monette, J'mari

14 Turner, Kaiden Kansas (1)

New Jersey (1) 26 Henderson, Josh

North Carolina (1) Simmons, Emery

Virginia (1)

50 Nofoagatoto'a, Sio

94 Evans, James

Fiacable, Vinny

- Georgia (7) 16
 - 13 Perry, Kamryn
 - 5 Williams II. Dexter
 - Harris, Christian*** 82 27 Howland, Trent*

- Holt-Bennett, Malachi* 19
- California (4)
- Haggard, Luke** 47
- Michigan (4)

Jontz, Will* 69 Schulz, Peter

- 12 Watley-Neely, Lem*
- Bedford, Matthew*** Campbell, Charles***

Mississippi (3)

Benson, Kahlil Haynes, Jonathan* 17

Pennsylvania (3) Jochem, Eli 83

Katic, Mike** 56 73 Weaver, Tim** Louisiana (2)

Arkansas (1)

94 Elliott, Demarcus Kentucky (1) Casey, Jared

New York (1) 37 McMahon, Declan

18 Swinton, Javon** American Samoa (1)



IU UNVEILS GEORGE TALIAFERRO STATUE IN GEORGE TALIAFERRO PLAZA

Former Indiana University President Michael A. McRobbie presided over the dedication of the George Taliaferro Plaza on Friday, Nov. 1, 2019, unveiling a bronze statue of Taliaferro, one of the most important and influential individuals in the history of Indiana University and IU Athletics.

McRobbie led the dedication ceremony, which took place on the newly-dedicated plaza located on the ground level of Memorial Stadium outside of the North End Zone facility. Other speakers at the event included IU Board of Trustee member Quinn Buckner, former Indiana University Vice President and Director of Intercollegiate Athletics Fred Glass, head football coach Tom Allen, Senior Associate Athletic Director Anthony Thompson and fifth-year senior linebacker Reakwon Jones.

"Throughout his life, not only did George Taliaferro excel as an athlete, but he also overcame the real-world struggles of racism and prejudice, of segregation and oppression," McRobbie said. "And in the process, he demonstrated courage, determination and perseverance, and earned a special place in the annals of our state and its flagship public university.

"In George Taliaferro Plaza and its centerpiece statue, every visitor to Indiana Memorial Stadium will be reminded of the enormous contributions George made to IU and to this community, as an outstanding athlete, as a champion of racial equality, as a dedicated educator and administrator, as a tireless community activist, and as a friend and mentor to many."

"It is fitting that during our Bicentennial year, we are dedicating this plaza and statue in honor of one of the most important figures in the history not only of Indiana University Athletics, but of Indiana University as a whole," said Glass. "I am particularly grateful to President McRobbie and Trustee Buckner for their support in permanently and prominently recognizing this Hoosier pioneer at the entryway of IU Football where he will be seen every day by IU players, coaches, and recruits."

Taliaferro, who passed away Oct. 8, 2018, at the age of 91, was a legendary Indiana University football player during the 1940s who shattered racial barriers on campus and in the sport. In doing so, he left an indelible mark on both.

The Gary, Ind., native was a three-time All-American at IU who led the Hoosiers' unbeaten 1945 Big Ten Championship team in rushing. He'd go on to lead the program in rushing twice and passing once, and following the 1948 season he became the first African-American drafted by an NFL team when the Chicago Bears selected him in the 13th round.

Taliaferro would eventually spend seven years in the NFL, earning Pro Bowl honors three times. He totaled 2,255 rushing yards, 1,300 receiving yards, 1,633 passing yards, and accounted for 37 touchdowns while playing for franchises in New York, Dallas, Baltimore, and Philadelphia. He also became the only player in league history to play seven positions — running back, quarterback, wide receiver, cornerback, punter, punt returner, and kickoff returner.


While those feats make him one of the most accomplished players in IU and Big Ten history, his contributions extended well beyond the collegiate and professional playing fields.

During the 1940s, Taliaferro and IU President Herman B Wells played a pivotal role in desegregating the IU campus and the City of Bloomington. During the era, Taliaferro was not allowed to eat at many local restaurants. When Wells found out that Taliaferro had to return home between classes because no nearby restaurants would serve him, Wells arranged for the two to have lunch at a nearby campus establishment. Wells and Taliaferro had lunch, and IU and the Bloomington community took a giant step toward desegregation.

Taliaferro's contributions did not end at the conclusion of his playing career. A 1951 IU graduate who later earned a Master's Degree from Howard University, Taliaferro returned to IU in 1972 and served as special assistant to IU President John Ryan. In that role and other roles on campus during the next two decades, he was a valuable and outspoken voice on social justice issues.

Taliaferro's lifetime of accomplishments are chronicled on the statue, which is the work of Brian Hanlon, owner of Hanlon Studios. Hanlon has produced more than 300 works in both public and private collections, including the five granite monuments commemorating IU Basketball's five national championships.





TERRY TALLEN INDIANA FOOTBALL COMPLEX

The Terry Tallen Indiana Football Complex officially opened on Aug. 13, 2019. Former Indiana University Vice President and Director of Intercollegiate Athletics Fred Glass announced a major gift by alumnus and former IU Football captain Terry Tallen to the Indiana University Bicentennial Campaign for Athletics on April 20, 2018. This \$2 million commitment helped provide funding for the renovation of the football team area in Memorial Stadium. In recognition of his gift, the area is permanently named the Terry Tallen Indiana Football Complex.

The Terry Tallen Indiana Football Complex fills 25,000+ square feet underneath the west stands of Memorial Stadium. The complex includes the Trent and Julie Green Locker Room (named in 2003), coaches' locker room, team lounge, recruiting area, equipment room and Dr. John M. Miller Training Room (named in 1994).

Tallen graduated from the Indiana University Kelley School of Business in 1982, and while earning his degree, was also a three-year letterman. Terry was elected team co-captain in 1979 and 1980. The 1979 team was nationally ranked and won the Holiday Bowl, the Hoosiers first bowl victory. Terry was named the United Press International's Defensive Player of the Week following Indiana's Homecoming victory over Wisconsin in 1980.

In 2001, Terry founded Tallen Capital Partners, LLC, and remains the company's Chairman and CEO. Tallen Capital Partners, LLC is a privately held, vertically integrated retail and mixed-use real estate investment and development organization with offices in San Diego and San Francisco. Prior to founding Tallen Capital Partners and becoming an entrepreneur, Terry enjoyed a corporate career as a senior executive with some of our country's largest public as well as private companies. He is considered one of the leading shopping center investors and developers in the Western U.S.





IN THE BOOTH

Indiana University's football program receives some of the most extensive media coverage in the country. Learfield IMG College holds the exclusive rights as IU's official radio outlet.



DON FISCHER

Don Fischer is in his 50th year as the "Radio Voice" of Indiana University football and basketball games. The past 36 years, Fischer has worked as an independent contractor, and is currently serving the IU Radio Network, owned by Learfield. In addition to broadcasting the games, Fischer hosts the

weekly coaches talk shows for both football and basketball. Fischer also offers stations a weekly talk show about IU football and basketball that airs in several markets around the state during the school year.

During his years of work in Indiana, Fischer has been named the state's Sportscaster of the Year 31 times by two different organizations. The National Sports Media Association has awarded him 27 times, including the 2019 award, while the Indiana Sportswriters and Sportscasters Association has named him their honoree four times. In June of 2018 at the NSMA Awards program, Fischer was named the first recipient of the Woody Durham Voice of College Sports Award.

Fischer was inducted into the Indiana Sportswriters and Sportscasters Association Hall of Fame in 2004. He was inducted into the Indiana Broadcasters Association Hall of Fame in October 2010. Fischer has won several awards for best play by play, and has been honored by Indiana University with the J.W. Bill Orwig Medal, that goes to non-alumni for distinguished service to the University. In 2020, IU presented Fischer with the Bicentennial Medal in recognition of distinguished and distinctive service in support of the mission of Indiana University. He was also named an Honorary "I" Man in 1991.

Fischer has broadcast over 2,100 Indiana University games that include 12 bowl games, five NCAA basketball Final Fours, including four NCAA Championship games, and two NIT Championship games.

From 1973-87, he worked for ABC Radio, Canada's CBC, and several other major market radio stations, including WIRE in Indianapolis, as their source for reports during the month of May coverage of the Indianapolis 500. During that 14-year period, he also served Indianapolis radio station WIRE and Network Indiana, a statewide news network, as their sports director.

As an independent contractor, Fischer served the Indianapolis Colts as their preseason television anchor for 23 years from 1995-2017.

In addition, the City of Indianapolis, and the State of Indiana have each honored Fischer with a special "Recognition Day" for his service and abilities as a play-by-play broadcaster.

A native of Rochelle, Illinois, Fischer has been in the radio business for 56 years with stops in Butte, Montana; Ottawa, Illinois; Springfield, Illinois; and Terre Haute, Indiana

Fischer his wife, Susy, reside in Greenwood, Indiana, and have four sons, 12 grandchildren and one great grandchild.



RHETT LEWIS

Former Indiana wide receiver and current NFL Network broadcaster, Rhett Lewis is in his first season as Indiana's football radio analyst.

Lewis played at IU from 2001-05 and graduated with a B.S. in sports broadcasting (2005) and an M.S. in sports administration (2006).

Lewis is a host across several NFL Network programs, including NFL Now, NFL Total Access, and Path to the Draft. He also hosts various SiriusXM shows, including regular appearances on SiriusXM Big Ten Radio.

In 2014, Lewis spent five years as an anchor and reporter at WHDH in Boston, where he began using his middle name of Lewis as his last name professionally. He covered all four major pro championships (Super Bowl, NBA Finals, World Series, Stanley Cup Finals), and five championships total.

Before joining WHDH in May of 2009, Lewis spent eight months at WVUE, the FOX affiliate in his hometown of New Orleans. He also spent two years as the sports director at the CBS affiliate (KLBK) in Lubbock, Texas. Lewis also interned with WISH-TV in Indianapolis.

His father, Dean Kleinschmidt, served as Indiana's head football trainer from 2004-06. Dean was a head trainer in the NFL for 41 seasons — 31 with the New Orleans Saints, two with the Washington Redskins, and eight with the Detroit Lions.

A 1970 IU graduate, Dean is in the National Athletic Trainers Association Hall of Fame and the New Orleans Saints Hall of Fame.

Rhett's wife, Kayna - an honorary Hoosier, is also in television as a national correspondent for ABC News. They have two future Hoosier wide receivers, Conway (4) and Wylder (3).



JOE SMITH

Joe Smith is celebrating his 40th season with the IU Radio Network. He has handled pregame, halftime, and post-game duties for Indiana football and men's basketball since 1983, and he will host the football post-game, call-in show in 2022.

Smith, the sports director of WGCL-AM 1370 in Bloomington, is in his 53rd year of radio broadcasting in Bloomington. He began his broadcasting career in 1969 at WAIK Radio in Galesburg, Illinois. From 1973-89, Smith worked on "RFD-4 Agri-Business Show" on WTTV-4 with the late Bob Cook.

In 1998, Smith was named Indiana Sportscaster of the Year; in April 2003, he was inducted into the Indiana Sportswriters/Sportscasters Hall of Fame; and in Aug. 2021, he was welcomed into the Monroe County Sports Hall of Fame. Smith handled the IU TV Warmup Shows from 1978-82, and he hosted several IU Coaches Shows from 1983-96 and again from 2002-04.

He received the J.W. Bill Orwig Medal that goes to non-IU alumni for distinguished service to the University in June 2004

In March 2020, Smith was given the IU Bicentennial Medal by President Michael A. McRobbie, awarded to organizations and individuals who, through their personal, professional, artistic or philanthropic efforts, have broadened the reach of Indiana University around the state, nation, and world.

He has two children, both of whom are Indiana University graduates. Jeff, resides in Brownsburg, Indiana, with his wife, Kristen, and their sons, Jayden, Kaleb, and Logan. Joe's daughter, Jamie, and her husband, Eric, reside in Bloomington with their son, Ethan, and two daughters, Emerson and Carolina.



JOHN HERRICK

John Herrick enters his first season with the IU Radio Network. He will handle pregame, halftime, and post-game duties.

Herrick is currently a news anchor at 93.1 WIBC and Network Indiana in Indianapolis.

A seasoned sportscaster and news reporter, he has been with

Emmis Communications since 2017.

Herrick broadcasts football, basketball, baseball, volleyball, and softball games for the IHSAA Champions Radio and TV Network, the ISC Sports Network, ESPN+, and Ninestar TV. He has also filled in as the host of Indiana Sports Talk.

2022 RADIO AFFILIATES

Batesville - 103.9 WRBI-FM
Bedford - 105.5 WQRK-FM
Bloomington - 105.1 WHCC-FM
Boonville - 1540 WBNL-AM
Columbus - 102.9 WXCH-FM
Fort Wayne - 1380 WKJG-AM
Fort Wayne - 92.3 WFWI-FM
French Lick - 100.1 WFLQ-FM
Indianapolis - 107.5 WFNI-FM
Indianapolis - 93.1 WIBC-FM

Jasper - 104.7 WITZ-FM
Jeffersonville - 1450 WXVW-AM
Kendallville - 1140 WAWK-AM
Kendallville - 95.5 WAWK-FM
Kokomo - 1350 WIOU-AM
Linton - 93.3 WQTY-FM
Loogootee - 94.5 WRZR-FM
Louisville - 1450 WXVW-AM
Madison - 1270 WXGO-AM
Madison - 96.7 WORX-FM

Marion - 1400 WBAT-AM

Michigan City - 95.9 WEFM-FM Mount Vernon - 106.7 WYFX-FM Portland - 1440 WPGW-AM Portland - 100.9 WPGW-FM Richmond - 95.3 WHON-AM Salem - 1220 WSLM-AM Salem - 97.9 WSLM-FM Sebree - 97.7 WREF-FM Seymour - 92.7 WXKU-FM South Bend - 103.1 WHME-FM Tell City - 1230 WTCJ-AM Tell City - 91.5 WTCJ-FM
Terre Haute - 105.5 WZJK-FM
Vincennes - 1450 WAOV-AM
Vincennes - 92.1 WZDM-FM
Nationwide - Sirius XM
Worldwide - Sidearm Sports
Worldwide - Tuneln

Affiliates Subject To Change

THE LAST TIME..

PASSING

An Individual Attempted 40 Passes:

IU: at Rutgers, Connor Bazelak (42), 10/22/22
Opp: at Cincinnati, Ben Bryant (40), 9/24/22

An Individual Attempted 50 Passes:

IU: at Cincinnati, Connor Bazelak (66), 9/24/22 Opp: at Virginia, K. Benkert (66), 9/9/17

An Individual Attempted 60 Passes:

IU: at Cincinnati, Connor Bazelak (66), 9/24/22 Opp: at Virginia, K. Benkert (66), 9/9/17

An Individual Completed 25 Passes:

IU: Maryland, Connor Bazelak (29), 10/15/22 Opp: Maryland, Taulia Tagovailoa (25), 10/15/22

An Individual Completed 30 Passes:

IU: at Cincinnati, Connor Bazelak (31), 9/24/22 Opp: Western Kentucky, Austin Reed (33), 9/17/22

An Individual Passed For 300 Yards:

IU: Western Kentucky, Connor Bazelak (364), 9/17/22 Opp: at Cincinnati, Ben Bryant (354), 9/24/22

An Individual Passed For 400 Yards:

IU: at Ohio State, Michael Penix Jr. (491), 11/21/20 Opp: at Maryland, Taulia Tagovailoa (462), 10/30/21

An Individual Passed For 300 Yards In Consecutive Games:

U: Michael Penix Jr., 2020 vs. Michigan (342), 11/7/20; at Michigan State (320), 11/14/20; at Ohio State (491), 11/14/20

An Individual Passed For 300 Yards In Three Straight Games:

U: Michael Penix Jr., 2020 vs. Michigan (342), 11/7/20; at Michigan State (320), 11/14/20; at Ohio State (491), 11/14/20

An Individual Threw Four Touchdown Passes:

IU: at Ohio State, Michael Penix Jr. (5), 11/21/20

Opp: at Cincinnati, Ben Bryant (4), 9/24/22

An Individual Threw Five Touchdown Passes:

IU: at Ohio State, Michael Penix Jr. (5), 11/21/20
Opp: Michigan, Shea Patterson (5), 11/23/19

An Individual Threw Six Touchdown Passes:

 IU:
 Purdue, Tre Roberson (6), 11/30/13

 Opp:
 Iowa, Nate Stanley (6), 10/13/18

A Team Had 10 or Fewer Passing Attempts:

 IU:
 at Michigan (8), 11/1/14

 Opp:
 Charleston Southern (10), 10/7/17

A Team Had Five Or Fewer Completions:

IU: at Michigan (5), 11/1/14
Opp: Rutgers (5), 10/12/19

A Team Had Zero Completions:

Opp: Charleston Southern (0), 10/7/17

A Team Had Zero Yards Passing:

Opp: Charleston Southern (0), 10/7/17

A Team Had Fewer Than 50 Yards Passing:

IU: at Michigan (24), 11/1/14
Opp: Rutgers (1), 10/12/19

A Team Had Fewer Than 100 Yards Passing:

 IU:
 Minnesota (77), 11/20/21

 Opp:
 Rutgers (1), 10/12/19

RUSHING

An Individual Attempted 40 Rushes:

IU: at Penn State, BenJarvus Green-Ellis (42), 11/15/03 Opp: Michigan State, Javon Ringer (44), 9/27/08

An Individual Attempted 50 Rushes:

IU: at Wisconsin, Anthony Thompson (52), 11/11/89
Opp: Michigan State, Lorenzo White (56), 11/14/87

An Individual Rushed For 100 Yards:

IU: Idaho, Shaun Shivers (155), 9/10/22
Opp: at Rutgers, Samuel Brown V (101), 10/22/22

An Individual Rushed For 150 Yards:

IU: Idaho, Shaun Shivers (155), 9/10/22 Opp: Illinois, Chase Brown (199), 9/2/22

An Individual Rushed For 200 Yards:

IU: Virginia, Stevie Scott III (204), 9/8/18
Opp: Maryland, Anthony McFarland (210), 11/10/18

An Individual Rushed For 300 Yards:

 IU:
 at Rutgers, Tevin Coleman (307), 11/15/14

 Opp:
 Penn State, Larry Johnson (327), 11/16/02

Two Or More Players Had 100 Yards Rushing In Same Game:

IU: Rutgers, Morgan Ellison (149) & Cole Gest (104), 11/18/17 Opp: Ohio State, Dobbins (193) & Teague (106), 9/14/19

A Team Rushed For Over 300 Yards:

IU: Maryland (414), 10/29/16 Opp: Ohio State (307), 11/21/20

A Team Rushed For Over 400 Yards:

IU: Maryland (414), 10/29/16 Opp: at Wisconsin (554), 11/16/13

A Team Rushed For Over 450 Yards:

 IU:
 Indiana State (455), 8/30/14

 Opp:
 at Wisconsin (554), 11/16/13

A Team Was Held To Under 50 Yards Rushing:

IU: Maryland (36), 10/15/22 Opp: at Cincinnati (40), 9/24/22

A Team Was Held To Under 100 Yards Rushing:

IU: Penn State (65), 11/5/22
Opp: at Cincinnati (40), 9/24/22

An Individual Scored On A Run Of 60 Yards:

IU: at Maryland, Stephen Carr (66), 10/30/21 Opp: at Maryland, Javon Leake (60), 10/19/19

An Individual Scored On A Run Of 70 Yards:

IU: Rutgers, Zander Diamont (79), 10/17/15 Opp: Michigan State, Jalen Nailor (75), 9/22/18

An Individual Scored On A Run Of 80 Yards:

IU: at Ohio State, Tevin Coleman (90), 11/22/14
Opp: Duke, Wilson (85), 12/26/15

An Individual Ran For Three Touchdowns:

IU: Maryland, Stevie Scott III (3), 11/28/20
Opp: Penn State, Kaytron Allen (3), 11/5/22

An Individual Had Back-To-Back 100-Yard Rushing Games:

U: Stevie Scott III, 2019 Rutgers (164), 10/12/19; at Maryland (108), 10/19/19

An Individual Had Back-To-Back 150-Yard Rushing Games:

J: Jordan Howard, 2015 Iowa (174), 11/7/15; Michigan (238), 11/14/15

An Individual Had Back-To-Back 200-Yard Rushing Games:

J: Tevin Coleman, 2014 at Rutgers (307), 11/15/14; at Ohio State (228), 11/22/14 RECEIVING

An Individual Caught 10-Or-More Passes:

IU: at Cincinnati, Cam Camper (10), 9/24/22 Opp: Michigan, Ronnie Bell (11), 10/8/22

Two Individuals Caught 10-Or-More Passes:

IU: at Maryland, 10/28/17
Whop Philyor (13), Luke Timian (13) & Simmie Cobbs (10)

Three Individuals Caught 10-Or-More Passes:

IU: at Maryland, 10/28/17
Whop Philyor (13), Luke Timian (13) & Simmie Cobbs (10)

An Individual Caught 10-Or-More Passes In Consecutive Games:

IU: Whop Philyor, 2019 at Michigan State (14), 9/28/19; vs. Rutgers (10), 10/12/19

An Individual Had 100 Yards Receiving In A Game:

IU: at Cincinnati , Cam Camper (126), 9/24/22 Opp: Michigan, Ronnie Bell (121), 10/8/22

Two Individuals Had 100 Yards Receiving In A Game:

IU: Illinois, 9/2/22 Cam Camper (156) & D.J. Matthews Jr. (109)

Opp: at Maryland, 10/30/21

Carlos Carriere (134) & Rakim Jarrett (102)

An Individual Had 150 Yards Receiving In A Game:

IU: Illinois, Cam Camper (156), 9/2/22
Opp: at Nebraska, Trey Palmer (157), 10/1/22

An Individual Had 200 Yards Receiving In A Game:

IU: at Ohio State, Ty Fryfogle (218), 11/21/20 Opp: Illinois, Steve Hull (224), 11/9/13

An Individual Had Back-To-Back 100-Yard Receiving Games:

Ty Fryfogle, 2020

vs. Michigan (142), 11/7/20; at Michigan State (200), 11/14/20; at Ohio State (218), 11/21/20

An Individual Had Three Straight 100-Yard Receiving Games:

Ty Fryfogle, 2020 vs. Michigan (142), 11/7/20; at Michigan State (200), 11/14/20; at Ohio State (218), 11/21/20

An Individual Had Back-To-Back 200-Yard Receiving Games:

U: Ty Fryfogle, 2020 at Michigan State (200), 11/14/20; at Ohio State (218), 11/21/20

An Individual Scored On A 60-Yard Reception:

IU: Idaho, AJ Barner (76), 9/11/21

Opp: at Nebraska, Trey Palmer (71), 10/1/22

An Individual Scored On A 70-Yard Reception:

IU: Idaho, AJ Barner (76), 9/11/21

Opp: at Nebraska, Trey Palmer (71), 10/1/22

An Individual Scored On An 80-Yard Reception:

IU: at Wisconsin, James Hardy (83), 10/1/05 Opp: Michigan State, R.J. Shelton (86), 10/1/16

An Individual Caught Two Touchdown Passes:

IU: at Maryland, Peyton Hendershot (2), 10/30/21

Opp: Michigan, Cornelius Johnson (2), 10/8/22

An Individual Caught Three Touchdown Passes:

IU: at Ohio State, Ty Fryfogle (3), 11/21/20

Opp: at Cincinnati, Tyler Scott (3), 9/24/22

An Individual Caught Four Touchdown Passes:

IU: Michigan State, James Hardy (4), 10/28/06 Opp: Michigan, Jehu Chesson (4), 11/14/15

YARDS

A Team Gained 500 Total Yards:

IU: at Western Kentucky (507), 9/25/21

Opp: Western Kentucky (545), 9/17/22

A Team Gained 600 Total Yards:

IU: Maryland (650), 10/29/16 Opp: at Ohio State (607), 11/21/20

A Team Gained Less Than 200 Total Yards:

IU: Penn State (196), 11/5/22 Opp: Idaho (196), 9/11/21

An Individual Gained 400 Total Yards:

IU: at Ohio State, Michael Penix Jr. (491), 11/21/20 Opp: at Maryland, Taulia Tagovailoa (462), 10/30/21

SCORING

An Individual Scored Three Touchdowns:

IU: Maryland, Stevie Scott III (3), 11/28/20

Opp: Penn State, Kaytron Allen (3), 11/5/22

An Individual Scored Four Touchdowns:

IU: Michigan State, James Hardy (4), 10/28/06 Opp: Michigan, Jehu Chesson (4), 11/14/15

An Individual Accounted For Six Touchdowns:

IU: Purdue, Tre Roberson (6 Passing), 11/30/13

An Individual Had Rushing & Receiving Touchdown In Same Game:

IU: Maryland, Josh Henderson, 10/15/22

(1 rush, 1 receiving)

Opp: Ohio State, TreVeyon Henderson, 10/23/21
(2 rush, 1 receiving)

An Individual Scored On A Two-Point Conversion:

IU: Western Kentucky, 9/17/22

Donaven McCulley pass from Connor Bazelak

Opp: Cincinnati, 9/18/21

Leonard Taylor pass from Desmond Ridder

A Team Scored A Safety:

IU: Idaho, Team, 9/10/22
Opp: Ohio State, Marvin Harrison Jr., 10/23/21

A Team Recorded A Shutout:

IU: at Michigan State (24-0), 11/14/20 Opp: at Penn State (24-0), 10/2/21

A Team Scored 28 Points In A Quarter:

IU: Rutgers (28 - 3rd quarter), 10/17/15

Opp: at Cincinnati (28 - 2nd quarter), 9/24/22

A Team Scored 30 Points In A Half:

IU: Idaho (35 - 2nd half), 9/10/22 Opp: at Cincinnati (38 - 1st half), 9/24/22

A Team Scored 40 Points In A Half:

 IU:
 Indiana State (45 - 1st half), 8/29/13

 Opp:
 Ohio State (44 - 1st half), 10/23/21

FIELD GOALS

An Individual Kicked Three Field Goals:

IU: Western Kentucky, Charles Campbell (4), 9/17/22 Opp: Western Kentucky, Brayden Narveson (3), 9/17/22

 $\label{lem:continuous} \textbf{An Individual Made Four Field Goals:}$

IU: Western Kentucky, Charles Campbell (4), 9/17/22
Opp: vs. Tennessee, Brent Cimaglia (4), 1/2/20

An Individual Kicked A 50-Yard Field Goal:

IU: Western Kentucky, Charles Campbell (51), 9/17/22 Opp: Penn State, Jake Pinegar (50), 11/5/22 **DEFENSE**

An Individual Made 10 Tackles:

IU: at Rutgers, Aaron Casey (11) & Bradley Jennings Jr. (10), 10/22/22
Opp: at Cincinnati, Ivan Pace Jr. (15), 9/24/22

An Individual Made 15 Tackles:

IU: Wisconsin, Chase Dutra (15), 11/4/17

Opp: at Cincinnati, Ivan Pace Jr. (15), 9/24/22

An Individual Made 20 Tackles:

IU: at Michigan State, Austin Thomas (22), 10/13/07 Opp: at Wisconsin, Nick Greisen (20), 10/6/01

An Individual Had Three Straight Double-Digit Tackle Games: IU: Cam Jones, 2022

Western Kentucky (13), 9/17/22; at Cincinnati (11), 9/24/22; at Nebraska (11), 10/1/22

An Individual Had Two Fumble Recoveries:

IU: Ball State, Jonathan Crawford (2), 9/13/16

An Individual Had Two Forced Fumbles:

IU: Maryland, Aaron Casey (2), 10/15/16

An Individual Had Two Interceptions:

IU: at Ohio State, Jamar Johnson (2), 11/21/20
Opp: at Iowa, Riley Moss (2), 9/11/21

An Individual Had Three Interceptions:

IU: at Michigan, Greg Yeldell (3), 10/24/98 Opp: lowa, Grant Steen (3), 10/19/02

An Individual Recorded 2.0 Sacks

IU: at Nebraska, Noah Pierre (2.0), 10/1/22
Opp: at Nebraska, Garrett Nelson (2.0), 10/1/22

An Individual Recorded 3.0 Sacks

IU: at Penn State, Tegray Scales (3.0), 9/30/17 Opp: Penn State, Shaka Toney (4.0), 10/20/18

An Individual Recorded 4.0 Sacks

IU: Central Michigan, Matt Mayberry (4.0), 11/1/08 Opp: Penn State, Shaka Toney (4.0), 10/20/18

An Individual Scored On An Interception Return:

IU: vs. Tennessee, Jamar Johnson (63), 1/2/20 Opp: at Rutgers, Christian Braswell (12), 10/22/22

An Individual Scored On A Fumble Return:

IU: Rutgers, Reakwon Jones (17), 10/12/19
Opp: at Cincinnati, Dominique Perry (14), 9/24/22

An Individual Had an Interception and Fumble Recovery: IU: Western Kentucky, Myles Jackson, 9/17/22 **SPECIAL TEAMS**

An Individual Scored On A Punt Return:

U: Idaho, D.J. Matthews Jr. (81), 9/11/21 Opp: at Maryland, D. Savage (16, blocked), 10/28/17

An Individual Scored On A Kickoff Return:

IU: at Rutgers, Jaylin Lucas (93), 10/22/22
Opp: Cincinnati, Tre Tucker (99), 9/18/21

An Individual Blocked A Punt:

IU: at Maryland, Miles Marshall, 10/30/21

Opp: at Nebraska, Chris Kolarevic, 10/1/22

An Individual Blocked A Field Goal:

IU: Michigan, James Head Jr., 10/8/22 Opp: Michigan, Mike Morris, 10/8/22

An Individual Blocked An Extra Point:

J: Penn State, Brandon Wilson, 10/20/18

A Team Blocked Two Punts in the Same Game:

IU: Idaho, 9/11/21

A Team Scored on a Punt Return & Blocked Punt Return in Same Game:

IU: Idaho, 9/11/21

D.J. Matthews Jr. 81-yard punt return;

Javon Swinton 4-yard blocked punt return

A Team Scored On A Punt & Interception Return In The Same Game:

U: Western Michigan, 9/2/06 Chris Phillips 66-yard interception return; Tracy Porter 86-yard punt return

A Team Scored On A Punt & Fumble Return In The Same Game:

IU: Georgia Southern, 9/23/17 Andre Brown Jr. 22-yard fumble return; J-Shun Harris II 70-yard punt return

MISCELLANEOUS

Beat a Ranked Opponent: at No. 16 Wisconsin, 12/5/20
Indiana 14. Wisconsin 6

Beat a Ranked Opponent On The Road:

at No. 16 Wisconsin, 12/5/20 Indiana 14, Wisconsin 6

Beat a Top 10 Opponent: No. 8 Penn State, 10/24/20 *Indiana 36, Penn State 35 (OT)*

Overcame 17-or-more Point Deficit To Win:

11/21/15 at Maryland Maryland led 21-3 with 5.32 remaining in the first quarter before Indiana went on a 44-7 run for a 47-28 victory

Scored On Game's First Offensive Play: Rutgers, 10/12/19
Reakwon Jones 17-yard fumble return

SCORING DRIVES

Plays	Yds	Time	Result	Qtr.	Scoring Play
ILLINOIS	(5)				
8	39	1:57	FG	1	Campbell 36-yard field goal
1	52	0:08	TD	2	Matthews Jr. 52-yard pass from Bazelak (Campbell kick)
6	50	1:54	FG	2	Campbell 43-yard field goal
12	54	3:37	FG	2	Campbell 43-yard field goal
12	75	1:53	TD	4	Shivers 1-yard run (Campbell kick)
IDAHO (6)				
8	70	2:46	TD	3	McCulley 4-yard run (Campbell kick)
			S	3	Safety
4	64	1:10	TD	3	Barner 43-yard pass from Bazelak (Campbell kick)
5	72	1:43	TD	3	Matthews Jr. 26-yard pass from Bazelak (Campbell kick)
6	41	2:36	TD	4	Henderson 8-yard run (pass failed)
1	46	0:08	TD	4	Shivers 46-yard run (pass failed)
WESTER	N KEN	ТИСКҮ	(7)		
10	49	3:16	FG	1	Campbell 34-yard field goal
6	41	2:22	TD	2	Coby 5-yard pass from Bazelak (Campbell kick)
11	62	2:43	FG	3	Campbell 32-yard field goal
9	90	2:56	TD	4	Henderson 19-yard rush (pass failed)
4	2	1:33	FG	4	Campbell 32-yard field goal
9	75	2:59	TD	4	Camper 4-yard pass from Bazelak (McCulley reception)
4	(-8)		FG	OT	Campbell 51-yard field goal
at Cincin	nati (4)			
16	66	4:45	FG	1	Campbell 27-yard field goal
4	39	1:05	TD	2	Henderson 19-yard pass from Bazelak (Campbell kick)
11	51	3:07	TD	3	Shivers 2-yard pass from Bazelak (Campbell kick)
3	58	0:46	TD	4	Shivers 47-yard rush (Campbell kick)
at Nebras	ska (3)				
			TD	2	Jackson 0-yard fumble return (Campbell kick)
7	75	2:45	TD	2	Simmons 13-yard pass from Bazelak (Campbell kick)
6	70	1:53	TD	2	Shivers 1-yard rush (Campbell kick)
MICHIGA	N (2)				
10	76	2:46	TD	1	Henderson 11-yard pass from Bazelak (Campbell kick)
12	52	3:54	FG	2	Campbell 41-yard field goal
MARYLA	ND (6)				
11	55	4:10	FG	1	Campbell 38-yard field goal
8	67	2:44	TD	2	Henderson 44-yard pass from Bazelak (Campbell kick)
11	80	3:20	TD	2	Camper 3-yard pass from Bazelak (Campbell kick)
17	57	5:36	FG	3	Campbell 26-yard field goal
7	58	2:40	TD	4	Henderson 2-yard rush (Campbell kick)
8	75	1:17	TD	4	Steinfeldt 3-yard pass from Bazelak (Campbell kick)

Plays	Yds	Time	Result	Qtr.	Scoring Play
at Rutger	s (3)				
			TD	1	Lucas, J. 93-yard kickoff return (Campbell kick)
11	91	4:20	TD	1	Bazelak 7-yard run (Campbell kick)
9	70	1:59	FG	4	Campbell 39-yard field goal
PENN ST	ATE (2))			
8	75	2:41	TD	1	Barner 11-yard pass from Bazelak (Campbell kick)
8	40	2:31	TD	4	Lucas, J. 1-yard run (Campbell kick)

SCORING BREAKDOWN

INDIANA DRIVES

Totals: 38 scoring drives (25 TD, 12 FG, 1 safety)

Special Teams/Defense: Safety - Idaho, 9/10. Jackson 0-yard fumble recovery - at Nebraska, 10/1. Lucas, J. 93-yard kickoff return - at Rutgers, 10/22.

LONGEST SCORING DRIVES BY:

Plays:	17 16 12, 3x	MARYLAND (10/15) at Cincinnati (9/24) Last: MICHIGAN (10/8)
Yards:	93 91 90	at Rutgers (10/22) at Rutgers (10/22) WESTERN KENTUCKY (9/17)
Time:	5:36 4:45 4:20	MARYLAND (10/15) at Cincinnati (9/24) at Rutgers (10/22)

OPPONENT **DRIVES**

Totals: 48 scoring drives (37 TD, 11 FG)

Special Teams/Defense: Perry 14-yard fumble recovery - at Cincinnati, 9/24. Hartzog 30-yard blocked punt return - at Nebraska, 10/1. Braswell 12-yard interception return - at Rutgers, 10/22.

LONGEST SCORING DRIVES BY:

Plays:	15 13 12, 3x	at Rutgers (10/22) IDAHO (9/10) Last: at Rutgers (10/22)
Yards:	98, 2x 96 87	Last: MICHIGAN (10/8) Penn State (11/5) at Nebraska (10/1)
Time:	7:17 6:56 6:27	IDAHO (9/10) at Rutgers (10/22) at Rutgers (10/22)

INDIANA		

	ILL	IDAH0	WKU	CIN	NEB	MICH	UMD	RUT	PSU	OSU	MSU	
First Downs	20	21	28	27	14	21	23	17	11			
Rushing	2	10	9	6	2	5	7	5	5			_
Passing Penalty	15 3	9 2	15 4	16 5	10	12 4	11 5	10	5 1			_
Net Yards Rushing	32	239	120	68	67	19	36	62	65			
Rushing Attempts	26	36	35	38	23	25	32	19	34			
Average Per Rush	1.2	6.6	3.4	1.8	2.9	0.8	1.1	3.3	1.9			
Rushing Touchdowns	1	3	1	1	1		1	1	1			
Yards Gained	58	254	150	129	95	84	74	72	125			
Yards Lost	26	15	30	61	28	65	38	10	60			
let Yards Passing	330	197	364	280	223	203	315	210	131			
Completions	28	16	33	31	22	25	30	24	16			
Attempts	52	29 1	55	66	44 1	49	43	42	29			
Interceptions Yards Per Attempt	6.3	6.8	6.6	4.2	5.1	4.1	7.3	5.0	3 4.5			
Yards Per Completion	11.8	12.3	11.0	9.0	10.1	8.1	10.5	8.8	8.2			
Passing Touchdowns	1	2	2	2	1	1	3		1			
Total Offensive Yards	362	436	484	348	290	222	351	272	196			
Plays	78	65	90	104	67	74	75	61	63			
Yards Per Play	4.6	6.7	5.4	3.3	4.3	3.0	4.7	4.5	3.1			
umbles-Lost	1-1	1-1	1-1	2-1			2-1	1-0	1-0			
Penalties-Yards	3-35	3-25	6-65	6-58	11-92	4-50	3-14	7-65	5-50			
Punts-Yards	6-283	2-104	4-176	7-315	11-442	6-289	3-149	8-333	9-417			
Yards Per Punt Net Yards Per Punt	39.7 35.2	52.0 38.5	44.0 41.5	45.0 42.7	40.3 36.9	48.2 43.8	49.7 42.0	41.6 41.2	46.3 43.6			
Inside 20	2 35.2	38.5	2	2	36.9	43.8	42.0	41.2	43.b 5			
50+ Yard Kicks	1	2	1	3	4	2	1	2	3			
Touchbacks	1			1								
Fair Catch	3			2	4		1	3	1			
Kickoffs-Yards	6-373	6-365	7-446	5-321	4	3-182	6-385	3-194	2-130			
Yards Per Kickoff	62.2	60.8	63.7	64.2	260	60.7	64.2	64.7	65.0			
Net Yards Per Kickoff	42.8	40.0	36.7	40	65.0	41.3	35.8	41.7	40.0			
Touchbacks	4	5	3	4	4		2	1	2			
Punt Returns Yards			4	3 15	1	8	4	(-5)	1			
Touchdowns								(-5)				
Yards Per Return			4.0	5.0		8.0	4.0	(-5.0)	12.0			
Kickoff Returns	1	2	3	2	1	1	1	2	2			
Yards	21	51	47	27	21	20	43	124	32			
Touchdowns								1				
Yards Per Return		25.5	15.7	13.5	21.0	20.0	43.0	41.3	16.0			
nterceptions	1		1	1	1	1			1			
Yards			10									
Touchdowns												
Fumble Recoveries Returns-Yards	8		<u>1</u>		1							
Touchdowns					1							
Miscellaneous Yards			54									
Possession Times	23:27	22:02	27:39	29:01	25:09	22:07	25:16	21:07	24:07			
1st Quarter	4:21	5:34	6:26	8:29	5:08	5:43	5:32	8:01	7:32			
2nd Quarter	6:23	2:08	7:17	5:22	8:04	7:55	6:56	5:32	5:57			
3rd Quarter	7:55	8:15	6:55	9:34	8:03	5:35	7:31	1:15	4:35			
4th Quarter	4:48	6:05	7:01	5:36	3:54	2:54	5:17	6:19	6:03			
3rd-Down Conversions	10-of-19	7-of-13	6-of-17	12-of-25	2-of-15	5-of-15	4-of-13	2-of-12	4-of-15			
4th-Down Conversions	2 06 2	1-of-2	1-of-3	0-of-4	0-of-1	0-of-1	3-of-3	 2 of 2	0-of-1			
Red Zone Scoring	2-of-2	2-of-5	6-of-7	3-of-4	2-of-2	2-of-3	5-of-5	2-of-2	2-of-4			
Touchdowns Field Goals	1		3	<u>2</u> 1	2	1 1	2	1 1				
Sacks By-Yards	3-22	3-15	2-15	2-15	4-48		2-21		1-9			
PAT Kicks	2-2	3-3	1-1	3-3	3-3	1-1	3-3	2-2	2-2			
ield Goals	3-3	0-1	4-4	1-1		1-2	2-2	1-2				
Total Points	23	35	33	24	21	10	33	17	14			
Touchdowns Rushing	1	3	1	1	11		1	1	11			
Touchdowns Passing	1	2	2	2	1	1	3		1			
Touchdown Returns								1				
Other Touchdowns Safeties		1			1							
Kick PAT-Attempts	2-2	3-3	1-1	3-3	3-3	1-1	3-3	2-2	2-2			
2pt PAT-Attempts		0-2	1-2				0-1					
Field Goals-Attempts	3-3	0-1	4-4	1-1		1-2	2-2	1-2				
Points Off Turnovers			9	7	7							

OPPONENT GAME-BY-GAME

Yards 26 26 21 58 120 44 Touchdowns Yards Per Return 13.0 26.0 21.0 19.3 30.0 22.0														
Restrict 11	First Downs										USU	MSU	PUK	
Passing														
Property 2														
Met Verde Free Name Section 198 216														
Record Principle A														
Amongs Park Amongs Amo														
Rating Decembers 282 154 289 381 279 181 291 293 391 294 181 291 295 395														
Versical Cancel														
Versical Content		262	157	238	59		181		205					
New York Preserved 122	Yards Lost	46	31	22		57	16							
Completions	Net Yards Passing	232	204	329	354	270	304	270	113	304				
Interceptions			13	33	24	18	28			24				
Vertex Participation 10 64 64 47 67 7 7 88 100 64 64 47 67 7 7 7 7 7 7 7 7	Attempts	36	23	45	40	27	36	40	24	35				
Vertical Procession 10 15	Interceptions	1		1	1	1	1			1				
Passing Touchdowns	Yards Per Attempt	6.4	8.9	7.3	8.8	10.0	8.4	6.4	4.7	8.7				
Total Officeries Variable Plays Flays Flay	Yards Per Completion	11.0	15.7	10.0	14.8	15.0	10.9	10.8	9.4	12.7				
Filter 90 67 81 70 78 78 78 78 78 78 78	Passing Touchdowns	2	3	2	4	2	3	2	1	2				
Ware Park Park Sub 43 67 58 48 62 54 41 58 Females-Lord 54 10 2.1 50 2.1 10 2.0 -1 10 Pemales-Varide 541 751 543 577 12-111 10-85 394 7-55 5-33 Pemales-Varide 541 751 543 547 548 547	Total Offensive Yards	448	330	545	394	385	469	442	305	483				
Fumbles-Variet	Plays	90	67	81	70	78	76	82	74	84				
Penal Fisher's Narids	Yards Per Play	5.0	4.9	6.7	5.6	4.9	6.2	5.4	4.1	5.8				
Punts Yards Per Part	Fumbles-Lost	4-3	1-0	2-1	0-0	2-1	1-0	2-0		1-0				
Vertical Per Part 285 \$50 \$417 \$486 \$91 \$483 \$40.4 \$45.5 \$42.8	Penalties-Yards	8-81	7-51	8-83	8-77	12-111	10-85	9-94	7-55	5-33				
Next York Fire Pixer 1	Punts-Yards	4-114	5-175	3-134	8-373	8-313	3-145	5-202	8-372	6-257				
New York For Purit 285 31.0 42.3 48.0 40.4 45.7 35.5 44.8 37.5	Yards Per Punt	28.5	35.0	44.7	46.6	39.1	48.3	40.4	46.5	42.8				
March Color Colo														
September Sept														
Topothacks				1		1	1			1				
Kikoth Favride S-325 S-249 7-441 S-512 S-387 S-418 S-283 S-510			1					1		1				
Paris Per Kickoff 65	Fair Catch	2	1	1	3	1		2	1					
Net Yards Per Kickoff 408 330 42 9 42 9 40 2 40 7 85 1 26 6 41 0	Kickoffs-Yards	5-325	6-249	7-441	8-512	6-387	6-375	7-418	5-293	8-510				
Touchbooks	Yards Per Kickoff	65.0	41.5	63.0	64.0	64.5	62.5	59.7	58.6	63.8				
Purt Returns	Net Yards Per Kickoff		33.0	42.9	42.9									
Yards	Touchbacks	4		4	6	5	3	4	1	6				
Touchdowns	Punt Returns	1	2	2	1	4	4	2	3	3				
Yards	Yards	7	27	10	6	78	36	23	11	25				
Kickoff Returns 2 - 1 1 - 3 4 2 - Yards 26 - 26 21 - 58 120 44 - Touchdowns - - - - - - - - - Turbed Free fetum 130 - 260 210 - 193 300 220 - Turbed Free fetum 130 - <td>Touchdowns</td> <td></td> <td></td> <td></td> <td></td> <td>1</td> <td></td> <td></td> <td></td> <td></td> <td></td> <td></td> <td></td> <td></td>	Touchdowns					1								
Yards 26 26 21 - 58 120 44 - Touchdowns - - - - - - - - Yards PerBetum 13.0 - 26.0 21.0 - 19.3 30.0 22.0 - Yards 22 - - 2 1 1 2 1 3 Touchdowns - - - - - - 1 - - - - 1 -	Yards Per Return	7.0	13.5	5.0	6.0	19.5	9.0	11.5	3.7	8.3				
Touchdowns	Kickoff Returns	2		1	1		3	4	2					
Vards Per Return 13.0	Yards	26		26	21		58	120	44					
Netropions 1	Touchdowns													
Yards	Yards Per Return	13.0		26.0	21.0		19.3	30.0	22.0					
Touchdowns	Interceptions	1	1		2	1	1	2	1	3				
Fumble Recoveries	Yards	22			32				12	38				
Returns-Yards	Touchdowns								1					
Touchdowns	Fumble Recoveries	1	1	1	1			1						
Miscellaneous Yards <td>Returns-Yards</td> <td></td> <td></td> <td></td> <td>14</td> <td></td> <td></td> <td></td> <td></td> <td></td> <td></td> <td></td> <td></td> <td></td>	Returns-Yards				14									
Possession Times 36:33 37:58 32:21 29:59 34:51 37:53 34:44 38:53 35:53 1st Quarter 10:39 9.26 8:34 5:31 9:52 9:17 9:28 6:59 7:28 2nd Quarter 8:37 12:52 7:43 9:38 6:56 7:05 8:04 9:28 9:03 3rd Quarter 7:05 6:45 8:05 5:26 6:57 9:25 7:29 13:45 10:25 4th Quarter 10:12 8:55 7:59 9:24 11:06 12:06 9:43 8:41 8:57 3rd-Down Conversions 9-0f-17 7-0f-16 5-0f-14 5-0f-16 7-0f-16 7-0f-14 8-0f-17 5-0f-17 7-0f-16 4th-Down Conversions 9-0f-17 7-0f-16 5-0f-14 5-0f-16 7-0f-16 7-0f-14 8-0f-17 5-0f-17 4th-Down Conversions 9-0f-17 7-0f-16 5-0f-14 5-0f-16 7-0f-16 7-0f-14 8-0f-17 7-0f-16 4th-Down Conversions 9-0f-17 7-0f-16 7-0f-16 7-0f-16 7-0f-16 7-0f-16 7-0f-16 4th-Down Conversions 9-0f-17 7-0f-16 7-0f-16 7-0f-16 7-0f-16 7-0f-16 7-0f-16 5-0f-18 7-0f-18 7-0f-18 7-0f-18 7-0f-18 7-0f-17 7-0f-16 7-0f-19 7-0f-16 7-0f-16 7-0f-16 7-0f-16 7-0f-16 7-0f-16 7-0f-16 7-0f-16 7-0f-19 7-0f-16	Touchdowns				1									
Test Quarter	Miscellaneous Yards													
2nd Quarter 8:37 12:52 7:43 9:38 6:56 7:05 8:04 9:28 9:03 3rd Quarter 7:05 6:45 8:05 5:26 6:57 9:25 7:29 13:45 10:25 4th Quarter 10:12 8:55 7:59 9:24 11:06 12:06 9:43 8:41 8:57 3rd-Down Conversions 9-0f-17 7-0f-16 5-0f-14 5-0f-16 7-0f-16 7-0f-14 8-0f-17 5-0f-17 7-0f-16 4th-Down Conversions 0-0f-2 1-0f-2 0-0f-1 0-0f-1 0-0f-1 2-0f-2 2-0f-2 2-0f-2 2-0f-2 Red Zone Scoring 3-5 3-3 4-0f-5 3-0f-3 2-0f-3 3-0f-5 6-6 2-0f-2 2-0f-2 2-0f-2 8-0f-7 Touchdowns 2 3 1 2 2 3 5 2 6 6-67 Field Goals 1 1 3 1 - - 1	Possession Times	36:33	37:58	32:21	29:59	34:51	37:53	34:44	38:53	35:53				
3rd Quarter 7.05	1st Quarter	10:39	9:26	8:34	5:31	9:52	9:17	9:28	6:59	7:28				
4th Quarter 10:12 8:55 7:59 9:24 11:06 12:06 9:43 8:41 8:57 3rd-Down Conversions 9-of-17 7-of-16 5-of-14 5-of-16 7-of-16 7-of-12 2-of-2														
3rd-Down Conversions 9-of-17 7-of-16 5-of-14 5-of-16 7-of-16 7-of-14 8-of-17 5-of-17 7-of-16 4th-Down Conversions 0-of-2 1-of-2 0-of-1 0-of-1 0-of-1 2-of-2 2-of-2 2-of-2 Red Zone Scoring 3-5 3-3 4-of-5 3-of-3 2-of-3 3-of-5 6-6 2-of-2 6-of-7 Touchdowns 2 3 1 2 2 3 5 2 6 Field Goals 1 1 3-15 5-49 3-26 7-61 2-13 1-6 6-34 PAT Kicks 2-2 1-1 3-3 6-6 5-5 4-4 5-5 3-3 6-6 Field Goals 2-2 1-1 3-5 1-1 1-2 1-2 1-1 Touchdowns Rushing - 1 1 2 1 3 1 4 Touchdowns Rushing -	3rd Quarter	7:05			5:26	6:57	9:25	7:29	13:45	10:25				
4th-Down Conversions 0-of-2 1-of-2 0-of-1 0-of-1 2-of-2 2-of-2 2-of-2 2-of-2 Red Zone Scoring 3-5 3-3 4-of-5 3-of-3 2-of-3 3-of-5 6-6 2-of-2 6-of-7 Touchdowns 2 3 1 2 2 3 5 2 6 Field Goals 1 1 3 1 1 Sacks By-Yards 1-14 3-15 5-49 3-26 7-61 2-13 1-6 6-34 PAT Kicks 2-2 1-1 3-3 6-6 5-5 4-4 5-5 3-3 6-6 Field Goals 2-2 1-1 3-5 1-1 1-2 1-2 1-1 Touchdowns Rushing - 1 1 2 1 3 1 4 Touchdowns Rushing - 1 1 - - <td< td=""><td>4th Quarter</td><td>10:12</td><td>8:55</td><td>7:59</td><td>9:24</td><td>11:06</td><td>12:06</td><td>9:43</td><td>8:41</td><td>8:57</td><td></td><td></td><td></td><td></td></td<>	4th Quarter	10:12	8:55	7:59	9:24	11:06	12:06	9:43	8:41	8:57				
Red Zone Scoring 3-5 3-3 4-of-5 3-of-3 2-of-3 3-of-5 6-6 2-of-2 6-of-7 Touchdowns 2 3 1 2 2 3 5 2 6 Field Goals 1 1 3 1 1 Sacks By-Yards 1-14 3-15 5-49 3-26 7-61 2-13 1-6 6-34 PAT Kicks 2-2 1-1 3-3 6-6 5-5 4-4 5-5 3-3 6-6 Field Goals 2-2 1-1 3-5 1-1 1-2 1-2 1-1 Touchdowns Rushing 1 1 2 1 3 1 4 Touchdowns Rushing 1 1 2 1 3 1 4 Touchdowns Returns 1 <	3rd-Down Conversions	9-of-17	7-of-16	5-of-14	5-of-16	7-of-16	7-of-14	8-of-17	5-of-17	7-of-16				· ·
Touchdowns 2 3 1 2 2 3 5 2 6 Field Goals 1 1 3 3 1 1 1 Sacks By-Yards 1-14 3-15 5-49 3-26 7-61 2-13 1-6 6-34 PAT Kicks 2-2 1-1 3-3 6-6 5-5 4-4 5-5 3-3 6-6 Field Goals 2-2 1-1 3-5 1-1 1-2 1-2 1-1 Total Points 20 22 30 45 35 31 38 24 45 Touchdowns Rushing 1 1 2 1 3 1 4 Touchdowns Passing 2 3 2 4 2 3 2 1 2 Touchdown Returns 1 Other Touchdowns 1 1 1 Safeties 1 1 1				0-of-1	0-of-1			2-of-2						
Field Goals 1 1 3 1 1 1 Sacks By-Yards 1-14 3-15 5-49 3-26 7-61 2-13 1-6 6-34 PAT Kicks 2-2 1-1 3-3 6-6 5-5 4-4 5-5 3-3 6-6 Field Goals 2-2 1-1 3-5 1-1 1-2 1-2 1-1 Total Points 20 22 30 45 35 31 38 24 45 Touchdowns Rushing 1 1 2 1 3 1 4 Touchdown Resuring 2 3 2 4 2 3 2 1 2 Touchdown Returns 1 1 Other Touchdowns 1 1 1 1	Red Zone Scoring			4-of-5	3-of-3	2-of-3			2-of-2	6-of-7				
Sacks By-Yards 1-14 3-15 5-49 3-26 7-61 2-13 1-6 6-34 PAT Kicks 2-2 1-1 3-3 6-6 5-5 4-4 5-5 3-3 6-6 Field Goals 2-2 1-1 3-5 1-1 1-2 1-2 1-1 Total Points 20 22 30 45 35 31 38 24 45 Touchdowns Rushing 1 1 2 1 3 1 4 Touchdowns Passing 2 3 2 4 2 3 2 1 2 Touchdown Returns 1		2	3	1	2	2	3	5	2	6				
PAT Kicks 2-2 1-1 3-3 6-6 5-5 4-4 5-5 3-3 6-6 Field Goals 2-2 1-1 3-5 1-1 1-2 1-2 1-1 Total Points 20 22 30 45 35 31 38 24 45 Touchdowns Rushing 1 1 2 1 3 1 4 Touchdowns Passing 2 3 2 4 2 3 2 1 2 Touchdown Returns 1 1 1 <t< td=""><td>Field Goals</td><td>1</td><td>1</td><td>3</td><td>1</td><td></td><td></td><td>1</td><td></td><td></td><td></td><td></td><td></td><td></td></t<>	Field Goals	1	1	3	1			1						
Field Goals 2-2 1-1 3-5 1-1 1-2 1-2 1-2 1-1 Total Points 20 22 30 45 35 31 38 24 45 Touchdowns Rushing 1 1 2 1 3 1 4 Touchdowns Resurns 1 1 1 <	Sacks By-Yards	1-14		3-15	5-49	3-26	7-61	2-13	1-6	6-34				
Total Points 20 22 30 45 35 31 38 24 45 Touchdowns Rushing 1 1 2 1 3 1 4 Touchdowns Passing 2 3 2 4 2 3 2 1 2 Touchdown Returns 1 Other Touchdowns 1	PAT Kicks	2-2	1-1	3-3	6-6	5-5	4-4	5-5	3-3	6-6				
Touchdowns Rushing 1 1 2 1 3 1 4 Touchdowns Passing 2 3 2 4 2 3 2 1 2 Touchdown Returns 1	Field Goals	2-2	1-1	3-5	1-1		1-2	1-2	1-2	1-1				
Touchdowns Rushing 1 1 2 1 3 1 4 Touchdowns Passing 2 3 2 4 2 3 2 1 2 Touchdown Returns 1														
Touchdowns Passing 2 3 2 4 2 3 2 1 2 Touchdown Returns 1 Other Touchdowns 1	Total Points	20	22	30	45	35	31	38	24	45				<u> </u>
Touchdown Returns 1 1	Touchdowns Rushing			1	1				1					<u> </u>
Other Touchdowns 1 1 1 1	Touchdowns Passing	2	3	2	4	2	3	2	1	2				
Safeties <	Touchdown Returns					1	-		-	-				
Kick PAT-Attempts 2-2 1-1 3-3 6-6 5-5 4-4 5-5 3-3 6-6 2pt PAT-Attempts 0-2 Field Goals-Attempts 2-2 1-1 3-5 1-1 1-2 1-2 1-2 1-1	Other Touchdowns				1				1					
2pt PAT-Attempts 0-2	Safeties						-	-		-				
Field Goals-Attempts 2-2 1-1 3-5 1-1 1-2 1-2 1-1	Kick PAT-Attempts	2-2	1-1	3-3	6-6	5-5	4-4	5-5	3-3	6-6				
Field Goals-Attempts 2-2 1-1 3-5 1-1 1-2 1-2 1-1			0-2											
		2-2		3-5	1-1		1-2	1-2	1-2	1-1				

RUSHING

(ATT-YDS-TD)	Total	ILL	IDAH0	WKU	CIN	NEB	MICH	UMD	RUT	PSU	OSU	MSU	PUR
Bazelak, Connor	40-(-145)-1	5-(-3)-0	1-(-4)-0	8-(-3)-0	6-(-41)-0	5-(-19)-0	7-(-61)-0	4-(-15)-0	4-1-1	DNP			
Henderson, Josh	63-286-3	6-7-0	7-58-1	11-65-1	12-29-0	5-22-0	6-10-0	5-20-1	4-31-0	7-44-0			
Howland, Trent	2-12-0	DNP	2-12-0	DNP	0-0-0	0-0-0	0-0-0	0-0-0	DNP	0-0-0			
Lucas, Jaylin	31-130-1	DNP	4-16-0	0-0-0	0-0-0	3-39-0	4-45-0	7-(-4)-0	6-27-0	7-7-1			
Matthews Jr., Matthews	4-0-0	0-0-0	0-0-0	1-0-0	0-0-0	DNP	DNP	1-4-0	1-0-0	1-(-4)-0			
McCulley, Donaven	4-5-1	0-0-0	1-4-1	0-0-0	1-1-0	1-0-0	1-0-0	0-0-0	0-0-0	0-0-0			
Shivers, Shaun	106-399-4	15-28-1	20-155-1	15-58-0	19-79-1	9-25-1	7-25-0	14-32-0	4-3-0	3-(-6)-0			
Sorsby, Brendan	2-(-8)-0	DNP	DNP	DNP	DNP	DNP	DNP	DNP	DNP	2-(-8)-0			
TEAM	2-(-3)-0	0-0-0	1-(-2)-0	0-0-0	0-0-0	0-0-0	0-0-0	1-(-1)-0	0-0-0	0-0-0			
Tuttle, Jack	10-8-0	DNP	DNP	DNP	DNP	DNP	DNP	DNP	DNP	10-8-0			
Williams II, Dexter	4-24-0	DNP	DNP	DNP	DNP	DNP	DNP	DNP	DNP	4-24-0			

HEOLIVIII														
(ATT-YDS-TD)	Total	ILL	IDAH0	WKU	CIN	NEB	MICH	UMD	RUT	PSU	OSU	MSU	PUR	
Barner, AJ	20-156-2	4-25-0	3-57-1	2-4-0	1-12-0	3-23-0	DNP	DNP	5-11-0	2-24-1				
Bazelak, Connor	1-23-0	0-0-0	0-0-0	0-0-0	0-0-0	0-0-0	0-0-0	1-23-0	0-0-0	DNP				
Bomba, James	3-11-0	0-0-0	0-0-0	1-5-0	DNP	DNP	DNP	2-6-0	0-0-0	0-0-0				
Camper, Cam	46-569-2	11-156-0	4-43-0	8-93-1	10-126-0	DNP	2-39-0	6-69-1	5-43-0	DNP				
Coby, Andison	17-188-1	0-0-0	0-0-0	1-5-1	3-38-0	5-54-0	2-18-0	2-13-0	3-25-0	1-35-0				
Henderson, Josh	18-232-3	0-0-0	2-15-0	1-32-0	3-29-1	3-44-0	4-34-1	3-60-1	1-9-0	1-9-0				
Holt-Bennett, Malachi	2-12-0	0-0-0	0-0-0	0-0-0	1-5-0	1-7-0	0-0-0	DNP	0-0-0	0-0-0				
Lucas, Jaylin	10-77-0	DNP	0-0-0	1-7-0	1-1-0	0-0-0	3-20-0	1-9-0	3-39-0	1-1-0				
Matthews Jr., D.J.	23-224-2	7-109-1	3-51-1	5-41-0	2-(-3)-0	DNP	DNP	1-7-0	2-14-0	3-5-0				
McCulley, Donaven	14-127-0	1-1-0	1-15-0	2-53-0	2-16-0	0-0-0	3-18-0	3-9-0	0-0-0	2-15-0				
Shivers, Shaun	21-125-1	1-9-0	1-3-0	4-31-0	5-22-1	2-5-0	4-17-0	2-10-0	1-24-0	1-4-0				
Simmons, Emery	32-335-1	2-22-0	2-13-0	4-51-0	1-6-0	6-57-1	7-57-0	6-99-0	1-4-0	3-26-0				
Steinfeldt, Aaron	6-52-1	0-0-0	0-0-0	1-14-0	2-28-0	0-0-0	0-0-0	3-10-1	0-0-0	0-0-0				
Swinton, Javon	12-122-0	2-8-0	0-0-0	3-28-0	0-0-0	2-33-0	DNP	0-0-0	3-41-0	2-12-0				

PASSING

Bazlak, Connor

	C-A-I	Pct.	Yards	TD	Long	Sack-Yards	Efficiency	
ILLINOIS	28-52-1	53.8	330	1	52	1-14	109.7	
IDAH0	16-29-1	55.2	197	2	43		128.1	
WESTERN KY.	33-55-0	60.0	364	2	48	3-15	127.59	
at Cincinnati	31-66-2	47.0	280	2	20	5-46	86.55	
at Nebraska	22-44-1	50.0	223	1	28	3-26	95.53	
MICHIGAN	25-49-1	51.0	203	1	33	7-61	88.47	
MARYLAND	29-42-2	69.0	292	3	44	3-24	141.50	
at Rutgers	24-42-1	57.1	210		35	1-6	94.38	
PENN STATE								
at Ohio State								
at Michigan Stat	е							
PURDUE								

McCulley, Donaven - 1-of-1 passing for 23 yards (293.20 efficiency) vs. Maryland. **Sorsby, Brendan -** 3-of-6 passing (1 INT) for 8 yards (27.87 efficiency) vs. Penn State.

Williams II, Dexter

	C-A-I	Pct.	Yards	TD	Long	Sack-Yards	Efficiency
ILLINOIS				-DNP-			
IDAH0				-DNP-			
WESTERN KY.				-DNP-			
at Cincinnati				-DNP-			
at Nebraska				-DNP-			
MICHIGAN				-DNP-			
MARYLAND				-DNP-			
at Rutgers				-DNP-			
PENN STATE	4-11-2	36.4	41		13		31.31
at Ohio State							
at Michigan State	9						
PURDUE							

Jack Tuttle - 9-of-12 for 82 yards and one touchdown(159.90 efficiency) vs. Penn State.

KICKING & PUNTING

KICKOFFS

		Total	Kick				Rtn.	Yds./	
Season	K0	Yards	Avg.	TB	0B	Returns	Yds.	Rtn.	
Freeman, Chris	36	2,086	57.9	18	2				
Campbell, Charles	8	517	64.6	6					
Quintero, A.	1	65	65.0	1					
						13	295	22.7	

		Total			Kick		Rtn.	Yds./
Season	K0	Yards	TB	0B	Avg.	Returns	Yds.	Rtn.
ILLINOIS	6	373	4		62.2	2	26	13.0
IDAH0	6	365	5		60.8			
WESTERN KY.	7	446	3	2	63.7	1	26	26.0
at Cincinnati	5	321	4		64.2	1	21	21.0
at Nebraska	4	260	4		65.0			
MICHIGAN	3	182			60.7	3	58	19.3
MARYLAND	6	385	2		64.2	4	120	30.0
at Rutgers	4	202	1		50.5	2	44	22.0
PENN STATE	2	130	2		65.0			
at Ohio State								
at Michigan State								
PLIRDLIE								

PUNTING

		Total							
Season	No.	Yds	Avg.	Long	TB	FC	120	50+	Blk
Evans, James	55	2,464	44.8	69	2	14	21	19	
TEAM	1								1

		Total							
Game	No.	Yds	Avg.	Long	TB	FC	120	50 +	Blk
ILLINOIS	6	238	39.7	51	1	3	2	1	
IDAH0	2	104	52.0	52				2	
WESTERN KY.	4	176	44.0	50			2	1	
at Cincinnati	7	315	45.0	53	1	2	2	3	
at Nebraska	11	443	40.3	61		4	4	3	1
MICHIGAN	6	289	48.2	52			2	2	
MARYLAND	3	149	49.7	57		1		1	
at Rutgers	8	333	41.6	51		3	4	2	
PENN STATE	9	417	46.3	69		1	5	3	
at Ohio State									
at Michigan State									
PURDUE									

TACKLES															
(UT-AT)	UT-AT	Total	ILL	IDAH0	WKU	CIN	NEB	MICH	UMD	RUT	PSU	OSU	MSU	PUR	
Barner, AJ	0-1	1	0-1					DNP	DNP						
Barnes, Ryan	1-0	1									1-0				
Bonds, Bryson	4-5	9		1-2			1-0		1-0	1-0	0-3				
Bryant, Alfred	16-16	32	2-4	1-4	1-0	1-2	1-1	4-0	1-1	1-2	4-2				
Casey, Aaron	43-27	70	5-2	2-4	6-2	6-4	6-1	5-2	7-3	5-6	1-3				
Casey, Jared	7-6	13	2-2	2-2	2-0		DNP	DNP		1-2	DNP				
Coby, Andison	1-0	1									1-0				
Cox, LeDarrius	4-5	9	0-1	1-0		1-0			1-0	1-1	0-3				
Dunnam, Phillip	1-1	2									1-1				
Elliott. Demarcus	10-11	21	1-0	0-3		1-4	1-0	1-0	1-1	3-2	2-1				
Fitzgerald, Bryant	34-15	49	3-2	2-2	6-4	4-1	7-1	5-2	7-2	0-1	DNP				
Grier, Jordan	5-4	9	1-0			0-1	0-1	1-1			3-1				
Harris, Christian	2-0	2		1-0	1-0				DNP	DNP					
Haynes, Jonathan	17-6	23	1-0	DNP	DNP	1-1	3-0	1-1	2-0	3-3	6-1				
Head Jr., James	5-4	9	DNP	DNP		1-1	1-0			0-1	3-2				
Hohlt, Matt	11-6	17		0-1	1-0	2-1	0-1	2-0	1-0	3-1	2-2				
Holt-Bennett, Malac		1				1-0			DNP						
Jackson, Myles	5-8	13	1-0		0-2	0-1		0-2	3-0	0-2	1-1				
James, Nick	1-2	3	0-2			DNP	DNP	1-0	DNP	DNP	DNP				
Jennings Jr., Bradley		51	1-5	0-3	0-1	1-1	3-2	6-7	5-1	2-8	3-2				
Jones, Cam	24-31	55	6-6	2-5	7-6	3-8	6-6	DNP	DNP	DNP	DNP				
Jones, Cooper	1-1	2	DNP	DNP						DNP	1-1				
Jones, Isaiah	1-0	1	DNP	DNP	DNP	DNP	DNP	DNP	DNP	DNP	1-0				
Keys, Christopher	10-5	15	DNP	1-1	1-1		2-0	1-2	3-0	1-1	1-0				
Lanier, Brylan	7-3	10	3-1		DNP		Z-U 	0-1	3-0		1-1				
Lucas Jr., Patrick	8-2	10	1-1	1-0			1-0	2-0	2-0	1-1					
Matthews, Devon	26-20	46	3-3	3-1	2-4	1-2	2-1	8-1	4-2	3-2	0-4				
Matthews Jr., D.J.	0-1	1	0-1	J-1	Z-4 	1-2	DNP	DNP	4-Z 	J-Z					
McCullough, Dasan	23-15	38	2-4	3-2	3-0		4-1	3-3	2-1	4-4	2-0				
Moore, Louis	5-3	8	Z-4 	0-1	3-0		1-1	3-3	1-0	4-4	Z-U 				
Mullen, Tiawan	29-13	42	1-3	1-1	7-0	5-1	3-2	3-1	3-1	2-0	4-4				
Murphy, Caleb	1-1	2	1-3	0-1	7-0	D-1	3-2	1-0	3-1	Z-U 	4-4				
Nofoagatoto'a, Sio	8-9	17	0-1	1-0	1-1	1-3		1-0	2-0	1-2	1-1				
		30					3-1	1-1			3-0				
Pierre, Noah	20-10		6-1 2-0	0-1	5-4	0-1	0-1	1-1	1-1 DNP	1-1 DNP	0-2				
Robbins, Beau	3-8	11	3-4	0-2	0-1 2-2			1-1	UNP 						
Sanguinetti, Josh	11-8	19		2-0		2-1	1-0			DNP	1-1				
Sneed Jr., Venson	1-0	1	DNP	DNP	DNP	DNP	DNP	DNP	DNP	DNP	1-0				
Spegal, Charlie	1-0	1	DNP			DNP			1-0						
Swinton, Javon	1-0	1						DNP			1-0				
Tevis, JH	5-14	19	0-4	0-4	1-0		1-2	0-1	1-1	2-0	0-2				
Turner, Kaiden	1-1	2	DNP	DNP	DNP	DNP	DNP	DNP	DNP	DNP	1-1				
Watley-Neely, Lem	4-1	5			1-0	1-0			1-0		1-1				
Williams II, Dexter	1-0	1	DNP	DNP	DNP	DNP	DNP	DNP	DNP	DNP	1-0				
Williams, Jaylin	22-7	29	4-2	6-2	3-2	2-1	1-0	DNP	DNP	3-0	3-0				

TFL & SACKS												
TFL (Sacks)	ILL	IDAH0	WKU	CIN	NEB	MICH	UMD	RUT	PSU	OSU	MSU	PUR
Bryant, Alfred	0.5 ()			1.5 (1.0)				0.5 ()	1.0 (1.0)			
Casey, Aaron	1.5 ()	1.5 (0.5)	3.0 ()		1.0 ()		2.0 (1.0)					
Casey, Jared	0.5 ()					DNP			DNP			
Cox, LeDarrius								0.5 ()				
Elliott, Demarcus				0.5 (0.5)				1.0 ()				
Fitzgerald, Bryant		0.5 (0.5)							DNP			
Grier, Jordan									0.5 ()			
Hohlt, Matt				1.0 ()					0.5 ()			
Jackson, Myles				0.5 (0.5)		0.5 ()	1.0 ()					
Jennings Jr., Bradley	1.5 (1.0)				1.0 ()	1.0 ()	1.0 ()					
Jones, Cam	1.0 (1.0)		1.0 ()		1.0 ()	DNP	DNP	DNP	DNP			
Lanier, Brylan			DNP				1.0 (1.0)					
Lucas Jr., Patrick								0.5 ()				
Matthews, Devon				1.0 ()		1.0 ()						
McCullough, Dasan	0.5 ()	2.0 (2.0)	1.0 (1.0)		1.0 (1.0)	0.5 ()		0.5 ()				
Moore, Louis					1.0 (1.0)							
Mullen, Tiawan						1.0 ()						
Nofoagatoto'a, Sio				0.5 ()		1.0 ()	1.0 ()					
Pierre, Noah	1.0 ()		1.0 (1.0)		2.0 (2.0)							
Robbins, Beau	1.0 (1.0)						DNP	DNP	0.5 ()		•	
Tevis, JH	2.0 ()											
Turner, Kaiden	DNP	DNP	DNP	DNP	DNP	DNP	DNP	DNP	0.5 ()			
Williams, Jaylin	0.5 ()		1.0 ()		1.0 ()	DNP	DNP				·	

TACKLE BREAKDOWN

Casey, Aaron	51
Jones, Cam	45
Jennings, Jr., Bradley	43
Bryant, Alfred	28
Fitzgerald, Bryant	26
Matthews, Devon	25
McCullough, Dasan	24
Elliott, Demarcus	19
Tevis, JH	17
Haynes, Jonathan	17
Mullen, Tiawan	16
Nofoagatoto'a, Sio	15
Sanguinetti, Josh	14
Hohlt, Matt	13
Pierre, Noah	12
Lucas Jr., Patrick	10
Williams, Jaylin	10
Robbins, Beau	10
Jackson, Myles	9
Casey, Jared	9
Cox, LeDarrius	8
Head Jr., James	8
Keys, Christopher	6
Bonds, Bryson	5
Grier, Jordan	4
Lanier, Brylan	3
James, Nick	3
Jones, Cooper	2
Turner, Kaiden	2
Watley-Neely, Lem	1
Sneed Jr., Venson	1
Dunnam, Phillip	1
TOTALS	457

Mullen, Tiawan	23
Matthews, Devon	21
Fitzgerald, Bryant	20
Williams, Jaylin	18
Casey, Aaron	13
Pierre, Noah	11
Keys, Christopher	9
Jones, Cam	7
Jennings, Jr., Bradley	7
McCullough, Dasan	6
Sanguinetti, Josh	5
Lanier, Brylan	5
Watley-Neely, Lem	4
Grier, Jordan	4
Hohlt, Matt	3
Haynes, Jonathan	3
Jackson, Myles	3
Casey, Jared	3
Bonds, Bryson	3
Tevis, JH	2
Nofoagatoto'a, Sio	2
Jones, Isaiah	1
Moore, Louis	1
Bryant, Alfred	1
Cox, LeDarrius	1
Head Jr., James	1
Elliott, Demarcus	1
Dunnam, Phillip	1
TOTALS	155

SPECIAL TEAMS TACKLES	Total	ко	Punt
Moore, Louis	5	2	3
Pierre, Noah	3	1	2
Casey, Aaron	3		3
McCullough, Dasan	3	3	
Haynes, Jonathan	2	2	
Murphy, Caleb	2		2
Harris, Christian	2		2
Mullen, Tiawan	2		2
Bonds, Bryson	1		1
Williams, Jaylin	1		1
Hohlt, Matt	1	1	
Casey, Jared	1	1	
Barnes, Ryan	1		1
Spegal, Charlie	1	1	
Grier, Jordan	1	1	
Lanier, Brylan	1		1
Fitzgerald, Bryant	1		1
TOTALS	31	12	19

ALL-PURPOSE **YARDS**

	Total	ILL	IDAH0	WKU	CIN	NEB	MICH	UMD	RUT	PSU	OSU	MSU	PUR
Barner, AJ	156	25	57	4	12	23	DNP	DNP	11	24			
Bazelak, Connor	(-122)	(-3)	(-4)	(-3)	(-41)	(-19)	(-61)	8	1	DNP			
Bomba, James	11	-	-	5	DNP	DNP	DNP	6	-	-			
Camper, Cam	569	156	43	93	126	DNP	39	69	43	DNP			
Coby, Andison	188	-	-	5	38	54	18	13	25	35			
Cooper Jr., Omar	63	21	-	27	15	DNP	DNP	DNP	DNP	DNP			
Delp, Connor	29	DNP	DNP	-	5	-	8	4	-	12			
Henderson, Josh	518	7	73	97	58	66	44	80	40	53			
Holt-Bennett, Malachi	12	-	-	-	5	7	-	DNP	-	-			
Howland, Trent	12	DNP	12	DNP	-	-	-	-	DNP	-			
Jackson, Myles	10	-	-	10	-	-	-	-	-	-			
Lucas, Jaylin	517	DNP	54	27	13	60	85	48	190	40			
Matthews Jr., D.J.	246	109	64	45	7	DNP	DNP	11	9	1			
McCulley, Donaven	132	1	19	53	17	-	18	9	-	15			
Shivers, Shaun	524	37	158	89	101	30	42	42	27	(-2)			
Simmons, Emery	335	22	13	51	6	57	57	99	4	26			
Sorsby, Brendan	(-8)	DNP	DNP	DNP	DNP	DNP	DNP	DNP	DNP	(-8)			
Steinfeldt, Aaron	52	-	-	14	28	-	-	10	-	-			
Swinton, Javon	122	8	-	28	-	33	DNP	-	41	12			
Tuttle, Jack	8	DNP	DNP	DNP	DNP	DNP	DNP	DNP	DNP	8			
TEAM	(-3)	-	(-2)	-	-	-	-	(-1)	-	-			
Williams II, Dexter	24	DNP	DNP	DNP	DNP	DNP	DNP	DNP	DNP	24			

RED ZONE RECAP

IN	n	IΔ	N	L
	_			┏

Upponent	Scores/Chan	es Kesult	Pct.
ILLINOIS	2/2	1 TD, 1 FG	100%
IDAH0	2/5	2 TD, 1 Missed FG, 1 Downs, End of Game	40%
WESTERN KY.	6/7	3 TD, 3 FG, 1 Fumble	86%
at Cincinnati	3/4	2 TD, 1 FG, 1 Downs	75%
at Nebraska	2/2	2 TD	100%
MICHIGAN	2/3	1 TD, 1 FG, 1 Missed FG	67%
MARYLAND	5/5	3 TD, 2 FG	100%
at Rutgers	2/2	1 TD, 1 FG	100%
PENN STATE	2/4	2 TD, 1 Punt, 1 Interception	50%
at Ohio State			
at Michigan Sta	te		
PURDUE			
TOTAL	26/34	17 TD, 9 FG	76%
		2 Downs, 2 Missed FG, 1 Fumble.	

2 Downs, 2 Missed FG, 1 Fumble, 1 Punt, 1 Interception, 1 End of Game

OPPONENT

		OI I OITEITI	
Opponent	Scores/Chance	es Result	Pct.
ILLINOIS	3/5	2 TD, 1 FG, 1 Downa, 1 Fumble	60%
IDAH0	3/3	2 TD, 1 FG	100%
WESTERN KY.	4/5	1 TD, 3 FG, 1 Interception	80%
at Cincinnati	3/3	2 TD, 1 FG	100%
at Nebraska	2/3	2 TD, End of Game	67%
MICHIGAN	3/5	3 TD, 1 Interception, 1 Missed FG	60%
MARYLAND	6/6	5 TD, 1 FG	100%
at Rutgers	2/2	2 TD	100%
PENN STATE	6/7	6 TD, 1 End of Game	85%
at Ohio State			
at Michigan Sta	ate		
PURDUE			
TOTAL	32/39	25 TD, 7 FG,	82%

2 Interceptions, 1 Downs, 1 Fumble, 1 Missed FG, 2 End of Game

GAME LEADERS

Opponent	Rushing Attempts	Rushing Yards	Receptions	Receiving Yards	All-Purpose Yards	Tackles
ILLINOIS	Shivers, Shaun - 15	Shivers, Shaun - 28	Camper, Cam - 11	Camper, Cam - 156	Camper, Cam - 156	Jones, Cam - 12
IDAHO	Shivers, Shaun - 20	Shivers, Shaun - 155	Camper, Cam - 4	Barner, AJ - 57	Shivers, Shaun - 158	Williams, Jaylin - 8
WESTERN KY.	Shivers, Shaun - 15	Henderson, Josh - 65	Camper, Cam - 8	Camper, Cam - 93	Henderson, Josh - 97	Jones, Cam - 13
at Cincinnati	Shivers, Shaun - 19	Shivers, Shaun - 79	Camper, Cam - 10	Camper, Cam - 126	Camper, Cam - 126	Jones, Cam - 11
at Nebraska	Shivers, Shaun - 9	Lucas, Jaylin - 39	Simmons, Emery - 6	Simmons, Emery - 57	Henderson, Josh - 66	Jones, Cam - 11
MICHIGAN	Shivers, Shaun - 7	Lucas, Jaylin - 45	Simmons, Emery - 7	Simmons, Emery - 57	Lucas, Jaylin - 85	Jennings Jr., Bradley - 13
MARYLAND	Shivers, Shaun - 14	Shivers, Shaun - 32	Two Tied - 6	Simmons, Emery - 99	Simmons, Emery - 99	Casey, Aaron - 10
at Rutgers	Lucas, Jaylin - 6	Henderson, Josh - 31	Two Tied - 5	Camper, Cam - 43	Lucas, Jaylin - 190	Casey, Aaron - 11
PENN STATE	Tuttle, Jack - 10	Henderson, Josh - 44	Two Tied - 3	Coby, Andison - 35	Henderson, Josh - 53	Mullen, Tiawan - 8
at Ohio State						
at Michigan State						
PURDUE						

TURNOVERS BY GAME

INDIANA (17						
ТҮРЕ	QTR	PLAYER	PLAYS/ YDS	1st DOWNS	RESULT	
ILLINOIS (2)						
Interception	3	Smith of Bazelak	5/41	2	TD	
Fumble	4	Darkangelo by Camper	7/15	1	Punt	
IDAHO (2)						
Fumble	2	Kenion III by Henderson	6/11	1	Punt	
Interception	2	McCormick of Bazelak	5/18	1	End of Half	
WESTERN KI	ENTUCK	(Y (1)				
Fumble	2	Wagner by Bazelak	4/20	1	Punt	
	(-)					
AT CINCINNA Interception	1	Threats of Bazelak	4/		Field Goal	
Fumble	2	Perry by Bazelak	/		Touchdown	
Interception	4	Ward of Bazelak	1/(-1)	E	nd of Game	
AT NEBRASK	Δ (1)					
Interception	3	Reimer of Bazelak	1/		Interception	
MICHIGAN (1 Interception	2	Moore of Bazelak	8/34	2	Missed FG	
Intorcoption		WOOTE OF BUZZEIGK	0/04		Wildoca i d	
MARYLAND		0.77 (D. 1.1				
Interception	1	Still of Bazelak	4/29	1	Touchdown	
Interception	3	Banks of Bazelak	10/36	2	Field Goal	
Fumble	4	Gotay by Coby	7/62	2	Touchdown	
AT RUTGERS	(1)					
Interception	4	Braswell of Bazelak			Touchdown	
PENN STATE	(3)					
Interception	3	King of Sorsby	7/96	3	Touchdown	
Interception	3	Dennis-Sutton of Williams II	10/64	4	Touchdown	
	4	Hardy of Williams II	1/4		Touchdown	

OPPONENT (11)				
ГҮРЕ	QTR	PLAYER	PLAYS/ YDS	1st DOWN	S RESULT
LLINOIS (4)					
- umble	1	Jones by Ford	3/(-1)		Punt
umble	3	Pierre by DeVito	6/1	1	Punt
nterception	4	Sanguinetti by DeVito	5/37	1	Fumble
umble	4	Williams, J. by Hightower			End of Game
IDAHO ()					
WESTERN KI	FNTIICK	(V (2)			
nterception	3	Jackson of Reed	9/90	4	Touchdown
-umble	4	Jackson by Simon	4/2		Field Goal
AT CINCINN					
nterception	3	Mullen, Tiawan of Bryant	11/51	4	Touchdown
nterception AT NEBRASK			/		Touchdown
AT NEBRASK	(A (2)	Jackson of Purdy Fitzgerald of Thompson	·		
AT NEBRASK Fumble Interception	(A (2) 2 3	Jackson of Purdy Fitzgerald of Thompson	/		Touchdown
AT NEBRASK Fumble nterception	(A (2) 2 3	Jackson of Purdy	/		Touchdown Punt
AT NEBRASK Fumble Interception	(A (2) 2 3 1) 3	Jackson of Purdy Fitzgerald of Thompson	/ 3/	 	Touchdown Punt
AT NEBRASK Fumble Interception MICHIGAN (1 Interception	(A (2) 2 3 1) 3	Jackson of Purdy Fitzgerald of Thompson	/ 3/	 	Touchdown
AT NEBRASK Fumble Interception MICHIGAN (1 Interception	(A (2) 2 3 1) 3 ()	Jackson of Purdy Fitzgerald of Thompson	/ 3/	 	Touchdown Punt
AT NEBRASK Fumble Interception MICHIGAN (1 Interception MARYLAND	(A (2) 2 3 1) 3 ()	Jackson of Purdy Fitzgerald of Thompson	/ 3/	 	Touchdown Punt
AT NEBRASK Fumble Interception MICHIGAN (1 Interception MARYLAND	(A (2) 2 3 1) 3 ()	Jackson of Purdy Fitzgerald of Thompson	/ 3/	 	Touchdown Punt

TURNOVERS BY PLAYER

FUMBLES													
(#-Lost)	ILL	IDAHO	WKU	CIN	NEB	MICH	UMD	RUT	PSU	OSU	MSU	PUR	
Bazelak, Connor			1-1	1-1					DNP				
Camper, Cam	1-1				DNP				DNP				
Coby, Andison							1-1						
Henderson, Josh		1-1											
Lucas, Jaylin	DNP								1-0				
Matthews Jr., D.J.					DNP	DNP		1-0					
TEAM				1-0									

FORCED FUMBLES													
	ILL	IDAHO	WKU	CIN	NEB	MICH	UMD	RUT	PSU	OSU	MSU	PUR	
Bryant, Alfred	1												
Casey, Aaron							2						
Fitzgerald, Bryant					1								
Haynes, Jonathan		DNP	DNP			1							
Jones, Cam			1			DNP	DNP	DNP					
Moore, Louis					1								
Mullen, Tiawan	1												
Pierre, Noah	1		1										

FUMBLES RECOVERED													
	ILL	IDAHO	WKU	CIN	NEB	MICH	UMD	RUT	PSU	OSU	MSU	PUR	
Jackson, Myles			1		1								
Jones, Cam	1					DNP	DNP	DNP					
Pierre, Noah	1												
Williams, Jaylin	1					DNP	DNP						

INTERCEPTIONS													
(#-Yards)	ILL	IDAH0	WKU	CIN	NEB	MICH	UMD	RUT	PSU	OSU	MSU	PUR	
Fitzgerald, Bryant					1-0				DNP				
Jackson, Myles			1-10										
Matthews, Devon						1-0							
Mullen, Tiawan				1-0					1-0				
Sanguinetti, Josh	1-0							DNP					

LONG PLAY BREAKDOWN

BY **YARDAGE**

OFFENSE (34)

48PassMcCulley, Donaven from Bazelak, ConnorWestern Kent*47RushShivers, Shaunat Cincil*46RushShivers, ShaunI*44PassHenderson, Josh from Bazelak, ConnorMary*43PassBarner, AJ from Bazelak, ConnorI40PassSimmons, Emery from Bazelak, ConnorMary	inois
*47RushShivers, Shaunat Cincil*46RushShivers, ShaunI*44PassHenderson, Josh from Bazelak, ConnorMary*43PassBarner, AJ from Bazelak, ConnorI40PassSimmons, Emery from Bazelak, ConnorMary	
*46 Rush Shivers, Shaun I *44 Pass Henderson, Josh from Bazelak, Connor Mary *43 Pass Barner, AJ from Bazelak, Connor I 40 Pass Simmons, Emery from Bazelak, Connor Mary	tucky
*44 Pass Henderson, Josh from Bazelak, Connor Mary *43 Pass Barner, AJ from Bazelak, Connor I 40 Pass Simmons, Emery from Bazelak, Connor Mary	nnati
*43 Pass Barner, AJ from Bazelak, Connor I 40 Pass Simmons, Emery from Bazelak, Connor Mary	daho
40 Pass Simmons, Emery from Bazelak, Connor Mary	/land
	daho
	/land
40 Pass Camper, Cam from Bazelak, Connor III	inois
39 Rush Lucas, Jaylin Mich	nigan
39 Pass Camper, Cam from Bazelak, Connor III	inois
35 Pass Coby, Andison from Tuttle, Jack Penn S	State
35 Pass Swinton, Javon from Bazelak, Connor at Ru	tgers
34 Rush Lucas, Jaylin at Nebr	aska
33 Pass Camper, Cam from Bazelak, Connor Mich	nigan
32 Rush Shivers, Shaun Western Kent	tucky
32 Pass Henderson, Josh from Bazelak, Connor Western Kent	tucky
31 Rush Shivers, Shaun I	daho
30 Pass Simmons, Emery from Bazelak, Connor Western Kent	tucky
28 Pass Swinton, Javon from Bazelak, Connor at Nebr	aska
26 Pass Camper, Cam from Bazelak, Connor Western Kent	tucky
*26 Pass Matthews Jr., D.J. from Bazelak, Connor I	daho
25 Pass Lucas, Jaylin from Bazelak, Connor at Ru	tgers
25 Pass Simmons, Emery from Bazelak, Connor Mary	/land
24 Pass Shivers, Shaun from Bazelak, Connor at Ru	tgers
24 Pass Camper, Cam from Bazelak, Connor Mary	
24 Pass Camper, Cam from Bazelak, Connor Mary	/land
24 Pass Henderson, Josh from Bazelak, Connor at Nebr	aska
24 Pass Simmons, Emery from Bazelak, Connor III	inois
23 Rush Henderson, Josh Penn S	State
23 Pass Bazelak, Connor from McCulley, Donaven Mary	/land
	daho
21 Pass Coby, Andison from Bazelak, Connor at Nebr	aska
21 Rush Shivers, Shaun at Cincin	nnati
20 Pass Camper, Cam from Bazelak, Connor at Cincil	nnati

SPECIAL TEAMS (10)

Yards	Type	Player(s)	Opponent
*93	KR	Lucas, Jaylin	at Rutgers
48	FGR	Fitzgerald, Bryant	Western Kentucky
43	KR	Lucas, Jaylin	Maryland
38	KR	Lucas, Jaylin	Idaho
22	KR	Lucas, Jaylin	Penn State
21	KR	Lucas, Jaylin	at Nebraska
21	KR	Cooper Jr., Omar	Illinois
20	KR	Lucas, Jaylin	Michigan
20	KR	Lucas, Jaylin	Western Kentucky
20	KR	Cooper Jr., Omar	Western Kentucky

^{* -} touchdown scored on play

LONG PLAY BREAKDOWN

LONG PLAYS BY THE NUMBERS

BY YAR	DAGE		BY TYPE		
Yards	No.	TD	Туре	No.	TD
100+			Rushing	9	2
90-99	1	1	Passing	25	4
80-89			Punt returns		
70-79			Kick returns	9	1
60-69			Interceptions		
50-59	1	1	Fumble returns		
40-49	9	4	Other	1	
30-39	11		TOTAL	44	7
20-29	22	1			

20+ YARD PLAYS BY PLAYER

Player	No.	TD	Rush	Rec.	KR	PR	IR	FR
Lucas, Jaylin	10	1	2	1	7			
Camper, Cam	7			7				
Shivers, Shaun	7	2	6	1				
Simmons, Emery	4			4				
Henderson, Josh	4	1	1	3				
Coby, Andison	2			2				
Swinton, Javon	2			2				
Matthews Jr., D.J.	2	2		2				
Cooper Jr., Omar	2				2			
Barner, AJ	1	1		1				
McCulley, Donaver	1 1			1				
Bazelak, Connor	1			1				
Fitzgerald, Bryant	1							1
TOTAL	44	7	9	25	9			1

LONGEST PLAYS OF THE YEAR

Shivers, Shaun

	inina	
mus		

Rushing	Touchdown	
47*	Shivers, Shaun	at Cincinnati (9/24)

4/"

Passing52*Matthews Jr., D.J. from Bazelak, ConnorIllinois (9/2)

at Cincinnati (9/24)

Passing Touchdown

52* Matthews Jr., D.J. from Bazelak, Connor Illinois (9/2)

Punt Return

10 Matthews Jr., D.J. at Cincinnati (9/24)

Kick Return

93* Lucas, Jaylin at Rutgers (10/22)

Interception Return

--

Fumble Return

8 Pierre, Noah Illinois (9/2)

Field Goal Return

48 Fitzgerald, Bryant Western Kentucky (9/17)

Punt

61 Evans, James at Nebraska (10/1)

Field Goal

51 Campbell, Charles Western Kentucky (9/17)

INDIANA (44 PLAYS)

Play	#	Long	Play	Opponent
Passing Rushing KR FGR	25 9 9	52* 47* 93 48	Matthews Jr., D.J. from Bazelak, Con Shivers, Shaun Lucas, Jaylin Fitzgerald, Bryant	nor Illinois at Cincinnati at Rutgers Western Kentucky
Орр.	#	Long	Play	Туре
ILLINOIS	5	52*	Matthews Jr., D.J. from Bazelak, Coni	nor Pass
IDAH0	6	46*	Shivers, Shaun	Rush
WESTERN KY.	8	48	Two Plays Field	Goal Return & Pass
at Cincinnati	3	47*	Shivers, Shaun	Rush
at Nebraska	5	34	Lucas, Jaylin	Rush
MICHIGAN	3	51	Lucas, Jaylin	Rush
MARYLAND	7	44*	Henderson, Josh from Bazelak, Conno	r Pass
at Rutgers	4	93*	Lucas, Jaylin	KR
PENN STATE	3	35	Coby, Andison from Tuttle, Jack	Pass
at Ohio State at Michigan Sta PURDUE	ate			

OPPONENTS (55 PLAYS)

OIT OILLIETO (O	0 1 111	101		
Play	#	Long	Play	Opponent
Passing	29	75*	Scott, Tyler from Bryant, Ben	at Cincinnati
Rushing	12	59	Robichaux, Kye	Western Kentucky
INT	3	28	Threats, Bryon	at Cincinnati
KR	8	54	Smith Jr., Octavian	Maryland
PR	3	35	Henning, A.J.	Michigan
Орр.	#	Long	Play	Туре
ILLINOIS	6	32	Brown, Chase	Rush
IDAH0	4	71*	Graves, Michael from McCoy, Gevani	Pass
WESTERN KY.	10	59	Robichaux,Kye	Rush
at Cincinnati	8	75*	Scott, Tyler from Bryant, Ben	Pass
at Nebraska	5	71*	Palmer, Trey from Thompson, Casey	Pass
MICHIGAN	6	50	Corum, Blake	Rush
MARYLAND	6	54	Smith Jr., Octavian	Kick Return
at Rutgers	4	42	Cruickshank, Aron	Rush
PENN STATE	6	45	Allen, Kaytron from Clifford, Sean	Pass
at Ohio State				
at Michigan Sta	ate			
PURDUE				

^{* -} touchdown scored on play

CAREER OFFENSIVE LONG PLAYS (20+ YARDS)

#0 EMERY SIMMONS • WR

Receiving

- 40-yard pass from Bazelak; Maryland
- 30-yard pass from Bazelak; Western Kentucky, 2022
- 25-yard pass from Bazelak; Maryland
- 24-yard pass from Bazelak; Illinois, 2022

YEAR	RUSH	REC	PASS	TOTAL	
2022		4 ()		4 ()	
IU		4 ()		4 ()	

#1 DONAVEN McCULLEY - QB

Receiving

- 48-yard pass from Bazelak; Western Kentucky, 2022

Passing

- 52-yard pass to Fryfogle; at Maryland, 2021
- 46-yard pass to Fryfogle; Rutgers, 2021
- 41-yard pass to Marshall; at Maryland, 2021
- 31-yard pass to Hendershot; at Maryland, 2021
- 31-yard pass to Hendershot; at Maryland, 2021
- 30-yard pass to Fryfogle; Ohio State, 2021
- 23-yard pass to Bazelak; Maryland, 2022
- 20-yard pass to Hendershot; at Michigan, 2021

Rushing

- 24-yard rush; at Michigan, 2021

YEAR	RUSH	REC	PASS	TOTAL
2021	1 ()		7 ()	8 ()
2022		1 ()	1 ()	2 ()
Career	1 ()	1 ()	8 ()	10 ()

#2 SHAUN SHIVERS - RB

Rushing

- 47-yard rush; at Cincinnati
- 46-yard rush; Idaho, 2022
- 32-yard rush; Western Kentucky
- 31-yard rush; Idaho, 2022
- 23-yard rush; Idaho, 2022
- 21-yard rush; at Cincinnati

- 24-yard pass from Bazelak; at Rutgers, 2022

YEAR	RUSH	REC	PASS	TOTAL	
2022	6 (2)	1 ()		7 (2)	
Career	6 (2)	1 ()		7 (2)	

#6 CAM CAMPER • WR

Receiving

- 40-yard pass from Bazelak; Illinois, 2022
- 39-yard pass from Bazelak; Illinois, 2022
- 33-yard pass from Bazelak; Michigan, 2022
- 26-yard pass from Bazelak; Western Kentucky, 2022
- 24-yard pass from Bazelak; Maryland
- 24--yard pass from Bazelak; Maryland
- 20-yard pass from Bazelak; at Cincinnati, 2022

YEAR	RUSH	REC	PASS	TOTAL	
2022		7 ()		7 ()	
Career		7 ()		7 ()	

#7 D.J. MATTHEWS JR. • WR

Receiving

- 52-yard pass from Bazelak; Illinois, 2022

- 44-yard pass from Penix Jr.; Cincinnati, 2021
- 29-yard pass from Penix Jr.; Cincinnati, 2021
- 28-vard pass from Penix Jr.: Cincinnati, 2021
- 26-yard pass from Bazelak; Idaho, 2022

YEAR	RUSH	REC	PASS	TOTAL	
2021		3 ()		3 ()	
2022		2 (2)		2 (2)	
IU		5 (2)		5 (2)	

#9 CONNOR BAZELAK - QB

Receiving

- 23-yard pass from McCulley; Maryland, 2022

- 52-yard pass to Matthews Jr.; Illinois, 2022

- 48-yard pass to McCulley; Western Kentucky, 2022
- 44-yard pass to Henderson; Maryland, 2022
- 43-yard pass to Barner; Idaho, 2022
- 40-vard pass to Simmons: Maryland, 2022
- 40-yard pass to Camper; Illinois, 2022
- 38-yard pass to Camper; Illinois, 2022
- 35-yard pass to Swinton; at Rutgers, 2022
- 33-yard pass to Camper; Michigan, 2022
- 32-yard pass to Henderson; Western Kentucky, 2022
- 30-yard pass to Simmons; Western Kentucky, 2022
- 28-yard pass to Swinton; at Nebraska, 2022
- 26-yard pass to Camper; Western Kentucky, 2022

- 26-yard pass to Matthews Jr.; Idaho, 2022

- 25-yard pass to Lucas, Jaylin; at Rutgers, 2022
- 25-yard pass to Simmons; Maryland, 2022
- 24-yard pass to Shivers; at Rutgers, 2022
- 24-yard pass to Camper, Maryland, 2022
- 24-yard pass to Camper, Maryland, 2022
- 24-vard pass to Henderson; at Nebraska, 2022
- 24-yard pass to Simmons; Illinois, 2022
- 21-yard pass to Coby, at Nebraska, 2022
- 20-yard pass to Camper, at Cincinnati, 2022

YEAR	RUSH	REC	PASS	TOTAL
2022		1 ()	23 (4)	24 (4)
IU		1 ()	23 (4)	24 (4)

#10 ANDISON COBY • WR

Receiving

- 35-yard pass from Tuttle; Penn State, 2022

YEAR	RUSH	REC	PASS	TOTAL
2022		1 ()		1 ()
IU		1 ()		1 ()

#12 JAYLIN LUCAS • RB

Rushina

- 39-yard rush; Michigan, 2022
- 34-yard rush; at Nebraska, 2022

Receiving

- 25-yard pass from Bazelak; at Rutgers, 2022

YEAR	RUSH	REC	PASS	TOTAL	
2022	2 ()	1 ()		3 ()	
IU	2 ()	1 ()		3 ()	

#14 JACK TUTTLE - QB

Passina

- 76-yard pass to Barner; Idaho, 2021

- 35-yard pass to Coby; Penn State, 2022
- 35-yard pass to Fryfogle; at Wisconsin, 2020
- 27-yard pass to Fryfogle; at Penn State, 2021 - 24-yard pass to Hendershot; at Penn State, 2021
- 22-vard pass to Hendershot: Michigan State, 2021
- 22-yard pass to Hendershot; Maryland, 2020
- 20-yard pass to Fryfogle; Ole Miss, 2020
- 20-yard pass to Scott III; vs. Ole Miss, 2020 - 20-yard pass to Marshall; vs. Ole Miss, 2020

YEAR	RUSH	REC	PASS	TOTAL
2019				
2020			5 ()	5 ()
2021			4 (1)	4 (1)
2022			1 ()	1 ()
Career			10 (1)	10 (1)

#16 GRANT GREMEL- QB

Passing

29-yard pass to Holt-Bennett; Minnesota, 2021

24-yard pass to Barner; Minnesota, 2021

YEAR	RUSH	REC	PASS	TOTAL
2021			2 (1)	2 (1)
2022				
Career			2 (1)	2 (1)

#18 JAVON SWINTON • WR

Receiving

- 35-yard pass from Bazelak; at Rutgers, 2022
- 28-yard pass from Bazelak; at Nebraska, 2022

YEAR	RUSH	REC	PASS	TOTAL	
2020					
2021					
2022		2 ()		2 ()	
Caroar	_	2/1	_	2/1	

#19 MALACHI HOLT-BENNETT • WR

Receiving

- 29-yard pass from Gremel; Minnesota, 2021

YEAR	RUSH	REC	PASS	TOTAL	
2021		1 (1)		1 (1)	
2022					
Career	-	1 (1)	_	1 (1)	

#26 JOSH HENDERSON • RB

Rushing

- 23-yard rush; Penn State, 2022

- 44-yard pass from Bazelak; Maryland, 2022
- 32-yard pass from Bazelak; Western Kentucky, 2022
- 24-yard pass from Bazelak; at Nebraska, 2022

YEAR	RUSH	REC	PASS	TOTAL	
2022	1 ()	3 (1)		4(1)	
Caroor	1 /)	2 /1)	_	4 (1)	

#31 BRYANT FITZGERALD • DB Rushing

- 25-yard rush; at Maryland, 2021

YEAR	RUSH	REC	PASS	TOTAL	
2018					
2019					
2020					
2021	1 ()			1 ()	
2022					
Career	1 ()			1 ()	

#88 AJ BARNER • TE

Receiving

- 76-yard pass from Tuttle; Idaho, 2021
- 43-yard pass from Bazelak; Idaho, 2022
- 24-yard pass from Gremel; Minnesota, 2021

YEAR	RUSH	REC	PASS	TOTAL	
2021		2 (1)		2 (1)	
2022		1(1)		1 (1)	
Career	-	3 (2)	-	2 (2)	

SEASON SUPERLATIVES

INDIANA INDIVIDUAL		
Rushes	20	Shivers, Shaun; Idaho (9/10)
Yards Rushing	155	Shivers, Shaun; Idaho (9/10)
TD Rushes	1 (10x)	Last: Lucas, Jaylin; Penn State (11/5)
Long Rush	47	Shivers, Shaun; at Cincinnati (9/24)
Pass Attempts	66	Bazelak, Connor; at Cincinnati (9/24)
Pass Completions	33	Bazelak, Connor; Western Kentucky (9/17)
Yards Passing	364	Bazelak, Connor; Western Kentucky (9/17)
TD Passes	3	Bazelak, Connor; Maryland (10/15)
Long Pass	52	Bazelak, Connor; Illinois (9/2)
Receptions	11	Camper, Cam; Illinois (9/2)
Yards Receiving	156	Camper, Cam; Illinois (9/2)
TD Receptions	1 (13x)	Last: Barner, AJ; Penn State (11/5)
Long Reception	52	Matthews Jr., D.J.; Illinois (9/2)
Field Goals	4	Campbell, Charles; Western Kentucky (9/17)
Long Field Goal	51	Campbell, Charles; Western Kentucky (9/17)
Punts	10	Evans, James; at Nebraska (10/1)
Punting Avg	52.0	Evans, James; Idaho (9/10)
Long Punt	69	Evans, James; Penn State (11/5)
Punts Inside 20	5	Evans, James; Penn State (11/5)
Long Punt Return	12	Delp, Connor; Penn State (11/5)
Long Kickoff Return	93	Lucas, Jaylin; at Rutgers (10/22)
Tackles	13 (2x)	Last: Jennings Jr., Bradley; Michigan (10/8)
Sacks	2.0 (2x)	Last: Pierre, Noah; at Nebraska (10/1)
Tackles For Loss	3.0	Casey, Aaron; Western Kentucky (9/17)
Interceptions	1 (6x)	Last: Mullen, Tiawan; Penn State (11/5)

OPPONENT INDIVIDUAL		
Rushes	36	Brown, Chase; Illinois (9/2)
Yards Rushing	199	Brown, Chase; Illinois (9/2)
TD Rushes	3	Allen, Kaytron; Penn State (11/5)
Long Rush	59	Robichaux, Kye; Western Kentucky (9/17)
Pass Attempts	43	Reed, Austin; Western Kentucky (9/17)
Pass Completions	33	Reed, Austin; Western Kentucky (9/17)
Yards Passing	354	Bryant, Ben; at Cincinnati (9/24)
TD Passes	4	Bryant, Ben; at Cincinnati (9/24)
Long Pass	75	Bryant, Ben; at Cincinnati (9/24)
Receptions	11	Bell, Ronnie; Michigan (10/8)
Yards Receiving	185	Scott, Tyler; at Cincinnati (9/24)
TD Receptions	3	Scott, Tyler; at Cincinnati (9/24)
Long Reception	75	Scott, Tyler; at Cincinnati (9/24)
Field Goals	3	Narveson, Brayden; Western Kentucky (9/17)
Long Field Goal	49	McAtamney, Jude; at Rutgers (10/22)
Punts	8 (3x)	Last: Korsak, Adam; at Rutgers (10/22)
Punting Avg	48.3	Robbins, Brad; Michigan (10/8)
Long Punt	60	Ellard, Tom; Western Kentucky (9/17)
Punts Inside 20	4	Korsak, Adam; at Rutgers (10/22)
Long Punt Return	35	Herring, A.J.; Michigan (10/8)
Long Kickoff Return	54	Smith Jr., Octavian; Maryland (10/15)
Tackles	15	Pace Jr., Ivan; at Cincinnati (9/24)
Sacks	2.5	Pace Jr., Ivan; at Cincinnati (9/24)
Tackles For Loss	4.5	Pace, Jr., Ivan; at Cincinnati (9/24)
Interceptions	1 (12x)	Last: Three Times; Penn State (11/5)

Rushes 36, Idaho (9/10) 19, Yards Rushing 239, Idaho (9/10) 19, Yards Per Rush 6.6, Idaho (9/10) 0.8 TD Rushes 3, Idaho (9/10) 0, N	
Yards Rushing 239, Idaho (9/10) 19, Yards Per Rush 6.6, Idaho (9/10) 0.8 TD Rushes 3, Idaho (9/10) 0, N	ws
Yards Per Rush 6.6, Idaho (9/10) 0.8 TD Rushes 3, Idaho (9/10) 0, N	, at Rutgers (10/22)
TD Rushes 3, Idaho (9/10) 0, N	, Michigan (10/8)
	3, Michigan (10/8)
	Michigan (10/8)
Pass Attempts 66, at Cincinnati (9/24) 29	(2x), Last: Penn State (11/5)
Pass Completions 33, Western Kentucky (9/17) 16	(2x), Last: Penn State (11/5)
Yards Passing 364, Western Kentucky (9/17) 137	1, Penn State (11/5)
Yards Per Attempt 7.3, Maryland (10/15) 4.1	, Michigan (10/8)
TD Passes 3, Maryland (10/15) 0, a	at Rutgers (10/22)
Total Plays 104, at Cincinnati (9/24) 61,	, at Rutgers (10/22)
Total Offense 484, Western Kentucky (9/17) 196	6, Penn State (11/5)
Yards Per Play 6.7, Idaho (9/10) 3.0), Michigan (10/8)
Points 35, Idaho (9/10) 10,	, Michigan (10/8)
Sacks By 4, at Nebraska (10/1) 0 (2	2x), Last: at Rutgers (10/22)
First Downs 28, Western Kentucky (9/17) 11,	, Penn State (11/5)
Penalties 11, at Nebraska (10/1) 3 (3	3x), Last: Maryland (10/15)
Penalty Yards 92, at Nebraska (10/1) 14,	, Maryland (10/15)
Turnovers 3 (3x), Last: Penn State (11/5) 1 (4	4x), Last: at Rutgers (10/22)
Interceptions By 1 (6x), Last: Penn State (11/5) 0 (4	4x), Last: at Rutgers (10/22)
Punts 11, at Nebraska (10/1) 2, I	Idaho (9/10)
Punting Average 52.0, Idaho (9/10) 39.	.7, Illinois (9/2)
Long Punt 69, Penn State (11/5)	
Punts Inside 20 5, Penn State (11/5) 0, I	Maryland (10/15)
Long Punt Return 12, Penn State (11/5)	

OPPONENT TEAM		
	Highs	Lows
Rushes	54, Illinois (9/2)	30, at Cincinnati (9/24)
Yards Rushing	216, Illinois (9/2)	40, at Cincinnati (9/24)
Yards Per Rush	4.3, Maryland (10/15)	1.3, at Cincinnati (9/24)
TD Rushes	4, Penn State (11/5)	0 (2x), Idaho (9/10)
Pass Attempts	55, Western Kentucky (9/17)	23, Idaho (9/10)
Pass Completions	33, Western Kentucky (9/17)	12, at Rutgers (10/22)
Yards Passing	364, Western Kentucky (9/17)	113, at Rutgers (10/22)
Yards Per Attempt	10.0, at Nebraska (10/1)	6.4 (2x), Last: Maryland (10/15)
TD Passes	4, at Cincinnati (9/24)	1, at Rutgers (10/22)
Total Plays	90, Illinois (9/2)	67, Idaho (9/10)
Total Offense	545, Western Kentucky (9/17)	305, at Rutgers (10/22)
Yards Per Play	6.7, Western Kentucky (9/17)	4.0, Idaho (9/10)
Points	45 (2x), Last: Penn State (11/5)	20, Illinois (9/2)
Sacks By	7, Michigan (10/8)	0, Idaho (9/10)
First Downs	31, Illinois (9/2)	14, Idaho (9/10)
Penalties	12, at Nebraska (10/1)	5, Penn State (11/5)
Penalty Yards	111, Western Kentucky (9/17)	33, Penn State (11/5)
Turnovers	4, Illinois (9/2)	0 (3x), Last: at Rutgers (10/22)
Interceptions By	3, Penn State (11/5)	0, Western Kentucky (9/17)
Punts	8 (3x), Last: at Rutgers (10/22)	4, Illinois (9/2)
Punting Avg	48.3, Michigan (10/8)	28.5, Illinois (9/2)
Long Punt	66, at Rutgers (10/22)	
Punts Inside 20	4, at Rutgers (10/22)	0, Idaho (9/10)
Long Punt Return	35, Michigan (10/8)	

STARTERS

OFFENSE

OPPONENT	LT	LG	С	RG	RT	QB	RB	WR	WR	WR	TE
ILLINOIS	Haggard	Katic	Carpenter	Weaver	Bedford	Bazelak	Shivers	Swinton	Matthews Jr.	Camper	Barner
IDAH0	Haggard	Katic	Carpenter	Weaver	Hanna	Bazelak	Shivers	Coby	Matthews Jr.	Camper	Barner
WESTERN KY.	Haggard	Katic	Murphy	Weaver	Hanna	Bazelak	Shivers	Coby	Matthews Jr.	Camper	Barner
at Cincinnati	Haggard	Katic	Murphy	Weaver	Hanna	Bazelak	Shivers	Coby	Matthews Jr.	Camper	Barner
at Nebraska	Haggard	Carpenter	Katic	Weaver	Hanna	Bazelak	Shivers	Coby	Holt-Bennett	Simmons	Barner
MICHIGAN	Haggard	Carpenter	Katic	Weaver	Hanna	Bazelak	Shivers	Coby	Simmons	Camper	Steinfeldt
MARYLAND	Haggard	Carpenter	Katic	Weaver	Hanna	Bazelak	Shivers	Coby	Simmons	Camper	Steinfeldt
at Rutgers	Haggard	Carpenter	Katic	Benson	Sales Jr.	Bazelak	Shivers	Coby	Simmons	Camper	Barner
PENN STATE	Haggard	Katic	Carpenter	Benson	Sales Jr.	Tuttle	Shivers	Coby	Matthews Jr.	Simmons	Barner
at Ohio State											
at Michigan State											
PURDUE											

DEFENSE

% - Started three Linebackers | ^ - Started two BULLs

OPPONENT	DE	DT	DT	BULL	LB	LB	СВ	S	Husky	S	СВ
ILLINOIS	Jackson	Elliott	Nofoagatoto'a	Bryant	Jones, C.	Casey, A.	Mullen	Matthews, De.	Pierre	Fitzgerald	Williams, J.
IDAH0	Robbins	Elliott	Nofoagatoto'a	Bryant	Jones, C.	Casey, A.	Mullen	Matthews, De.	McCullough^	Fitzgerald	Williams, J.
WESTERN KY.	Robbins	Elliott	Nofoagatoto'a	Bryant	Jones, C.	Casey, A.	Mullen	Matthews, De.	Pierre	Fitzgerald	Williams, J.
at Cincinnati	Robbins	Elliott	Nofoagatoto'a	Bryant	Jones, C.	Casey, A.	Mullen	Matthews, De.	Hohlt %	Fitzgerald	Williams, J.
at Nebraska	Head Jr.	Elliott	Nofoagatoto'a	Bryant	Jones, C.	Casey, A.	Mullen	Matthews, De.	Pierre	Fitzgerald	Williams, J.
MICHIGAN	Head Jr.	Elliott	Nofoagatoto'a	Bryant	Jennings Jr.	Casey, A.	Mullen	Matthews, De.	Pierre	Fitzgerald	Keys
MARYLAND	Head Jr.	Elliott	Nofoagatoto'a	Bryant	Jennings, Jr.	Casey, A.	Mullen	Matthews, De.	McCullough^	Fitzgerald	Keys
at Rutgers	Head Jr.	Elliott	Nofoagatoto'a	Bryant	Jennings, Jr.	Casey, A.	Mullen	Matthews, De.	McCullough^	Fitzgerald	Williams, J.
PENN STATE	Head Jr.	Elliott	Nofoagatoto'a	Bryant	Jennings, Jr.	Casey, A.	Mullen	Matthews, De.	McCullough^	Haynes	Williams, J.
at Ohio State											
at Michigan State											
PURDUE											

Seal Language Se	PARTICIPATIO	ON CHART												
THE ALC 177 30 30 30 30 30 30 30 30 30 30 30 30 30				IDAUG	14///11	OLBI	NED	MIOU		DUT	POU	0011		DUD
THE REPORT OF THE PROPERTY OF	Rarner Δ.I											USU	MSU	PUR
The Control of 1	Barnes, Ryan													
THE CASE OF THE PROPERTY OF TH	Bazelak, Connor								ST					
The section of the content of the co	Bedford, Matthew													
The property of the property o														
March Marc	Bonds, Bryson													
Property 1979 197	Bryant, Alfred		ST	ST	ST		ST	ST	ST	ST	ST			
pages 20th 377 ST	Campbell, Charles													
1806 1807	Camper, Cam													
196, March 196, March 196, March 197, March 197														
The property of the property o	Casey, Jared													
L. Agents of P P P P P P P P P P P P P P P P P P	Coby, Andison	9/8					ST	ST	ST	ST	ST			
Section 1	Cooper Jr., Omar													
No. Control														
19														
Mill Communication Series	Delp, Connor					Р	Р	Р	Р	Р				
New Content	Dunnam, Phillip													
Yes March	Iliott, Demarcus													
Selection 1/2														
March Marc	iacable, Vinny													
Section Sect	inley, Patrick													
Second St. P	itzgerald, Bryant	8/8												
All Control	reeman, Chris													
goods, Luke 99 ST														
max Patents 986 P ST ST ST ST ST ST P P P P P P P P P P	Haggard, Luke													
yees, Coardana 771	Hanna, Parker		Р											
and in Junes 1975 P P P ST	Harris, Christian	7/-		Р	Р	Р	Р	Р				_	_	
Treatment (Sub) 19. P P P P F P P P P P P P P P P P P P P	Haynes, Jonathan													
Init Month 191 P P P ST P P P P P P P P P														
No Company 1/2 P P P P P P P P P	Hohlt, Matt													
Valent Details Sr P P P P P P P P P	Hole, Connor			Р										
Action, Myfeld 9/1 ST P P P P P P P P P P P P P P P P P P	Holt-Bennett, Malachi									-				
mes, Nock														
mings Jr. Boulley 94 P P P P P P P P P P P P P P P P P P														
Per Company Per	Jennings Jr., Bradley													
nes, Isalainh	Jones, Cam		ST	ST	ST	ST	ST							
Inc. Make	Jones, Cooper													
We be compared by a compared														
Inject Particle P														
Zeas July P	Knight, Cameron			P										
28x Jaylin 8 P P P P P P P P P P P P P P P P P	Lanier, Brylan													
white														
stribers, Devon 9/9 ST ST ST ST ST ST ST ST ST S														
Colley Danaver 9/- P P P P P P P P P	Matthews, Devon						ST	ST		ST	ST			
Collogs Dealer	Matthews Jr., D.J.													
unded III James 2/- P	McCulley, Donaven													
DOTE LOUIS 9/- P P P P P P P P P														
Jilen, Tiawan 9/9 ST ST ST ST ST ST ST S	Moore, Louis													
floagatoria, Sio 9/9 ST ST ST ST ST ST ST S	Mullen, Tiawan	9/9	ST	ST	ST	ST	ST	ST	ST	ST				
rry, Kammyn 1/	Murphy, Caleb													
rine, Moah 9/4 ST P ST P ST P ST P P P P P P P P P P P														
intero, Alejandro 1/ P	Pierre, Noah													
y, McCall 5/- P P P P P P P D D D D D D D D D P <	Quintero, Alejandro													
les Jr., Joshua 8/2 P P P P P P P P P P P P P P P P P P	lay, McCall													
nguinetti, Josh 8/- P P P P P P P P P P P P P P P P P P P	Robbins, Beau													
arpe, Jamari 3/- P P P P														
Inversect Section Se	Sharpe, Jamari													
eed Jr., Venson 1/ P rsby, Brendan 1/ P rsby, Brendan 1/ P rsby, Brendan 1/ P rsby, Brendan 1/ P P P P P P P P P P P P P P P P	Shivers, Shaun	9/9	ST	ST	ST	ST	ST	ST	ST	ST	ST			
rsby, Brendan 1/	Simmons, Emery													
egal, Charlie 7/ P P P P P P P P P P P P P P P P	Sneed Jr., Venson													
P P P P P P P P P P P P P P P P P P P														
ewart, Race 1/ P inton, Javon 8/1 ST P P P P P P P P inis, Ricky 1/ P P P P P P inis, Ricky 1/ P P P P P P P inis, Alicky 1/ P P P P P P P P P P P P inis, Will 9/- P P P P P P P P P P P P P P P init Note of the state of the s	Steinfeldt, Aaron													
## P P P P P P P P P P P P P P P P P P	Stewart, Race													
vis, JH 9/- P	Swinton, Javon													
mer, Kaiden 1/ P P P P P P P P P P P	amis, Ricky													
rvy, Andrew 4/ P P P P P P P P P P P P P														
ttle, Jack 1/1 ST strey-Neely, Lem 9/- P P P P P P P P P P P P P P P P P P P	urvy, Andrew													
atley-Neely, Lem 9/- P P P P P P P P P P P P P P P P P P P	uttle, Jack	1/1												
eaver, Tim 7/7 ST	Valker, Trey													
Illiams II, Dexter 1/ P Illiams, Jaylin 7/7 ST ST ST ST ST ST ST racher, Sean 9/- P P P P P P P P P P ccheo, Liam 1/ P														
illiams, Jaylin 7/7 ST ST ST ST ST ST ST ST racher, Sean 9/- P P P P P P P P P P P P P P P P P P P														
racher, Sean 9/- P P P P P P P P P P P P Cheo, Liam 1/ P 58 71 62 61 58 59 60 55 68	Villiams, Jaylin													
58 71 62 61 58 59 60 55 68	Vracher, Sean	9/-	Р	Р	Р	Р	Р	Р		Р	Р			
58 71 62 61 58 59 60 55 68 KEY: ST - Starter P - Participated	accheo, Liam	1/-									Р			
KEY: ST - Starter P - Participated			58	71	62	61	58	59	60	55	68			
												KEY	': ST - Starter	P - Participated

CAREER PARTICIPATION									
Games/Starts	'18	'19	'20	'21	'22	Career			
Baker, David			1/-			1/0			
Barner, AJ			8/-	12/1	7/7	27/8			
Barnes, Ryan		5/-	2/-		9/-	16/-			
Bazelak, Connor ^ Bedford, Matthew		3/1	10/8	11/11	8/8 1/1	32/28			
Benson, Kahlil		9/8	7/7	12/12	9/2	29/28 9/2			
Bomba, James					6/-	6/-			
Bonds, Bryson			8/-	3/-	9/-	20/-			
Bradberry, Chris									
Bryant, Alfred	10/-	13/3	5/3	12/12	9/9	49/27			
Campbell, Charles		2/-	8/8	12/12	9/9	31/29			
Camper, Cam					7/7	7/7			
Cannon, Aden									
Carpenter, Zach			5/2	5/3	7/7	17/12			
Casey, Aaron		13/-	8/-	12/1	9/9	42/10			
Casey, Jared ^		3/-	11/-	13/-	6/-	33/-			
Coby, Andison ^				5/-	9/8	14/8			
Cooper Jr., Omar		2/	10/		4/-	4/-			
Cox, LeDarrius ^		3/-	10/-		9/-	22/-			
Daugstrup, Sam Davis, Dalton					1/-	1/-			
Delp, Connor					7/-	7/-			
Dunnam, Phillip					9/-	9/-			
Elliott, Demarcus		13/12	7/6	12/12	9/9	41/39			
Evans, James				12/12	9/9	21/21			
Evans, Mitchell					1/-	1/-			
iacable, Vinny					1/-	1/-			
inley, Patrick					3/-	3/-			
itzgerald, Bryant	12/4	13/5	8/8	12/6	8/8	53/31			
oley, Brody									
reeman, Chris			1/-	3/-	9/-	13/-			
Greer, Jack									
remel, Grant				5/1		5/1			
Grier, Jordan				6/-	9/-	15/-			
Grieser, Nicholas Haggard, Luke			 G/A	1/- 11/11	3/-	4/-			
lanna, Parker ^	11/11	9/9	6/4 5/5	9/7	9/9 9/6	26/24 43/38			
larris, Christian		3/-	5/-	11/-	7/-	26/-			
Haynes, Jonathan ^		11/10	10/7	4/-	7/1	32/18			
Head Jr., James	11/-	13/13	8/7	7/-	7/5	46/25			
Henderson, Josh ^		8/-	12/-	3/-	9/-	32/-			
Hohlt, Matt				2/-	9/1	11/1			
Hole, Connor					1/-	1/-			
Holloman, David				4/-		4/-			
Holt-Bennett, Malachi				8/-	8/1	16/1			
Holtz, Randy			3/-	11/-		14/-			
Howland, Trent				3/-	6/-	9/-			
lackson, Myles ^			1/-	7/-	9/1	17/1			
ames, Nick			11/11		4/-	4/-			
ennings Jr., Bradley ^	4/-		11/11	8/-	9/4	44/15			
ochem, Eli	11/	12/-	0 /7	11/11	 5/5	 47 /22			
lones, Cam Iones, Cooper	11/-		8/7	11/11	5/5 6/-	47/23 6/-			
ones, Isaiah					1/-	1/-			
ontz, Will				1/-		1/-			
ameristy, Julian									
atic, Mike			6/4	9/9	9/9	24/22			
eys, Christopher			3/-	2/-	8/2	13/2			
night, Cameron				1/-	1/-	2/-			
anier, Brylan					8/-	8/-			
ozano, Reece									
ucas, Jaylin					8/-	8/-			
ucas Jr., Patrick ^		4/-	7/-		9/-	20/-			
ynch, Bray					2/-	2/-			
Matthews, Devon	10/-	13/6	8/8	9/9	9/9	49/32			
Matthews Jr., D.J. ^	12/6	12/10		4/4	7/5	46/25			
McCulley, Donaven McCullough, Dasan				7/4	9/-	16/4			
					9/4	9/4			

Games/Starts	'18	'19	'20	'21	'22	Career	
McMahon, Declan							
Miller, Ryan							
Monds III, James					2/-	2/-	
Monette, J'mari							
Moore, DJ							
Moore, Louis					9/-	9/-	
Mullen, Tiawan		13/8	8/8	7/4	9/9	37/29	
Mullen, Trevell							
Murphy, Caleb				11/-	9/2	20/2	
Nofoagatoto'a, Sio		10/-	8/2	12/-	9/9	39/11	
Pearce, Drew							
Perry, Kamryn					1/-	1/-	—
Pierre, Noah	1/-	10/-	8/-	12/6	9/4	40/10	
Quintero, Alejandro					1/-	1/-	
				 E /			
Ray, McCall		2/		5/-	5/-	10/-	
Robbins, Beau		2/-		12/-	7/3	21/3	
Robinson, Kurtis							
Sales Jr., Joshua				1/-	8/2	9/2	
Sanguinetti, Josh		2/-	6/-	8/2	8/-	24/2	
Schott, Jackson							
Schulz, Peter							
Sharpe, Jamari					3/-	3/-	
Shivers, Shaun ^	13/1	12/3	8/6	10/-	9/9	52/19	
Simmons, Brady							
Simmons, Emery ^		11/-	11/8	8/6	9/5	39/19	
Smith, Carter							
Smith, Jaquez							
Sneed Jr., Venson					1/-	1/-	
Sorsby, Brendan					1/-	1/-	
Spegal, Charlie				4/-	7/-	11/-	
Steinfeldt, Aaron				1/-	9/2	10/2	
Stewart, Race					1/-	1/-	
Swinton, Javon			8/1	11/1	8/1	27/3	
Tallen, Sam							
Tamis, Ricky					1/-	1/-	
Tevis, JH ^		4/-	4/3	12/12	9/-	29/15	
Thomas Jr., Richard							
Trueblood, Xavier							
Turner, Kaiden					1/-	1/-	
Turvy, Andrew					4/-	4/-	
Tuttle, Jack		5/-	3/2	6/2	1/1	15/5	—
Utzinger, Jeff							
Walker, Trey				2/-	4/-	6/-	
Watley-Neely, Lem							
			2/-	10/1	9/-	11/-	
Weaver, Tim			5/-	12/1	8/8	25/9	
Wellmann, Jake							
Wethington, Brett							
Wiginton, Luke							
Williams II, Dexter					1/-	1/-	
Williams, Jaylin	12/-	13/7	8/5	11/9	7/7	51/28	
Williams, Max							
Wracher, Sean		13/13	8/8	12/12	9/9	42/42	
Zaccheo, Liam					1/1	1/1	

^{* -} Includes games from 2018 | $^{\wedge}$ includes prior school

2022 RESULTS & STATISTICS

Date	IU Rank	Opponent (Rank)	Score	Attendance	B1G	Overall
Sept. 02		ILLINOIS	W, 23-20	44,357	1-0	1-0
Sept. 10		IDAHO	W, 35-22	46,785		2-0
Sept. 17		WESTERN KENTUCKY	W, 33-30 (OT)	48,925		3-0
Sept. 24		at Cincinnati (RV/RV)	L, 24-45	38,464		3-1
Oct. 1		at Nebraska	L, 21-35	86,804	1-1	3-2
Oct. 8		MICHIGAN (4/4)	L, 10-31	50,805	1-2	3-3
Oct. 15		MARYLAND (RV/RV)	L, 33-38	41,154	1-3	3-4
Oct. 22		at Rutgers	L, 17-24	43,255	1-4	3-5
Nov. 5		PENN STATE (16/16/15)	L. 14-45	45.412	1-5	3-6
Nov. 12		at Ohio State (2/2/2)	,			
Nov. 19		at Michigan State				
Nov. 26		PURDUE				

^{* -} Big Ten game; Rankings - AP/Coaches/CFP.

TEAM STATISTICS	Indiana	Opponent
SCORING	210	290
Points Per Game	23.3	32.2
Points Off Turnovers	23	65
FIRST DOWNS	182	205
Rushing	51	79
Passing	103	106
Penalty	28	20
RUSHING YARDAGE	708	1,435
Yards Gained Rushing	1,041	1,680
Yards Lost Rushing	333	245
Rushing Attempts	268	394
Average Per Rush	2.6	3.6
Average Per Game	78.7	159.4
TDs Rushing	10	13
PASSING YARDAGE	2.253	2.380
Comp-Att-Int	225-409-12	198-308-6
Average Per Pass	5.5	7.7
Average Per Catch	10.0	12.0
Average Per Game	250.3	264.4
TDs Passing	13	204.4
TOTAL OFFENSE	2,961	3,815
Total Plays	677	702
Average Per Play	4.4	5.4
Average Per Game	329.0	423.9
KICK RETURNS: #-YARDS	16-386	13-295
PUNT RETURNS: #-YARDS	9-38	20-223
INT RETURNS: #-YARDS	6-10	12-74
KICK RETURN AVERAGE	24.1	22.7
PUNT RETURN AVERAGE	4.2	11.1
INT RETURN AVERAGE	1.7	7.4
FUMBLES-LOST	9-5	13-5
PENALTIES-YARDS	48-454	74-670
Average Per Game	50.4	74-670
PUNTS-YARDS	56-2,464	50-2,085
Average Per Punt	44.0	41.7
Net Punt Average KICKOFFS-YARDS	39.3 45-2.668	39.3 58-3.452
	45-2,008	59.5
Average Per Kick Net Kick Average	38.8	38.6
TIME OF POSSESSION/GAME		
3RD-DOWN CONVERSIONS	26:06	35:29
3rd-Down Pct	52/143 36%	59/142 42%
4TH-DOWN CONVERSIONS		7/13
4th-Down Pct	5/15 33%	54%
SACKS BY-YARDS	17-139	29-226
MISC YARDS	48	 37
TOUCHDOWNS SCORED	25	
FIELD GOALS-ATTEMPTS	12-15	11-16
ON-SIDE KICKS	/OC OA) 700/	(00.00).000/
RED-ZONE SCORES	(26-34) 76%	(32-39) 82%
RED-ZONE TOUCHDOWNS	(17-34) 50%	(25-39) 64%
PAT-ATTEMPTS	(20-20) 100%	(35-35) 100%
ATTENDANCE (GAMES/AVG)	6/46,199	3/56,174

SCORE BY QUARTERS	1	2	3	4	OT.	Total	Avg.	
Indiana	40	65	36	66	3	210	23.3	
Opponent	55	96	48	91		290	32.2	

PASSING	G-GS	Rating	C-A-I	Pct.	Yards	TD	LG	Avg./G
Bazelak, Connor	8-8	107.1	208-379-9	54.9	2,099	12	52	262.4
Tuttle, Jack	1-1	159.9	9-12-0	75.0	82	1	35	82.0
Williams II	1-0	31.3	4-11-2	36.4	41		13	41.0
Sorsby, Brendan	1-0	27.9	3-6-1	50.0	8		9	8.0
McCulley, Donaver	n 9-0	293.2	1-1-0	100.0	23		23	2.6
Indiana	9	105.9	225-409-12	55.0	2,253	13	52	250.3
Opponent	9	147.8	198-308-6	64.3	2,380	21	75	264.4

 $\textbf{Statistician's Note} \\ \textit{Passing rating formula:} \left[(8.4 \text{ x yards}) + (330 \text{ x touchdowns}) - (200 \text{ x interceptions}) + (100 \text{ x completions}) \right] / \text{attempts}.$

RUSHING	G-GS	Att.	Gain	Loss	Net	Avg./Att.	TD	LG	Avg./G
Shivers, Shaun	9-9	106	445	46	399	3.8	4	47	44.3
Henderson, Josh	9-0	63	301	15	286	4.5	3	23	31.8
Lucas, Jaylin	8-0	31	143	13	130	4.2	1	39	16.2
Williams II, Dexter	1-0	4	24		24	6.0		11	24.0
Howland, Trent	6-0	2	12		12	6.0		9	2.0
Tuttle, Jack	1-1	10	40	32	8	0.8		15	8.0
McCulley, Donaven	9-0	4	5		5	1.2	1	4	0.6
Matthews Jr., D.J.	7-5	4	4	4				4	
TEAM	9-0	2		3	(-3)	(-1.5)			(-0.3)
Sorsby, Brendan	1-0	2		8	(-8)	(-4.0)			(-8.0)
Bazelak, Connor	8-8	40	67	212	(-145)	(-3.6)	1	12	(-18.1)
Indiana	9	268	1,041	333	708	2.6	10	47	78.7
Opponent	9	394	1,680	245	1,435	3.6	13	59	159.4

RECEIVING	G-GS	No.	Yards	Avg./Rec.	TD	LG	Avg./G
Camper, Cam	7-7	46	569	12.4	2	40	81.3
Simmons, Emery	9-5	32	335	10.5	1	40	37.2
Matthews Jr., D.J.	7-5	23	224	9.7	2	52	32.0
Shivers, Shaun	9-9	21	125	6.0	1	24	13.9
Barner, AJ	7-7	20	156	7.8	2	43	22.3
Henderson, Josh	9-0	18	232	12.9	3	44	25.8
Coby, Andison	9-8	17	188	11.1	1	35	20.9
McCulley, Donaven	9-0	14	127	9.1		48	14.1
Swinton, Javon	8-1	12	122	10.2		35	15.2
Lucas, Jaylin	8-0	10	77	7.7		25	9.6
Steinfeldt, Aaron	9-2	6	52	8.7	1	17	5.8
Bomba, James	6-0	3	11	3.7		5	1.8
Holt-Bennett, Malachi	8-1	2	12	6.0		7	1.5
Bazelak, Connor	8-8	1	23	23.0		23	2.9
Indiana	9	225	2,253	10.0	13	52	250.3
Opponent	9	198	2,380	12.0	21	75	264.4

TOTAL OFFENSE	G	Plays	Rushing	Passing	Total	Avg./G
Bazelak, Connor	8	419	(-145)	2,099	1,954	244.2
Shivers, Shaun	9	106	399		399	44.3
Henderson, Josh	9	63	286		286	31.8
Lucas, Jaylin	8	31	130		130	16.2
Tuttle, Jack	1	22	8	82	90	90.0
Williams II, Dexter	1	15	24	41	65	65.0
McCulley, Donaven	9	5	5	23	28	3.1
Howland, Trent	6	2	12		12	2.0
Sorsby, Brendan	1	8	(-8)	8		
TEAM	9	2	(-3)		(-3)	(-0.3)
Indiana	9	677	708	2,253	2,961	329.0
Opponent	9	702	1,435	2,380	3,815	423.9

KICK RETURNS	No.	Yards	Avg./Ret.	TD	LG	
Lucas, Jaylin	11	310	28.2	1	93	
Cooper Jr., Omar	4	63	15.8		21	
Matthews Jr., D.J.	1	13	13.0		13	
Indiana	16	386	24.1	1	93	
Opponent	13	295	22.7		54	

PUNT RETURNS	No.	Yards	Avg./Ret.	TD	LG	
Delp, Connor	7	29	4.1		12	
Matthews Jr., D.J.	2	9	4.5		10	
Indiana	9	38	4.2		12	
Opponent	20	223	11.1	1	35	

ALL-PURPOSE YARDAGE	G	Rushing	Receiving	Punt Returns	KO Returns	Int. Returns	Total	Avg./G
Camper, Cam	7		569				569	81.3
Shivers, Shaun	9	399	125				524	58.2
Henderson, Josh	9	286	232				518	57.6
Lucas, Jaylin	8	130	77		310		517	64.6
Simmons, Emery	9		335				335	37.2
Matthews Jr., D.J.	7		224	9	13		246	35.1
Coby, Andison	9		188				188	20.9
Barner, AJ	7		156				156	22.3
McCulley, Donaven	9	5	127				132	14.7
Swinton, Javon	8		122				122	15.2
Cooper Jr., Omar	4				63		63	15.8
Steinfeldt, Aaron	9		52				52	5.8
Delp, Connor	7			29			29	4.1
Williams II, Dexter	1	24					24	24.0
Holt-Bennett, Malachi	8		12				12	1.5
Howland, Trent	6	12					12	2.0
Bomba, James	6		11				11	1.8
Jackson, Myles	9					10	10	1.1
Tuttle, Jack	1	8					8	8.0
TEAM	9	(-3)					(-3)	(-0.3)
Sorsby, Brendan	1	(-8)					(-8)	(-8.0)
Bazelak, Connor	8	(-145)	23				(-122)	(-15.2)
Indiana	9	708	2,253	38	386	10	3,395	377.2
Opponent	9	1,435	2,380	223	295	74	4,407	489.7

				Points After	Touchdown				
SCORING	TD	FG	Kick	Rush	Rec.	Pass	DXP	Saf	Points
Campbell, Charles		12-15	20-20						56
Henderson, Josh	6								36
Shivers, Shaun	5								30
Matthews Jr., D.J.	2								12
Lucas, Jaylin	2								12
Barner, AJ	2								12
Camper, Cam	2								12
McCulley, Donaven	1				1				8
Coby, Andison	1								6
Simmons, Emery	1								6
Steinfeldt, Aaron	1								6
Jackson, Myles	1								6
Bazelak, Connor	1					1-5			6
TEAM								1	2
Indiana	25	12-15	20-20		1	1-5		1	210
Opponent	37	11-16	35-35			0-2			290

PUNTING	No.	Yards	Average	LG	TB	FC	I-20	50+	Blk.
Evans, James	55	2,464	44.8	69	2	14	21	19	
TEAM	1								1
Indiana	56	2,464	44.0	69	2	14	21	19	1
Opponent	50	2,085	41.7	66	4	11	18	9	

FIELD GOALS	FG	Pct.	1-19	20-29	30-39	40-49	50+	LG	Blk.
Campbell, Charles	12-15	80.0		2-3	6-7	3-3	1-2	51	1

Indiana Progression: (39), (43), (43) | 32 | (34), (32), (32), (51) | (27) | -- | (41), 24b | (38), (26) | 52, (39) | -- Opponent Progression: (29), (48) | (29) | (34), (20), (24), 44, 39b | (24) | -- | (44), 26b | 51, (36) | (49), 56 | (50) [Makes in (##), b - blocked]

KICKOFFS	No.	Yards	Average	TB	0B	
Freeman, Chris	36	2,086	57.9	18	2	
Campbell, Charles	8	517	64.6	6		
Quintero, Alejandro	1	65	65.0	1		
Indiana	45	2,668	59.3	25	2	
Opponent	58	3,452	59.5	33	5	

INTERCEPTIONS	NoYards	Average	TD	LG	
Mullen, Tiawan	2				
Fitzgerald, Bryant	1				
Jackson, Myles	1	10	10.0		10
Matthews, Devon	1				
Sanguinetti, Josh	1				
Indiana	6	10	1.7		10
Opponent	12	74	6.2		28

FUMBLE RETURNS	NoYards	Average	TD	LG	
Pierre, Noah	1	8	8.0		8
Jackson, Myles				1	
Indiana	1	8	8.0	1	8
Opponent	3	44	14.7	2	18

DEFENSE	G-GS	Solo	Assist	Total	TFL-Yards	Sacks-Yards	Int-Yards	PBU	PD	ΩВН	FR-Yards	FF	Blk	Safety
Casey, Aaron	9-9	43	27	70	9.0-18	1.5-5		1	1	2		2		
Jones, Cam	5-5	24	31	55	3.5-17	1.5-12		1	1	2	1-0	1		
Jennings, Jr., Bradley	9-4	21	30	51	4.5-16	1.0-7		5	5	1				
Fitzgerald, Bryant	8-8	34	15	49	0.5-1	0.5-1	1-0	1	2			1		
Matthews, Devon	9-9	26	20	46	2.0-3		1-0	2	3					
Mullen, Tiawan	9-9	29	13	42	1.0-5		2-0	3	5			1		
McCullough, Dasan	9-4	23	15	38	5.5-37	4.0-33		3	3	2				
Bryant, Alfred	9-9	16	16	32	3.5-19	2.0-17		1	1	1		1		
Pierre, Noah	9-4	20	10	30	4.0-38	3.0-31		1	1	1	1-8	2		
Williams, Jaylin	7-7	22	7	29	2.5-8			4	4		1-0		1	
Haynes, Jonathan	7-1	17	6	23								1		
Elliott, Demarcus	9-9	10	11	21	1.5-6	0.5-4		1	1	1				
Sanguinetti, Josh	8-0	11	8	19			1-0	1	2					
Tevis, JH	9-0	5	14	19	2.0-4			1	1					
Nofoagatoto'a, Sio	9-9	8	9	17	2.5-4									
Hohlt, Matt	9-1	11	6	17	1.5-3									
Keys, Christopher	8-2	10	5	15				1	1					
Jackson, Myles	9-1	5	8	13	2.0-8	0.5-3	1-10		1		2-0			
Casey, Jared	6-0	7	6	13	0.5-0									
Robbins, Beau	7-3	3	8	11	1.5-9	1.0-8				1				
Lanier, Brylan	8-0	7	3	10	1.0-13	1.0-13								
Lucas Jr., Patrick	9-0	8	2	10	0.5-1									
Grier, Jordan	9-0	5	4	9	0.5-1									
Cox, LeDarrius	9-0	4	5	9	0.5-0									
Bonds, Bryson	9-0	4	5	9										
Head Jr., James	7-5	5	4	9						1			1	
Moore, Louis	9-0	5	3	8	0.5-5	0.5-5						1		
Watley-Neely, Lem	9-0	4	1	5										
James, Nick	4-0	1	2	3										
Murphy, Caleb	9-2	1	1	2										
Jones, Cooper	6-0	1	1	2										
Harris, Christian	7-0	2		2										
Dunnam, Phillip	9-0	1	1	2				1	1					
Turner, Kaiden	1-0	1	1	2	0.5-0									
Williams II, Dexter	1-0	1		1										
Jones, Isaiah	1-0	1		1										
Sneed Jr., Venson	1-0	1		1										
Holt-Bennett, Malachi	8-1	1		1										
Barnes, Ryan	9-0	1		1										
Swinton, Javon	8-1	1		1										
Coby, Andison	9-8	1		1										
Barner, AJ	7-7		1	1										
Spegal, Charlie	7-0	1		1										
Matthews Jr., D.J.	7-5		1	1										
TEAM	9-0													1
Indiana	9-0	402	300	702	51-216	17-139	6-10	27	33	12	5-8	10	2	1
Opponent	9-0	361	228	589	74-331	29-226	12-74	44	56	40	5-44	5	2	

MISCELLANEOUS STATISTICS

OPENING POSSESSIONS

FIRST	ΓHALF			Indiana					Oppo	onent		
<u>Date</u>	<u>Opponent</u>	<u>Plays</u>	Yds.	<u>TOP</u>	FD	Result	Pla	ays	Yds.	<u>TOP</u>	FD	Result
9/2	ILLINOIS	8	39	1:57	2	Field Goal		3	23	3:00	2	Punt
9/10	IDAH0	3	7	1:02		Punt		3	1	2:42		Punt
9/17	WESTERN KENTUCKY	10	49	3:16	3	Field Goal		3	9	3:08	1	Punt
9/24	at Cincinnati	8	33	3:06	2	Punt		3	29	3:16	1	Punt
10/1	at Nebraska	3	1	0:56		Punt		3	72	0:47	1	Touchdown
10/8	MICHIGAN	6	3	1:55	1	Punt	!	5	77	2:23	2	Touchdown
10/15		1		0:06		Interception		4	29	1:51	1	Touchdown
10/22	at Rutgers	11	91	4:20	5	Touchdown		3	21	3:24	1	Punt
11/5	PENN STATE	3	(-2)	1:58		Punt	!	5	8	2:26	1	Punt
	at Ohio State											
11/19	U											
11/26	PURDUE											
SECO	ND HALF			Indiana					Орро	onent		
<u>Date</u>	<u>Opponent</u>	<u>Plays</u>	Yds.	<u>TOP</u>	FD	Result	Pla	ays	Yds.	<u>TOP</u>	FD	Result
9/2	ILLINOIS	2	4	0:31		Interception		5	41	1:30	2	Touchdown
9/10	IDAH0	8	70	2:46	4	Touchdown	;	3		1:43		Punt
9/17	WESTERN KENTUCKY	11	62	2:43	3	Field Goal		9	72	4:36	4	Touchdown
9/24	at Cincinnati	11	51	3:07	4	Touchdown		4	16	1:30	1	Interception
10/1	at Nebraska	5	19	2:01	1	Interception	(3	19	2:33	1	Punt
10/8	MICHIGAN	7	26	2:44	2	Punt	1	1	98	4:37	4	Touchdown
10/15	MARYLAND	1		0:06		Interception		4	45	1:28	2	Touchdown
10/22	at Rutgers	3	(-2)	0:53		Punt	1	5	46	6:27	4	Field Goal
11/5	PENN STATE	3		1:08		Punt		4	20	2:09	1	Punt
11/12	at Ohio State											
11/19	at Michigan State											
11/26	PURDUE											

EFFICIENCY CHARTS

		Thir	d Down	and										
<u>Date</u>	<u>Opponent</u>	<u>1</u>	2	<u>3</u>	4	<u>5</u>	<u>6</u>	<u>7</u>	8	<u>9</u>	<u>10+</u>	<u>Total</u>	4th Down	Red Zone
9/2	ILLINOIS	2-2	1-1		2-3	1-2	0-2	0-1		1-2	3-6	10-19		2-2
9/10	IDAH0	1-1	2-3	0-1	2-2	1-2		1-1	0-1		0-2	7-13	1-2	2-5
9/17	WESTERN KENTUCKY	1-1		0-1	2-3		1-2	2-2		0-2	0-6	6-17	1-3	6-7
9/24	at Cincinnati	2-3	1-1	2-2		2-4		0-1	0-2	1-1	4-11	12-25	0-4	3-4
10/1	at Nebraska		0-1	0-1	0-2	0-1	1-3		1-1	0-3	0-3	2-15	0-1	2-2
10/8	MICHIGAN				2-4	1-2	0-1	1-3	0-1	0-1	1-3	5-15	0-1	2-3
10/15	MARYLAND				2-5		0-2	0-1	1-1		1-4	4-13	3-3	5-5
10/22	at Rutgers		1-1	1-1		0-2					0-8	2-12		2-2
11/5	PENN STATE		0-1	0-1	1-1	1-2		0-2		0-1	1-6	4-14	0-1	2-4
11/12	at Ohio State													
11/19	at Michigan State													
11/26	PURDUE													
	TOTALS													
		J	15-22 -		 	<i>23</i>	-56		J	14-65 -		52-143	5-15	26/34
		3rd-a	nd-Short	- 68 %	3rc	d-and-M	edium: 4	1%	3rd-a	nd-Long	: 21 %	<i>37</i> %	<i>33</i> %	<i>76%</i>

TIME OF POSSESSION

<u>Date</u>	Opponent	Score	1st Otr	2nd Qtr	3rd Qtr	4th Qtr	1st Half	2nd Half	<u>Overall</u>
9/2	ILLINOIS	23-30	4:21	6:23	7:55	4:48	10:44	12:43	23:27
9/10	IDAH0	35-22	5:34	2:08	8:15	6:05	7:42	14:20	22:02
9/17	WESTERN KENTUCKY	33-30	6:26	7:17	6:55	7:01	13:43	13:56	27:39
9/24	at Cincinnati	24-39	8:29	5:22	9:34	5:36	13:51	15:10	29:01
10/1	at Nebraska	21-35	5:08	8:04	8:03	3:54	13:12	11:57	25:09
10/8	MICHIGAN	10-31	5:43	7:55	5:35	2:54	13:38	8:29	22:07
10/15	MARYLAND	33-38	5:32	6:56	7:31	5:17	12:28	12:48	25:16
10/22	at Rutgers	17-24	8:01	5:32	1:15	6:19	13:33	7:34	21:07
11/5	PENN STATE	14-45	7:32	5:57	4:35	6:03	13:29	10:38	24:07
11/12	at Ohio State								

11/19 at Michigan State 11/26 PURDUE

INDIANA GAME-BY-GAME

OFFE	NSE																					
			-RUSH	ING-		R	ECEIV	ING-		PA	SSING			 	-KICK	RET-			PUNT	RET	Γ	tot
Date	Opponent	No.	Yds	TD	Ĺg	No.	Yds	TD	Ĺg	Cmp-Att-Int	Yds	TD	Lg	No	Yds	TD	Lġ	No	Yds	TD	Ĺġ	off
9/2	ILLÍNOIS	26	32	1	12	28	330	1	52	28-52-1	330	1	52	1	21		21					362
9/10	IDAH0	36	239	3	46	16	197	2	43	16-29-1	197	2	43	2	51		38					436
9/17	WESTERN KENTUCKY	35	120	1	32	33	364	2	48	33-55-0	364	2	48	3	47		20	1	4		4	484
9/24	at Cincinnati	38	68	1	47	31	280	2	20	31-66-2	280	2	20	2	27		15	4	15		10	348
10/1	at Nebraska	23	67	1	34	22	223	1	28	22-44-1	223	1	28	1	21		21	1				290
10/8	MICHIGAN	25	31		51	25	203	1	33	25-49-1	203	1	33	1	20		20	1	8		8	234
10/15	MARYLAND	32	36	1	14	30	315	3	44	30-43-2	315	3	44	1	43		43	1	4		4	351
10/22	at Rutgers	19	62	1	10	24	210		35	24-42-1	210		35	3	124	1	93		(-5)			272
11/5	PENN STATE	34	65	1	23	16	131	1	35	16-29-3	131	1	35	2	32		22	1	12		12	196
11/12	at Ohio State																					
11/19	at Michigan State																					
11/26	PURDUE																					
INDIA	NA .	268	708	10	47	225	2,253	13	52	225-409-12	2,253	13	52	16	386	1	93	9	38		12	2,961
OPP0	NENT	394	1,435	13	59	198	2,380	21	75	198-308-6	2,380	21	75	13	295		54	20	223	1	35	3,815

DEFENSE

			TA	CKLES-							Pass	Blkd	-FG-	X	(PTS			Off	
Date	Opponent	Solo	Ast	Total	TFL-Yds	Sacks-Yds	FF	FR-Yds	Int-Yds	qbh	brup	kick	M-Att	M-Att	rush	rcv	saf	T0	Pts Pts
9/2	ILLINOIS	48	52	100	10.0-44	3.0-22	3	3-8	1-0	1	2		2-2	2-2					23
9/10	IDAH0	30	42	72	4.0-16	3.0-15				2	2		0-1	3-3			1		35
9/17	WESTERN KENTUCKY	50	30	80	7.0-30	2.0-15	2	1-0	1-10	1	5	1	4-4	1-1		1		9	33
9/24	at Cincinnati	34	34	68	5.0-19	2.0-15			1-0	3	2		1-1	3-3				7	24
10/1	at Nebraska	49	20	69	8.0-54	4.0-48	2	1-0	1-0	3	3			3-3				7	21
10/8	MICHIGAN	50	28	78	5.0-13		1		1-0		3	1	1-2	1-1					10
10/15	MARYLAND	53	14	67	6.0-23	2.0-15	2			2	4		2-2	3-3					33
10/22	at Rutgers	38	40	78	3.0-5						4		1-2	2-2					17
11/5	PENN STATE	51	40	91	3.0-12	1.0-9			1-0		2			2-2					14
11/12	at Ohio State																		
11/19	at Michigan State																		
11/26	PURDUE																		
INDIA	NA	402	300	702	51.0-216	17.0-139	10	5-8	6-10	12	27	2	12-15	20-20		1	1	23	210
OPP0	NENT	361	228	589	74.0-331	28.0-215	5	5-44	12-74	40	44	2	11-16	35-35				65	290

INDIVIDUAL SUPERLATIVES (* - at Previous School)

					R											
ш	-	ΙЦ	n	ш	n	ıF	н. г	Т١	"	ш	lı.	ш	ЦΙ	w	IF.	١.

Cam C	amper (2)	
156	Illinois	9/2/22
126	at Cincinnati	9/24/22
D.J. M	atthews Jr. (3)	
*133	at N.C. State	11/3/18
120	Cincinnati	9/18/21
109	Illinois	9/2/22
Emery	Simmons (1)	
*110	Georgia Tech	9/25/21

10+ RECEPTION GAMES

Cam	Camper (2)	
11	Illinois	9/2/22
10	at Cincinnati	9/24/22
D.J.	Matthews Jr. (1)	
*10	at N.C. State	11/3/18

MULTI-TD RECEIVING GAMES

--

100-YARD RUSHING GAMES

Shaun	Shivers (3)	
*117	Alcorn State	9/8/18
*102	Kent State	9/14/19
155	Idaho	9/10/22

300-YARD PASSING GAMES

Conno	r Bazelak (8)	
*406	LSU	10/10/20
*318	Vanderbilt	11/28/20
*380	Arkansas	12/5/20
*346	Southeast Missouri State	9/18/21
*303	at Boston College	9/25/21
*322	Tennessee	10/2/21
330	Illinois	9/2/22
364	Western Kentucky	9/17/22

MULTI-TD PASSING GAMES

Connor Bazelak (11)

^4	F20	10/10/20
*2	at Mississippi State	12/19/20
*2	Central Michigan	9/4/21
*4	at Kentucky	9/11/21
*3	Southeast Missouri State	9/18/21
*2	North Texas	10/9/21
*2	South Carolina	11/13/21
2	ldaho	9/10/22
2	Western Kentucky	9/17/22
2	at Cincinnati	9/24/22
3	Maryland	10/15/22

Donaven McCulley (1) 2 at Maryland

Jack Tuttle (1)
2 at Wisconsin 12/5/20

10+ TACKLE GAMES Aaron Casey (3)

10 10 11	at Cincinnati Maryland at Rutgres	9/24/22 10/15/22 10/22/22
Brya ı 10	nt Fitzgerald (1) Western Kentucky	9/17/22
Brad 13 10	ley Jennings Jr. (2) Michigan at Rutgers	10/8/22 10/22/22
12 13 11 11	Jones (4) Illinois Western Kentucky at Cincinnati at Nebraska	9/2/22 9/17/22 9/24/22 10/1/22
Devo 12	n Matthews (1) at Maryland	10/30/21
JH Te *10	evis (1) at UCLA	11/15/20

MULTI-SACK GAMES James Head Jr. (1)

0/24/22

1.5	Eastern Illinois	9/7/19
Cam 2.0	Jones (1) Rutgers	10/12/19
Dasa 2.0	an McCullough (1) Idaho	9/10/22
Tiaw 2.5	van Mullen (1) at Rutgers	10/31/20
Noal 2.0	h Pierre (1) at Nebraska	10/1/22
1	evis (1) Stanford	11/27/20

MULTI-TAKEAWAY GAMES

Alf	red Bryant (1) Maryland (FF, FR)	11/10/18
Bry 2	rant Fitzgerald (1) at Minnesota (FF, INT)	10/26/18
Му	les Jackson (1)	

Western Kentucky (FR, INT) 9/17/22

Can	n Jones (2)	
2	Michigan State (FF, INT)	9/22/18
2	at Iowa (1 FF, 1 FR)	9/4/21

Tiawan	Mullen	(3)
		۱۳/

II a	wan manch (5)	
2	Northwestern (FF, FR)	11/2/19
2	at Purdue (FF, FR)	11/30/19
2	at Michigan State (2 INT)	11/14/20

10/30/21

CAREER HIGHS - OFFENSE/SPECIAL TEAMS

#0 EMERY SIMMONS, WR	
#0 EMERY SIMMONS, WR Receptions	,
Receiving Yards	
Receiving TDs 1 (4x); Last: at Nebraska, 10/1/22 Long Reception 63; at Georgia Tech, 9/25/21*	
#1 DONAVEN McCULLEY, QB Carries	_
Rushing Yards	
Rushing TDs	
Long Rush	
Receptions 3 (2x); Last: Maryland, 10/15/22 Receiving Yards	
Long Reception	
Completions	
Pass Attempts	
Passing Yards	
Passings TDs 2; at Maryland, 10/30/21 Long Completion .52; at Maryland, 10/30/21	
Total Offense	
(4 rush, 242 pass)	J
All-Purpose Yards	
#2 SHAUN SHIVERS, RB Carries	_
Rushing Yards	
Rushing TDs	2
Long Rush)
Receptions 6; at Texas A&M, 11/6/21*	
Receiving Yards. .40; at Texas A&M, 11/6/21* Receiving TDs 1 (2x); Last: at Cincinnati, 9/24/22	,
Long Reception	
All-Purpose Yards	2
#3 OMAR COOPER JR., WR	
Kickoff Returns	
Kickoff Return Yards	
Luily Kickuli Neturii	-
#E DEVTED WILLIAMS II OD	
#5 DEXTER WILLIAMS II, QB Carries	,
Carries 4; Penn State, 11/5/22 Rushing Yards 24; Penn State, 11/5/22	2
Carries 4; Penn State, 11/5/22 Rushing Yards 24; Penn State, 11/5/22 Long Rush 11; Penn State, 11/5/22	2
Carries 4; Penn State, 11/5/22 Rushing Yards 24; Penn State, 11/5/22 Long Rush 11; Penn State, 11/5/22 Completions 4; Penn State, 11/5/22	2
Carries 4; Penn State, 11/5/22 Rushing Yards 24; Penn State, 11/5/22 Long Rush 11; Penn State, 11/5/22 Completions 4; Penn State, 11/5/22 Pass Attempts 11; Penn State, 11/5/22	2
Carries 4; Penn State, 11/5/22 Rushing Yards 24; Penn State, 11/5/22 Long Rush 11; Penn State, 11/5/22 Completions 4; Penn State, 11/5/22	2
Carries 4; Penn State, 11/5/22 Rushing Yards 24; Penn State, 11/5/22 Long Rush 11; Penn State, 11/5/22 Completions 4; Penn State, 11/5/22 Pass Attempts 11; Penn State, 11/5/22 Passing Yards 41; Penn State, 11/5/22 Long Completion 13; Penn State, 11/5/22 Total Offense 65; Penn State, 11/5/22	2
Carries 4; Penn State, 11/5/22 Rushing Yards 24; Penn State, 11/5/22 Long Rush 11; Penn State, 11/5/22 Completions 4; Penn State, 11/5/22 Pass Attempts 11; Penn State, 11/5/22 Passing Yards 41; Penn State, 11/5/22 Long Completion 13; Penn State, 11/5/22 Total Offense 65; Penn State, 11/5/22 (24 rush, 41 pass, 124 rush, 41 pass)	2 2 2 2 2
Carries 4; Penn State, 11/5/22 Rushing Yards 24; Penn State, 11/5/22 Long Rush 11; Penn State, 11/5/22 Completions 4; Penn State, 11/5/22 Pass Attempts 11; Penn State, 11/5/22 Passing Yards 41; Penn State, 11/5/22 Long Completion 13; Penn State, 11/5/22 Total Offense 65; Penn State, 11/5/22 (24 rush, 41 pass, All-Purpose Yards 24; Penn State, 11/5/22	2 2 2 2 2
Carries 4; Penn State, 11/5/22 Rushing Yards 24; Penn State, 11/5/22 Long Rush 11; Penn State, 11/5/22 Completions 4; Penn State, 11/5/22 Pass Attempts 11; Penn State, 11/5/22 Passing Yards 41; Penn State, 11/5/22 Long Completion 13; Penn State, 11/5/22 Total Offense 65; Penn State, 11/5/22 (24 rush, 41 pass, 124 rush, 41 pass)	
Carries 4; Penn State, 11/5/22 Rushing Yards 24; Penn State, 11/5/22 Long Rush 11; Penn State, 11/5/22 Completions 4; Penn State, 11/5/22 Pass Attempts 11; Penn State, 11/5/22 Passing Yards 41; Penn State, 11/5/22 Long Completion 13; Penn State, 11/5/22 Total Offense 65; Penn State, 11/5/22 All-Purpose Yards 24; Penn State, 11/5/22 #6 CAM CAMPER, WR Receptions Receptions 11; Illinois, 9/2/22 Receiving Yards 156; Illinois, 9/2/22	
Carries 4; Penn State, 11/5/22 Rushing Yards 24; Penn State, 11/5/22 Long Rush 11; Penn State, 11/5/22 Completions 4; Penn State, 11/5/22 Pass Attempts 11; Penn State, 11/5/22 Passing Yards 41; Penn State, 11/5/22 Long Completion 13; Penn State, 11/5/22 Total Offense 65; Penn State, 11/5/22 All-Purpose Yards 24; Penn State, 11/5/22 #6 CAM CAMPER, WR Receptions Receptions 11; Illinois, 9/2/22 Receiving Yards 156; Illinois, 9/2/22 Receiving TDs 1 (2x); Last: Maryland, 10/15/22	
Carries 4; Penn State, 11/5/22 Rushing Yards 24; Penn State, 11/5/22 Long Rush 11; Penn State, 11/5/22 Completions 4; Penn State, 11/5/22 Pass Attempts 11; Penn State, 11/5/22 Passing Yards 41; Penn State, 11/5/22 Long Completion 13; Penn State, 11/5/22 Total Offense 65; Penn State, 11/5/22 All-Purpose Yards 24; Penn State, 11/5/22 #6 CAM CAMPER, WR Receptions 11; Illinois, 9/2/22 Receiving Yards 156; Illinois, 9/2/22 Receiving TDs 1 (2x); Last: Maryland, 10/15/22 Long Reception 40; Illinois, 9/2/22	
Carries 4; Penn State, 11/5/22 Rushing Yards 24; Penn State, 11/5/22 Long Rush 11; Penn State, 11/5/22 Completions 4; Penn State, 11/5/22 Pass Attempts 11; Penn State, 11/5/22 Passing Yards 41; Penn State, 11/5/22 Long Completion 13; Penn State, 11/5/22 Total Offense 65; Penn State, 11/5/22 All-Purpose Yards 24; Penn State, 11/5/22 #6 CAM CAMPER, WR Receptions Receptions 11; Illinois, 9/2/22 Receiving Yards 156; Illinois, 9/2/22 Receiving TDs 1 (2x); Last: Maryland, 10/15/22	
Carries 4; Penn State, 11/5/22 Rushing Yards 24; Penn State, 11/5/22 Long Rush 11; Penn State, 11/5/22 Completions 4; Penn State, 11/5/22 Pass Attempts 11; Penn State, 11/5/22 Passing Yards 41; Penn State, 11/5/22 Long Completion 13; Penn State, 11/5/22 Total Offense 65; Penn State, 11/5/22 #6 CAM CAMPER, WR 24; Penn State, 11/5/22 #6 CAM CAMPER, WR 11; Illinois, 9/2/22 Receiving Yards 156; Illinois, 9/2/22 Receiving TDs 1 (2x); Last: Maryland, 10/15/22 Long Reception 40; Illinois, 9/2/22 #7 D.J. MATTHEWS JR., WR Receptions Receiving Yards 10; at NC State, 11/3/18* Receiving Yards 133; NC State, 11/3/18*	222222222222222222222222222222222222222
Carries 4; Penn State, 11/5/22 Rushing Yards 24; Penn State, 11/5/22 Long Rush 11; Penn State, 11/5/22 Completions 4; Penn State, 11/5/22 Pass Attempts 11; Penn State, 11/5/22 Passing Yards 41; Penn State, 11/5/22 Long Completion 13; Penn State, 11/5/22 Total Offense 65; Penn State, 11/5/22 All-Purpose Yards 24; Penn State, 11/5/22 #6 CAM CAMPER, WR Receptions 11; Illinois, 9/2/22 Receiving Yards 156; Illinois, 9/2/22 Receiving TDs 1 (2x); Last: Maryland, 10/15/22 Long Reception 40; Illinois, 9/2/22 #7 D.J. MATTHEWS JR., WR Receptions 10; at NC State, 11/3/18*	222222222222222222222222222222222222222
Carries 4; Penn State, 11/5/22 Rushing Yards 24; Penn State, 11/5/22 Long Rush 11; Penn State, 11/5/22 Completions 4; Penn State, 11/5/22 Pass Attempts 11; Penn State, 11/5/22 Passing Yards 41; Penn State, 11/5/22 Long Completion 13; Penn State, 11/5/22 Total Offense 65; Penn State, 11/5/22 #6 CAM CAMPER, WR Receptions 11; Illinois, 9/2/22 Receiving Yards 156; Illinois, 9/2/22 Receiving TDs 1 (2x); Last: Maryland, 10/15/22 Long Reception 40; Illinois, 9/2/22 #7 D.J. MATTHEWS JR., WR Receiving Yards Receiving Yards 133; NC State, 11/3/18* Receiving Yards 133; NC State, 11/3/18* Receiving TDs 1 (6x); Last: Illinois, 9/2/22 Long Reception 60; at Boston College, 11/9/19*	2 2 2 2 2 2 2 2 2 2 2 2 2 2 2 2 2 2 2 2
Carries 4; Penn State, 11/5/22 Rushing Yards 24; Penn State, 11/5/22 Long Rush 11; Penn State, 11/5/22 Completions 4; Penn State, 11/5/22 Pass Attempts 11; Penn State, 11/5/22 Passing Yards 41; Penn State, 11/5/22 Long Completion 13; Penn State, 11/5/22 Total Offense 65; Penn State, 11/5/22 #6 CAM CAMPER, WR 24; Penn State, 11/5/22 #6 CAM CAMPER, WR 11; Illinois, 9/2/22 Receiving Yards 156; Illinois, 9/2/22 Receiving TDs 1 (2x); Last: Maryland, 10/15/22 Long Receptions 10; at NC State, 11/3/18* Receiving Yards 13; NC State, 11/3/18* Receiving TDs 1 (6x); Last: Illinois, 9/2/22 #7 D.J. MATTHEWS JR., WR Receiving Yards 13; NC State, 11/3/18* Receiving TDs 1 (6x); Last: Illinois, 9/2/22 Long Reception 60; at Boston College, 11/9/19* Carries 2 (2x); Last: Cincinnati, 9/18/21 Rushing Yards 28; Cincinnati, 9/18/21	222222222222222222222222222222222222222
Carries 4; Penn State, 11/5/22 Rushing Yards 24; Penn State, 11/5/22 Long Rush 11; Penn State, 11/5/22 Completions 4; Penn State, 11/5/22 Pass Attempts 11; Penn State, 11/5/22 Passing Yards 41; Penn State, 11/5/22 Long Completion 13; Penn State, 11/5/22 Total Offense 65; Penn State, 11/5/22 #6 CAM CAMPER, WR Receptions 11; Illinois, 9/2/22 Receiving Yards 156; Illinois, 9/2/22 Receiving TDs 1 (2x); Last: Maryland, 10/15/22 Long Reception 40; Illinois, 9/2/22 #7 D.J. MATTHEWS JR., WR Receiving Yards 133; NC State, 11/3/18* Receiving TDs 1 (3x); Last: Illinois, 9/2/22 Long Reception 60; at Boston College, 11/9/19* Carries 2 (2x); Last: Cincinnati, 9/18/21 Rushing Yards 28; Cincinnati, 9/18/21 Rushing TD 1; Cincinnati, 9/18/21	222222222222222222222222222222222222222
Carries 4; Penn State, 11/5/22 Rushing Yards 24; Penn State, 11/5/22 Long Rush 11; Penn State, 11/5/22 Completions 4; Penn State, 11/5/22 Pass Attempts 11; Penn State, 11/5/22 Passing Yards 41; Penn State, 11/5/22 Long Completion 13; Penn State, 11/5/22 Total Offense 65; Penn State, 11/5/22 #6 CAM CAMPER, WR 24; Penn State, 11/5/22 #6 CAM CAMPER, WR 11; Illinois, 9/2/22 Receiving Yards 156; Illinois, 9/2/22 Receiving TDs 1 (2x); Last: Maryland, 10/15/22 Long Reception 40; Illinois, 9/2/22 #7 D.J. MATTHEWS JR., WR Receiving Yards 13; NC State, 11/3/18* Receiving TDs 1 (6x); Last: Illinois, 9/2/22 Long Reception 60; at Boston College, 11/9/19* Carries 2 (2x); Last: Cincinnati, 9/18/21 Rushing Yards 28; Cincinnati, 9/18/21 Rushing TD 1; Cincinnati, 9/18/21 Long Rush 14; Cincinnati, 9/18/21	* * *
Carries 4; Penn State, 11/5/22 Rushing Yards 24; Penn State, 11/5/22 Long Rush .11; Penn State, 11/5/22 Completions .4; Penn State, 11/5/22 Pass Attempts .11; Penn State, 11/5/22 Passing Yards .41; Penn State, 11/5/22 Long Completion .13; Penn State, 11/5/22 Total Offense .65; Penn State, 11/5/22 #6 CAM CAMPER, WR Receptions .11; Illinois, 9/2/22 #6 CAM CAMPER, WR Receiving Yards .156; Illinois, 9/2/22 Receiving TDs .1 (2x); Last: Maryland, 10/15/22 Long Reception .40; Illinois, 9/2/22 #7 D.J. MATTHEWS JR., WR Receiving Yards .133; NC State, 11/3/18* Receiving TDs .1 (3x); Last: Illinois, 9/2/22 Long Reception .60; at Boston College, 11/9/19* Carries .2 (2x); Last: Cincinnati, 9/18/21 Rushing Yards .28; Cincinnati, 9/18/21 Rushing TD .1; Cincinnati, 9/18/21 Long Rush .14; Cincinnati, 9/18/21 Completions .1; at Florida, 11/30/19*	??????????????????????????????????????
Carries 4; Penn State, 11/5/22 Rushing Yards 24; Penn State, 11/5/22 Long Rush 11; Penn State, 11/5/22 Completions 4; Penn State, 11/5/22 Pass Attempts 11; Penn State, 11/5/22 Passing Yards 41; Penn State, 11/5/22 Long Completion 13; Penn State, 11/5/22 Total Offense 65; Penn State, 11/5/22 #6 CAM CAMPER, WR 24; Penn State, 11/5/22 #6 CAM CAMPER, WR 11; Illinois, 9/2/22 Receiving Yards 156; Illinois, 9/2/22 Receiving TDs 1 (2x); Last: Maryland, 10/15/22 Long Reception 40; Illinois, 9/2/22 #7 D.J. MATTHEWS JR., WR Receiving Yards 13; NC State, 11/3/18* Receiving TDs 1 (6x); Last: Illinois, 9/2/22 Long Reception 60; at Boston College, 11/9/19* Carries 2 (2x); Last: Cincinnati, 9/18/21 Rushing Yards 28; Cincinnati, 9/18/21 Rushing TD 1; Cincinnati, 9/18/21 Long Rush 14; Cincinnati, 9/18/21	* * ? *
Carries 4; Penn State, 11/5/22 Rushing Yards 24; Penn State, 11/5/22 Long Rush 11; Penn State, 11/5/22 Completions 4; Penn State, 11/5/22 Pass Attempts 11; Penn State, 11/5/22 Passing Yards 41; Penn State, 11/5/22 Long Completion 13; Penn State, 11/5/22 Total Offense 65; Penn State, 11/5/22 #6 CAM CAMPER, WR Receptions Receiving Yards 156; Illinois, 9/2/22 Receiving TDs 1 (2x); Last: Maryland, 10/15/22 Long Reception 40; Illinois, 9/2/22 #7 D.J. MATTHEWS JR., WR Receiving Yards 133; NC State, 11/3/18* Receiving TDs 1 (3x); Last: Illinois, 9/2/22 Long Reception 60; at Boston College, 11/9/19* Carries 2 (2x); Last: Cincinnati, 9/18/21 Rushing Yards 28; Cincinnati, 9/18/21 Rushing TD 1; Cincinnati, 9/18/21 Long Rush 14; Cincinnati, 9/18/21 Completions 1; at Florida, 11/30/19* Pass Attempts 1 (3x); Last: at Miami (Fla.), 10/6/18* Punt Returns 5 (2x); Last: at Miami (F	2 2 2 2 2 2 2 2 2 2 2 2 2 2 2 2 2 2 2 2
Carries 4; Penn State, 11/5/22 Rushing Yards 24; Penn State, 11/5/22 Long Rush .11; Penn State, 11/5/22 Completions .4; Penn State, 11/5/22 Pass Attempts .11; Penn State, 11/5/22 Passing Yards .41; Penn State, 11/5/22 Long Completion .13; Penn State, 11/5/22 Total Offense .65; Penn State, 11/5/22 #6 CAM CAMPER, WR Receptions Receiving Yards .156; Illinois, 9/2/22 Receiving TDs .1 (2x); Last: Maryland, 10/15/22 Long Reception .40; Illinois, 9/2/22 #7 D.J. MATTHEWS JR., WR Receiving Yards .133; NC State, 11/3/18* Receiving TDs .16(ax); Last: Illinois, 9/2/22 Long Reception .60; at Boston College, 11/9/19* Carries .2 (2x); Last: Cincinnati, 9/18/21 Rushing Yards .28; Cincinnati, 9/18/21 Rushing Yards .1; Cincinnati, 9/18/21 Long Rush .14; Cincinnati, 9/18/21 Completions .1; at Florida, 11/30/19* Pass Attempts .1 (3x); Last: at Miami (Fla.), 10/6/18* Punt Returns .5 (?????????? ???????????????????????????
Carries 4; Penn State, 11/5/22 Rushing Yards 24; Penn State, 11/5/22 Long Rush .11; Penn State, 11/5/22 Completions .4; Penn State, 11/5/22 Pass Attempts .11; Penn State, 11/5/22 Passing Yards .41; Penn State, 11/5/22 Long Completion .13; Penn State, 11/5/22 Total Offense .65; Penn State, 11/5/22 #6 CAM CAMPER, WR Receptions Receiving Yards .156; Illinois, 9/2/22 Receiving TDs .1 (2x); Last: Maryland, 10/15/22 Long Reception .40; Illinois, 9/2/22 #7 D.J. MATTHEWS JR., WR Receiving Yards .133; NC State, 11/3/18* Receiving TDs .1 (3x); Last: Illinois, 9/2/22 Long Reception .60; at Boston College, 11/9/19* Carries .2 (2x); Last: Cincinnati, 9/18/21 Rushing Yards .28; Cincinnati, 9/18/21 Rushing TD .1; Cincinnati, 9/18/21 Long Rush .14; Cincinnati, 9/18/21 Completions .1; at Florida, 11/30/19* Pass Attempts .1 (3x); Last: at Miami (Fla.), 10/6/18* Punt Returns .5 (2x)	2 2 2 2 2 2 2 2 2 2 2 2 2 2 2 2 2 2 2 2
Carries 4; Penn State, 11/5/22 Rushing Yards 24; Penn State, 11/5/22 Long Rush .11; Penn State, 11/5/22 Completions 4; Penn State, 11/5/22 Pass Attempts .11; Penn State, 11/5/22 Passing Yards .41; Penn State, 11/5/22 Long Completion .13; Penn State, 11/5/22 Total Offense .65; Penn State, 11/5/22 #6 CAM CAMPER, WR Receptions Receiving Yards .156; Illinois, 9/2/22 Receiving TDs .1 (2x); Last: Maryland, 10/15/22 Long Reception .40; Illinois, 9/2/22 #7 D.J. MATTHEWS JR., WR Receiving Yards .133; NC State, 11/3/18* Receiving TDs .1 (3x); Last: Illinois, 9/2/22 Long Reception .60; at Boston College, 11/9/19* Carries .2 (2x); Last: Cincinnati, 9/18/21 Long Reception .60; at Boston College, 11/9/19* Carries .2 (2x); Last: Cincinnati, 9/18/21 Rushing Yards .28; Cincinnati, 9/18/21 Rushing Yards .1; Cincinnati, 9/18/21 Completions .1; at Florida, 11/30/19* Pass Attempts .1	222222222222222222222222222222222222222
Carries 4; Penn State, 11/5/22 Rushing Yards 24; Penn State, 11/5/22 Long Rush .11; Penn State, 11/5/22 Completions .4; Penn State, 11/5/22 Pass Attempts .11; Penn State, 11/5/22 Passing Yards .41; Penn State, 11/5/22 Long Completion .13; Penn State, 11/5/22 Total Offense .65; Penn State, 11/5/22 #6 CAM CAMPER, WR Receptions Receiving Yards .156; Illinois, 9/2/22 Receiving TDs .1 (2x); Last: Maryland, 10/15/22 Long Reception .40; Illinois, 9/2/22 #7 D.J. MATTHEWS JR., WR Receiving Yards .133; NC State, 11/3/18* Receiving TDs .1 (3x); Last: Illinois, 9/2/22 Long Reception .60; at Boston College, 11/9/19* Carries .2 (2x); Last: Cincinnati, 9/18/21 Rushing Yards .28; Cincinnati, 9/18/21 Rushing TD .1; Cincinnati, 9/18/21 Long Rush .14; Cincinnati, 9/18/21 Completions .1; at Florida, 11/30/19* Pass Attempts .1 (3x); Last: at Miami (Fla.), 10/6/18* Punt Returns .5 (2x)	222222222222222222222222222222222222222

## CONNOR BAZELAK, OB Carries		
Rushing Yards Rushing TD 1 (3x): Last: at Rutgres, 10/22/22 Long Rush 14; at South Carolina, 10/24/20* Receptions 1. (3x): Last: at Rutgres, 10/22/22 Receiving Yards 2.3; Maryland, 10/15/22 Receptions 34; at Kentucky, 9/11/21* Pass Attempts 66; at Cincinnati, 9/24/22 Passing Yards 4.06, at LSU, 10/10/20* Passing TDS 4; at Kentucky, 9/11/21* Long Completion 68; at Cincinnati, 9/24/22 Passing TDS 4; at Kentucky, 9/11/21* Long Completion 68; at Cincinnati, 9/24/22 Passing TDS 4; at Kentucky, 9/11/21* Long Completion 68; at SLSU, 10/10/20* Passing TDS 4; at Kentucky, 9/11/21* Long Completion 68; at SLSU, 10/10/20* Gardy Adoption 69; at SLSU, 10/10/20* Gardy Adoption 69; at SLSU, 10/10/20* Gardy Adoption 69; at SLSU, 10/10/20* 410 ANDISON CODY, WR Receiving Yards 54; at Nebraska, 10/1/22 Receiving Yards 54; at Nebraska, 10/1/22 Receiving TDS 5; at Nebraska, 10/1/22 Receiving TDS 6; at State, 11/5/22 Receiving TDS 7 (2x): Last: Penn State, 11/5/22 Rushing Yards 7 (2x): Last Penn State, 11/5/22 Rushing Yards 7 (2x): Last Rutgers, 10/22/22 Receiving Y	#9 CONNOR BAZELAK, QB	
Rushing TD		
Receptions		
Receiving Yards		
Receiving Yards	Receptions	1: Maryland, 10/15/22
Completions	•	. ,
Pass Attempts 66; at Cincinnati, 9/24/22 Passing Yards 406, at LSU, 10/10/20* Passing TDs 4; at Kentucky, 9/11/21* Long Completion 69, at LSU, 10/10/20* Total Offense 41; at LSU, 10/10/20* All-Purpose Yards 40; Kentucky, 10/24/20* #10 ANDISON CODY, WR Receiving Yards 54; at Nebraska, 10/1/22 Receiving TDs 1; Western Kentucky, 9/17/22 Long Reception .35; Penn State, 11/5/22 #12 JAYLIN LUCAS, RB Carries Carries 7 (2x); Last: Penn State, 11/5/22 Rushing TDs .1; Penn State, 11/5/22 Rushing Yards 45; Michigan, 10/8/22 Receptions 39; Michigan, 10/8/22 Receptions 3 (2x); Last: at Rutgers, 10/22/22 Receptions 3 (2x); Last: at Rutgers, 10/22/22 Receptions 3 (2x); Last: at Rutgers, 10/22/22 Reception 25; at Rutgers, 10/22/22 Long Reception 25; at Rutgers, 10/22/22 Long Reception 25; at Rutgers, 10/22/22 Long Reception 25; at Rutgers, 10/22/22 Kickoff Return Yards 38; Idaho	Long Reception	
Passing Tols 406, at LSU, 10/10/20* Long Completion .69, at LSU, 10/10/20* Total Offense .412, at LSU, 10/10/20* (6 rush, 406 pass) .40; Kentucky, 10/24/20* #10 ANDISON CODY, WR Receptions .5, at Nebraska, 10/1/22 Receiving Yards .54; at Nebraska, 10/1/22 Receiving Tols .1; Western Kentucky, 9/17/22 Long Reception .35; Penn State, 11/5/22 Mushing Yards .45; Michigan, 10/8/22 Rushing Yards .45; Michigan, 10/8/22 Rushing Tols .1; Penn State, 11/5/22 Rushing Tols .1; Penn State, 11/5/22 Rushing Tols .1; Penn State, 11/5/22 Rushing Yards .45; Michigan, 10/8/22 Receptions .3 (2x); Last: at Rutgers, 10/22/22 Receptions .3 (2x); Last: at Rutgers, 10/22/22 Long Reception .25; at Rutgers, 10/22/22 Long Reception .33; at Rutgers, 10/22/22 Long Heaturn		
Passing TDs		
Long Completion 69, at LSU, 10/10/20* Total Offense 412; at LSU, 10/10/20* (a rush, 406 pass) All-Purpose Yards 40; Kentucky, 10/24/20* #10 ANDISON CODY, WR Receptions .5; at Nebraska, 10/1/22 Receiving Tards .54; at Nebraska, 10/1/22 Receiving TDs .1; Western Kentucky, 9/17/22 Long Reception .35; Penn State, 11/5/22 #12 JAYLIN LUCAS, RB Carries Carries .7 (2x); Last: Penn State, 11/5/22 Rushing Yards .45; Michigan, 10/8/22 Receptions .3(2x); Last: All Rutgers, 10/22/22 Rushing TDs .1; Penn State, 11/5/22 Long Rush .39; Michigan, 10/8/22 Receptions .3(2x); Last: at Rutgers, 10/22/22 Long Reception .25; at Rutgers, 10/22/22 Punt Return .1; Idaho, 9/10/22 Punt Return Yards .33; at Rutgers, 10/22/22 Kickoff Return Vards .124; at Rutgers, 10/22/22 Kickoff Return Touchdowns .1; at Rutgers, 10/22/22 Kickoff Return Touchdowns .1; at Rutgers, 10/22/22 #14 JACK TUTTLE, QB .26; vs. Ole Mi		
Total Offense		
### ADADISON CODY, WR ### Receptions		
#IO ANDISON CODY, WR Receptions	Total Ollelise	
Receptions	All-Purpose Yards	
Receiving Yards	#10 ANDISON CODY, WR	
Receiving TDS		
Long Reception .35, Penn State, 11/5/22 #12 JAYLIN LUCAS, RB Carries .7 (2x); Last: Penn State, 11/5/22 Rushing Yards .45; Michigan, 10/8/22 Rushing TDs .1, Penn State, 11/5/22 Long Rush .39; Michigan, 10/8/22 Receptions .3 (2x); Last: at Rutgers, 10/22/22 Receptions .3 (2x); Last: at Rutgers, 10/22/22 Reception .25; at Rutgers, 10/22/22 Long Reception .25; at Rutgers, 10/22/22 Long Reception .25; at Rutgers, 10/22/22 Long Reception .38; Idaho, 9/10/22 Long Punt Return .38; Idaho, 9/10/22 Long Punt Return .38; Idaho, 9/10/22 Long Punt Return .38; Idaho, 9/10/22 Lickoff Return Yards .14; at Rutgers, 10/22/22 Kickoff Return Taylor .14; Rutgers, 10/22/22 Long Kickoff Return .33; at Rutgers, 10/22/22 Long Kickoff Return .33; at Rutgers, 10/22/22 Long Kickoff Return .39; at Rutgers, 10/22/22 #14 JACK TUTTLE, OB .10; Penn State, 11/5/22 Rushing Yards .26; vs. Ole Miss, 1/2/21 Long Rush .15; Penn State, 11/5/22 Rushing Yards .26; vs. Ole Miss, 1/2/21 Long Rush .15; Penn State, 10/16/21 Pass Attempts .22; at Wisconsin, 12/5/20 Long Completion .76; Idaho, 9/11/21 Total Offense .27; vs. Ole Miss, 1/2/21 Long Completion .76; Idaho, 9/11/21 Total Offense .27; vs. Ole Miss, 1/2/21 Long Completion .3; Penn State, 11/5/22 Passing Yards .26; vs. Ole Miss, 1/2/21 (26 rush, 201 pass) All-Purpose Yards .3; Penn State, 11/5/22 Pass Attempts .2; Penn State, 11/5/22 Pass Attempts .3; Penn State, 11/5/22 Pass Attempts .3; Penn State, 11/5/22 Passing Yards .3; Penn State, 11/5/22 Pass Attempts .3; Penn State, 11/5/22 Passing Yards .3; Penn State, 11/5/		
#12 JAYLIN LUCAS, RB Carries		
Carries 7 (2x); Last: Penn State, 11/5/22 Rushing Yards 45; Michigan, 10/8/22 Rushing TDS 1; Penn State, 11/5/22 Long Rush 39; Michigan, 10/8/22 Receptions 3 (2x); Last: at Rutgers, 10/22/22 Reception 25; at Rutgers, 10/22/22 Long Reception 25; at Rutgers, 10/22/22 Punt Returns 1; Idaho, 9/10/22 Punt Return Yards 38; Idaho, 9/10/22 Long Punt Return 38; Idaho, 9/10/22 Kickoff Return 3; at Rutgers, 10/22/22 Kickoff Return Yards 124; at Rutgers, 10/22/22 Kickoff Return Touchdowns 1; at Rutgers, 10/22/22 Long Kickoff Return 93; at Rutgers, 10/22/22 MI-Purpose Yards 190; at Rutgers, 10/22/22 Mal-Purpose Yards 190; at Rutgers, 10/22/22 Mal-Purpose Yards 26; vs. 0le Miss, 1/2/21 Long Rush 15; Penn State, 11/5/22 Rushing Yards 26; vs. 0le Miss, 1/2/21 Long Rush 15; Penn State, 10/16/21 Passing Yards 20; vs. 0le Miss, 1/2/21 Passing TDs 2; at Wisconsin, 12/5/20		,
Rushing Yards	Carries	7 (2x): Last: Penn State 11/5/22
Long Rush 39; Michigan, 10/8/22		
Receptions 3 (2x); Last: at Rutgers, 10/22/22 Receiving Yards 39; at Rutgers, 10/22/22 Long Reception 25; at Rutgers, 10/22/22 Punt Returns 1; Idaho, 9/10/22 Punt Return Yards 38; Idaho, 9/10/22 Long Punt Return 38; Idaho, 9/10/22 Long Punt Return 38; Idaho, 9/10/22 Kickoff Return 38; Idaho, 9/10/22 Kickoff Return Yards 124; at Rutgers, 10/22/22 Kickoff Return Touchdowns 1; at Rutgers, 10/22/22 Long Kickoff Return 93; at Rutgers, 10/22/22 Long Kickoff Return 93; at Rutgers, 10/22/22 Long Kickoff Return 93; at Rutgers, 10/22/22 All-Purpose Yards 190; at Rutgers, 10/22/22 H14 JACK TUTTLE, UB 10; Penn State, 11/5/22 Rushing Yards 26; vs. Ole Miss, 1/2/21 Long Rush 15; Penn State, 11/5/22 Rushing Yards 28; Michigan State, 10/16/21 Pass Attempts 52; Michigan State, 10/16/21 Passing TDs 2; at Wisconsin, 12/5/20 Long Completion 76; Idaho, 9/11/21 Total Offense 227; vs. Ole Miss, 1/2/21 Long Completion 76; Idaho, 9/11/21 Total Offense 227; vs. Ole Miss, 1/2/21 Long Rush 26; vs. Ole Miss, 1/2/21 Long Completion 76; Idaho, 9/11/22 Rushing Yards 26; vs. Ole Miss, 1/2/21 Long Completion 76; Idaho, 9/11/22 Long Completion 76; Idaho, 9/11/22 Total Offense 227; vs. Ole Miss, 1/2/21 Long Completion 3; Penn State, 11/5/22 Rushing Yards 3; Penn State, 11/5/22		
Receiving Yards 39; at Rutgers, 10/22/22 Long Reception 25; at Rutgers, 10/22/22 Punt Returns 1; Idaho, 9/10/22 Punt Return Yards 38; Idaho, 9/10/22 Long Punt Return 38; Idaho, 9/10/22 Kickoff Return Yards 3; at Rutgers, 10/22/22 Kickoff Return Yards 124; at Rutgers, 10/22/22 Kickoff Return Touchdowns 1; at Rutgers, 10/22/22 Long Kickoff Return 93; at Rutgers, 10/22/22 Long Kickoff Return 93; at Rutgers, 10/22/22 Long Kickoff Return 93; at Rutgers, 10/22/22 H14 JACK TUTTLE, QB 10; Penn State, 11/5/22 Rushing Yards 26; vs. Ole Miss, 1/2/21 Long Rush 15; Penn State, 11/5/22 Rushing Yards 28; Michigan State, 10/16/21 Passing Yards 201; vs. Ole Miss, 1/2/21 Passing TDs 2; at Wisconsin, 12/5/20 Long Completion 76; Idaho, 9/11/21 Total Offense 227; vs. Ole Miss, 1/2/21 (26 rush, 201 pass) All-Purpose Yards 26; vs. Ole Miss, 1/2/21 (26 rush, 201 pass) All-Purpose Yards 26; vs. Ole Miss, 1/2/21 (27 pass) All-Purpose Yards 26; vs. Ole Miss, 1/2/21 (27 pass) All-Purpose Yards 27; Penn State, 11/5/22 Rushing Yards 28; Penn State, 11/5/22 Rushing Yards 3; Penn State, 11/5/22 Pass Attempts 3; Penn State, 11/5/22 Rushing Yards 3; Penn State, 11/5/22 Pass Attempts 3; Penn State, 11/5/22 Rushing Yards 3; Penn State, 11/5/22 Passing Yards 3; Penn State, 11/5/22 Rushing State, 10/6/21 Receiving T	Long Rush	39; Michigan, 10/8/22
Long Reception 25; at Rutgers, 10/22/22 Punt Returns 1; Idaho, 9/10/22 Punt Return Yards 38; Idaho, 9/10/22 Long Punt Return 38; Idaho, 9/10/22 Kickoff Return 38; Idaho, 9/10/22 Kickoff Return Yards 124; at Rutgers, 10/22/22 Kickoff Return Touchdowns 1; at Rutgers, 10/22/22 Kickoff Return Touchdowns 1; at Rutgers, 10/22/22 Long Kickoff Return 93; at Rutgers, 10/22/22 Long Rush 190; at Rutgers, 10/22/22 Long Rush 15; Penn State, 11/5/22 Long Rush 15; Penn State, 11/5/22 Long Rush 15; Penn State, 10/16/21 Pass Attempts 52; Michigan State, 10/16/21 Pass Attempts 52; Michigan State, 10/16/21 Passing Yards 201; vs. Ole Miss, 1/2/21 Long Completion 76; Idaho, 9/11/21 Total Offense 227; vs. Ole Miss, 1/2/21 (26 rush, 201 pass) All-Purpose Yards 26; vs. Ole Miss, 1/2/21 (26 rush, 201 pass) All-Purpose Yards 26; vs. Ole Miss, 1/2/21 Rushing Yards 27; Penn State, 11/5/22 Rushing Yards 3; Penn State, 11/5/22 Pass Attempts 6; Penn State, 11/5/22 Pass Attempts 6; Penn State, 11/5/22 Pass Attempts 7; at Purdue, 11/27/21 Rushing Yards 3; Penn State, 11/5/22 Long Completion 9; Penn State, 11/5/22 Long Completion 9; Penn State, 11/20/21 Long Rush 16; at Purdue, 11/27/21 Passing Yards 147; at Purdue, 11/27/21 Passing Yards 29; Minnesota, 11/20/21 Long Completion 29; Minnesota, 11/20/21 Long Completion 29; Minnesota, 11/20/21 Long Completion 44; at Rutgers, 10/22/22 Receiving TDs 1;		
Punt Return S		
Punt Return Yards .38; Idaho, 9/10/22 Long Punt Return .38; Idaho, 9/10/22 Kickoff Returns .3; at Rutgers, 10/22/22 Kickoff Return Yards .124; at Rutgers, 10/22/22 Kickoff Return Touchdowns .1; at Rutgers, 10/22/22 Long Kickoff Return .93; at Rutgers, 10/22/22 All-Purpose Yards .190; at Rutgers, 10/22/22 #14 JACK TUTTLE, QB Carries .10; Penn State, 11/5/22 Rushing Yards .26; vs. Ole Miss, 1/2/21 Long Rush .15; Penn State, 10/16/21 Pass Attempts .52; Michigan State, 10/16/21 Passing Yards .201; vs. Ole Miss, 1/2/21 Passing TDs .2; at Wisconsin, 12/5/20 Long Completion .76; Idaho, 9/11/21 Total Offense .227; vs. Ole Miss, 1/2/21 #15 BRENDAN SORSBY, QB .26; vs. Ole Miss, 1/2/21 #15 BRENDAN SORSBY, QB .26; vs. Ole Miss, 1/2/22 Rushing Yards .2; Penn State, 11/5/22 Rushing Yards .3; Penn State, 11/5/22 Pass Attempts .6; Penn State, 11/5/22 Passing Yards .27; Minnesota, 11/20/21	• .	
Long Punt Return		
Kickoff Return 3; at Rutgers, 10/22/22 Kickoff Return Yards 124; at Rutgers, 10/22/22 Kickoff Return Touchdowns 1; at Rutgers, 10/22/22 Long Kickoff Return 93; at Rutgers, 10/22/22 All-Purpose Yards 190; at Rutgers, 10/22/22 #14 JACK TUTTLE, QB Carries 10; Penn State, 11/5/22 Rushing Yards 26; vs. Ole Miss, 1/2/21 Long Rush 15; Penn State, 10/16/21 Pass Attempts 52; Michigan State, 10/16/21 Passing Yards 201; vs. Ole Miss, 1/2/21 Passing TDs 2; at Wisconsin, 12/5/20 Long Completion 76; Idaho, 9/11/21 Total Offense 227; vs. Ole Miss, 1/2/21 #15 BRENDAN SORSBY, QB 26; vs. Ole Miss, 1/2/21 #15 BRENDAN SORSBY, QB 26; vs. Ole Miss, 1/2/21 #15 BRENDAN SORSBY, QB 27; Penn State, 11/5/22 Completions 3; Penn State, 11/5/22 Pass Attempts 6; Penn State, 11/5/22 Pass Attempts 6; Penn State, 11/5/22 Pass Attempts 7; at Purdue, 11/27/21 Rushing Yards 27; Minnesota, 11/20/21 L		
Kickoff Return Yards 124; at Rutgers, 10/22/22 Kickoff Return Touchdowns 1; at Rutgers, 10/22/22 Long Kickoff Return 93; at Rutgers, 10/22/22 All-Purpose Yards 190; at Rutgers, 10/22/22 #14 JACK TUTTLE, QB 10; Penn State, 11/5/22 Carries 10; Penn State, 11/5/22 Rushing Yards 26; vs. Ole Miss, 1/2/21 Long Rush 15; Penn State, 10/16/21 Pass Attempts 52; Michigan State, 10/16/21 Passing Yards 201; vs. Ole Miss, 1/2/21 Passing TDs 2; at Wisconsin, 12/5/20 Long Completion 76; Idaho, 9/11/21 Total Offense 227; vs. Ole Miss, 1/2/21 #15 BRENDAN SORSBY, QB 26; vs. Ole Miss, 1/2/21 #15 BRENDAN SORSBY, QB 26; vs. Ole Miss, 1/2/21 ***Completions 3; Penn State, 11/5/22 **Pass Attempts 6; Penn State, 11/5/22 **Pass Attempts 6; Penn State, 11/5/22 **Passing Yards 8; Penn State, 11/5/22 **Carries 7; at Purdue, 11/27/21 **Rushing Yards 27; Minnesota, 11/20/21 **Completions 16; at Purdue, 11/27/21<	•	
Kickoff Return Touchdowns 1; at Rutgers, 10/22/22 Long Kickoff Return 93; at Rutgers, 10/22/22 All-Purpose Yards 190; at Rutgers, 10/22/22 #14 JACK TUTTLE, QB Carries 10; Penn State, 11/5/22 Rushing Yards 26; vs. Ole Miss, 1/2/21 Long Rush 15; Penn State, 10/16/21 Pass Attempts 52; Michigan State, 10/16/21 Pass Attempts 52; Michigan State, 10/16/21 Passing Yards 201; vs. Ole Miss, 1/2/21 Passing TDs 2; at Wisconsin, 12/5/20 Long Completion 76; Idaho, 9/11/21 Total Offense 227; vs. Ole Miss, 1/2/21 #15 BRENDAN SORSBY, QB 26; vs. Ole Miss, 1/2/21 Carries 2; Penn State, 11/5/22 Rushing Yards 2; Penn State, 11/5/22 Pass Attempts 6; Penn State, 11/5/22 Pass Attempts 6; Penn State, 11/5/22 Passing Yards 8; Penn State, 11/5/22 Long Completion 9; Penn State, 11/5/22 #16 GRANT GREMEL, QB Carries 7; at Purdue, 11/27/21 Rushing Yards 27; Minnesota, 11/20/21		
All-Purpose Yards		
#14 JACK TUTTLE, QB Carries	Long Kickoff Return	93; at Rutgers, 10/22/22
Carries 10; Penn State, 11/5/22 Rushing Yards 26; vs. Ole Miss, 1/2/21 Long Rush 15; Penn State, 11/5/22 Completions 28; Michigan State, 10/16/21 Pass Attempts 52; Michigan State, 10/16/21 Passing Yards 201; vs. Ole Miss, 1/2/21 Passing TDs 2; at Wisconsin, 12/5/20 Long Completion 76; Idaho, 9/11/21 Total Offense 227; vs. Ole Miss, 1/2/21 #15 BRENDAN SORSBY, QB 26; vs. Ole Miss, 1/2/21 Carries 2; Penn State, 11/5/22 Rushing Yards minus-8; Penn State, 11/5/22 Rushing Yards 3; Penn State, 11/5/22 Pass Attempts 6; Penn State, 11/5/22 Passing Yards 8; Penn State, 11/5/22 Long Completion 9; Penn State, 11/5/22 #16 GRANT GREMEL, QB 27; Minnesota, 11/20/21 Carries 7; at Purdue, 11/27/21 Rushing Yards 27; Minnesota, 11/20/21 Long Rush 18; Minnesota, 11/20/21 Completions 16; at Purdue, 11/27/21 Pass Attempts 30; at Purdue, 11/27/21 Passing TDs	All-Purpose Yards	190; at Rutgers, 10/22/22
Rushing Yards 26; vs. Ole Miss, 1/2/21 Long Rush 15; Penn State, 11/5/22 Completions 28; Michigan State, 10/16/21 Pass Attempts 52; Michigan State, 10/16/21 Passing Yards 201; vs. Ole Miss, 1/2/21 Passing TDs 2; at Wisconsin, 12/5/20 Long Completion 76; Idaho, 9/11/21 Total Offense 227; vs. Ole Miss, 1/2/21 #15 BRENDAN SORSBY, QB 26; vs. Ole Miss, 1/2/21 Carries 2; Penn State, 11/5/22 Rushing Yards minus-8; Penn State, 11/5/22 Rushing Yards 3; Penn State, 11/5/22 Pass Attempts 6; Penn State, 11/5/22 Passing Yards 8; Penn State, 11/5/22 Long Completion 9; Penn State, 11/5/22 #16 GRANT GREMEL, QB 27; Minnesota, 11/20/21 Carries 7; at Purdue, 11/27/21 Rushing Yards 27; Minnesota, 11/20/21 Long Rush 18; Minnesota, 11/20/21 Completions 16; at Purdue, 11/27/21 Pass Attempts 30; at Purdue, 11/27/21 Passing TDs 1; Minnesota, 11/20/21 Long Completion <th>#14 JACK TUTTLE, QB</th> <th></th>	#14 JACK TUTTLE, QB	
Long Rush 15; Penn State, 11/5/22 Completions 28; Michigan State, 10/16/21 Pass Attempts 52; Michigan State, 10/16/21 Passing Yards 201; vs. Ole Miss, 1/2/21 Passing TDs 2; at Wisconsin, 12/5/20 Long Completion 76; Idaho, 9/11/21 Total Offense 227; vs. Ole Miss, 1/2/21 // 26 rush, 201 pass All-Purpose Yards 26; vs. Ole Miss, 1/2/21 #15 BRENDAN SORSBY, QB Carries 2; Penn State, 11/5/22 Rushing Yards minus-8; Penn State, 11/5/22 Completions 3; Penn State, 11/5/22 Pass Attempts 6; Penn State, 11/5/22 Passing Yards 8; Penn State, 11/5/22 Long Completion 9; Penn State, 11/5/22 #16 GRANT GREMEL, QB Carries 7; at Purdue, 11/27/21 Rushing Yards 27; Minnesota, 11/20/21 Long Rush 18; Minnesota, 11/20/21 Completions 16; at Purdue, 11/27/21 Pass Attempts 30; at Purdue, 11/27/21 Passing TDs 1; Minnesota, 11/20/21 Long Completion 29; Minne		
Completions 28; Michigan State, 10/16/21 Pass Attempts 52; Michigan State, 10/16/21 Passing Yards 201; vs. Ole Miss, 1/2/21 Passing TDS 2; at Wisconsin, 12/5/20 Long Completion 76; Idaho, 9/11/21 Total Offense 227; vs. Ole Miss, 1/2/21 (26 rush, 201 pass) All-Purpose Yards 26; vs. Ole Miss, 1/2/21 #15 BRENDAN SORSBY, QB Carries 2; Penn State, 11/5/22 Rushing Yards minus-8; Penn State, 11/5/22 Pass Attempts 6; Penn State, 11/5/22 Pass Attempts 6; Penn State, 11/5/22 Passing Yards 8; Penn State, 11/5/22 Long Completion 9; Penn State, 11/5/22 #16 GRANT GREMEL, QB Carries 7; at Purdue, 11/27/21 Rushing Yards 27; Minnesota, 11/20/21 Long Rush 18; Minnesota, 11/20/21 Completions 16; at Purdue, 11/27/21 Pass Attempts 30; at Purdue, 11/27/21 Passing TDs 1; Minnesota, 11/20/21 Long Completion 29; Minnesota, 11/20/21 Long Completion 29; Minnesota, 11/20/21 Total Offense 99; at Purdue, 11/27/21 Total Offense 99; at Purdue, 11/27/21 Total Offense 39; at Purdue, 11/20/21 Total Offense 39; at Purdue, 11/27/21 Total Offense 39; at Purdue, 11/27/21 Total Offense 39; at Purdue, 11/27/21 Receptions 4; Michigan State, 10/16/21 Receptions 4; Michigan S		
Pass Attempts 52; Michigan State, 10/16/21 Passing Yards 201; vs. Ole Miss, 1/2/21 Passing TDs 2; at Wisconsin, 12/5/20 Long Completion 76; Idaho, 9/11/21 Total Offense 227; vs. Ole Miss, 1/2/21 (26 rush, 201 pass) All-Purpose Yards All-Purpose Yards 26; vs. Ole Miss, 1/2/21 #15 BRENDAN SORSBY, QB 2; Penn State, 11/5/22 Carries 2; Penn State, 11/5/22 Rushing Yards 3; Penn State, 11/5/22 Pass Attempts 6; Penn State, 11/5/22 Passing Yards 8; Penn State, 11/5/22 Long Completion 9; Penn State, 11/5/22 #16 GRANT GREMEL, QB 27; Minnesota, 11/20/21 Carries 7; at Purdue, 11/27/21 Rushing Yards 27; Minnesota, 11/20/21 Long Rush 18; Minnesota, 11/20/21 Completions 16; at Purdue, 11/27/21 Pass Attempts 30; at Purdue, 11/27/21 Passing TDs 1; Minnesota, 11/20/21 Long Completion 29; Minnesota, 11/20/21 Total Offense 99; at Purdue, 11/27/21 Indicate Purdue, 11		
Passing Yards 201; vs. Ole Miss, 1/2/21 Passing TDs 2; at Wisconsin, 12/5/20 Long Completion 76; Idaho, 9/11/21 Total Offense 227; vs. Ole Miss, 1/2/21 (26 rush, 201 pass) All-Purpose Yards 26; vs. Ole Miss, 1/2/21 #15 BRENDAN SORSBY, QB Carries 2; Penn State, 11/5/22 Rushing Yards minus-8; Penn State, 11/5/22 Pass Attempts 6; Penn State, 11/5/22 Passing Yards 8; Penn State, 11/5/22 Long Completion 9; Penn State, 11/5/22 #16 GRANT GREMEL, QB Carries 7; at Purdue, 11/27/21 Rushing Yards 27; Minnesota, 11/20/21 Long Rush 18; Minnesota, 11/20/21 Completions 16; at Purdue, 11/27/21 Pass Attempts 30; at Purdue, 11/27/21 Passing TDs 1; Minnesota, 11/20/21 Long Completion 29; Minnesota, 11/20/21 Total Offense 99; at Purdue, 11/27/21 Passing TDs 1; Minnesota, 11/20/21 Total Offense 99; at Purdue, 11/27/21 **Instruction of the pass of the pass of the p		
Long Completion .76; Idaho, 9/11/21 Total Offense .227; vs. Ole Miss, 1/2/21 (26 rush, 201 pass) All-Purpose Yards .26; vs. Ole Miss, 1/2/21 #15 BRENDAN SORSBY, QB Carries .2; Penn State, 11/5/22 Rushing Yards minus-8; Penn State, 11/5/22 Completions .3; Penn State, 11/5/22 Pass Attempts .6; Penn State, 11/5/22 Passing Yards .8; Penn State, 11/5/22 Long Completion .9; Penn State, 11/5/22 #16 GRANT GREMEL, QB .7; at Purdue, 11/27/21 Rushing Yards .27; Minnesota, 11/20/21 Long Rush .18; Minnesota, 11/20/21 Completions .16; at Purdue, 11/27/21 Pass Attempts .30; at Purdue, 11/27/21 Passing Yards .147; at Purdue, 11/27/21 Passing TDs .1; Minnesota, 11/20/21 Long Completion .29; Minnesota, 11/20/21 Total Offense .99; at Purdue, 11/27/21 Passing TDs .1; Minnesota, 11/20/21 Long Completion .29; Minnesota, 11/20/21 Total Offense .99; at Purdue, 11/27/21 (minus-48 rush,		
Total Offense 227; vs. Ole Miss, 1/2/21 (26 rush, 201 pass) All-Purpose Yards 26; vs. Ole Miss, 1/2/21 #15 BRENDAN SORSBY, QB Carries 2; Penn State, 11/5/22 Rushing Yards minus-8; Penn State, 11/5/22 Completions 3; Penn State, 11/5/22 Pass Attempts 6; Penn State, 11/5/22 Passing Yards 8; Penn State, 11/5/22 Long Completion 9; Penn State, 11/5/22 #16 GRANT GREMEL, QB Carries 7; at Purdue, 11/27/21 Rushing Yards 27; Minnesota, 11/20/21 Long Rush 18; Minnesota, 11/20/21 Completions 16; at Purdue, 11/27/21 Pass Attempts 30; at Purdue, 11/27/21 Passing Yards 147; at Purdue, 11/27/21 Passing TDs 1; Minnesota, 11/20/21 Long Completion 29; Minnesota, 11/20/21 Total Offense 99; at Purdue, 11/27/21 (minus-48 rush, 147 pass) 27; Minnesota, 11/20/21 #18 JAVON SWINTON, WR Receptions 4; Michigan State, 10/16/21 Receiving Yards 41; at Rutgers, 10/22/22 Rece	Passing TDs	2; at Wisconsin, 12/5/20
(26 rush, 201 pass)	Long Completion	76; Idaho, 9/11/21
#15 BRENDAN SORSBY, QB Carries	Total Offense	
#15 BRENDAN SORSBY, QB Carries 2; Penn State, 11/5/22 Rushing Yards minus-8; Penn State, 11/5/22 Completions 3; Penn State, 11/5/22 Pass Attempts 6; Penn State, 11/5/22 Passing Yards 8; Penn State, 11/5/22 Long Completion 9; Penn State, 11/5/22 #16 GRANT GREMEL, QB Carries 7; at Purdue, 11/27/21 Rushing Yards 27; Minnesota, 11/20/21 Long Rush 18; Minnesota, 11/20/21 Completions 16; at Purdue, 11/27/21 Pass Attempts 30; at Purdue, 11/27/21 Passing Yards 147; at Purdue, 11/27/21 Passing TDs 15; Minnesota, 11/20/21 Long Completion 29; Minnesota, 11/20/21 Long Completion 29; Minnesota, 11/20/21 Total Offense 99; at Purdue, 11/27/21 Total Offense 99; at Purdue, 11/27/21 #18 JAVON SWINTON, WR Receptions 4; Michigan State, 10/16/21 Receiving Yards 41; at Rutgers, 10/22/22 Receiving TDs 1; Idaho, 9/11/21	All Durnosa Varde	
Carries 2; Penn State, 11/5/22 Rushing Yards minus-8; Penn State, 11/5/22 Completions 3; Penn State, 11/5/22 Pass Attempts 6; Penn State, 11/5/22 Passing Yards 8; Penn State, 11/5/22 Long Completion 9; Penn State, 11/5/22 #16 GRANT GREMEL, QB Carries 7; at Purdue, 11/27/21 Rushing Yards 27; Minnesota, 11/20/21 Long Rush 18; Minnesota, 11/20/21 Completions 16; at Purdue, 11/27/21 Pass Attempts 30; at Purdue, 11/27/21 Passing Yards 147; at Purdue, 11/27/21 Passing TDs 1; Minnesota, 11/20/21 Long Completion 29; Minnesota, 11/20/21 Total Offense 99; at Purdue, 11/27/21 (minus-48 rush, 147 pass) All-Purpose Yards 27; Minnesota, 11/20/21 #18 JAVON SWINTON, WR Receptions 4; Michigan State, 10/16/21 Receiving Yards 41; at Rutgers, 10/22/22 Receiving TDs 1; Idaho, 9/11/21	•	
Rushing Yards minus-8; Penn State, 11/5/22 Completions 3; Penn State, 11/5/22 Pass Attempts 6; Penn State, 11/5/22 Passing Yards 8; Penn State, 11/5/22 Long Completion 9; Penn State, 11/5/22 #16 GRANT GREMEL, QB Carries 7; at Purdue, 11/27/21 Rushing Yards 27; Minnesota, 11/20/21 Long Rush 16; at Purdue, 11/27/21 Pass Attempts 30; at Purdue, 11/27/21 Passing Yards 147; at Purdue, 11/27/21 Passing TDs 1; Minnesota, 11/20/21 Long Completion 29; Minnesota, 11/20/21 Total Offense 99; at Purdue, 11/27/21 (minus-48 rush, 147 pass) All-Purpose Yards All-Purpose Yards 27; Minnesota, 11/20/21 #18 JAVON SWINTON, WR Receptions 4; Michigan State, 10/16/21 Receiving Yards 41; at Rutgers, 10/22/22 Receiving TDs 1; Idaho, 9/11/21	#15 BKENDAN SUKSBY, UB	2: Penn State 11/5/22
Pass Attempts .6; Penn State, 11/5/22 Passing Yards .8; Penn State, 11/5/22 Long Completion .9; Penn State, 11/5/22 #16 GRANT GREMEL, OB Carries .7; at Purdue, 11/27/21 Rushing Yards .27; Minnesota, 11/20/21 Long Rush .18; Minnesota, 11/20/21 Completions .16; at Purdue, 11/27/21 Pass Attempts .30; at Purdue, 11/27/21 Passing Yards .147; at Purdue, 11/27/21 Passing TDs .1; Minnesota, 11/20/21 Long Completion .29; Minnesota, 11/20/21 Total Offense .99; at Purdue, 11/27/21 (minus-48 rush, 147 pass) All-Purpose Yards All-Purpose Yards .27; Minnesota, 11/20/21 #18 JAVON SWINTON, WR Receptions .4; Michigan State, 10/16/21 Receiving Yards .41; at Rutgers, 10/22/22 Receiving TDs .1; Idaho, 9/11/21		
Pass Attempts .6; Penn State, 11/5/22 Passing Yards .8; Penn State, 11/5/22 Long Completion .9; Penn State, 11/5/22 #16 GRANT GREMEL, OB Carries .7; at Purdue, 11/27/21 Rushing Yards .27; Minnesota, 11/20/21 Long Rush .18; Minnesota, 11/20/21 Completions .16; at Purdue, 11/27/21 Pass Attempts .30; at Purdue, 11/27/21 Passing Yards .147; at Purdue, 11/27/21 Passing TDs .1; Minnesota, 11/20/21 Long Completion .29; Minnesota, 11/20/21 Total Offense .99; at Purdue, 11/27/21 (minus-48 rush, 147 pass) All-Purpose Yards All-Purpose Yards .27; Minnesota, 11/20/21 #18 JAVON SWINTON, WR Receptions .4; Michigan State, 10/16/21 Receiving Yards .41; at Rutgers, 10/22/22 Receiving TDs .1; Idaho, 9/11/21	Completions	3: Penn State 11/5/22
Long Completion .9; Penn State, 11/5/22 #16 GRANT GREMEL, QB Carries .7; at Purdue, 11/27/21 Rushing Yards .27; Minnesota, 11/20/21 Long Rush .18; Minnesota, 11/20/21 Completions .16; at Purdue, 11/27/21 Pass Attempts .30; at Purdue, 11/27/21 Passing Yards .147; at Purdue, 11/27/21 Passing TDs .1; Minnesota, 11/20/21 Long Completion .29; Minnesota, 11/20/21 Total Offense .99; at Purdue, 11/27/21 (minus-48 rush, 147 pass) All-Purpose Yards All-Purpose Yards .27; Minnesota, 11/20/21 #18 JAVON SWINTON, WR Receptions .4; Michigan State, 10/16/21 Receiving Yards .41; at Rutgers, 10/22/22 Receiving TDs .1; Idaho, 9/11/21		
#16 GRANT GREMEL, OB Carries		
Carries .7; at Purdue, 11/27/21 Rushing Yards .27; Minnesota, 11/20/21 Long Rush .18; Minnesota, 11/20/21 Completions .16; at Purdue, 11/27/21 Pass Attempts .30; at Purdue, 11/27/21 Passing Yards .147; at Purdue, 11/27/21 Passing TDs .1; Minnesota, 11/20/21 Long Completion .29; Minnesota, 11/20/21 Total Offense .99; at Purdue, 11/27/21 (minus-48 rush, 147 pass) All-Purpose Yards .27; Minnesota, 11/20/21 #18 JAVON SWINTON, WR Receptions .4; Michigan State, 10/16/21 Receptions .41; at Rutgers, 10/22/22 Receiving Yards .41; at Rutgers, 10/22/22 Receiving TDs .1; Idaho, 9/11/21	Long Completion	9; Penn State, 11/5/22
Rushing Yards 27; Minnesota, 11/20/21 Long Rush 18; Minnesota, 11/20/21 Completions 16; at Purdue, 11/27/21 Pass Attempts 30; at Purdue, 11/27/21 Passing Yards 147; at Purdue, 11/27/21 Passing TDs 1; Minnesota, 11/20/21 Long Completion 29; Minnesota, 11/20/21 Total Offense 99; at Purdue, 11/27/21 (minus-48 rush, 147 pass) All-Purpose Yards 27; Minnesota, 11/20/21 #18 JAVON SWINTON, WR Receptions 4; Michigan State, 10/16/21 Receiving Yards 41; at Rutgers, 10/22/22 Receiving TDs 1; Idaho, 9/11/21		
Long Rush 18; Minnesota, 11/20/21 Completions 16; at Purdue, 11/27/21 Pass Attempts 30; at Purdue, 11/27/21 Passing Yards 147; at Purdue, 11/27/21 Passing TDs 1; Minnesota, 11/20/21 Long Completion 29; Minnesota, 11/20/21 Total Offense 99; at Purdue, 11/27/21 (minus-48 rush, 147 pass) All-Purpose Yards 27; Minnesota, 11/20/21 #18 JAVON SWINTON, WR Receptions 4; Michigan State, 10/16/21 Receiving Yards 41; at Rutgers, 10/22/22 Receiving TDs 1; Idaho, 9/11/21		
Completions .16; at Purdue, 11/27/21 Pass Attempts .30; at Purdue, 11/27/21 Passing Yards .147; at Purdue, 11/27/21 Passing TDs .1; Minnesota, 11/20/21 Long Completion .29; Minnesota, 11/20/21 Total Offense .99; at Purdue, 11/27/21 (minus-48 rush, 147 pass) All-Purpose Yards .27; Minnesota, 11/20/21 #18 JAVON SWINTON, WR Receptions .4; Michigan State, 10/16/21 Receiving Yards .41, at Rutgers, 10/22/22 Receiving TDs .1; Idaho, 9/11/21		
Pass Attempts 30; at Purdue, 11/27/21 Passing Yards 147; at Purdue, 11/27/21 Passing TDs 1; Minnesota, 11/20/21 Long Completion 29; Minnesota, 11/20/21 Total Offense 99; at Purdue, 11/27/21 (minus-48 rush, 147 pass) All-Purpose Yards 27; Minnesota, 11/20/21 #18 JAVON SWINTON, WR Receptions Receptions 4; Michigan State, 10/16/21 Receiving Yards 41; at Rutgers, 10/22/22 Receiving TDs 1; Idaho, 9/11/21	•	
Passing Yards 147; at Purdue, 11/27/21 Passing TDs 1; Minnesota, 11/20/21 Long Completion 29; Minnesota, 11/20/21 Total Offense 99; at Purdue, 11/27/21 (minus-48 rush, 147 pass) All-Purpose Yards 27; Minnesota, 11/20/21 #18 JAVON SWINTON, WR Receptions 4; Michigan State, 10/16/21 Receiving Yards 41; at Rutgers, 10/22/22 Receiving TDs 1; Idaho, 9/11/21		
Long Completion .29; Minnesota, 11/20/21 Total Offense .99; at Purdue, 11/27/21 (minus-48 rush, 147 pass) All-Purpose Yards .27; Minnesota, 11/20/21 #18 JAVON SWINTON, WR Receptions .4; Michigan State, 10/16/21 Receiving Yards .41; at Rutgers, 10/22/22 Receiving TDs .1; Idaho, 9/11/21	Passing Yards	147; at Purdue, 11/27/21
Total Offense		
(minus-48 rush, 147 pass) All-Purpose Yards	• .	
All-Purpose Yards27; Minnesota, 11/20/21 #18 JAVON SWINTON, WR Receptions4; Michigan State, 10/16/21 Receiving Yards41, at Rutgers, 10/22/22 Receiving TDs1; Idaho, 9/11/21	Total Offense	
#18 JAVON SWINTON, WR Receptions 4; Michigan State, 10/16/21 Receiving Yards 41; at Rutgers, 10/22/22 Receiving TDs 1; Idaho, 9/11/21	All-Purpose Yards	
Receptions 4; Michigan State, 10/16/21 Receiving Yards 41; at Rutgers, 10/22/22 Receiving TDs 1; Idaho, 9/11/21	•	
Receiving Yards 41; at Rutgers, 10/22/22 Receiving TDs 1; Idaho, 9/11/21		
•	Receiving Yards	41; at Rutgers, 10/22/22
Luny neception	-	
	Lung Reception	

#19 MALACHI HOLT-BI	ENNETT, WR
Pass Attempts	1; at Michigan, 11/6/21
Receiving Yards Receiving TDs Long Reception	
#26 JOSH HENDERSON	N, RB 13; Merer, 11/23/19*
Rushing Yards Rushing TDs Long Rush	
Receiving Yards Receiving TDs	
All-Purpose Yards	98; Mercer, 11/23/19*
#28 CHARLIE SPEGAL,	RB
Rushing Yards Long Rush	
#33 DAVID HOLLOMAN	N, RB 5; Idaho, 9/11/21
Rushing Yards	
Kick Return Yards	
All-Purpose Yards	60; Rutgers, 11/13/21
Receiving Yards	E
	R
Long Punt Return #80 CHRIS FREEMAN,	12; Penn State, 11/5/22 K
PATs Made	2; Idaho, 9/11/21
#84 AARON STEINFELI	2; Idaho, 9/11/21
Receptions	3; Maryland, 10/15/22
Receiving Yards Receiving TDs	
#88 AJ BARNER, TE	
Receptions	5; at Rutgers, 10/22/22
	76; Idaho, 9/11/21
Blocked Punts	1; Idaho, 9/11/21
#93 CHARLES CAMPBI	ELL, K 4 (2x); Last: Western Kentucky, 9/17/22
Field Goal Attempts	4 (3x); Last: Western Kentucky, 9/17/22
	6; Idaho, 9/11/21
Points Scored	
Punt Yards Punting Average Long Punt Inside 20 Inside 10	

CAREER HIGHS - DEFENSE

#O DASAN McCULLOUGH, OLB
Tackles 8; at Rutgers, 10/22/22
Solo Tackles
Tackles for Loss 2.0; Idaho, 9/10/22 Sacks 2.0; Idaho, 9/10/22
Pass Breakups
#1 DEVON MATTHEWS, DB
Tackles
Solo Tackles
Tackles for Loss
Sacks 1.0 (2x); Last: Rutgers, 11/13/21 Interceptions 1 (4x); Last: Michigan, 10/8/22
Long INT Return
Pass Breakups 2 (3x); Last: Minnesota, 11/20/21
Fumble Recoveries
#3 TIAWAN MULLEN, DB
Tackles 9; Idaho, 9/11/21 Solo Tackles 7 (2x); Last: Western Kentucky, 9/17/22
Tackles for Loss
Sacks
Interceptions
Pass Breakups 4 (2x); at Purdue, 11/30/19 Forced Fumbles 1 (4x); Last: Illinois, 9/2/22
Fumble Recoveries
#4 CAM JONES, LB
Tackles
Solo Tackles
Tackles for Loss
Sacks 2.0; Rutgers, 10/12/19 Interceptions 1 (2x); Last: UConn, 9/21/19
Long Interception Return
Forced Fumbles 1 (5x); Last: Western Kentucky, 9/17/22
Fumble Recoveries
Pass Breakups 1 (9x); Last: Idaho, 9/10/22
#5 BRADLEY JENNINGS JR., LB Tackles
Solo Tackles 6; Michigan, 10/8/22
Tackles for Loss
Sacks
Pass Breakups 3; at Rutgers, 10/22/22 Fumble Recoveries 1; Savannah State, 9/8/18*
#6 JAMES HEAD JR., DL
Tackles
Solo Tackles
Tackles for Loss1.5; Eastern Illinois, 9/7/19Sacks1.5; Eastern Illinois, 9/7/19
Pass Breakups
Forced Fumbles
Fumble Recoveries 1; at Michigan State, 11/14/20
Blocked Kicks 1; Michigan, 10/8/22
#7 CHRISTOPHER KEYS, CB
Tackles
Solo Tackles 3; Maryland, 10/15/22 Pass Breakups 1; Michigan, 10/8/22
#8 JARED CASEY, LB
Tackles 6; Mississippi State, 10/10/20*
Solo Tackles 3; Mississippi State, 10/10/20*
Tackles for Loss
#9 BRYLAN LANIER, CB Tackles 4; Illinois, 9/2/22
Solo Tackles
Tackles for Loss 1.0; Maryland, 10/15/22
Sacks 1.0; Maryland, 10/15/22
#10 MYLES JACKSON, OLB
#10 MYLES JACKSON, OLB Tackles
#10 MYLES JACKSON, OLB Tackles 3 (2x); Last: Maryland, 10/15/22 Solo Tackles 3 (2x); Last: Maryland, 10/15/22
#10 MYLES JACKSON, OLB Tackles
#10 MYLES JACKSON, OLB Tackles 3 (2x); Last: Maryland, 10/15/22 Solo Tackles 3 (2x); Last: Maryland, 10/15/22 Tackles for Loss 1.0 (2x); Last: Maryland, 10/15/22 Sacks 1.0; at Arizona, 10/9/21* Interceptions 1; Western Kentucky, 9/17/22
#10 MYLES JACKSON, OLB Tackles 3 (2x); Last: Maryland, 10/15/22 Solo Tackles 3 (2x); Last: Maryland, 10/15/22 Tackles for Loss 1.0 (2x); Last: Maryland, 10/15/22 Sacks 1.0; at Arizona, 10/9/21*

#12 LEM WATLEY-NEELY, DB	ı
Tackles 2; Penn State, 11/5/22	
Solo Tackles	
#14 KAIDEN TURNER, LB	
Tackles	
Solo Tackles 1; Penn State, 11/5/22	
Tackles for Loss 0.5; Penn State, 11/5/22	
#15 PHILLIP DUNNAM, DB	
Tackles 2; Penn State, 11/5/22 Solo Tackles 1; Penn State, 11/5/22	
Pass Breakups	
#16 JORDAN GRIER, DB	
Tackles	
Solo Tackles	
Tackle for Loss0.5; Penn State, 11/5/22	
#17 JONATHAN HAYNES, DB	
Tackles	
Solo Tackles	
Tackles for Loss	
Pass Breakups	
Forced Fumbles	
#19 JOSH SANGUINETTI, DB	
Tackles 6; Illinois, 9/2/22	
Solo Tackles 4; Cincinnati, 9/18/21	
Fumble Recoveries	
Interceptions1; Michigan State, 10/16/21Pass Breakups1 (6x); Last: Illinois, 9/2/22	
•	
#20 LOUIS MOORE, DB	
Tackles 4; Michigan, 10/8/22 Solo Tackles 3; Michigan, 10/8/22	
Tackles for Loss 1.0; at Nebraska, 10/1/22	
Sacks	
Forced Fumbles	
#21 NOAH PIERRE, DB	
Tackles	
Solo Tackles 8; Michigan State, 10/16/21 Tackles for Loss 2.0; at Nebraska, 10/1/22	
Sacks 2.0; at Nebraska, 10/1/22	
Interceptions 1; Michigan State, 10/16/21	
Pass Breakups 1 (5x); Last: Western Kentucky, 9/17/22	
Forced Fumbles 1 (2x); Last: Western Kentucky, 9/17/22 Fumble Recoveries 1; Illinois, 9/2/22	
Blocked Punts 1; Idaho, 9/11/21	
#23 JAYLIN WILLIAMS, DB	
Tackles 8; Idaho, 9/10/22 Solo Tackles 6 (3x); Last: Idaho, 9/10/22	
Tackles for Loss	
Sacks	
Interceptions	
Long INT Return	
Pass Breakups 3; at Michigan, 11/6/21 Fumble Recoveries 1; Illinois, 9/2/22	
Blocked Field Goals 1; Western Kentucky, 9/17/22	
#24 BRYSON BONDS, DB Tackles	
Solo Tackles	
#31 BRYANT FITZGERALD, DB Tackles	
Solo Tackles	
Tackles for Loss	
Sacks 1.0; at Michigan, 11/6/21	
Interceptions	
Long INT Return 9; at Ohio State, 10/6/18 Pass Breakups 2; at Michigan State, 9/28/19	
Forced Fumbles	
Fumble Recoveries	
	- 1

#41 BEAU ROBBINS, DL
Tackles
Solo Tackles 2; Illinois, 9/2/22
Tackles for Loss
Sacks
#43 MATT HOHLT, LB
Tackles
Solo Tackles 3; at Rutgers, 10/22/22
Tackles for Loss
#44 AARON CASEY, LB
Tackles
Solo Tackles
Tackles for Loss
Sacks 1.0 (3x); Last: Maryland, 10/15/22 Forced Fumbles 2; Maryland, 10/15/22
Pass Breakups 1; Michigan, 10/8/22
#46 ISAIAH JONES, LB Tackles 1; Penn State, 11/5/22
Solo Tackles
#47 JH TEVIS, DL
Tackles 10; at UCLA, 11/15/20 Tackles for Loss 2.5; Nevada, 9/4/21
Sacks 2.0; Stanford, 11/27/20
Pass Breakups 1 (4x); Last: Western Kentucky, 9/17/22
#50 SIO NOFOAGATOTO'A, DL
Tackles
Solo Tackles
Tackles for Loss
Pass Breakups 1; at Rutgers, 10/31/20
#51 PATRICK LUCAS JR., DL
Tackles
Solo Tackles
Tackle For Loss0.5; at Rutgers, 10/22/22
#55 VENSON SNEED JR., DL
Tackles
Solo Tackles
#91 LeDARRIUS COX, DL
Tackles
Solo Tackles
Tackle For Loss
#92 ALFRED BRYANT, DL
Tackles
Solo Tackles
Sacks 1.0 (2x); Last: Penn State, 11/5/22
Forced Fumbles
Fumble Recoveries 1 (2x); Last: Northwestern, 11/2/19
Pass Breakups 1 (3x); Last: at Nebraska, 10/1/22
#94 DEMARCUS ELLIOTT, DL
Tackles
Solo Tackles 4 (3x); Last: at Michigan State, 9/28/19
Tackles for Loss
Sacks
Forced Fumbles
Pass Breakups
#95 SEAN WRACHER, LS
Tackles
#98 COOPER JONES, DL
Tackles
Solo Tackles
#99 NICK JAMES, DL
Tables 0.0000
Tackles 2; Illinois, 9/2/22



2022 SEASON

2022

Season: Started seven games ... selected as a team captain.

Illinois (9/2): Caught four passes for 25 yards. Idaho (9/10): Had three catches for 57 yards and one touchdown ... hauled in a 43-yard touchdown reception, with 25 yards coming after the catch. Western Kentucky (9/17): Caught two passes for four yards. at Cincinnati (9/24): Made one catch for 12 yards. at Nebraska (10/1): Caught three balls for 23 yards. at Rutgers (10/22): Caught five balls for 11 yards ... first career game with five-or-more catches. Penn State (11/5): Made two catches for 24 yards ... hauled in an 11-yard touchdown in the first guarter.

BARNER'S CAREER STATS - RECEIVING

	GP/GS	Rec	Yds	YPR	YPG	TD	Long	High	
2020	8/-	-	-	-	-	-	-	-	
2021	12/1	14	162	11.6	13.5	1	76-IDA	76-IDA	
2022	7/7	20	156	7.8	22.3	2	43-IDA	43-IDA	
Totals	27/8	34	318	9.4	11.8	3	76-IDA	76-IDA	

NOTES: Owns nine career tackles, with six coming on special teams ... has one career blocked punt (Idaho, 2021), which is credited as a 13-yard punt return.

BARNER'S CAREER GAME-BY-GAME

No.	Yds	TĎ	Lg	
4	25	-	8	
3	57	1	43	
2	4	-	3	
1	12	-	12	
3	23	-	15	
-D	NP (Ir	njury)-	
-D	NP (Ir	njury)-	
5	11	-	7	
2	24	1	13	
20	156	1	43	
	Receiv	ving		
F				
F	Receiv			
F No.	Receiv Yds	TĎ	Lg	
No.	Receiv Yds 2	TD -	Lg	
No.	Receiv Yds 2	TD -	Lg	
No. 1 1 -	Receiv Yds 2 76	TD - 1 -	2 76	
No. 1 1 -	Receiv Yds 2 76	TD - 1 -	2 76	
No. 1 1 -	Receiv Yds 2 76	TD - 1 -	2 76	
No. 1 1 -	Receiv Yds 2 76	TD - 1 -	2 76	
	4 3 2 1 3 -D -D 5 2	4 25 3 57 2 4 1 12 3 23 -DNP (Ir -DNP (Ir 5 11 2 24	4 25 - 3 57 1 2 4 - 1 12 - 3 23DNP (Injury -DNP (Injury 5 11 - 2 24 1	3 57 1 43 2 4 - 3 1 12 - 12 3 23 - 15 -DNP (Injury)- -DNP (Injury)- 5 11 - 7 2 24 1 13



3 31

15

29

14 162 1

24

2022 SEASON

Rutgers Minnesota

at Purdue

Totals

Season: Appeared in all nine games ... played on special teams in each game.

Penn State (11/5): Made first career tackle on special teams.

BARNES' CAREER STATS- RECEIVING

	GP/GS	Rec	Yds	Avg/C	Avg/G	TD	Lg	High	
2019	5/-	-	-	-	-	-	-	-	
2020	2/-	-	-	-	-	-	-	-	
2021	-/-	-	-	-	-	-	-	-	
2022	9/-	-	-	-	-	-	-	-	
Totals	16/-	-		-	-		-	-	

NOTES: Owns one career tackle on special teams.



CAREER NOTES & RECORDS

Joined the program as a transfer from the University of Missouri on Jan. 7, 2022 ... enrolled in spring classes and participated in practice. *Game:* Set an IU record with 66 pass attempts at Cincinnati (9/24/22) ... Ranks tied for No. 8 on the single-game completions chart (33; Western Kentucky, 9/17/22).

2022 SEASON

Awards: Named to Johnny Unitas Golden Arm Award preseason watch list.

Season: Started eight games ... missed game against Penn State (11/5) ... first IU quarterback to pass for 300 yards in a debut since *Antwaan Randle EI* (385 yards) against Western Michigan in the 1998 season opener ... one of 16 transfer student-athletes to make IU debut in 2022.

Illinois (9/2): Threw for 330 yards and one touchdown ... led game-winning drive in first-career start ... Completed 7-of-9 passes for 70 yards on the final drive of the game and added a 4-yard rush. Idaho (9/10): Completed 16-of-29 passes for 197 ... posted his eighth career multi-passing touchdown game and first as a Hoosier. Western Kentucky (9/17): Completed 33-of-55 passes for 364 yards and two touchdowns ... led game-tying drive in the fourth quarter that resulted in a touchdown pass to Cam Camper and a two-point conversion pass to Donaven McCulley ... posted ninth career game with multiple touchdown passes and eighth 300-yard passing game. at Cincinnati (9/24): Completed 31-of-66 passes for 280 yards and two touchdowns ... threw touchdowns to Josh Henderson and Shaun Shivers ... third consecutive game with multiple touchdown passes ... 66 passing attempts set a school singlegame record, besting Richard Lagow's 65 attempts against Ohio State in 2017. at Nebraska (10/1): Completed 22-of-44 passes for 223 yards ... threw a 13-yard touchdown to Emery Simmons in the second quarter. Michigan (10/8): Completed 25-of-49 passes for 203 yards ... threw an 11-yard touchdown pass to Josh Henderson in the second quarter ... completed passes to seven different receivers. Maryland (10/15): Completed 29-of-42 passes ... threw three touchdowns to mark his 11th career game and fourth as a Hoosier with multiple touchdown passes ... first game as a Hoosier with three touchdown passes ... made first career reception for 23 yards on a pass from Donaven McCulley in the second quarter. at Rutgers (10/22): Completed 24-of-42 attempts for 210 yards ... scored first rushing touchdown as a Hoosier on 7-yard scamper in the first quarter.

BAZELAK'S CAREER STATS - PASSING (* - at Missouri)

	GP/GS	Comp	Att	TD	INT	Yds	YPG	Long	High	
2019*	3/1	7	9	-	-	144	48.0	17-ARK	80-ARK	
2020*	10/8	218	324	7	6	2,366	236.6	69-LSU	406-LSU	
2021*	11/11	246	377	16	11	2,548	231.6	63-CMU 3	346-SEMO	
2022	8/8	208	379	12	9	2,099	262.4	52-ILL	364-WKU	
IU	8/8	208	379	12	9	2,099	262.4	52-ILL	364-WKU	
Totals	32/28	687	1,101	35	26	7,157	223.7	69-LSU	406-LSU	

BAZELAK'S CAREER STATS - RUSHING (* - at Missouri)

	GP/GS	Car	Yds	YPC	YPG	TD	Long	High
2019*	3/1	7	2	0.3	0.6	-	7-ARK	1-SEMO
2020*	10/8	44	20	0.4	2.0	2	14-SC	40-UK
2021*	11/11	33	(-23)	(-0.7)	-	-	12-UK	28-UK
2022	8/8	40	(-145)	(-3.6)	(-18.1)	1	12-ILL	1-RUT
IU	8/8	40	(-145)	(-3.6)	(-18.1)	-	12-ILL	1-RUT
Totals	32/28	124	(-146)	(-1.2)	(-4.6)	3	14-SC	40-UK

BAZELAK'S GAME-BY-GAME - PASSING (* - at Missouri)

2022
Onnoi

Comp	Att	TD	INT	Pct.	Yds	Lg	
28	52	1	1	.538	330	52	
16	29	2	1	.552	197	43	
33	55	2	-	.600	364	48	
31	66	2	2	.470	280	20	
22	44	1	1	.500	223	28	
25	49	1	1	.510	203	33	
29	42	3	2	.690	292	44	
24	42	-	1	.571	210	35	
			-DNP-				
208	379	12	9	.548	2,099	52	
	28 16 33 31 22 25 29 24	28 52 16 29 33 55 31 66 22 44 25 49 29 42 24 42	28 52 1 16 29 2 33 55 2 31 66 2 22 44 1 25 49 1 29 42 3 24 42 -	28 52 1 1 16 29 2 1 33 55 2 - 31 66 2 2 22 44 1 1 25 49 1 1 29 42 3 2 24 42 - 1 -DNP-	28 52 1 1 .538 16 29 2 1 .552 33 55 2600 31 66 2 2 .470 22 44 1 1 .500 25 49 1 1 .510 29 42 3 2 .690 24 42 - 1 .571 -DNP-	28 52 1 1 .538 330 16 29 2 1 .552 197 33 55 2600 364 31 66 2 2 .470 280 22 44 1 1 .500 223 25 49 1 1 .510 203 29 42 3 2 .690 292 24 42 - 1 .571 210 -DNP-	28 52 1 1 .538 330 52 16 29 2 1 .552 197 43 33 55 2600 364 48 31 66 2 2 .470 280 20 22 44 1 1 .500 223 28 25 49 1 1 .510 203 33 29 42 3 2 .690 292 44 24 42 - 1 .571 210 35 -DNP-

2021*								
Opponent	Comp	Att	TD	INT	Pct.	Yds	Lg	
Central Michigan	n 21	32	2	-	.656	257	63	
at Kentucky	34	51	4	1	.667	294	24	
SEMO	21	30	3	-	.700	346	52	
at Boston College	e 30	41	1	2	.732	303	40	
Tennessee	27	44	-	2	.614	322	56	
North Texas	22	33	2	-	.667	168	41	
Texas A&M	29	43	-	2	.674	230	34	
at Vanderbilt	22	28	1	1	.786	218	45	
Georgia				-DNP-				
South Carolina	15	23	2	2	.652	180	60	
Florida	15	26	1	-	.577	165	50	
at Arkansas	10	26	-	1	.385	65	26	
Army				-DNP-				
Totals	246	377	16	11	65.3%	2,548	63	
2020*								
Opponent	Comp	Att	TD	INT	Pct.	Yds	Lg	
Alabama	7	14	-	-	.500	68	22	
at Tennessee	13	21	-	-	.619	218	37	
at LSU	29	34	4	1	.853	406	69	
Kentucky	21	30	-	-	.700	201	27	
at Florida	26	40	-	-	.650	208	19	
at South Carolina		33	1	1	.636	203	28	
Vanderbilt	30	37	-	-	.811	318	27	
Arkansas	32	49	-	-	.653	380	32	
Georgia	17	28	-	1	.607	139	33	
at Mississippi St		38	2	3	.579	225	29	
Totals	218	324	7	6	.672	2,366	69	
2019*	_				_			
	Comp	Att	TD	INT	Pct.	Yds	Lg	
at Wyoming				-DNP-				
West Virginia				-DNP-				
SEMO	-	-	-	-	-	-	-	
South Carolina				-DNP-				
Troy				-DNP-				
Ole Miss				-DNP-				
at Vanderbilt				-DNP-				
at Kentucky	_			-DNP-				
at Georgia	8	12	-	-	.667	64	15	
Florida				-DNP-				
Tennessee	_	_		-DNP-				
at Arkansas	7	9	-	-	.778	80	17	
Totals	15	21	-	-	.714	144	17	

BAZELAK'S GAME-BY-GAME - RUSHING (* - at Missouri)

BAZELAK'S	G/	AME	-BY	'-G/	AME - RUSHING (* - at Missouri)
2022					
Opponent	No.	Yds	TD	Lg	
Illinois	5	(-3)	-	12	
Idaho	1	(-4)	-	-	
Western Ky.	8	(-3)	-	10	
at Cincinnati	6	(-41)	-	8	
at Nebraska	5	(-19)	-	5	
Michigan	7	(-61)	-	-	
Maryland	4	(-15)	-	9	
at Rutgers	4	1	1	7	
Totals	40	(-145	1	12	
2021*		Rush	ina		
Opponent	No.	Yds		Lg	
Central Michigan		(-21)	-	-	
at Kentucky	6	28	-	12	
SEMO	-	-	-	-	
at Boston Colleg	је3	15	-	8	
Tennessee	1	(-7)	-	-	
North Texas	2	(-8)	-	-	
Texas A&M	3	(-13)	-	5	
at Vanderbilt	4	2	-	7	
Georgia		-DNP	-		
South Carolina	1	(-8)	-	-	
Florida	7	(-19)	-	9	
at Arkansas	3	8	-	5	
Army		-DNP			
Totals	33	(-23)	-	12	
2020*		Rush	ing		
Opponent		Yds		Lg	
Alabama	3	12	1	9	
at Tennessee	8	11	-	4	
at LSU	6	3	-	6	
Kentucky	10	40	-	13	
at Florida	4	(-16)	-	-	
at South Carolina		12	-	14	
Vanderbilt	2	(-23)	-	-	
Arkansas	3	(-14)	-	2	
Georgia	3	8	1	5	
at Mississippi St.		(-13)	-	-	
Totals	44	20	2	14	

2019*		Rus	hing	
Opponent	No.	Yds	TD	Lg
at Wyoming			-DNF)_
West Virginia			-DNF)_
SEMO	1	1	-	1
South Carolina			-DNF)_
Troy			-DNF)_
Ole Miss			-DNF	P_
at Vanderbilt			-DNF)_
at Kentucky			-DNF)_
at Georgia	-	-	-	
Florida			-DNF)_
Tennessee			-DNF)_
at Arkansas	6	1	-	7
Totals	7	2	-	8



CAREER NOTES & RECORDS

Appeared in 29 career games with 28 starts ... started games at four of the five offensive line positions, excluding center ... owns starts at right tackle (9), left tackle (8), right guard (8) and left guard (3) in his career ... moved into the starting rotation in his fourth collegiate game as a true freshman in 2019.

2022 SEASON

Season: Lone appearance was a start at right tackle ... will miss the remainder of the season with an injury (knee) that occurred against Illinois (9/2).

Illinois (9/2): Started at right tackle ... left the game with a season-ending injury in the second quarter ... protected Connor Bazelak to the tune of 330 yards passing.



2022 SEASON

Season: Appeared in all nine games with two starts ... made collegiate debut on special teams against Illinois (9/2) ... made first career start at Rutgers (10/22) ... one of 31 student-athletes to make collegiate debut in 2022.

Illinois (9/2): Saw time on special teams. Idaho (9/10): Played on special teams and in the fourth quarter on offense. Western Kentucky (9/17): Rotated at right guard with Tim Weaver ... also played on special teams ... protected quarterback Connor Bazelak as he threw for 364 yards and two touchdowns ... helped the offense gain 484 yards of total offense. at Cincinnati (9/24): Rotated snaps at right guard with Tim Weaver. at Nebraska (10/1): Played snaps on offense and special teams. Michigan (10/8): Appeared at right guard and on special teams. Maryland (10/15): Rotated snaps at right guard. at Rutgers (10/22): Made first career start.

Totals

Totals



CAREER NOTES & RECORDS

Received scholarship prior to the 2022 season ... becomes the third generation of his family to earn a football scholarship to Indiana ... Father, Matt (1990-92), was a walk-on that earned a scholarship, while both grandfathers, Brad (1954-56) and Bob Van Pelt (1964-66), were on scholarship at IU.

2022 SEASON

Season: Appeared in six games ... seen snaps on offense and special teams ... made collegiate debut versus Illinois (9/2) ... one of 31 student-athletes to make collegiate debut in 2022.

Illinois (9/2): Targeted twice in collegiate debut. Western Kentucky (9/17): Hauled in first career reception on 5-yard catch. Maryland (10/15): Caught two balls for six yards ... recorded the first multi-reception game of his career.

BOMBA'S CAREER STATS - RECEIVING

	GP/GS	Rec	Yds	YPR	YPG	TD	Long	High	
2022	6/-	3	11	3.7	1.8	-	5-2x	6-UMD	
Totals	6/-	3	11	3.7	1.8	-	5-2x	6-UMD	

BOMBA'S CAREER GAME-BY-GAME

2022	Receiving	
Opponent	No. Yds TD Lg	
Illinois		
Idaho		
Western Ky.	1 5 - 5	
at Cincinnati	-DNP (Injury)-	
at Nebraska	-DNP (Injury)-	
Michigan	-DNP (Injury)-	
Maryland	2 6 - 5	
at Rutgers		
Penn State		
Totals	3 11 - 5	



2022 SEASON

Season: Appeared in all nine games.

Idaho (9/10): Made three stops. at Nebraska (10/1): Had one tackle. Maryland (10/15): Recorded one tackle. at Rutgers (10/22): Made one tackle. Penn State (11/5): Tallied three stops.

BONDS' CAREER STATS

	GP/GS	Solo	Ast	Ttl	TFL	Sacks	FF	FR-Yds	Int-Yds	QBH	PBU
2020	7/-	1	1	2	-	-	-	-	-	-	-
2021	4/-	-	1	1	-	-	-	-	-	-	-
2022	9/-	4	5	9	-	-	-	-	-	-	-
Totals	20/-	5	7	12		-		-			

BONDS' CAREER GAME-BY-GAME

2022										
Opponent	Solo	Ast	Total	TFL	Sacks	FF	FR-Yds	Int-Yds	QBH	PBU
Illinois	-	-	-	-	-	-	-	-	-	-
Idaho	1	2	3	-	-	-	-	-	-	-
Western Ky.	-	-	-	-	-	-	-	-	-	-
at Cincinnati	-	-	-	-	-	-	-	-	-	-
at Nebraska	1	-	1	-	-	-	-	-	-	-
Michigan	-	-	-	-	-	-	-	-	-	-
Maryland	1	-	1	-	-	-	-	-	-	-
at Rutgers	1	-	1	-	-	-	-	-	-	-
Penn State	-	3	3	-	-	-	-	-	-	-
Totals	4	5	9	-	-	-	-	-	-	-

2021										
Opponent	Solo	Ast	Total	TFL	Sacks	FF	FR-Yds	Int-Yds	QBH	PBU
at Iowa	-	1	1	-	-	-	-	-	-	-
Idaho	-	-	-	-	-	-	-	-	-	-
Cincinnati	-	-	-	-	-	-	-	-	-	-
at Western Ky	<i>/</i> .			-D	NP (Injui	ry)-				
at Penn State				-D	NP (Injui	ry)-				
Michigan Stat	е			-D	NP (Injui	ry)-				
Ohio State				-D	NP (Injui	ry)-				
at Maryland				-D	NP (Injui	ry)-				
at Michigan				-D	NP (Injui	ry)-				
Rutgers				-D	NP (Injui	ry)-				
Minnesota				-D	NP (Injui	ry)-				
at Purdue				-D	NP (Injui	y)-				

2020										
Opponent	Solo	Ast	Total	TFL-Yds	Sacks	FF	FR-Yds	Int-Yds	QBH	PBU
Penn State	-	1	1	-	-	-	-	-	-	-
at Rutgers	1	-	1	-	-	-	-	-	-	-
Michigan	-	-	-	-	-	-	-	-	-	-
at Michigan St		-	-	-	-	-	-	-	-	-
at Ohio State	-	-	-	-	-	-	-	-	-	-
Maryland	-	-	-	-	-	-	-	-	-	-
at Wisconsin	-	-	-	-	-	-	-	-	-	-
vs. Ole Miss	-	-	-	-	-	-	-	-	-	-



CAREER NOTES & RECORDS

Earned liberal studies degree in December 2021 \dots tied for No. 5 on the team with 49 career games played.

2022 SEASON

Season: Started all nine games.

Illinois (9/2): Made six tackles with 0.5 tackle for loss ... forced third-career fumble in the first quarter ... combined with JH Tevis on a third-quarter tackle behind the line ... teamed with Cam Jones on a second-down stop on the fourth-quarter goal line stand. Idaho (9/10): Tallied five tackles. Western Kentucky (9/17): Made one stop. at Cincinnati (9/24): Recorded three tackles ... registered 1.5 tackles for loss ... logged first career sack with a solo takedown of Ben Bryant in the second quarter ... combined with Sio Nofoagatoto'a on a second quarter tackles for loss. at Nebraska (10/1): Made two stops. Michigan (10/8): Recorded four tackles. Maryland (10/15): Made a pair of tackles. at Rutgers (10/22): Tallied three tackles. Penn State (11/5): Recorded six tackles ... sacked Sean Clifford for 9-yard loss in first quarter.

BRYANT'S CAREER STATS

	GP/GS	Solo	Ast	Ttl	TFL	Sacks	FF	FR-Yds	Int-Yds	QBH	PBU
2018	10/-	5	5	10	2.0-2	-	1	1-0	-	-	-
2019	13/3	14	11	25	4.0-6	-	1	1-5	-	-	-
2020	5/3	5	2	7	-	-	-	-	-	-	2
2021	12/12	17	9	26	1.5-4	-	-	-	-	4	-
2022	9/9	16	16	32	3.5-19	2.0-17	1	-	-	1	1
Totals	49/27	57	41	100	11-31	2.0-17	3	2-5	-	5	3

BRYANT'S CAREER GAME-BY-GAME

2022										
Opponent	Solo	Ast	Total	TFL	Sacks	FF	FR-Yds	Int-Yds	QBH	PBU
Illinois	2	4	6	0.5-1	-	1	-	-	-	-
Idaho	1	4	5	-	-	-	-	-	-	-
Western Ky.	1	-	1	-	-	-	-	-	-	-
at Cincinnati	1	2	3	1.5-8	1.0-8	-	-	-	1	-
at Nebraska	1	1	2	-	-	-	-	-	-	1
Michigan	4	-	4	-	-	-	-	-	-	-
Maryland	1	1	2	-	-	-	-	-	-	-
at Rutgers	1	2	3	0.5-1	-	-	-	-	-	-
Penn State	4	2	6	1.0-9	1.0-9	-	-	-	-	-
Totals	16	16	32	3.5-19	2.0-17	1	-	-	1	1

2021										
Opponent	Solo	Ast	Total	TFL	Sacks	FF	FR-Yds	Int-Yds	QBH	PBU
at lowa	2	2	4	-	-	-	-	-	-	-
Idaho	1	-	1	1.0-3	-	-	-	-	-	-
Cincinnati	2	2	4	0.5-1	-	_	-	-	-	-
at Western Ky	·. 1	_	1	_	_	_	_	_	-	-
at Penn State	1	_	1	_	_	_	_	_	_	_
Michigan State		2	2	_	_	_	_	_	1	_
Ohio State	1	-	1	_		_			- 1	_
at Maryland	3	_	3	_		_	_			_
at Michigan	-	_	-	_	_	_	_	_	2	_
-	1	2	3	_	_	_	_	_	1	_
Rutgers Minnesota	3	_	3	-	-	-	-	-	'	-
	2	1	3	-	-	-	-	-	-	-
at Purdue Totals	<u>∠</u> 17	9	<u>ು</u> 26	1.5-4		-			4	
2020	.,	•	20	1.5-4					7	
	0-1-	A - 4	T-4-1	TEI	0 1		ED V.I.	Int Value	OBLI	DDII
Opponent Ctate	Solo	AST	Total 2	TFL	Sacks	ГГ	FR-Yds	int-Yas	цьп	PBU
Penn State	2	-		-	-	-	-		-	-
at Rutgers	2	-	2	-	-	-	-	-	-	-
Michigan		-	-	-	-	-	-	-	-	-
at Michigan St	t	-	-	-	-	-	-	-	-	1
at Ohio State					-DNP-					
Maryland					-DNP-					
at Wisconsin					-DNP-					
vs. Ole Miss	1	2	3	-	-	-	-	-	-	1
Totals	5	2	7	-	-	-	-	-	-	2
2019										
Opponent	Solo	Ast	Total	TFL	Sacks	FF	FR-Yds	Int-Yds	QBH	PBU
vs. Ball State	1	-	1	-	-	-	-	-	-	-
Eastern Illinois	3	-	3	2.0-4	-	-	-	-	-	-
Ohio State	1	-	1	-	-	-	-	-	-	-
Connecticut	-	-	-	-	-	-	-	-	-	-
at Michigan St	t	2	2	-	-	-	-	-	-	-
Rutgers	-	1	1	-	-	-	-	-	-	-
at Maryland	1	1	2	-	-	_	-	-	_	-
at Nebraska										
				1.0-1	_	1	-	-	_	-
	3	3	6	1.0-1	-	1		-	-	-
Northwestern	3	3	6	1.0-1 - -	-	1 -	- 1-5 -	-	-	-
Northwestern at Penn State	3 - 1	3	6 - 3	1.0-1 - -	-	1		- - -	-	-
Northwestern at Penn State Michigan	3 - 1 2	3 - 2	6 - 3 2	1.0-1 - - -	-	1		- - - -	-	-
Northwestern at Penn State Michigan at Purdue	3 - 1 2 -	3 - 2	6 - 3 2 -	-	-	1		- - - -	-	-
Northwestern at Penn State Michigan at Purdue vs. Tennessee	3 - 1 2 -	3 - 2 - - 2	6 - 3 2 - 4	- - - - 1.0-1	- - - - -	- - - -	1-5 - - -	- - - - -		-
Northwestern at Penn State Michigan at Purdue vs. Tennessee Totals	3 - 1 2 -	3 - 2	6 - 3 2 -	-	- - - -	1 - - - - 1		- - - -	-	-
Northwestern at Penn State Michigan at Purdue vs. Tennessee Totals 2018	3 - 1 2 - 2 - 2 14	3 - 2 - - 2 11	6 - 3 2 - 4 25	1.0-1 4.0-6	- - - -	1	1-5 - - - - - 1-5	- - - - -	- - - - -	- - - - -
Northwestern at Penn State Michigan at Purdue vs. Tennessee Totals 2018 Opponent	3 - 1 2 - 2 - 2 14	3 - 2 - - 2 11	6 - 3 2 - 4 25	- - - - 1.0-1	- - - - - Sacks	1	1-5 - - -	- - - - - - Int-Yds	- - - - - - -	- - - - - - -
Northwestern at Penn State Michigan at Purdue vs. Tennessee Totals 2018 Opponent at FIU	3 - 1 2 - 2 14 Solo	3 - 2 - - 2 11 Ast	6 - 3 2 - 4 25 Total	1.0-1 4.0-6	- - - - - Sacks	1	1-5 - - - - - 1-5	- - - - - - Int-Yds	- - - - - - OBH	- - - - - - -
Northwestern at Penn State Michigan at Purdue vs. Tennessee Totals 2018 Opponent at FIU Virginia	3 - 1 2 - 2 - 2 14	3 - 2 - - 2 11	6 - 3 2 - 4 25 Total 1 3	1.0-1 4.0-6	- - - - - - - Sacks	1	1-5 - - - - - 1-5	- - - - - - - Int-Yds	- - - - - - - OBH	- - - - - - PBU
Northwestern at Penn State Michigan at Purdue vs. Tennessee Totals 2018 Opponent at FIU Virginia Ball State	3 - 1 2 - 9 2 14 Solo	3 - 2 - - 2 11 Ast	6 - 3 2 - 4 25 Total	1.0-1 4.0-6	- - - - - - - Sacks - -	1	1-5 - - - - - 1-5	- - - - - - - - - - - -	- - - - - - OBH	- - - - - - - PBU
Northwestern at Penn State Michigan at Purdue vs. Tennessee Totals 2018 Opponent at FIU Virginia Ball State Michigan State	3 - 1 2 - 9 2 14 Solo	3 - 2 - - 2 11 Ast	6 - 3 2 - 4 25 Total 1 3 -	1.0-1 4.0-6	- - - - - - Sacks - - -	1	1-5 - - - - - 1-5	- - - - - - - - - - - -	- - - - - - OBH - -	- - - - - - - PBU
Northwestern at Penn State Michigan at Purdue vs. Tennessee Totals 2018 Opponent at FIU Virginia Ball State Michigan State at Rutgers	3 - 1 2 - 9 2 14 Solo	3 - 2 - - 2 11 Ast	6 - 3 2 - 4 25 Total 1 3	1.0-1 4.0-6	- - - - - - - Sacks - - - -	1	1-5 - - - - - 1-5	- - - - - - - - - - - -	- - - - - - - OBH - - -	- - - - - - - - - - - - - - - - - - -
Northwestern at Penn State Michigan at Purdue vs. Tennessee Totals 2018 Opponent at FIU Virginia Ball State Michigan State at Rutgers at Ohio State	3 - 1 2 - 9 2 14 Solo	3 - 2 - - 2 11 Ast	6 - 3 2 - 4 25 Total 1 3 -	1.0-1 4.0-6	- - - -	1	1-5 - - - - - 1-5	- - - - - - - - - - - - -	- - - - - - - - - - - - - - - - - - -	- - - - - - - - - - - - - - - - - - -
Northwestern at Penn State Michigan at Purdue vs. Tennessee Totals 2018 Opponent at FIU Virginia Ball State Michigan State at Rutgers at Ohio State lowa	3 - 1 2 - • 2 14 Solo - 2 - • -	3 - 2 - 2 111 Asst 1	6 - 3 2 - 4 25 Total 1 3 - -	1.0-1 4.0-6		1	1-5 - - - - - 1-5	- - - - - - - - - - - - - - -	- - - - - - - - - - - - - - - -	- - - - - - - - - - - - -
Northwestern at Penn State Michigan at Purdue vs. Tennessee Totals 2018 Opponent at FIU Virginia Ball State Michigan State at Rutgers at Ohio State lowa Penn State	3 - 1 2 - 2 14 Solo - 2 1	3 - 2 - 2 11 1 1 - - - 2	6 - 3 2 - 4 25 Total 1 3 1	1.0-1 4.0-6	- - - -	FF	1-5 - - - - - 1-5	- - - - - - - - - - - - - - - -	- - - - - - - - - - - - - - - - - - -	- - - - - - - - - - - - - -
Northwestern at Penn State Michigan at Purdue vs. Tennessee Totals 2018 Opponent at FIU Virginia Ball State Michigan State at Rutgers at Ohio State lowa Penn State at Minnesota	3 - 1 2 - 2 14 Solo - 2 1	3 - 2 - 2 111	6 - 3 2 - 4 25 Total 1 3 1 2	1.0-1 4.0-6 TFL	- - - - - - -DNP- -	FF	1-5	- - - - - - - - - - - - - - - - -	- - - - - - - - - - - - - - - - - - -	- - - - - - - - - - - - - - - - - - -
Northwestern at Penn State Michigan at Purdue vs. Tennessee Totals 2018 Opponent at FIU Virginia Ball State Michigan State at Rutgers at Ohio State Iowa Penn State at Minnesota Maryland	3 - 1 2 - 2 14 Solo - 2 1 - 2	3 - 2 - 2 111	6 - 3 2 - 4 25 Total 1 3 1 2 2 2	1.0-1 4.0-6 TFL	- - - -	- - - - 1 1 FF - - - - - - 1	1-5	- - - - - - - - - - - - - - -		- - - - - - - - - - - - - - - - - - -
Northwestern at Penn State Michigan at Purdue vs. Tennessee Totals 2018 Opponent at FIU Virginia Ball State Michigan State at Rutgers at Ohio State lowa Penn State at Minnesota Maryland at Michigan at Michigan	3 - 1 2 - 2 14 Solo - 2 1	3 - 2 - 2 111	6 - 3 2 - 4 25 Total 1 3 1 2	1.0-1 4.0-6 TFL	- - - - - - -DNP- - - -	FF	1-5			- - - - - - - - - - - - - - - - - - -
Northwestern at Penn State Michigan at Purdue vs. Tennessee Totals 2018 Opponent at FIU Virginia Ball State Michigan State at Rutgers at Ohio State Iowa Penn State at Minnesota Maryland	3 - 1 2 - 2 14 Solo - 2 1 - 2	3 - 2 - 2 111	6 - 3 2 - 4 25 Total 1 3 1 2 2 2	1.0-1 4.0-6 TFL	- - - - - - -DNP- -	- - - - 1 1 FF - - - - - - 1	1-5		- - - - - - - - - - - - - - - - - - -	PBU



CAREER NOTES & RECORDS

Primary placement kicker each of the last three seasons ... ranks No. 8 in Indiana history in career field goals made (37) ... sits No. 14 in IU history in career points (177) ... ranks No. 10 in career extra points (66) ... owns five career 50-yard field goals to rank No. 2 in program history behind only **Pete Stoyanovich** (6; 1985-88) ... second Hoosier in program history to record three 50-yard field goals in one season (Stoyanovich; 1988) during the 2020 campaign ... joined **Chris Gartner** (at Kentucky; 9/30/1972) as only IU kickers with multiple 50-yard field goals in a single game in the Outback Bowl vs. Ole Miss (50 & 53 yards) ... 53-yard field goal set the Indiana bowl and Outback Bowl record ... U.S. Army All-American invited to the 2018 U.S. Army All-American Bowl ... owned the longest field goal in the Big Ten in 2020 (53 yards; vs. Ole Miss) and 2021 (55 yards; at Maryland) ... twice tied the program single game record for field goals in a game (4; Western Kentucky, 2021 & 2022).

2022 SEASON

Awards: Lou Groza Award Star of the Week (9/6) following win over Illinois ... Big Ten Special Teams Player of the Week and Lou Groza Award Star of the Week (9/19) after four field goal effort against Western Kentucky.

Season: Started all nine games at place kicker ... hit walk-off 51-yard field goal versus Western Kentucky for IU's first game-winning field goal since Griffin Oakes in 2016 (Michigan State) ... only FBS kicker in the last 25 years with 4-plus field goals in multiple games against the same non-conference opponent (Western Kentucky; 4-for-4 in 2021 & 2022), according to PressBox Live by StatPerform.

Illinois (9/2): Converted all five kicks (3 FG, 2 PAT) ... produced fourth career game with three-or-more field goals ... connected from 39, 43 and 43 yards in the contest ... finished with 11 points for his third career double-digit point game. Idaho (9/10): Made all three PAT attempts ... recorded one kickoff. Western Kenucky (9/17): Produced second career game with four field goals with makes from 34, 32, 32 and 51 yards ... hit game-winning field goal in overtime ... finished the game with 13 points. at Cincinnati (9/24): Converted a 27-yard field goal in the first quarter ... perfect 3-for-3 on extra points ... had two kickoffs, both resulting in touchbacks. at Nebraska (10/1): Converted on all three extra points. Michigan (10/8): Converted on a 41-yard field goal in the second quarter ... had one kickoff for 64 yards. Maryland (10/15): Converted all five kicks in the game for nine points ... hit field goals from 26 and 38 yards out ... both kickoffs went for touchbacks. at Rutgers (10/22): Converted both extra points ... hit a 39-yard field goal in the fourth quarter. Penn State (11/5): Made a pair of extra points.

CAMPBELL'S CAREER STATS

	GP	FG	PCT	PAT	PTS	0-29	30-39	40-49	50+	LG
2019	2	2-2	1.000	1-1	7	-	-	2-2	-	48-EIU
2020	8	10-11	.909	25-25	55	2-2	3-3	2-3	3-3	53-OM
2021	12	13-18	.722	20-20	59	4-4	2-4	6-8	1-2	55-UMD
2022	9	12-15	.800	20-20	56	2-3	6-7	3-3	1-2	51-WKU
Totals	31	37-45	.822	66-66	177	8-9	11-14	13-16	5-7	55-UMD

NOTES: Owns one career tackle ... has two career kickoffs for 121 yards.

CAMPBELL'S CAREER GAME-BY-GAME

2022									
Opponent	FG	PCT	PAT	PTS	0-29	30-39	40-49	50+	LG
Illinois	3-3	1.000	2-2	11	-	1-1	2-2	-	43
Idaho	0-1	.000	3-3	3	-	0-1	-	-	-
Western Ky.	4-4	1.000	1-1	13	-	3-3	-	1-1	51
at Cincinnati	1-1	1.000	3-3	6	1-1	-	-	-	27
at Nebraska	-	-	3-3	3	-	-	-	-	-
Michigan	1-2	.500	1-1	4	0-1	-	1-1	-	41
Maryland	2-2	1.000	3-3	9	1-1	1-1	-	-	38
at Rutgers	1-2	.500	2-2	5	-	1-1	-	0-1	39
Penn State	-	-	2-2	2	-	-	-	-	-
Totals	12-15	.800	20-20	56	2-3	6-7	3-3	1-2	51
2021									
Opponent	FG	PCT	PAT	PTS	0-29	30-39	40-49	50+	LG
at lowa	2-2	1.000	-	6	-	1-1	1-1	-	41
Idaho	-	-	6-6	6	-	-	-	-	-
Cincinnati	1-1	1.000	3-3	6	-	-	1-1	-	49
at Western Ky.	4-4	1.000	3-3	15	1-1	1-1	2-2	-	48
at Penn State	0-1	-	-	-	-	0-1	-	-	-
Michigan State	3-4	.750	-	9	2-2	-	1-1	0-1	44
Ohio State	-	-	1-1	1	-	-	-	-	-
at Maryland	2-3	.667	3-3	9	1-1	-	0-1	1-1	55
at Michigan	-	-	1-1	1	-	-	-	-	-
Rutgers	1-2	.500	-	3	-	0-1	1-1	-	47
Minnesota	-	-	2-2	2	-	-	-	-	-
at Purdue	0-1	_	1-1	1	_	_	0-1	_	_
			20-20	59				1-2	55

2020									
Opponent	FG	PCT	PAT	PTS	0-29	30-39	40-49	50+	LG
Penn State	2-2	1.000	2-2	8	-	1-1	1-1	-	48
at Rutgers	3-3	1.000	4-4	13	1-1	1-1	1-1	-	42
vs. Michigan	1-1	1.000	5-5	8	-	-	-	1-1	52
at Michigan St.	1-2	.500	3-3	6	1-1	-	0-1	-	21
at Ohio State	-	-	5-5	5	-	-	-	-	-
vs. Maryland	1-1	1.000	2-2	5	-	1-1	-	-	33
at Wisconsin	-	-	2-2	2	-	-	-	-	-
vs. Ole Miss	2-2	1.000	2-2	8	-	-	-	2-2	53
Totals	10-11	.909	25-25	55	2-2	3-3	2-3	3-3	53
2019									
Opponent	FG	PCT	PAT	PTS	0-29	30-39	40-49	50+	LG
vs. Ball State				-DNP-					
Eastern Illinois	1-1	1.000	1-1	4	-	_	1-1	-	48
Ohio State				-DNP-					
Connecticut				-DNP-					
at Michigan St.				-DNP-					
Rutgers				-DNP-					
at Maryland				-DNP-					
at Nebraska				-DNP-					
Northwestern				-DNP-					
at Penn State				-DNP-					
Michigan				-DNP-					
at Purdue	1-1	1.000	-	3	-	_	1-1	-	41
vs. Tennessee				-DNP-					• • • • • • • • • • • • • • • • • • • •
Totals	2-2	1.000	1-1	7	-	-	2-2		48



CAREER NOTES & RECORDS

Logged 156 yards receiving in his Indiana debut, the most by a Hoosier in a debut in program history ... One of eight Hoosiers all-time (10 occurrences) to log multiple double-digit catch games in a career, just one shy of **Whop Philyor** (3; 2019) and **Damarlo Belcher** (3; 2010) atop that list.

2022 SEASON

Awards: Earned Earl Campbell Tyler Rose Player of the Week honorable mention after his 156-yard debut performance versus Illinois (9/2).

Season: Started seven games ... missed one game due to illness (Nebraska) ... tore ACL in first half at Rutgers (10/22) and will miss remainder of the season ... one of 16 transfer student-athletes to make IU debut in 2022 ... one of 31 student-athletes to make collegiate debut in 2022 ... Teamed with **D.J. Matthews Jr.** to become the first IU duo since 2018 and 14th in program history to log 100 yards receiving in the same game (Illinois, 9/2) ... One of eight Hoosiers all-time (10 occurrences) to log multiple double-digit catch games in a career, just one shy of joining **Whop Philyor** (3; 2019) and **Damarlo Belcher** (3; 2010) atop that list.

Illinois (9/2): Caught game-high 11 of 18 targets for a game-high 156 yards ... six of 11 catches went for a first down ... three grabs came on the go-ahead drive in the fourth quarter ... 156 yards receiving are the most by a Hoosier in a debut in program history. Idaho (9/10): Made four catches for 43 yards. Western Kentucky (9/17): Made eight catches for 93 yards and his first career touchdown ... hauled in a fourth-quarter touchdown on 4-yard pass from Connor Bazelak that set up the game-tying two-point conversion. at Cincinnati (9/24): Made 10 catches for 126 yards ... eight of 10 catches went for 10-plus yards and each accounted for a first down ... had multiple catches in each quarter. Michigan (10/8): Caught two balls for 39 yards. Maryland (10/15): Made six catches for 69 yards ... caught an over-the-shoulder touchdown in the second quarter. at Rutgers (10/22): Recorded five catches for 43 yards.

CAMPER'S CAREER STATS

	GP/GS	Rec	Yds	YPR	YPG	TD	Long	High	
2022	7/7	46	569	12.4	81.3	2	40-ILL	156-ILL	
Totals	7/7	46	569	12.4	81.3	2	40-ILL	156-ILL	

CAMPER'S CAREER GAME-BY-GAME

2022	Receiving					
Opponent	No. Yds TD Lg					
Illinois	11 156 - 40					
Idaho	4 43 - 18					
Western Ky.	8 93 1 26					
at Cincinnati	10 126 - 20					
at Nebraska	-DNP (Illness)-					
Michigan	2 39 - 33					
Maryland	6 69 1 24					
at Rutgers	5 43 - 19					
Penn State	-DNP (Injury)-					
Totals	46 569 2 40					



2022 SEASON

Season: Started seven games ... missed two games due to injury (Western Kentucky, at Cincinnati).

Illinois (9/2): Protected Connor Bazelak to the tune of 330 yards passing. Idaho (9/10): Helped the offense pile up 436 yards of total offense, including 239 yards rushing ... part of an offensive line that did not allow a sack ... PFF charted one total pressure allowed, which tied for the fewest among Power 5 programs in Week 2 ... Paved the way for three different rushers to score touchdowns (Josh Henderson, Donaven McCulley, Shaun Shivers) ... protected Connor Bazelak in his eighth career multi-touchdown pass game. at Nebraska (10/1): Returned to the lineup and started at left guard. Maryland (10/15): Protected Connor Bazelak in his three passing touchdown performance.



2022 SEASON

Season: Started all nine games ... Logged 6.0 tackles for loss over the first three games of the season to surpass his career total (5.5 TFL) entering the year.

Illinois (9/2): Made seven tackles ... chipped in 1.5 tackles for loss ... first tackle was a solo tackle for loss in the first quarter ... Combined with JH Tevis on a tackle for loss on fourth-and-goal in the fourth quarter. Idaho (9/10): Tallied six tackles and 1.5 tackles for loss ... posted a solo tackle behind the line in the second quarter ... followed the TFL with a combined sack with Dasan McCullugh ... All six tackles came within three yards of the line of scrimmage. Western Kentucky (9/17): Made eight tackles ... provided three solo tackles for loss ... all three TFL's came on rushing plays ... added one quarterback hurry. at Cincinnati (9/24): Made 10 tackles for first career double-digit tackle game. at Nebraska (10/1): Logged seven tackles ... made 1.0 tackles for loss. Michigan (10/8): Recorded seven tackles. Maryland (10/15): Made 10 tackles ... recorded the first two forced fumbles of his career ... sacked Taluia Tagovailoa for an 8-yard loss in the first quarter ... had 2.0 tackles for loss. at Rutgers (10/22): Made 11 tackles for third career double-digit tackle game ... combined with Bradley Jennings Jr. as first IU duo with 10-plus tackles in a game since 2020 (Micah McFadden and Jamar Johnson). Penn State (11/5): Made four tackles.

A. CASEY'S CAREER STATS

	GP/GS	Solo	Ast	Ttl	TFL	Sacks	FF	FR-Yds	Int-Yds	QBH	PBU
2019	13/-	4	1	5	1.5-9	1.0-8	-	-	-	-	-
2020	8/-	10	5	15	3.0-7	1.0-2	-	-	-	1	-
2021	12/1	13	12	25	1.0-1	-	-	-	-	1	-
2022	9/9	43	26	70	9.0-24	1.5-11	2	-	-	2	1
Totals	42/10	70	45	115	14 5-41	3 5-21	2	_	-	4	1

A. CASEY'S CAREER GAME-BY-GAME

2022

Opponent	Solo	Ast	Lotai	IFL	Sacks	FF	FK-Yas	Int-Yas	GRH	<u> PBO</u>
Illinois	5	2	7	1.5-3	-	-	-	-	-	-
Idaho	2	4	6	1.5-4	0.5-3	-	-	-	-	-
Western Ky.	6	2	8	3.0-7	-	-	-	-	1	-
at Cincinnati	6	4	10	-	-	-	-	-	-	-
at Nebraska	6	1	7	1.0-1	-	-	-	-	-	-
Michigan	5	2	7	-	-	-	-	-	-	1
Maryland	7	3	10	2.0-9	1.0-8	2	-	-	1	-
at Rutgers	5	6	11	-	-	-	-	-	-	-
Penn State	11	3	4	-	-	-	-	-	-	-
Totals	43	26	70	9.0-24	1.5-11	2	-	-	2	1

FF FR-Yds Int-Yds QBH PBU
1 -

1.0-1

ar Purdue Totals

12

2020										
Opponent	Solo	Ast	Total	TFL	Sacks	FF	FR-Yds	Int-Yds	QBH	PBU
Penn State	1	-	1	-	-	-	-	-	-	-
at Rutgers	-	1	1	-	-	-	-	-	-	-
Michigan	1	-	1	-	-	-	-	-	1	-
at Michigan St	. 1	1	2	-	-	-	-	-	-	-
at Ohio State	2	1	3	1.0-2	1.0-2	-	-	-	-	-
Maryland	2	-	2	-	-	-	-	-	-	-
at Wisconsin	1	1	2	1.0-2	-	-	-	-	-	-
vs. Ole Miss	2	1	3	1.0-3	-	-	-	-	-	-
Totals	10	5	15	3.0-7	1.0-2	-	-	-	1	-
2019										
Opponent	Solo	Ast	Total	TFL	Sacks	FF	FR-Yds	Int-Yds	QBH	PBU
vs. Ball State	1	-	1	-	-	-	-	-	-	-
Eastern Illinois	; -	1	1	0.5-1	-	-	-	-	-	-
Ohio State	-	-	-	-	-	-	-	-	-	-
Connecticut	-	-	-	-	-	-	-	-	-	-
at Michigan St	:. 1	-	1	-	-	-	-	-	-	-
Rutgers	1	-	1	1.0-8	1.0-8	-	-	-	-	-
at Maryland	-	-	-	-	-	-	-	-	-	-
at Nebraska	-	-	-	-	-	-	-	-	-	-
Northwestern	-	-	-	-	-	-	-	-	-	-
at Penn State	-	-	-	-	-	-	-	-	-	-
Michigan	-	-	-	-	-	-	-	-	-	-
at Purdue	1	-	1	-	-	-	-	-	-	-
vs. Tennessee		-	-	-	-	-	-	-	-	
Totals	4	1	5	1.5-9	1.0-8	-	-	-	-	-



CAREER NOTES & RECORDS

Transfer from University of Kentucky \dots enrolled in spring classes and participated in spring practice \dots appeared in 33 career games.

2022 SEASON

Season: Appeared in six games ... one of 16 transfer student-athletes to make IU debut in 2022.

Illinois (9/2): Totaled four tackles and 0.5 tackle for loss ... combined with JH Tevis on a second-quarter tackle for loss. Idaho (9/10): Made four tackles in victory. Western Kentucky (9/17): Posted two stops. at Rutgers (10/22): Recorded three tackles.

J. CASEY'S CAREER STATS (* - at Kentucky)

	GP/GS	Solo	Ast	Ttl	TFL	Sacks	FF	FR-Yds	Int-Yds	QBH	PBU
2019*	3/-	-	1	1	-	-	-	-	-	-	-
2020*	13/-	14	6	20	2.0-5	-	-	-	-	-	-
2021*	11/-	4	5	9	-	-	-	-	-	-	-
2022	6/-	7	6	13	0.5-0	-	-	-	-	-	
IU	6/-	7	6	13	0.5-0	-	-	-	-	-	-
Totals	33/-	24	19	43	2.5-5	-	-	-	-	-	-

Sacke FF FR-Vde Int-Vde ORH PRII

J. CASEY'S CAREER GAME-BY-GAME (* - at Kentucky) 2022

Opponent	2010	AST	rotai	IFL	Sacks	FF	FK-Yas	int-Yas	авн	PBU
Illinois	2	2	4	0.5-0	-	-	-	-	-	-
Idaho	2	2	4	-	-	-	-	-	-	-
Western Ky.	2	-	2	-	-	-	-	-	-	-
at Cincinnati	-	-	-	-	-	-	-	-	-	-
at Nebraska					-DNP-					
Michigan					-DNP-					
Maryland	-	-	-	-	-	-	-	-	-	-
at Rutgers	1	2	3	-	-	-	-	-	-	-
Penn State					-DNP-					
Totals	7	6	13	0.5-0	-	-	-	-	-	-
2021*										
Opponent	Solo	Ast	Total	TFL	Sacks	FF	FR-Yds	Int-Yds	QBH	PBU
UL-Monroe	-	1	1	-	-	-	-	-	-	-
Missouri	1	-	1	-	-	-	-	-	-	-
Chattanooga	-	2	2	-	-	-	-	-	-	-
at South Carolin	na -	-	-	-	-	-	-	-	-	-
Florida	-	-	-	-	-	-	-	-	-	-
LSU	-	-	-	-	-	-	-	-	-	-
at Georgia	-	-	-	-	-	-	-	-	-	-
at Mississippi S	t. 2	2	-	-	-	-	-	-	-	
Tennessee					-DNP-					
at Vanderbilt	-	-	-	-	-	-	-	-	-	-
New Mexico St	t. 1	-	1	-	-	-	-	-	-	-
at Louisville					-DNP-					
lowa	1	-	11	-	-	-	-	-	-	-
Totals	4	5	9	-	-	-	-	-	-	-

2020*										
Opponent	Solo	Ast	Total	TFL	Sacks	FF	FR-Yds	Int-Yds	QBH	PBU
at Auburn	-	-	-	-	-	-	-	-	-	-
Ole Miss	2	-	2	-	-	-	-	-	-	-
Mississippi St.	3	3	6	-	-	-	-	-	-	-
at Tennessee	1	-	1	-	-	-	-	-	-	-
at Missouri	1	-	1	1.0	-	-	-	-	-	-
Georgia	-	-	-	-	-	-	-	-	-	-
Vanderbilt	1	-	1	-	-	-	-	-	-	-
at Alabama	2	3	5	1.0	-	-	-	-	-	-
at Florida	2	-	2	-	-	-	-	-	-	-
South Carolina	2	-	2	-	-	-	-	-	-	-
NC State	-	-	-	-	-	-	-	-	-	-
Totals	14	6	20	2.0	-	-	-	-	-	-
2019*										
	Solo	Ast	Total	TFL	Sacks	FF	FR-Yds	Int-Yds	QBH	PBU
Toledo					-DNP-					
Eastern Michigan					-DNP-					
Florida					-DNP-					
at Mississippi St.					-DNP-					
at South Carolina	3				-DNP-					
Arkansas					-DNP-					
at Georgia					-DNP-					
Missouri	-	-	-	-	-	-	-	-	-	-
Tennessee					-DNP-					
at Vanderbilt					-DNP-					
Tennessee Marti										
	n -	1	1	-	-	-	-	-	-	-



2022 SEASON

Virginia Tech Totals

Season: Appeared in all nine games with eight starts ... made first career start against Idaho (9/10) ... one of 16 transfer student-athletes to make IU debut in 2022.

Illinois (9/2): Saw time on offense. Idaho (9/10): Started at wide receiver ... targeted three times in the game. Western Kentucky (9/17): Made first career IU catch ... caught first career touchdown on 5-yard pass in the second quarter. at Cincinnati (9/24): Made three catches for 38 yards ... first career game with multiple receptions ... all three catches went for 11-plus yards and a first down. at Nebraska (10/1): Had five receptions for 54 yards ... first career game with five-or-more catches. Michigan (10/8): Made two catches for 18 yards. Maryland (10/15): Recorded two catches for 13 yards. at Rutgers (10/22): Made three catches for 25 yards. Penn State (11/5): Hauled one catch for 35 yards.

COBY'S CAREER STATS - RECEIVING (* - at Tennessee)

	GP/GS	Rec	Yds	YPR	YPG	TD	Long	High	
2021*	5/-	1	5	5.0	1.0	-	5-TTU	5-TTU	
2022	9/8	17	188	11.1	20.9	1	35-PSU	54-NEB	
IU	9/8	17	188	11.1	20.9	1	35-PSU	54-NEB	
Totals	14/8	18	193	10.7	13.8	1	35-PSU	54-NEB	

COBY'S CAREER GAME-BY-GAME (* - at Tennessee)

CODI 3 CANLLIN GA	IVIL-DI-GAIVIL (- at letitlessee)
2022	Receiving
Opponent	No. Yds TD Lg
Illinois	
Idaho	
Western Ky.	1 5 1 5
at Cincinnati	3 38 - 15
at Nebraska	5 54 - 21
Michigan	2 18 - 15
Maryland	2 13 - 9
at Rutgers	3 25 - 10
Penn State	1 35 - 35
Totals	17 188 1 35
2021*	Receiving
Opponent	No. Yds TD Lg
Bowling Green	
Pittsburgh	-DNP-
Tennessee Tech	1 5 - 5
at Florida	-DNP-
at Missouri	-DNP-
South Carolina	
Ole Miss	-DNP-
at Alabama	-DNP-
at Kentucky	-DNP-
Georgia	-DNP-
South Alabama	
Vanderiblt	
Purdue	-DNP-
Totals	1 5 - 5



2022 SEASON

Season: Appeared in four games ... made collegiate debut versus Illinois (9/2) ... one of 31 student-athletes to make collegiate debut in 2022 ... one of 14 true freshmen to debut in 2022.

Illinois (9/2): Saw time on special teams as kick off return man ... returned one kick off for 21 yards. Idaho (9/10): Played first career snaps on offense in the fourth quarter ... primary return specialist on kickoffs. Western Kentucky (9/17): Returned two kickoffs for 27 yards. at Cincinnati (9/24): Returned one kickoff for 15 yards.

COOPER'S CAREER STATS - KICK RETURN

	GP/GS	Ret	Yds	YPR	YPG	TD	Long	High
2022	4/-	4	63	15.8	15.8	-	21-ILL	21-ILL
Totals	4/-	4	63	15.8	15.8	-	21-ILL	21-ILL

COOPER'S CAREER GAME-BY-GAME

2022	Kick Returns							
Opponent	No. Yds TD Lg							
Illinois	1 21 - 21							
Idaho								
Western Ky.	2 27 - 20							
at Cincinnati	1 15 - 15							
at Nebraska	-DNP-							
Michigan	-DNP-							
Maryland	-DNP-							
at Rutgers	-DNP-							
Penn State	-DNP-							
Totals	4 63 - 21							



2022 SEASON

Season: Appeared in all nine games ... one of 16 transfer student-athletes to make IU debut in 2022.

Illinois (9/2): Recorded one tackle. Idaho (9/10): Made one stop. at Cincinnati (9/24): Recorded one tackle. Maryland (10/15): Made one tackle. at Rutgers (10/22): Recorded two tackles. Penn State (11/5): Tallied three stops.

COX'S CAREER STATS (* - at Ole Miss)

	GP/GS	Solo	Ast	Ttl	TFL	Sacks	FF	FR-Yds	Int-Yds	QBH	PBU
2019*	3/-	-	2	2	-	-	-	-	-	-	-
2020*	10/-	-	3	3	-	-	-	1-0	-	2	-
2021*						-DNP-					
2022	9/-	4	5	9	0.5-0	-	-	-	-	-	-
IU	9/-	4	5	9	0.5-0	-	-	-	-	-	-
Totals	22/-	4	10	14	0.5-0	-	-	1-0	-	2	-

COX'S CAREER GAME-BY-GAME (* - at Ole Miss)

2	na	2	

Opponent	Solo	Ast	Total	TFL	Sacks	FF	FR-Yds	Int-Yds	QBH	PBU
Illinois	-	1	1	-	-	-	-	-	-	-
Idaho	1	-	1	-	-	-	-	-	-	-
Western Ky.	-	-	-	-	-	-	-	-	-	-
at Cincinnati	1	-	1	-	-	-	-	-	-	-
at Nebraska	-	-	-	-	-	-	-	-	-	-
Michigan	-	-	-	-	-	-	-	-	-	-
Maryland	1	-	1	-	-	-	-	-	-	-
at Rutgers	1	1	2	0.5-0	-	-	-	-	-	-
Penn State	-	3	3	-	-	-	-	-	-	-
Totals	4	5	9	0.5-0	-	-	-	-	-	-

2020*										
Opponent	Solo	Ast	Total	TFL	Sacks	FF	FR-Yds	Int-Yds	QBH	PBU
Florida	-	-	-	-	-	-	-	-	-	-
at Kentucky	-	1	1	-	-	-	-	-	-	-
at Alabama	-	-	-	-	-	-	-	-	-	-
at Arkansas	-	1	1	-	-	1	-	-	-	-
Auburn	-	-	-	-	-	-	-	-	-	-
at Vanderbilt	-	-	-	-	-	-	-	-	2	-
South Carolina	-	-	-	-	-	-	-	-	-	-
Mississippi Stat	e -	-	-	-	-	-	-	-	-	-
at LSU	-	1	1	-	-	-	-	-	-	-
Indiana	-	-	-	-	-	-	-	-	-	-
Totals	-	3	3	-	-	1	-	-	2	-

2019*										
Opponent	Solo	Ast	Total	TFL	Sacks	FF	FR-Yds	Int-Yds	QBH	PBU
at Memphis					-DNP-					
Arkansas	-	1	1	-	-	-	-	-	-	-
Southeastern La	١.				-DNP-					
California					-DNP-					
at Alabama					-DNP-					
Vanderbilt					-DNP-					
at Missouri					-DNP-					
Texas A&M					-DNP-					
at Auburn					-DNP-					
New Mexico St.	-	1	1	-	-	-	-	-	-	-
LSU	-	-	-	-	-	-	-	-	-	-
at Mississippi St					-DNP-					
Totals	-	2	2	-	-	-	-	-	-	-



2022 SEASON

Season: Appeared in one game ... made collegiate debut against Idaho (9/10) ... one of 31 student-athletes to make collegiate debut in 2022 ... suffered a season-ending injury (knee) during the bye week.

Idaho (9/10): Appeared on special teams and offense in the fourth quarter.

DAUGSTRUP'S CAREER STATS - RECEIVING

	GP/GS	Kec	Yds	YPK	YPG	עו	Long	High
2021					-DNP-		_	
2022	1/-	-	-	-	-	-	-	-
Totals	1/-	-	-	-	-	-		-



2022 SEASON

Season: Appeared in one game \dots made first-career appearance against Penn State (11/5) \dots one of 31 student-athletes to make collegiate debut in 2022.

Penn State (11/5): Made collegiate debut on defense.



2022 SEASON

Season: Appeared in seven games ... made collegiate debut against Western Kentucky (9/17) ... one of 31 student-athletes to make collegiate debut in 2022.

Western Kentucky (9/17): Appeared on special teams. at Cincinnati (9/24): Returned two punts for 5 yards. at Nebraska (10/1): Returned one punt for no gain. Michigan (10/8): Had one punt return for 8 yards. Maryland (10/15): Returned one punt for 4 yards. Penn State (11/5): Returned one punt for 12 yards.

DELP'S CAREER STATS - PUNT RETURNS

	GP/GS	Ret	Yds	YPR	YPG	TD	Long	High	
2022	7/-	6	29	4.8	4.1	-	12-PSU	12-PSU	
Totals	7/-	6	29	4.8	4.1	-	12-PSU	12-PSU	

DELP'S CAREER GAME-BY-GAME

2022	Punt Retur					
Opponent	No.	Yds	Yds TD Lg			
Illinois	-DNP-					
Idaho		-	DNF	D_		
Western Ky.	-	-	-	-		
at Cincinnati	2	5	-	5		
at Nebraska	1	-	-	-		
Michigan	1	8	-	8		
Maryland	1	4	-	4		
at Rutgers	-	-	-	-		
Penn State	1_	12	-	12		
Totals	6	29	-	12		



2022 SEASON

Season: Appeared in all nine games ... made collegiate debut versus Illinois (9/2) ... one of 31 student-athletes to make collegiate debut in 2022 ... one of 14 true freshmen to debut in 2022.

Illinois (9/2): Appeared on special teams in collegiate debut. at Nebraska (10/1): Logged one pass breakup. Penn State (11/5): Recorded first two career tackles.

DUNNAM'S CAREER STATS

	GP/GS	Solo	Ast	Ttl	TFL	Sacks	FF	FR-Yds	Int-Yds	QBH	PBU
2022	9/-	1	1	2	-	-	-	-	-	-	1
Totals	9/-	1	1	2	-	-	-	-	-	-	1

DUNNAM'S CAREER GAME-BY-GAME

2022										
Opponent	Solo	Ast	Total	TFL	Sacks	FF	FR-Yds	Int-Yds	QBH	PBU
Illinois	-	-	-	-	-	-	-	-	-	-
Idaho	-	-	-	-	-	-	-	-	-	-
Western Ky.	-	-	-	-	-	-	-	-	-	-
at Cincinnati	-	-	-	-	-	-	-	-	-	-
at Nebraska	-	-	-	-	-	-	-	-	-	1
Michigan	-	-	-	-	-	-	-	-	-	-
Maryland	-	-	-	-	-	-	-	-	-	-
at Rutgers	-	-	-	-	-	-	-	-	-	-
Penn State	1	1	2	-	-	-	-	-	-	-
Totals	1	1	2	-	-	-	-	-	-	1



CAREER NOTES & RECORDS

Started 39 of 41 career appearances since stepping on campus after one year at Garden City (Kan.) Community College ... Logged at least one tackle in 37 of 41 career games.

2022 SEASON

Season: Started all nine games.

Illinois (9/2): Made one tackle. Idaho (9/10): Tallied three tackles. at Cincinnati (9/24): Made five tackles ... combined with Myles Jackson on a fourth-quarter sack. at Nebraska (10/1): Posted one stop. Michigan (10/8): Recorded one tackle. Maryland (10/15): Made two tackles ... at Rutgers (10/22): Tallied five tackles ... recorded a tackle for loss on a two-yard stop in the second quarter. Penn State (11/5): Made three stops.

ELLIOTT'S CAREER STATS

	GP/GS	Solo	Ast	Ttl	TFL	Sacks	FF	FR-Yds	Int-Yds	QBH	PBU
2019	13/12	27	8	35	5.0-29	3.0-17	1	-	-	1	-
2020	7/6	9	5	14	-	-	-	-	-	1	1
2021	12/12	11	18	29	1.5-3	-	-	-	-	-	2
2022	9/9	10	11	21	1.5-6	0.5-4	-	-	-	1	1
Totals	41/39	57	42	99	8.0-38	3.5-21	1	-	-	3	4

ELLIOTT'S CAREER GAME-BY-GAME

2022

Opponent	Solo	Ast	Total	TFL	Sacks	FF	FR-Yds	Int-Yds	QBH	PBU
Illinois	1	-	1	-	-	-	-	-	-	-
Idaho	-	3	3	-	-	-	-	-	-	-
Western Ky.	-	-	-	-	-	-	-	-	-	-
at Cincinnati	1	4	5	0.5-4	0.5-4	-	-	-	-	-
at Nebraska	1	-	1	-	-	-	-	-	-	-
Michigan	1	-	1	-	-	-	-	-	-	-
Maryland	1	1	2	-	-	-	-	-	1	-
at Rutgers	3	2	5	1.0-2	-	-	-	-	-	-
Penn State	2	1	3	-	-	-	-	-	-	1
Totals	10	11	21	1.5-6	0.5-4	-	-	-	1	1

2021

Opponent	Solo	Ast	Lotai	IFL	Sacks	FF	FK-Yas	Int-Yds	GRH	PRO
at Iowa	-	2	2	-	-	-	-	-	-	-
Idaho	-	-	-	-	-	-	-	-	-	1
Cincinnati	-	1	1	-	-	-	-	-	-	-
at Western Ky	. 1	2	3	-	-	-	-	-	-	-
at Penn State	2	-	2	1.0-1	-	-	-	-	-	1
Michigan State	e 1	2	3	-	-	-	-	-	-	-
Ohio State	-	1	1	-	-	-	-	-	-	-
at Maryland	1	2	3	-	-	-	-	-	-	-
at Michigan	2	1	3	-	-	-	-	-	-	-
Rutgers	2	2	4	-	-	-	-	-	-	-
Minnesota	1	2	3	-	-	-	-	-	-	-
at Purdue	1	3	4	0.5-2	-	-	-	-	-	-
Totals	11	18	29	1.5-3	-	-	-	-	-	2

2020

Opponent	Solo	Ast	Total	TFL	Sacks	FF	FR-Yds	Int-Yds	QBH	PBU
Penn State	2	-	2	-	-	-	-	-	-	-
at Rutgers	-	1	1	-	-	-	-	-	-	1
Michigan	-	1	1	-	-	-	-	-	-	-
at Michigan St	t. 1	1	2	-	-	-	-	-	-	-
at Ohio State	1	1	2	-	-	-	-	-	-	-
Maryland	3	-	3	-	-	-	-	-	-	-
at Wisconsin					-DNP-					
vs. Ole Miss	2	1	3	-	-	-	-	-	1	-
Totals	9	5	14	-	-	-	-	-	1	1

2019

2019										
Opponent	Solo	Ast	Total	TFL	Sacks	FF	FR-Yds	Int-Yds	QBH	PBU
vs. Ball State	1	1	2	-	-	-	-	-	-	-
Eastern Illinois	4	-	4	1.0-2	1.0-2	-	-	-	-	-
Ohio State	4	-	4	1.0-7	1.0-7	-	-	-	-	-
Connecticut	-	-	-	-	-	-	-	-	-	-
at Michigan St	. 4	1	5	-	-	-	-	-	1	-
Rutgers	3	-	3	3.0-20	1.0-8	1	-	-	-	-
at Maryland	3	1	4	-	-	-	-	-	-	-
at Nebraska	3	1	4	-	-	-	-	-	-	-
Northwestern	1	-	1	-	-	-	-	-	-	-
at Penn State	2	2	4	-	-	-	-	-	-	-
Michigan	1	-	1	-	-	-	-	-	-	-
at Purdue	-	-	-	-	-	-	-	-	-	-
vs. Tennessee	1	2	3	-	-	-	-	-	-	-
Totals	27	8	35	5.0-29	3.0-17	1	-	-	1	-



CAREER NOTES & RECORDS

Played his first downs of American football at Iowa (9/4) in the 2021 season opener.

2022 SEASON

Awards: Ray Guy Award preseason watch list.

Season: Started all nine games at punter.

Illinois (9/2): Punted six times for 238 yards ... averaged 39.7 yards per punt ... hit one 50-yard punt ... pinned two punts inside the 20-yard line. Idaho (9/10): Punted twice for 104 yards ... both punts traveled 52 yards. Western Kentucky (9/17): Punted four times for 176 yards ... had two punts land inside the 20-yard line including ... first punt was downed on the 2-yard line ... long punt traveled 50 yards. at Cincinnati (9/24): Punted seven times for 315 yards ... two punts pinned the Bearcats inside their own 20-yardline. at Nebraska (10/1): Punted 10 times for 443 yards ... placed the ball inside the Nebraska 20-yard line on four occasions ... long punt went 61 yards. Michigan (10/8): Punted six times for 289 yards ... averaged 48.2 yards per punt ... pinned the Wolverines inside their own 20-yard line on two occasions. Maryland (10/15): Punted three times for 149 yards ... averaged 49.7 yards per punt ... Long punt traveled 57 yards. at Rutgers (10/22): Punted eight times for 233 yards ... pinned Rutgers at its own six yard line on 41-yard punt in the second quarter. Penn State (11/5): Punted nine times for 417 yards ... Five punts landed inside the PSU 20-yard line and three were inside the 10-yard line ... three punts traveled at least 50 yards.

EVANS' CAREER STATS - PUNTING

	GP	No	Yds	YPP	Long	TB	FC	120	50+	Blkd	
2021	12	69	2,886	41.8	62	4	17	12	12	-	
2022	9	55	2,464	44.8	69	2	14	21	19	1	
Totals	21	124	5.350	43.1	69	6	31	33	31	1	

EVANS' CAREER GAME-BY-GAME

20	222	

Opponent	No	Yds	Avg	Long	TB	FC	120	50+	Blkd	
Illinois	6	238	39.6	51	1	3	2	1	-	
Idaho	2	104	52.0	52	-	-	1	2	-	
Western Ky.	4	176	44.0	50	-	-	2	1	-	
at Cincinnati	7	315	45.0	53	1	2	2	3	-	
at Nebraska	10	443	44.3	61	-	4	3	4	1	
Michigan	6	289	48.2	52	-	-	2	2	-	
Maryland	3	149	49.7	57	-	1	-	1	-	
at Rutgers	8	333	41.6	51	-	3	4	2	-	
Penn State	9	417	46.3	69	-	1	5	3	-	
Totals	55	2,464	44.8	69	2	14	21	19	1	
2021										
Opponent	No	Yds	Avg	Long	TB	FC	120	50+	Blkd	
at lowa	8	341	42.6	58	1	-	1	2	-	

2021										
Opponent	No	Yds	Avg	Long	TB	FC	120	50+	Blkd	
at lowa	8	341	42.6	58	1	-	1	2	-	
Idaho	4	150	37.5	51	-	1	1	1	-	
Cincinnati	4	178	44.5	55	-	-	1	1	-	
at Western Ky.	2	90	45.0	48	1	1	1	-	-	
at Penn State	8	367	45.9	51	1	3	1	2	-	
Michigan State	5	197	39.4	55	1	1	1	1	-	
Ohio State	6	252	42.0	62	-	3	1	2	-	
at Maryland	7	271	38.7	57	-	2	1	1	-	
at Michigan	8	334	41.8	53	-	-	2	1	-	
Rutgers	6	265	44.2	49	-	3	2	-	-	
Minnesota	5	233	46.6	51	-	2	-	1	-	
at Purdue	6	208	34.7	49	-	1	-	-	-	
Totals	69	2.889	41.9	62	4	17	12	12	-	



2022 SEASON

Season: Appeared in one game ... made first-career appearance against Penn State (11/5) ... one of 31 student-athletes to make collegiate debut in 2022 ... one of 14 true freshmen to debut in 2022.

Penn State (11/5): Made collegiate debut on special teams



2022 SEASON

Season: Appeared in one game ... made collegiate debut against Idaho (9/10) ... one of 31 student-athletes to make collegiate debut in 2022.

Idaho (9/10): Appeared on offense in the fourth quarter.



2022 SEASON

Season: Appeared in three games ... made collegiate debut against Idaho (9/10) ... one of 31 student-athletes to make collegiate debut in 2022 ... played on special teams in every appearance.



CAREER NOTES & RECORDS

Leads all Indiana returners with 53 appearances ... Appeared in all but one game over the past five seasons after redshirting his first season on campus ... played safety his first two seasons before moving to husky for the 2020-21 seasons ... moved back to safety for the 2022 campaign ... led the team in interceptions (3) as a redshirt freshman in 2018 ... ranked the No. 4 prospect in Indiana and the No. 31 safety nationally by ESPN out of Avon High School.

2022 SEASON

Season: Started eight games ... missed the game against Penn State (11/5).

Illinois (9/2): Made five tackles ... made a solo stop on first-and-goal as part of a goal line stand in the fourth quarter. Idaho (9/10): Recorded four tackles and 0.5 sacks ... combined with Dasan McCullough on a third down sack to force a punt on the opening drive of the second half. Western Kentucky (9/17): Made 10 tackles for first career double-digit tackle game ... recovered the blocked field goal attempt in overtime and returned it 54 yards. at Cincinnati (9/24): Made five tackles. at Nebraska (10/1): Logged eight tackles ... grabbed one-handed interception at the 1-yard line in the third quarter ... also forced a fumble that was recovered by Nebraska. Michigan (10/8): Made six stops. Maryland (10/15): Recorded nine tackles ... seven stops were solo. at Rutgers (10/22): Made one tackle. ... tallied one pass breakup.

FITZGERALD'S CAREER STATS

	GP/GS	Solo	Ast	Ttl	TFL	Sacks	FF	FR-Yds	Int-Yds	QBH	PBU
2018	12/4	24	7	31	2.0-8	-	2	1-0	3-10	-	-
2019	13/5	24	3	27	1.0-2	-	-	-	-	1	3
2020	8/8	13	4	17	1.0-2	-	-	-	-	-	2
2021	12/6	32	9	41	5.5-25	1.0-11	-	-	-	-	-
2022	8/8	33	15	48	0.5-1	0.5-1	1	-	1-0	-	1
Totals	53/31	126	38	164	10.0-38	1.5-12	3	1-0	4-10	1	6

NOTES: Owns six career kickoff returns for an average of 12.5 yards per return ... has one rush for 25 yards (at Maryland; 2021).

FITZGERALD'S CAREER GAME-BY-GAME

2022

Opponent	Solo	Ast	Total	TFL	Sacks	FF	FR-Yds	Int-Yds	QBH	PBU
Illinois	3	2	5	-	-	-	-	-	-	-
Idaho	2	2	4	0.5-1	0.5-1	-	-	-	-	-
Western Ky.	6	4	10	-	-	-	-	-	-	-
at Cincinnati	4	1	5	-	-	-	-	-	-	-
at Nebraska	7	1	8	-	-	1	-	1-0	-	-
Michigan	4	2	6	-	-	-	-	-	-	-
Maryland	7	2	9	-	-	-	-	-	-	-
at Rutgers	-	1	1	-	-	-	-	-	-	1
Penn State				-D	NP (Injui	'y)-				
Totals	33	15	48	0.5-1	0.5-1	1	-	1-0	-	1

2021 Opponent	Solo	Ast	Total	TFL	Sacks	FF	FR-Yds	Int-Yds	QBH	PBU
at Iowa	-	-	-	-	-	-	-	-	-	-
Idaho	2	_	2	_	_	_	_	_	_	_
Cincinnati	2	_	2	_	_	_		_		_
at Western Ky			2	_	_	_	_	_	_	_
,		_		405	-	-	-	-	-	-
at Penn State	4	1	5	1.0-5	-	-	-	-	-	-
Michigan State		-	2	-	-	-	-	-	-	-
Ohio State	3	2	5	-	-	-	-	-	-	-
at Maryland	2	-	2	2.0-4	-	-	-	-	-	-
at Michigan	4	3	7	1.0-11	1.0-11	-	-	-	-	-
Rutgers	1	1	2	-	-	-	-	-	-	-
Minnesota	7	1	8	1.5-5	-	_	-	-	-	_
at Purdue	3	1	4	-	_	_	_	_	_	_
Totals	32	9	41	5.5-25	1.0-11	-	-	-	-	-
2020										
Opponent	Solo	Ast	Total	TFL	Sacks	FF	FR-Yds	Int-Yds	ΩВН	PBU
Penn State	3	-	3	-	-	-	-	-	-	-
at Rutgers	1	1	2	-	-	-	-	-	-	1
Michigan		2	2	_	_	_	_	_	_	_
at Michigan St		-	2	_	_	_	_	_	_	1
0	. 2	1	3	-	-	-	-	-	_	1
at Ohio State	_			-	-	-	-	-	-	-
vs. Maryland	2	-	2	-	-	-	-	-	-	-
at Wisconsin	2	-	2	1.0-2	-	-	-	-	-	-
vs. Ole Miss	1	-	11	-	-	-	-	-	-	-
Totals	12	4	16	1.0-2	-	-	-	-	-	2
2019										
Opponent	Solo		Total	TFL	Sacks	FF	FR-Yds	Int-Yds	QBH	PBU
vs. Ball State	-	1	1	-	-	-	-	-	-	-
Eastern Illinois	3	-	3	-	-	-	-	-	-	-
Ohio State	3	-	3	-	-	-	-	-	-	-
Connecticut	3	-	3	1.0-2	-	-	-	-	-	-
at Michigan St	. 4	_	4	_	_	_	_	_	1	2
Rutgers	-	_	_	_	_	_	_	_		1
at Maryland	2		2							
,	_	1		-	-	-	_	-	-	-
at Nebraska	-		1	-	-	-	-	-	-	-
Northwestern	-	1	1	-	-	-	-	-	-	-
at Penn State	1	-	1	-	-	-	-	-	-	-
Michigan	2	-	2	-	-	-	-	-	-	-
at Purdue	1	-	1	-	-	-	-	-	-	-
vs. Tennessee	5	-	5	-	-	-	-	-	-	-
Totals	24	3	37	1.0-2	-	-	-	-	1	3
2018										
Opponent			Total	TFL	Sacks	FF	FR-Yds	Int-Yds	QBH	PBU
at FIU	2	1	3	-	-	-	-	-	-	-
Virginia	-	-	-	-	-	-	1-0	-	-	-
Ball State	3	-	3	-	-	-	-	-	-	-
Michigan State	e 2	-	2	1.0-6	-	1	-	-	-	-
at Rutgers	-	1	1	-	-	-	-	-	-	-
at Ohio State	2	-	2	_	_	_	_	1-9	_	-
lowa	2	_	2	_	_	_	_	-	_	_
Penn State	3	1	4	-	-	-	-	1-1	-	-
				-	-	-	-		-	-
at Minnesota	2	-	2	-	-	1	-	1-0	-	-
	12	1	6	-	-	-	-	-	-	-
	5									
Maryland at Michigan	2	2	4	1.0-2	-	-	-	-	-	-
				1.0-2	-	- - 2	-	-	-	-



2022 SEASON

Season: Started all nine games as the kickoff specialist.

Illinois (9/2): Hit five kickoffs with three going for a touchback ... averaged 62.6 yards per kickoff. Idaho (9/10): Had four kickoffs including three that went for a touchback ... averaged 63.2 yards per kickoff. Western Kentucky (9/17): Kicked off six times for 383 yards and three touchbacks ... averaged 63.8 yards per kickoff. at Cincinnati (9/24): Hit three kickoffs for 191 yards ... two kicks went for touchbacks. at Nebraska (10/1): All four kickoffs went for touchbacks. Michigan (10/8): Kicked off twice for 118 yards. Maryland (10/15): Kicked off four times for 255 yards ... at Rutgers (10/22): Had three kickoffs for 194 yards and one touchback. Penn State (11/5): Both kickoffs went for touchbacks.

	GP	FG	PCT	PAT	PTS	0-29	30-39	40-49	50+	LG
2020	1	-	-	-	-	-	-	-	-	-
2021	3	-	-	2-2	2	-	-	-	-	-
2022	9	-	-	-	-	-	-	-	-	_
Totals	13	-	-	2-2	2	-	-	-	-	-

FREEMAN'S CAREER GAME-BY-GAME

2022									
Opponent	FG	PCT	PAT	PTS	0-29	30-39	40-49	50+	LG
Illinois	-	-	-	-	-	-	-	-	-
Idaho	-	-	-	-	-	-	-	-	-
Western Ky.	-	-	-	-	-	-	-	-	-
at Cincinnati	-	-	-	-	-	-	-	-	-
at Nebraska	-	-	-	-	-	-	-	-	-
Michigan	-	-	-	-	-	-	-	-	-
Maryland	-	-	-	-	-	-	-	-	-
at Rutgers	-	-	-	-	-	-	-	-	-
Penn State	-	-	-	-	-	-	-	-	_
Totals	-	-	-	-	-	-	-	-	-
2021									

2021									
Opponent	FG	PCT	PAT	PTS	0-29	30-39	40-49	50+	LG
at lowa					-DNP-				
Idaho	-	-	2-2	2	-	-	-	-	-
Cincinnati					-DNP-				
at Western Ky.	-	-	-	-	-	-	-	-	-
at Penn State					-DNP-				
Michigan State					-DNP-				
Ohio State					-DNP-				
at Maryland	-	-	-	-	-	-	-	-	-
at Michigan					-DNP-				
Rutgers					-DNP-				
Minnesota					-DNP-				
at Purdue					-DNP-				
Totals	-	-	2-2	2	-	-	-	-	-
2020									

ı	2020									
	Opponent	FG	PCT	PAT	PTS	0-29	30-39	40-49	50+	LG
	Penn State					-DNP-				
	at Rutgers	-	-	-	-	-	-	-	-	-
	vs. Michigan					-DNP-				
	at Michigan St.					-DNP-				
	at Ohio State					-DNP-				
	vs. Maryland					-DNP-				
	at Wisconsin					-DNP-				
	vs. Ole Miss					-DNP-				
ı	Totals	-	-	-	-	-	-	-	-	-



2022 SEASON

Season: Appeared in all nine games.

Illinois (9/2): Made one tackle. at Cincinnati (9/24): Recorded one tackle. at Nebraska (10/1): Made one tackle. Michigan (10/8): Tallied two stops. Penn State (11/5): Recorded four tackles ... combined with Kaiden Turner on a tackle for loss in the fourth quarter.

GRIER'S CAREER STATS

	GP/GS	Solo	Ast	Ttl	TFL	Sacks	FF	FR-Yds	Int-Yds	QBH	PBU
2021	6/-	1	-	1	-	-	-	-	-	-	-
2022	9/-	5	4	9	0.5-1	-	-	-	-	-	-
Totals	15/-	6	4	10	0.5-1		-	-	-	-	-

GRIER'S CAREER GAME-BY-GAME

2	n	22	
_	u	~	

Opponent	Solo	Ast	Total	TFL	Sacks	FF	FR-Yds	Int-Yds	QBH	<u>PBU</u>
Illinois	1	-	1	-	-	-	-	-	-	-
Idaho	-	-	-	-	-	-	-	-	-	-
Western Ky.	-	-	-	-	-	-	-	-	-	-
at Cincinnati	-	1	1	-	-	-	-	-	-	-
at Nebraska	-	1	1	-	-	-	-	-	-	-
Michigan	1	1	2	-	-	-	-	-	-	-
Maryland	-	-	-	-	-	-	-	-	-	-
at Rutgers	-	-	-	-	-	-	-	-	-	-
Penn State	3	1	4	0.5-1	-	-	-	-	-	-
Totals	5	4	9	0.5-1	-	-	-	-	-	-

2021										
Opponent	Solo	Ast	Total	TFL	Sacks	FF	FR-Yds	Int-Yds	QBH	PBU
at lowa					-DNP-					
Idaho	-	-	-	-	-	-	-	-	-	-
Cincinnati					-DNP-					
at Western Ky	'.				-DNP-					
at Penn State					-DNP-					
Michigan State	е				-DNP-					
Ohio State					-DNP-					
at Maryland	-	-	-	-	-	-	-	-	-	-
at Michigan	-	-	-	-	-	-	-	-	-	-
Rutgers	1	-	1	-	-	-	-	-	-	-
Minnesota	-	-	-	-	-	-	-	-	-	-
at Purdue	-	-	-	-	-	-	-	-	-	-
Totals	1	-	1	-	-	-	-	-	-	-



2022 SEASON

Season: Appeared in three games.

Idaho (9/10): Appeared on special teams to make season debut.

GRIESER'S CAREER STATS

	GP/GS	Solo	Ast	l ti	IFL	Sacks	FF	FR-Yds	Int-Yds	GRH	<u> PBU</u>
2020						-DNP-					
2021	1/-	-	-	-	-	-	-	-	-	-	-
2022	3/-	-	-	-	-	-	-	-	-	-	
Totals	4/-	-	-	-	-	-	-	-	-	-	-



CAREER NOTES & RECORDS

Appeared in 26 career games with 24 starts.

Season: Started all nine games at left tackle ... tied for most snaps played among offensive linemen in the BigTen and No. 5 in the FBS (570) with teammate Mike Katic.

Illinois (9/2): Protected Connor Bazelak to the tune of 330 yards passing. Idaho (9/10): Helped the offense pile up 436 yards of total offense, including 239 yards rushing ... part of an offensive line that did not allow a sack ... PFF charted one total pressure allowed, which tied for the fewest among Power 5 programs in Week 2 ... Paved the way for three different rushers to score touchdowns (Josh Henderson, Donaven McCulley, Shaun Shivers) ... protected Connor Bazelak in his eighth career multi-touchdown pass game. Western Kentucky (9/17): Played all 90 snaps at left tackle ... protected quarterback Connor Bazelak as he threw for 364 yards and two touchdowns ... helped the offense gain 484 yards of total offense. Maryland (10/15): Protected Connor Bazelak in his three passing touchdown performance.



CAREER NOTES & RECORDS

Earned mechanical engineering degree from West Texas A&M prior to transferring to Indiana ... owns 43 career appearances with 38 starts ... started 32 games at left tackle and appeared in 34 overall at WTAMU from 2018-21.

2022 SEASON

Season: Appeared in all nine games with six starts at right tackle ... one of 16 transfer student-athletes to make IU debut in 2022 ... made first start for Indiana against Idaho

Illinois (9/2): Entered the game in the second quarter after an injury to Matthew Bedford and played the entire second half ... protected Connor Bazelak to the tune of 330 yards passing. Idaho (9/10): Made first start as a Hoosier at right tackle ... helped the offense pile up 436 yards of total offense, including 239 yards rushing ... part of an offensive line that did not allow a sack ... PFF charted one total pressure allowed, which tied for the fewest among Power 5 programs in Week 2 ... Paved the way for three different rushers to score touchdowns (Josh Henderson, Donaven McCulley, Shaun Shivers) ... protected Connor Bazelak in his eighth career multi-touchdown pass game. Western Kentucky (9/17): Played all 90 snaps ... protected quarterback Connor Bazelak as he threw for 364 yards and two touchdowns ... helped the offense gain 484 yards of total offense. Maryland (10/15): Protected Connor Bazelak in his three passing touchdown performance.



2022 SEASON

Season: Appeared in seven games ... appeared on special teams in each game ... missed games versus Maryland and at Rutgers.

Idaho (9/10): Made one tackle on special teams. Western Kentucky (9/17): Had one stop on special teams.

HARRIS' CAREER STATS - RECEIVING

	GP/GS	Rec	Yds	YPR	YPG	TD	Long	High
2019	3/-	-	-	-	-	-	-	-
2020	5/-	-	-	-	-	-	-	-
2021	11/-	-	-	-	-	-	-	-
2022	7/-	-	-	-	-	-	-	-
Totals	26/-	-	-	-	-	-	-	-

NOTES: Owns three career tackles, all coming on special teams (Cincinnati, 2021; Idaho, 2022: Western Kentucky, 2022).



CAREER NOTES & RECORDS

Appeared in 32 career games with 17 starts \dots Spent two seasons at Ole Miss with 21 games and 17 starts \dots Owns two career interceptions.

2022 SEASON

Season: Appeared in seven games with one start ... made first IU start against Penn State (11/5).

Illinois (9/2): Made one solo stop. at Cincinnati (9/24): Made two tackles. at Nebraska (10/1): Made three tackles ... first career game with multiple tackles. Michigan (10/8): Recorded a pair of tackles ... forced a fumble in the fourth quarter that was recovered by Michigan. Maryland (10/15): Made two tackles. at Rutgers (10/22): Recorded six stops. Penn State (11/5): Tallied seven tackles.

HAYNES' CAREER STATS (* - at Ole Miss)

	GP/GS	Solo	Ast	Ttl	TFL	Sacks	FF	FR-Yds	Int-Yds	ΩВН	PBU
2019*	11/10	31	24	55	0.5-1	-	-	-	1-13	-	1
2020*	10/7	18	13	31	0.5-3	-	-	-	1-0	-	2
2021	4/-	1	4	5	-	-	-	-	-	-	-
2022	7/1	17	6	23	-	-	1	-	-	-	-
IU	11/1	18	10	28	-	-	1	-	-	-	-
Totals	32/18	67	47	114	1.0-4	-	1	-	2-13	-	3

HAYNES' CAREER GAME-BY-GAME (* - at Ole Miss)

2022										
Opponent	Solo	Ast	Total	TFL	Sacks	FF	FR-Yds	Int-Yds	QBH	PBU
Illinois	1	-	1	-	-	-	-	-	-	-
Idaho					-DNP-					
Western Ky.					-DNP-					
at Cincinnati	1	1	2	-	-	-	-	-	-	-
at Nebraska	3	-	3	-	-	-	-	-	-	-
Michigan	1	1	2	-	-	1	-	-	-	-
Maryland	2	-	2	-	-	-	-	-	-	-
at Rutgers	3	3	6	-	-	-	-	-	-	-
Penn State	6	1	7	-	-	-	-	-	-	-
Totals	17	6	23	-	-	1	-	-	-	-

2021										
Opponent :	Solo	Ast	Total	TFL	Sacks	FF	FR-Yds	Int-Yds	QBH	PBU
at lowa					-DNP-					
Idaho					-DNP-					
Cincinnati	-	1	1	-	-	-	-	-	-	-
at Western Ky.	-	-	-	-	-	-	-	-	-	-
at Penn State	1	2	3	-	-	-	-	-	-	-
Michigan State	-	1	1	-	-	-	-	-	-	-
Ohio State				-D	NP (Injui	y)-				
at Maryland				-D	NP (Injui	y)-				
at Michigan				-D	NP (Injui	y)-				
Rutgers				-D	NP (Injui	y)-				
Minnesota				-D	NP (Injui	y)-				
at Purdue				-D	NP (Injui	y)-				
Totals	1	4	5	-	-	-	-	-	-	-

2020^										
Opponent	Solo	Ast	Total	TFL	Sacks	FF	FR-Yds	Int-Yds	QBH	PBU
Florida	-	-	-	-	-	-	-	-	-	-
at Kentucky	-	-	-	-	-	-	-	-	-	-
Alabama	-	-	-	-	-	-	-	-	-	-
at Arkansas	3	2	5	0.5-3	-	-	-	1-0	-	-
Auburn	3	2	5	-	-	-	-	-	-	-
at Vanderbilt	-	2	2	-	-	-	-	-	-	-
South Carolina	5	4	9	-	-	-	-	-	-	1
Mississippi Stat	te 1	-	1	-	-	-	-	-	-	-
at LSU	2	3	5	-	-	-	-	-	-	-
vs. Indiana	4	-	4	-	-	-	-	-	-	1
Totals	18	13	31	0.5-3	-	-	-	1-0	-	2

lotais	10	13	31	0.5-3	-	-	-	1-0	-	2
2019 [^] Opponent	Solo	Λet	Total	TFL	Sacks	FF	FR-Vde	Int-Yds	ORH	PBU
		ASI		11.5	Jacks		111-1US	iiit-ius	QDII	1 00
at Memphis	5	1	6	-	-	-	-	-	-	-
Arkansas	3	-	3	-	-	-	-	-	-	-
Southeastern	La. 1	5	6	0.5-1	-	-	-	1-13	-	1
Cal	3	3	6	-	-	-	-	-	-	-
at Alabama	1	-	1	-	-	-	-	-	-	-
Vanderbilt					-DNP-					
at Missouri	4	1	5	-	-	-	-	-	-	-
Texas A&M	1	4	5	-	-	-	-	-	-	-
at Auburn	8	2	10	-	-	-	-	-	-	-
New Mexico S	St. 4	1	5	-	-	-	-	-	-	-
LSU	-	1	1	-	-	-	-	-	-	-
at Mississippi	St. 1	6	7	-	-	-	-	-	-	-
Totals	18	13	31	0.5-3	•	-	-	1-0	-	2



CAREER NOTES & RECORDS

Earned media degree from Indiana in December 2021 ... Appeared in 46 games with 25 starts.

2022 SEASON

Season: Appeared in seven games with five starts ... missed first two games of the season due to injury.

Western Kentucky (9/17): Made season debut. at Cincinnati (9/24): Made first two tackles of the season. at Nebraska (10/1): Made first start since 2020 ... recorded one tackle. Michigan (10/8): Blocked Michigan's field goal attempt in the second quarter for first career blocked kick. at Rutgers (10/22): Made one tackle. Penn State (11/5): Recorded five tackles.

HEAD JR.'S CAREER STATS

	GP/GS	Solo	Ast	Ttl	TFL	Sacks	FF	FR-Yds	Int-Yds	QBH	PBU
2018	11/-	13	4	17	3.0-6	-	-	-	-	3	-
2019	13/13	14	6	20	4.0-20	2.5-18	1	-	-	5	3
2020	8/7	10	7	17	2.0-13	1.5-12	-	1-0	-	3	1
2021	7/-	4	-	4	1.0-1	-	-	-	-	-	-
2022	7/5	5	4	9	-	-	-	-	-	1	-
Totals	46/25	46	21	67	10.0-40	4.0-30	1	1-0	-	12	4

HEAD JR.'S CAREER GAME-BY-GAME

_	_	_
7	O	7

Opponent	Solo	Ast	Total	TFL	Sacks	FF	FR-Yds	Int-Yds	QBH	PBU
Illinois				-DI	NP (Injui	'y)-				
Idaho				-DI	NP (Injui	y)-				
Western Ky.	-	-	-	-	- '	-	-	-	-	-
at Cincinnati	1	1	2	-	-	-	-	-	-	-
at Nebraska	1	-	1	-	-	-	-	-	1	-
Michigan	-	-	-	-	-	-	-	-	-	-
Maryland	-	-	-	-	-	-	-	-	-	-
at Rutgers	-	1	1	-	-	-	-	-	-	-
Penn State	3	2	5	-	-	-	-	-	-	-
Totals	5	4	9	-	-	-	-	-	1	-

2021

Op	ponent	Solo	Ast	Total	TFL	Sacks	FF I	FR-Yds	Int-Yds	QBH	PBU
at lo	owa				-D	NP (Inju	ıry)-				
Idah	10				-D	NP (Inju	ıry)-				
Cin	cinnati				-D	NP (Inju	ıry)-				
at V	Vestern Ky.				-D	NP (Inju	ıry)-				
at F	enn State				-D	NP (Inju	ıry)-				
Mic	higan State	-	-	-	-	-	-	-	-	-	-
Ohi	o State	-	-	-	-	-	-	-	-	-	-
at N	/laryland	-	-	-	-	-	-	-	-	-	-
at N	/lichigan	-	-	-	-	-	-	-	-	-	-
Rut	gers	1	-	1	-	-	-	-	-	-	-
Mir	inesota	2	-	2	1.0-1	-	-	-	-	-	-
at F	urdue	1	-	11	-	-	-	-	-	-	-
Tot	als	4	-	4	1.0-1	-	-	-	-	-	-

2020

Opponent	Solo	Ast	Total	TFL	Sacks	FF	FR-Yds	Int-Yds	QBH	PBU
Penn State	3	2	5	-	-	-	-	-	-	-
at Rutgers	-	1	1	0.5-7	0.5-7	-	-	-	2	-
Michigan	1	-	1	1.0-5	1.0-5	-	-	-	-	-
at Michigan St	t. 1	1	2	0.5-1	-	-	1-0	-	-	-
at Ohio State	2	2	4	-	-	-	-	-	-	-
Maryland	-	-	-	-	-	-	-	-	1	1
at Wisconsin	1	-	1	-	-	-	-	-	-	-
vs. Ole Miss	2	1	3	-	-	-	-	-	-	-
Totals	10	7	17	2.0-13	1.5-12		1-0	-	3	1

2019

Opponent	Solo	Ast	Total	TFL	Sacks	FF	FR-Yds	Int-Yds	QBH	PBU
vs. Ball State	2	-	2	1.0-2	-	-	-	-	1	-
Eastern Illinois	2	2	4	1.5-13	1.5-13	-	-	-	-	1
Ohio State	-	-	-	-	-	-	-	-	-	-
Connecticut	-	-	-	-	-	-	-	-	1	-
at Michigan St	. 1	3	4	05-0	-	-	-	-	2	-
Rutgers	-	-	-	-	-	-	-	-	-	-
at Maryland	1	-	1	-	-	-	-	-	-	-
at Nebraska	2	1	3	-	-	-	-	-	-	-
Northwestern	2	-	2	-	-	-	-	-	1	-
at Penn State	2	-	2	1.0-5	1.0-5	1	-	-	-	-
Michigan	2	-	2	-	-	-	-	-	-	1
at Purdue	-	-	-	-	-	-	-	-	-	-
vs. Tennessee	- :	-	-	-	-	-	-	-	-	1
Totals	14	6	20	4.0-20	2.5-18	1	-	-	5	3

2018										
Opponent	Solo	Ast	Total	TFL	Sacks	FF	FR-Yds	Int-Yds	QBH	PBU
at FIU	-	-	-	-	-	-	-	-	-	-
Virginia	-	-	-	-	-	-	-	-	-	-
Ball State	2	-	2	1.0-4	-	-	-	-	2	-
Michigan State	∋ -	1	1	-	-	-	-	-	-	-
at Rutgers	1	-	1	-	-	-	-	-	-	-
at Ohio State	3	1	4	-	-	-	-	-	-	-
lowa	1	-	1	1.0-1	-	-	-	-	-	-
Penn State	-	-	-	-	-	-	-	-	1	-
at Minnesota	-	-	-	-	-	-	-	-	-	-
Maryland	2	-	2	1.0-1	-	-	-	-	-	-
at Michigan	1	2	3	-	-	-	-	-	-	-
Purdue	3	0	3	-	-	-	-	-	-	-
Totals	10	4	14	3 0-6	-		-	-		



CAREER NOTES & RECORDS

Enrolled in spring classes and participated in practice ... one of two FBS running backs to lead their team in receiving touchdowns entering Week 11 in 2022, according to PressBox Live by StatPerform.

2022 SEASON

Season: Appeared in all nine games ... one of 16 transfer student-athletes to make IU debut in 2022 ... Teamed with **Shaun Shivers** at Cincinnati (9/24) to become the first running back duo with receiving touchdowns in the same game for IU since *Jeremi Johnson* and *Levron Williams* against Northwestern in 2001 ... produced first career multi-touchdown game agaisnt Maryland (10/15).

Illinois (9/2): Saw time on offense and special teams ... Rushed six times for 7 yards. Idaho (9/10): Rushed seven times for 58 yards ... scored first career touchdown on an 8-yard rush up the middle in the third quarter ... accounted for 36 of 41 yards on the scoring drive ... one of three Hoosiers to rush for a touchdown. Western Kentucky (9/17): Rushed 11 times for 65 yards ... made impressive one-handed catch for 32-yard gain ... scored fourth quarter touchdown on 19-yard rush ... scored in back-to-back games for first time in his career. at Cincinnati (9/24): Ran 12 times for 29 yards ... made three catches for 29 yards ... grabbed first career touchdown reception on 19yard pass in the second quarter to move streak to three straight games with a score. at Nebraska (10/1): Made three catches for 44 yards ... rushed five times for 22 yards. Michigan (10/8): Rushed six times for 10 yards ... caught career high four balls for 34 yards ... scored on an 11-yard touchdown pass in the second quarter. Maryland (10/15): Rushed five times for 20 yards ... caught three passes for 60 yards ... scored a rushing and receiving touchdown for first multi-touchdown game of his career ... caught a 44-yard touchdown for the longest play from scrimmage in his career. at Rutgers (10/22): Rushed four times for 31 yards ... caught one ball for 9 yards. Penn State (11/5): Rushed seven times for 44 yards ... made one catch for 9 yards.

HENDERSON'S CAREER STATS - RUSHING (* - at North Carolina)

	GP/GS	Car	Yds	YPC	YPG	TD	Long	High	
2019*	8/-	18	127	7.1	15.9	-	35-MER	98-MER	
2020*	12/-	18	61	3.4	5.1	-	16-NCST	27-NCST	
2021*	3/-	5	21	4.2	7.0	-	14-VT	16-VT	
2022	9/-	63	286	4.5	31.8	3	23-PSU	65-WKU	
IU	9/-	63	286	4.5	31.8	3	23-PSU	65-WKU	
Totals	32/-	104	495	4.8	15.5	3	35-MER	98-MER	

HENDERSON'S CAREER STATS - RECEIVING (* - at North Carolina)

	GP/GS	Rec	Yds	YPR	YPG	TD	Long	High
2019*	8/-	-	-	-	-	-	-	-
2020*	12/-	3	10	3.3	8.0	-	8-SU	8-SU
2021*	3/-	-	-	-	-	-	-	-
2022	9/-	18	232	12.9	25.8	3	44-UMD	60-UMD
IU	9/-	18	232	12.9	25.8	3	44-UMD	60-UMD
Totals	32/-	21	242	11.5	7.6	3	44-UMD	60-UMD

2022		Ru	shin	ıg		Recei	iving	9
Opponent	No.	Yds	TD	Lg	No.	Yds	TD	Lg
Illinois	6	7	-	7	-	-	-	-
ldaho	7	58	1	14	2	15	-	11
Western Ky.	11	65	1	19	1	32	-	32
at Cincinnati	12	29	-	6	3	29	1	19
at Nebraska	5	22	-	13	3	44	-	24
Michigan	6	10	-	11	4	34	1	11
Maryland	5	20	1	14	3	60	1	44
at Rutgers	4	31	-	10	1	9	-	9
Penn State	7	44	-	23	1	9	-	9
Totals	63	286	3	23	18	232	3	44

2021*		Ru	shin	g
Opponent	No.	Yds	TD	Lg
at Virginia Tech	-	-	-	-
Georgia State	2	5	-	3
Virginia	3	16	-	14
at Georgia Tech		-	DNP	-
Duke		-	DNP	-
Florida State		-	DNP	-
Miami		-	DNP	-
at Notre Dame		-	DNP	-
Wake Forest		-	DNP	-
at Pittsburgh		-	DNP	-
Wofford		-	DNP	-
at NC State		-	DNP	-
South Carolina		-	DNP	-
Totals	5	21	-	14

2020*		Rush	ing		F	Recei	ving		
Opponent	No.	Yds	ΤĎ	Lg	No.	Yds	TD	Lg	
Syracuse	1	-5	-	-	1	8	-	8	
at Boston College) -	-	-	-	-	-	-	-	
Virginia Tech	-	-	-	-	-	-	-	-	
at Florida State	-	-	-	-	-	-	-	-	
NC State	5	27	-	16	-	-	-	-	
at Virginia	-	-	-	-	-	-	-	-	
at Duke	1	0	-	-	1	0	-	-	
Wake Forest	-	-	-	-	-	-	-	-	
Notre Dame	-	-	-	-	-	-	-	-	
Western Carolina	4	16	-	7	-	-	-	-	
Miami (Fla.)	1	8	-	8	-	-	-	-	
Texas A&M	6	15	-	5	1	2	-	2	
Totals	18	61	-	16	3	10	-	8	

2019*		Rush	ing	
Opponent	No.	Yds	TĎ	Lg
South Carolina		-1	DNF)_
Miami		-	DNF	-
at Wake Forest		-1	DNF	P_
Appalachian State	e -	-	-	-
Clemson	-	-	-	-
at Georgia Tech	-	-	-	-
at Virginia Tech	-	-	-	-
Duke	-	-	-	-
Virginia		-	DNF)_
at Pittsburgh		-	DNF)_
Mercer	13	98	-	35
NC State	5	29	-	11
Temple	-	-	-	-
Totals	18	127	-	35



2022 SEASON

Season: Appeared in all nine games with one start \dots made first career start at Cincinnati (9/24).

Idaho (9/10): Made first career tackle. Western Kentucky (9/17): Made crucial stop on third-and-goal to force a field goal in the fourth quarter. at Cincinnati (9/24): Made first career start ... recorded three tackles ... tallied first career tackle for loss with a solo stop behind the line in the second quarter. at Nebraska (10/1): Tallied one stop. Michigan (10/8): Recorded a pair of tackles. Maryland (10/15): Made one stop. at Rutgers (10/22): Tallied four tackles ... first career game with four stops. Penn State (11/5): Recorded four tackles ... combined with Beau Robbins on a tackle for loss in the fourth quarter.

HOHLT'S CAREER STATS

	GP/GS	Solo	Ast	Ttl	TFL	Sacks	FF	FR-Yds	Int-Yds	QBH	PBU
2021	2/-	-	-	-	-	-	-	-	-	-	-
2022	9/1	11	6	17	1.5-3	-	-	-	-	-	-
Totals	11/1	11	6	17	1.5-3	-		-		-	

HOHLT'S CAREER GAME-BY-GAME

2022										
Opponent	Solo	Ast	Total	TFL	Sacks	FF	FR-Yds	Int-Yds	QBH	PBU
Illinois	-	-	-	-	-	-	-	-	-	-
Idaho	-	1	1	-	-	-	-	-	-	-
Western Ky.	1	-	1	-	-	-	-	-	-	-
at Cincinnati	2	1	3	1.0-2	-	-	-	-	-	-
at Nebraska	-	1	1	-	-	-	-	-	-	-
Michigan	2	-	2	-	-	-	-	-	-	-
Maryland	1	-	1	-	-	-	-	-	-	-
at Rutgers	3	1	4	-	-	-	-	-	-	-
Penn State	2	2	4	0.5-1	-	-	-	-	-	-
Totals	11	6	17	1.5-3	-	-	-	-	-	-

2021

LVLI										
Opponent S	Solo	Ast	Total	TFL	Sacks	FF	FR-Yds	Int-Yds	QBH	PBU
at lowa					-DNP-					
Idaho					-DNP-					
Cincinnati					-DNP-					
at Western Ky.					-DNP-					
at Penn State					-DNP-					
Michigan State					-DNP-					
Ohio State					-DNP-					
at Maryland					-DNP-					
at Michigan					-DNP-					
Rutgers	-	-	-	-	-	-	-	-	-	-
Minnesota	-	-	-	-	-	-	-	-	-	-
at Purdue					-DNP-					
Totals	-	-	-	-	-	-	-	-	-	



2022 SEASON

Season: Appeared in one game ... made first-career appearance against Idaho (9/10) ... one of 31 student-athletes to make collegiate debut in 2022.

Idaho (9/10): Appeared on special teams.

HOLE'S CAREER STATS

	GP/GS	Solo	Ast	Ttl	TFL	Sacks	FF	FR-Yds	Int-Yds	QBH	PBU
2021						-DNP-					
2022	1/-	-	-	-	-	-	-	-	-	-	-
Totals	1/-	-	-	-	-	-	-	-	-	-	-



2022 SEASON

Minnesota

at Purdue

Totals

Season: Appeared in eight games with one start ... made first-career start at Nebraska (10/1).

at Cincinnati (9/24): Made first catch of the season for 5 yards ... logged one tackle. at Nebraska (10/1): Earned first career start ... caught one pass for 7 yards.

HOLT-BENNETT'S CAREER STATS - RECEIVING

	GP/GS	Rec	Yds	YPR	YPG	TD	Long	High
2021	8/-	1	29	29.0	3.6	1	29-MINN	29-MINN
2022	8/1	2	12	6.0	1.5	-	7-NEB	7-NEB
Totals	16/1	3	41	13.7	2.6	1	29-MINN	29-MINN

NOTES: Attempted one career pass (at Michigan; 2021); owns one career tackle (at Cincinnati: 2022)

HOLT-BENNETT'S CAREER GAME-BY-GAME

HOLI-BEINNETT S CA		
2022	Receiving	
Opponent	No. Yds TD Lg	
Illinois		
Idaho		
Western Ky.		
at Cincinnati	1 5 - 5	
at Nebraska	1 7 - 7	
Michigan		
Maryland	-DNP-	
at Rutgers		
Penn State		
Totals	2 12 - 7	
2021	Receiving	
2021 Opponent	Receiving No. Yds TD Lg	
Opponent	No. Yds TD Lg	
Opponent at lowa	No. Yds TD Lg -DNP-	
Opponent at lowa Idaho	No. Yds TD Lg -DNP- -DNP-	
Opponent at lowa Idaho Cincinnati	No. Yds TD Lg -DNP- -DNP- -DNP-	
Opponent at lowa Idaho Cincinnati at Western Ky. at Penn State Michigan State	No. Yds TD Lg -DNP- -DNP- -DNP-	
Opponent at lowa Idaho Cincinnati at Western Ky. at Penn State	No. Yds TD Lg -DNP- -DNP- -DNP-	
Opponent at lowa Idaho Cincinnati at Western Ky. at Penn State Michigan State Ohio State at Maryland	No. Yds TD Lg -DNP- -DNP- -DNP-	
Opponent at lowa Idaho Cincinnati at Western Ky. at Penn State Michigan State Ohio State	No. Yds TD Lg -DNP- -DNP- -DNP-	

29

29 1

1 29



2022 SEASON

2022

Season: Appeared in six games ... moved to linebacker during the season.

Idaho (9/10): Rushed two times for 12 yards.

HOWLAND'S CAREER STATS - RUSHING

	GP/GS	Car	Yds	YPC	YPG	TD	Long	High	
2021	3/-	6	20	3.3	6.7	-	8-OSU	17-OSU	
2022	6/-	2	12	6.0	2.0	-	9-IDA	9-IDA	
Totals	9/-	8	32	4.0	3.6	-	9-IDA	9-IDA	

HOWLAND'S CAREER GAME-BY-GAME

Rushing

2022		Kusr		
Opponent	No.	Yds	TD	Lg
Illinois		-	DNP	-
Idaho	2	12	-	9
Western Ky.		-	DNP	-
at Cincinnati	-	-	-	-
at Nebraska	-	-	-	-
Michigan	-	-	-	-
Maryland	-	-	-	-
Rutgers		-	DNP	-
Penn State	-	-	-	-
Totals	2	12	-	9
2021		Rush	ing	
Opponent	No.	Yds	TD	Lq
at Iowa			DNP	
Idaho		-	DNP	-
Cincinnati		_	DNP	_
at Western Ky.			DNP	_
at Penn State			DNP	
Michigan State			DNP	
Ohio State	5	17		8
at Maryland	J		DNP	-
			DNP	
at Michigan				
Rutgers			DNP	
Minnesota	1	3	-	3
at Purdue	-	-	-	-
Totals	6	20	-	8



CAREER NOTES & RECORDS

Spent two seasons at UCLA before transferring to Indiana.

2022 SEASON

Season: Appeared in all nine games with one start ... one of 16 transfer student-athletes to make IU debut in 2022.

Illinois (9/2): Made one stop. Western Kentucky (9/17): Made two tackles ... recorded first career interception on a deflected ball in the end zone ... recovered a fumble forced by Cam Jones in the fourth quarter. at Cincinnati (9/24): Made one tackle ... combined with Demarcus Elliott on a fourth-quarter sack. at Nebraska (10/1): Recovered a fumble in the end zone ... scored first career touchdown. Michigan (10/8): Recorded two tackles ... combined with Dasan McCullough on a tackle for loss in the third quarter. Maryland (10/15): Made three tackles ... recorded a tackle for loss on a 4-yard stop on third down in the third quarter. at Rutgers (10/22): Recorded a pair of tackles. Penn State (11/5): Made two tackles.

JACKSON'S CAREER STATS (* - at UCLA)

	GP/GS	Solo	Ast	Ttl	TFL	Sacks	FF	FR-Yds	Int-Yds	QBH	PBU
2020*	1/-	1	-	1	1.0-1	-	-	-	-	-	-
2021*	7/-	5	1	6	1.0-7	1.0-7	-	1-0	-	-	-
2022	9/1	5	8	13	2.0-8	0.5-3	-	2-0	1-10	-	-
IU	9/1	5	8	13	2.0-8	0.5-3	-	2-0	1-10	-	-
Totals	17/1	11	9	20	4.0-16	1.5-10	-	3-0	1-10	-	-

NOTES: Scored one career touchdown on a fumble recovery in the end zone (at Nebraska; 2021).

JACKSON'S CAREER GAME-BY-GAME (* - at UCLA)

Opponent	Solo	Ast	Total	TFL	Sacks	FF	FR-Yds	Int-Yds	QBH	PBU
Illinois	1	-	1	-	-	-	-	-	-	-
Idaho	-	-	-	-	-	-	-	-	-	-
Western Ky.	-	2	2	-	-	-	1-0	1-10	-	-
at Cincinnati	-	1	1	0.5-3	0.5-3	-	-	-	-	-
at Nebraska	-	-	-	-	-	-	1-0	-	-	-
Michigan	-	2	2	0.5-1	-	-	-	-	-	-
Maryland	3	-	3	1.0-4	-	-	-	-	-	-
at Rutgers	-	2	2	-	-	-	-	-	-	-
Penn State	1	1	2	-	-	-	-	-	-	-
Totals	5	8	13	2.0-8	0.5-3	-	2-0	1-10	-	-

2021*										
Opponent	Solo	Ast	Total	TFL	Sacks	FF	FR-Yds	Int-Yds	QBH	PBU
Hawaii	2	-	2	-	-	-	-	-	-	-
LSU	-	-	-	-	-	-	-	-	-	-
Fresno State	-	-	-	-	-	-	1-0	-	-	-
at Stanford	-	-	-	-	-	-	-	-	-	-
Arizona State					-DNP-					
at Arizona	3	-	3	1.0-7	1.0-7	-	-	-	-	-
at Washington	-	1	1	-	-	-	-	-	-	-
Oregon	-	-	-	-	-DNP-					
at Utah					-DNP-					
Colorado	-	-	-	-	-	-	-	-	-	-
at USC					-DNP-					
California					-DNP-					
Totals	5	1	6	1.0-7	1.0-7	-	1-0	-	-	-

2020*										
Opponent	Solo	Ast	Total	TFL-Yds	Sacks	FF	FR-Yds	Int-Yds	QBH	PBU
at Colorado	1	-	1	1.0-1	-	-	-	-	-	-
California					-DNP-					
at Oregon					-DNP-					
Arizona					-DNP-					
at Arizona State)				-DNP-					
USC					-DNP-					
Stanford					-DNP-					
Totals	1	-	1	1.0-1	-	-	-	-	-	-



2022 SEASON

Season: Appeared in four games ... made collegiate debut versus Illinois (9/2) ... one of 31 student-athletes to make collegiate debut in 2022 ... one of 14 true freshmen

Illinois (9/2): Made two tackles. Michigan (10/8): Recorded one tackle.

JAMES' CAREER STATS

	GP/GS	Solo	Ast	Ttl	TFL	Sacks	FF	FR-Yds	Int-Yds	QBH	PBU
2022	4/-	1	2	3	-	-	-	-	-	-	-
Totals	4/-	1	2	3		-	-			-	-

JAMES' CAREER GAME-BY-GAME

2022

Opponent	Solo	Ast	Total	TFL	Sacks	FF	FR-Yds	Int-Yds	QBH	PBU
Illinois	-	2	2	-	-	-	-	-	-	-
Idaho	-	-	-	-	-	-	-	-	-	-
Western Ky.	-	-	-	-	-	-	-	-	-	-
at Cincinnati					-DNP-					
at Nebraska					-DNP-					
Michigan	1	-	1	-	-	-	-	-	-	-
Maryland					-DNP-					
at Rutgers					-DNP-					
Penn State					-DNP-					
Totals	1	2	3	-	-	-	-	-	-	-



CAREER NOTES & RECORDS

Enrolled in spring classes an participated in practice ... Appeared in 44 career games with 15 stats ... Spent four seasons at Miami (Fla.) with 35 games and 11 starts on his record before transferring to Indiana.

2022 SEASON

Season: Appeared in nine games with four starts ... one of 16 transfer student-athletes to make IU debut in 2022 ... both pass breakups have led to Indiana interceptions.

Illinois (9/2): Made six tackles ... Added one sack ... Totaled 1.5 tackles for loss ... Logged second-quarter sack of Tommy DeVito \dots Combined with Jaylin Williams on a fourth-quarter tackle for loss. Idaho (9/10): Logged three stops. Western Kentucky (9/17): Made one tackle ... deflected the pass that led to Myles Jackson's fourthquarter interception. at Cincinnati (9/24): Registered two tackles. at Nebraska (10/1): Had five tackles \dots posted a solo tackle for loss in the fourth quarter to force a Nebraska punt. Michigan (10/8): Posted first career double-digit tackle game with 13 stops ... stopped a Michigan run in the backfield for a 2-yard tackle for loss in the second quarter ... tipped the pass that led to a Devon Matthews interception in the third quarter. Maryland (10/15): Recorded six tackles ... had a solo tackle for loss on third down in the second quarter to force a Maryland punt. at Rutgers (10/22): Put up 10 tackles and three pass breakups ... combined with Bradley Jennings Jr. as first IU duo with 10+ tackles in same game since 2020 (Micah McFadden and Jamar Johnson). Penn State (11/5): Made five tackles.

JENNINGS' CAREER STATS (* - at Miami (Fla.)) GP/GS Solo Ast Ttl TFL Sacks FF FR-Yds Int-Yds QBH PBU

Solo Ast Total

	GP/GS	2010	ASt	Iτι	IFL	Sacks	ГГ	rn-ras	int-Yas	ирп	PDU
2017*	12/-	-	6	6	-	-	-	-	-	-	-
2018*	4/-	1	7	8	1.5-5	-	-	-	-	-	-
2019*					-D	NP (Injur	y)-				
2020*	11/11	21	19	40	7.5-31	3.0-24	-	-	-	-	1
2021*	8/-	6	8	14	-	-	-	-	-	-	-
2022	9/4	21	30	51	4.5-16	1.0-7	-	-	-	1	5
IU	9/4	21	30	51	4.5-16	1.0-7	-	-	-	1	5
Totals	44/15	50	69	119	13.5-52	4.0-31	-	-	-	1	6

JENNINGS' CAREER GAME-BY-GAME (* - at Miami (Fla.))

TFI

2022 Opponent

Opponent	OUIU	AJL	IOtai		Oucks		III-IU3	IIIt- I us	QDII.	100
Illinois	1	5	6	1.5-10	1.0-7	-	-	-	-	-
Idaho	-	3	3	-	-	-	-	-	-	-
Western Ky.	-	1	1	-	-	-	-	-	-	1
at Cincinnati	1	1	2	-	-	-	-	-	-	-
at Nebraska	3	2	5	1.0-2	-	-	-	-	1	-
Michigan	6	7	13	1.0-3	-	-	-	-	-	1
Maryland	5	1	6	1.0-1	-	-	-	-	-	-
at Rutgers	2	8	10	-	-	-	-	-	-	3
Penn State	3	2	5	-	-	-	-	-	-	-
Totals	21	30	51	4.5-16	1.0-7	-	-	-	1	5
0004*										

Sacks FF FR-Vds Int-Vds ORH PRU

2021*

Opponent	Solo	Ast	Total	TFL	Sacks	FF	FR-Yds	Int-Yds	QBH	PBU
Alabama	1	5	6	-	-	-	-	-	-	-
Appalachian State	∋ -	-	-	-	-	-	-	-	-	-
Michigan State	1	2	3	-	-	-	-	-	-	-
Central Conn.	-	1	1	-	-	-	-	-	-	-
Virginia	2	-	2	-	-	-	-	-	-	-
at North Carolina	a -	-	-	-	-	-	-	-	-	-
NC State	1	-	1	-	-	-	-	-	-	-
at Pittsburgh	1	-	1	-	-	-	-	-	-	-
Georgia Tech					-DNP-					
at Florida State	!				-DNP-					
Virginia Tech					-DNP-					
at Duke					-DNP-					
Totals	6	8	14	-	-	-	-	-	-	-

2020*

Totals	21	19	40	7.5-31	3.0-24	-	-	-	-	1
Oklahoma State	3	1	4	1.0-8	1.0-8	-	-	-	-	-
North Carolina	1	1	2	-	-	-	-	-	-	-
at Duke	2	2	4	-	-	-	-	-	-	-
at Virginia Tech	2	2	4	0.5-1	-	-	-	-	-	1
at NC State	1	3	4	0.5-1	-	-	-	-	-	-
Virginia	2	1	3	1.0-12	1.0-12	-	-	-	-	-
Pittsburgh	2	1	3	-	-	-	-	-	-	-
at Clemson	5	2	7	1.0-1	-	-	-	-	-	-
Florida State	-	1	1	0.5-1	-	-	-	-	-	-
at Louisville	1	1	2	1.0-4	1.0-4	-	-	-	-	-
UAB	2	4	6	2.0-3	-	-	-	-	-	-

Opponent Solo Ast Total TFL Sacks FF FR-Yds Int-Yds QBH PBU

2018"										
Opponent S	Solo	Ast	Total	TFL	Sacks	FF	FR-Yds	Int-Yds	QBH	PBU
LSU	-	-	-	-	-	-	-	-	-	-
Savannah State	1	4	5	1.0-4	-	-	-	-	-	-
at Toledo	-	1	1	0.5-1	-	-	-	-	-	-
FIU					-DNP-					
North Carolina	-	2	2	-	-	-	-	-	-	-
Florida State					-DNP-					
at Virginia					-DNP-					
at Boston College	Э				-DNP-					
Duke					-DNP-					
at Georgia Tech					-DNP-					
at Virginia Tech					-DNP-					
Pitt					-DNP-					
Wisconsin					-DNP-					
Totals	1	7	8	1.5-5	-	-	-	-	-	-
2017*										
Opponent S	Solo	Ast	Total	TFL	Sacks	FF	FR-Yds	Int-Yds	QBH	PBU
Bethune-Cookman	1	1	2	-	-	-	-	-	-	-
Toledo	-	-	-	-	-	-	-	-	-	-
at Duke	-	2	2	-	-	-	-	-	-	-
at Florida State	-	-	-	-	-	-	-	-	-	-
Georgia Tech	-	-	-	-	-	-	-	-	-	-
Syracuse	-	-	-	-	-	-	-	-	-	-
at North Carolina	i -	-	-	-	-	-	-	-	-	-
Virginia Tech					-DNP-					
Notre Dame	-	-	-	-	-	-	-	-	-	-
Virginia	-	-	-	-	-	-	-	-	-	-
	-	-	-	-	-	-	- - -	-	-	-
Virginia	- - -	- - - 2	- - - 2	- - -	-	-	- - -	- - -	-	-



CAREER NOTES & RECORDS

Appeared in 47 of 54 career games ... team active leader in tackles (209) ... sits No. 2 on the team with 10 career takeaways (2 interceptions, 5 forced fumbles, and 3 fumble recoveries) ... made first career start in 2020 season opener against Penn State ... three-time team captain (2020-22) ... third three-time captain in Indiana history with Antwaan Randle EI (1999-2001) and Emmett King (1895-97)... honorable mention All-Big Ten (2020) ... 100-plus hours of community service in high school.

2022 SEASON

Wisconsin **Totals**

Season: Started five games ... posted 54 tackles through the first five games for the most to start a season in that span at IU since at least 2005.

Illinois (9/2): Logged first career double-digit tackle game with 12 stops ... three tackles went for loss or no gain ... Added a solo sack of Tommy DeVito on the games first drive ... Recovered a first-quarter fumble ... Logged two tackles on the goal line stand in the fourth quarter. Idaho (9/10): Tallied seven tackles ... also recorded a quarterback hit and pass breakup. Western Kentucky (9/17): Made 13 tackles for his second career double-digit tackle game ... 11 tackles came within five yards of the line of scrimmage ... forced a fumble in the fourth quarter that led to an IU field goal. at Cincinnati (9/24): Made 11 tackles for third career game with double-digit tackles. at Nebraska (10/1): Recorded 11 tackles and 1.5 tackle for loss ... third straight game in double digits for tackles \dots combined with Louis Moore on a second-quarter sack in the end zone that resulted in a fumble recovery in the end zone by Myles Jackson for an IU touchdown ... had a solo tackle for loss in the first quarter.

CAM JONES' CAREER STATS

	GP/GS	Solo	Ast	Ttl	TFL	Sacks	FF	FR-Yds	Int-Yds	QBH	PBU
2018	11/-	15	5		-		2	1-0	1-0	1	1
2019	12/-	23	12	35	4.5-17	2.0-12	1	-	1-44	2	2
2020	8/7	24	11	35	4.0-16	3.0-15	-	-	-	4	3
2021	11/11	43	21	64	2.0-9	1.0-6	1	1-0	-	-	2
2022	5/5	24	31	55	3.5-17	1.5-5	1	1-0	-	2	1
Totals	47/23	130	79	209	14.0-59	7.5-38	5	3-0	2-44	9	9

NOTES: Has one career touchdown on an interception return against UConn (9/21/18).

2022	

2022 Opponent	Solo	Δet	Total	TFL	Sacke	FF	FR-Yds	Int-Vde	ORH	PBU
Illinois	6	6	12	1.0-7	1 0-7	-	1-0	IIIt- rus	<u>ивп</u>	PDU
Idaho	2	5	7	-	1.0-7	-	-		1	1
	7	6	13	1.0-6	-	1	-	-	1	1
Western Ky. at Cincinnati	3	8	11		-	- 1	-	-	-	-
				- 1 F 4	0 5 0	-	-	-	-	-
at Nebraska	6	5	11	1.5-4	0.5-0	-	-	-	-	-
Michigan					NP (Inju					
Maryland					NP (Inju					
at Rutgers					NP (Inju					
Penn State					NP (Inju	ry)-				
Totals	24	30	54	3.0-20	1.0-7	-	1-0	-	2	1
2021										
Opponent			Total	TFL	Sacks		FR-Yds	Int-Yds	ΩВН	PBU
at Iowa	2	1	3	-	-	1	1-0	-	-	-
Idaho	3	2	5	1.0-6	1.0-6	-	-	-	-	-
Cincinnati	4	2	6	-	-	-	-	-	-	1
at Western Ky	. 4	2	6	1.0-3	-	-	-	-	-	-
at Penn State	5	2	7	-	-	-	-	-	-	-
Michigan State	e 5	3	8	-	-	_	-	-	-	1
Ohio State	4	-	4	_	_	_	_	_	_	_
at Marvland	4	2	6	_	_	_	_	_	_	_
at Michigan	1	3	4	_	_	_	_	_	_	_
	'	3	4	_ DI	NP (IIIne:	-	-	_	-	-
Rutgers	0	_	0	-טו		55)-				
Minnesota	6	2	8	-	-	-	-	-	-	-
at Purdue	5	2	7							
Totals	38	19	57	2.0-9	1.0-6	1	1-0	-	-	2
2020										
Opponent			Total	TFL		FF	FR-Yds	Int-Yds	QBH	PBU
Penn State	6	1	7	1.0-1	-	-	-	-	-	-
at Rutgers	2	1	3	1.0-9	1.0-9	-	-	-	1	1
Michigan	2	-	2	-	-	-	-	-	1	-
at Michigan St		1	1	-	-	-	-	-	-	-
at Ohio State	3	3	6	1.0-2	1.0-2	-	-	-	-	-
Maryland	3	3	6	-	-	-	-	-	2	-
at Wisconsin	4	1	5	-	-	_	-	-	-	1
vs. Ole Miss	4	1	5	1.0-4	1.0-4	_	-	-	-	1
Totals	24	11	35	4.0-16	3.0-15	-	-	-	4	3
2019									-	-
Opponent	Solo	Ast	Total	TFL	Sacks	FF	FR-Yds	Int-Yds	ОВН	PBU
vs. Ball State	3	3	6	-	-	-	-	-	1	1
Eastern Illinois	;				-DNP-					
Ohio State	_	-	_	_	-	_	_	_	_	_
Connecticut	3	1	4	1.0-3			_	1-44		1
at Michigan St		1	4	1.0-3	-	-	-	1-44	-	'
-		-			2 0 12	-	-	-	1	-
Rutgers	6		6	2.0-12	2.0-12	-	-	-	1	-
at Maryland	2	-	2	-	-	-	-	-	-	-
at Nebraska	1	2	3	-	-	-	-	-	-	-
Northwestern	1	1	2	1.0-2	-	1	-	-	-	-
at Penn State	1	1	2	-	-	-	-	-	-	-
Michigan	-	1	1	-	-	-	-	-	-	-
at Purdue	2	1	3	0.5-0	-	-	-	-	-	-
vs. Tennessee		1	2	-	-	-	-	-	-	-
		12	35	4.5-17	2.0-12	1	-	1-44	2	2
Totals	23									
Totals	23									
Totals 2018		Ast	Total	TFL	Sacks	FF	FR-Yds	Int-Yds	ΩВН	PBU
Totals		Ast	Total	TFL -	Sacks	FF -	FR-Yds	Int-Yds	QBH -	PBL -
Totals 2018 Opponent	Solo				Sacks - -	FF -			<u>QBH</u> - -	
Totals 2018 Opponent at FIU Virginia	Solo 1	1	2	-	Sacks - - -	FF - -	-		<u>QBH</u> - - -	
Totals 2018 Opponent at FIU Virginia Ball State	Solo 1 - 2	1 -	2 - 2	-	Sacks - - - -	-	- - -	- - -	<u>QBH</u> - - -	
Totals 2018 Opponent at FIU Virginia Ball State Michigan State	Solo 1 - 2	1 - -	2	-	- - - -	- - - 1	-		<u>QBH</u>	
Totals 2018 Opponent at FIU Virginia Ball State Michigan State at Rutgers	Solo 1 - 2	1 - -	2 - 2 3	-		-	- - - -	- - -	- - -	
Totals 2018 Opponent at FIU Virginia Ball State	Solo 1 - 2	1 - -	2 - 2	-	- - - -	-	- - -	- - -	QBH 1	

Penn State at Minnesota Marvland at Michigan

Purdue Totals

0

15



DL | 6-6 | 265 | FR.-R VALPARAISO, IND.

2022 SEASON

Season: Appeared in six games ... seen time on special teams ... made collegiate debut against Western Kentucky (9/17) ... one of 31 student-athletes to make collegiate debut in 2022.

Western Kentucky (9/17): Appeared on special teams in collegiate debut. Penn State (11/5): Recorded first two career tackles.

JONES' CAREER STATS

	GP/GS	Solo	Ast	Ttl	TFL	Sacks	FF	FR-Yds	Int-Yds	QBH	PBU
2022	6/-	1	1	2	-	-	-	-	-	-	-
	6/-								_		

JONES' CAREER GAME-BY-GAME

2022

Opponent	Solo	Ast	Total	TFL	Sacks	FF	FR-Yds	Int-Yds	QBH	PBU
Illinois					-DNP-					
Idaho					-DNP-					
Western Ky.	-	-	-	-	-	-	-	-	-	-
at Cincinnati	-	-	-	-	-	-	-	-	-	-
at Nebraska	-	-	-	-	-	-	-	-	-	-
Michigan	-	-	-	-	-	-	-	-	-	-
Maryland	-	-	-	-	-	-	-	-	-	-
at Rutgers					-DNP-					
Penn State	1	1	2	-	-	-	-	-	-	-
Totals	1	1	2	-	-	-	-	-	-	-



2022 SEASON

Season: Appeared in one game ... made collegiate debut against Penn State (11/5) .. one of 31 student-athletes to make collegiate debut in 2022 ... one of 14 true freshmen to debut in 2022.

Penn State (11/5): Made collegiate debut on defense ... recorded first career tackle.

I. JONES' CAREER STATS

	GP/GS	Solo	Ast	Ttl	TFL	Sacks	FF	FR-Yds	Int-Yds	ΩВН	PBU
2022	1/-	-	-	-	-	-	-	-	-	-	-
Totals	1/-							_			

I. JONES' CAREER GAME-BY-GAME

2022

Opponent	Solo	Ast Tot	al TFL	Sacks	FF	FR-Yds	Int-Yds	QBH	PBU
Illinois				-DNP-					
Idaho				-DNP-					
Western Ky.				-DNP-					
at Cincinnati				-DNP-					
at Nebraska				-DNP-					
Michigan				-DNP-					
Maryland				-DNP-					
at Rutgers				-DNP-					
Penn State	1	- 1	-	-	-	-	-	-	-
Totals	1	- 1	-	-			_		



CAREER NOTES & RECORDS

Appeared in 24 career games with 22 starts ... 18 starts are at left guard ... redshirted his initial year on campus ... named IU's Offensive Newcomer of the Year in 2020 ... selected to the All-USA Pennsylvania team and Pittsburgh Post-Gazette WPIAL Player of the Year as a senior ... led the team to the 2017 state championship.

2022 SEASON

Season: Started all nine games ... made first career start at center at Nebraska (10/1) after 17 career starts at left guard.

Illinois (9/2): Protected Connor Bazelak to the tune of 330 yards passing. Idaho (9/10): Helped the offense pile up 436 yards of total offense, including 239 yards rushing ... part of an offensive line that did not allow a sack ... PFF charted one total pressure allowed, which tied for the fewest among Power 5 programs in Week 2 .. Paved the way for three different rushers to score touchdowns (Josh Henderson, Donaven McCulley, Shaun Shivers) ... protected Connor Bazelak in his eighth career multi-touchdown pass game. Western Kentucky (9/17): Played all 90 snaps ... protected quarterback Connor Bazelak as he threw for 364 yards and two touchdowns ... helped the offense gain 484 yards of total offense. Maryland (10/15): Protected Connor Bazelak in his three passing touchdown performance.



2022 SEASON

Season: Appeared in eight games with two starts ... made first career start against Michigan (10/8)

Idaho (9/10): Made two tackles. Western Kentucky (9/17): Made two stops. at Nebraska (10/1): Recorded two tackles. Michigan (10/8): Made first career start ... recorded three tackles ... had one pass breakup. Maryland (10/15): Logged three stops. at Rutgers (10/22): Recorded two tackles. Penn State (11/5): Tallied one tackle.

KEYS' CAREER STATS

	GP/GS	Solo	Ast	Ttl	TFL	Sacks	FF	FR-Yds	Int-Yds	QBH	PBU
2020	3/-	-	-	-	-	-	-	-	-	-	-
2021	2/-	-	-	-	-	-	-	-	-	-	-
2022	8/2	10	5	15	-	-	-	-	-	-	-
Totals	13/2	10	5	15	-	-	-	-	-	-	-

KEYS' CAREER GAME-BY-GAME

Opponent	Solo	Ast	Total	TFL	Sacks	FF	FR-Yds	Int-Yds	QBH	PBU
Illinois					-DNP-					
Idaho	1	1	2	-	-	-	-	-	-	-
Western Ky.	1	1	2	-	-	-	-	-	-	-
at Cincinnati	-	-	-	-	-	-	-	-	-	-
at Nebraska	2	-	2	-	-	-	-	-	-	-
Michigan	1	2	3	-	-	-		-	-	1
Maryland	3	-	3	-	-	-	-	-	-	-
at Rutgers	1	1	2	-	-	-	-	-	-	-
Penn State	1	-	1	-	-	-	-	-	-	-
Totals	10	5	15	-	-	-	-	-	-	1
2021										

TFL Sacks FF FR-Yds Int-Yds QBH PBU Opponent Solo Ast Total at Iowa Idaho Cincinnati -DNP (Injury)at Western Ky. -DNP (Injury)--DNP (Injury)at Penn State -DNP (Injury)-Michigan State -DNP (Injury)-Ohio State at Maryland -DNP (Injury)at Michigan -DNP (Injury)-Rutgers -DNP (Injury)--DNP (Injury)-Minnesota -DNP (Injury)at Purdue

Totals

2020

2020										
Opponent	Solo	Ast	Total	TFL	Sacks	FF I	FR-Yds	Int-Yds	QBH	PBU
Penn State					-DNP-					
at Rutgers					-DNP-					
Michigan					-DNP-					
at Michigan S	t.				-DNP-					
at Ohio State	-	-	-	-	-	-	-	-	-	-
Maryland	-	-	-	-	-	-	-	-	-	-
at Wisconsin					-DNP-					
vs. Ole Miss	-	-	-	-	-	-	-	-	-	-
Totals	-	-	-	-	-	-	-	-	-	-



2022 SEASON

Season: Appeared in one game.

Idaho (9/10): Appeared on offense in the fourth quarter.



2022 SEASON

Season: Appeared in eight games ... one of 16 transfer student-athletes to make IU debut in 2022 ... one of 31 student-athletes to make collegiate debut in 2022.

Illinois (9/2): Made four tackles in first career collegiate appearance. Michigan (10/8): Had one tackle. Maryland (10/15): Recorded three tackles ...logged first career sack at the end of the first half to force a Maryland punt. Penn State (11/5): Tallied two tackles.

LANIER'S CAREER STATS (* - at Alabama)

	GP/GS	Solo	Ast	Ttl	TFL	Sacks	FF	FR-Yds	Int-Yds	s QBH	PBU
2021*					-DN	IP (Redsh	nirt)-				
2022	8/-	7	3	10	1.0-13	1.0-13	-	-	-	-	-
IU	8/-	7	3	10	1.0-13	1.0-13	-	-	-	-	-
Totals	8/-	7	3	10	1.0-13	1.0-13	-	-	-	-	-

LANIER'S CAREER GAME-BY-GAME

2022

Opponent	Solo	Ast	Total	TFL	Sacks	FF	FR-Yds	Int-Yds	QBH	PBU
Illinois	3	1	4	-	-	-	-	-	-	-
Idaho	-	-	-	-	-	-	-	-	-	-
Western Ky.					-DNP-					
at Cincinnati	-	-	-	-	-	-	-	-	-	-
at Nebraska	-	-	-	-	-	-	-	-	-	-
Michigan	-	1	1	-	-	-	-	-	-	-
Maryland	3	-	3	1.0-13	1.0-13	-	-	-	-	-
at Rutgers	-	-	-	-	-	-	-	-	-	-
Penn State	1	1	2	-	-	-	-	-	-	-
Totals	7	3	10	1.0-13	1.0-13	-	-	-	-	-



69

2022 SEASON

Season: Appeared in seven games ... made first-career appearance against Idaho (9/10) ... one of 31 student-athletes to make collegiate debut in 2022 ... one of 14 true freshmen to debut in 2022 ... one of three true freshmen with a kickoff return touchdown in 2022 ... returned first kickoff for a touchdown at IU since **Tevin Coleman** in 2012 (at Northwestern).

Idaho (9/10): Totaled four carries for 16 yards ... returned one kick for 38 yards. Western Kentucky (9/17): Caught first career pass for 7 yards ... returned one kick for 20 yards. at Cincinnati (9/24): Made one catch for 1 yard ... returned one kickoff for 12 yards. at Nebraska (10/1): Rushed three times for 39 yards ... long run of 34 yards came in the second quarter ... returned one kickoff for 21 yards. Michigan (10/8): Rushed four times for 45 yards ... long run of 39 yards came in the second quarter ... caught three balls for 20 yards ... returned one kick for 20 yards. Maryland (10/15): Caught one pass for 9 yards ... rushed seven times. at Rutgers (10/22): Took opening kick back 93 yards for touchdown ... first IU player to return kick for touchdown since 2012 (Tevin Coleman) ... caught three balls for 39 yards ... rushed six times for 27 yards. Penn State (11/5): Made one catch for 1 yard ... ran seven times for 7 yards ... scored first career rushing touchdown in the fourth quarter.

J. LUCAS' CAREER STATS - RUSHING

	GP/GS	Car	Yds	YPC	YPG	TD	Long	High	
2022	8/-	31	130	4.2	16.3	1	39-MICH	45-MICH	
Totals	8/-	31	130	4.2	16.3	1	39-MICH	45-MICH	

J. LUCAS' CAREER STATS - RECEIVING

	GP/GS	Rec	Yds	YPC	YPG	TD	Long	High	
2022	8/-	10	77	7.7	9.6	-	25-RUT	39-RUT	
Totals	8/-	10	77	7.7	9.6	-	25-RUT	39-RUT	

J. LUCAS' CAREER STATS - KICK RETURNING

	GP/GS	Ret	Yds	YPR	YPG	TD	Long	High	
2022	8/-	11	310	28.2	38.8	1	93-RUT	124-RUT	
Totals	8/-	11	310	28.2	38.8	1	93-RUT	124-RUT	

J. LUCAS' CAREER GAME-BY-GAME

2022		Rush	ing		F	Receiv	ving		Ki	ck Re	tur	ns
Opponent	No.	Yds	TD	Lg	No.	Yds	TD	Lg	No.	Yds	TD	Lg
Illinois						-DNP-	-					
Idaho	4	16	-	5	-	-	-	-	1	38	-	38
Western Ky.	-	-	-	-	1	7	-	7	1	20	-	20
at Cincinnati	-	-	-	-	1	1	-	1	1	12	-	12
at Nebraska	3	39	-	34	-	-	-	-	1	21	-	21
Michigan	4	45	-	39	3	20	-	7	1	20	-	20
Maryland	7	(-4)	-	3	1	9	-	9	1	43	-	43
at Rutgers	6	27	-	8	3	39	-	25	3	124	1	93
Penn State	7	7	1	4	1	1	-	1	2	32	-	22
Totals	31	130	1	39	10	77	-	25	11	310	1	93



CAREER NOTES & RECORDS

Appeared in 20 career games, with 11 coming in two seasons at Ole Miss.

2022 SEASON

Season: Appeared in all nine games ... one of 16 transfer student-athletes to make IU debut in 2022.

Illinois (9/2): Logged two tackles. Idaho (9/10): Made one stop. at Nebraska (10/1): Had one tackle. Michigan (10/8): Recorded two tackles. Maryland (10/15): Made two stops. at Rutgers (10/22): Put up a pair of tackles ... combined with LeDarrius Cox on one-yard tackle for loss in the second quarter.

P. LUCAS' CAREER STATS (* - at Ole Miss)

	GP/GS	Solo	Ast	I ti	IFL	Sacks	<u>FF</u>	FR-Yds	Int-Yds	GRH	<u> PBU</u>
2019*	4/-	-	3	3	-	-	-	-	-	-	-
2020*	7/-	2	1	3	-	-	-	-	-	-	-
2021*						-DNP-					
2022	9/-	8	2	10	0.5-1	-	-	-	-	-	-
IU	9/-	8	2	10	0.5-1	-	-	-	-	-	-
Totals	20/-	10	6	16	0.5-1	-	-	-	-	-	-

P. LUCAS' CAREER GAME-BY-GAME (* - at Ole Miss)

2022										
Opponent	Solo	Ast	Total	TFL	Sacks	FF	FR-Yds	Int-Yds	QBH	PBU
Illinois	1	1	2	-	-	-	-	-	-	-
Idaho	1	-	1	-	-	-	-	-	-	-
Western Ky.	-	-	-	-	-	-	-	-	-	-
at Cincinnati	-	-	-	-	-	-	-	-	-	-
at Nebraska	1	-	1	-	-	-	-	-	-	-
Michigan	2	-	2	-	-	-	-	-	-	-
Maryland	2	-	2	-	-	-	-	-	-	-
at Rutgers	1	1	2	0.5-1	-	-	-	-		-
Penn State	-	-	-	-	-	-	-	-	-	-
Totals	8	2	10	0.5-1	-	-	-	-	-	-
2020*										
Opponent	Solo	Ast	Total	TFL	Sacks	FF	FR-Yds	Int-Yds	QBH	PBU
Florida	1	-	1	-	-	-	-	-	-	-
at Kentucky	-	-	-	-	-	-	-	-	-	-

2020*										
Opponent	Solo	Ast	Total	TFL	Sacks	FF	FR-Yds	Int-Yds	QBH	PBU
Florida	1	-	1	-	-	-	-	-	-	-
at Kentucky	-	-	-	-	-	-	-	-	-	-
at Alabama	-	-	-	-	-	-	-	-	-	-
at Arkansas	-	-	-	-	-	-	-	-	-	-
Auburn					-DNP-					
at Vanderbilt	1	1	2	-	-	-	-	-	-	-
South Carolina	a -	-	-	-	-	-	-	-	-	-
Mississippi Stat	te				-DNP-					
at LSU	-	-	-	-	-	-	-	-	-	-
Indiana					-DNP-					
Totals	2	1	3	-	-	-	-	-	-	-

2019*										
Opponent	Solo	Ast	Total	TFL	Sacks	FF	FR-Yds	Int-Yds	QBH	PBU
at Memphis					-DNP-					
Arkansas	-	-	-	-	-	-	-	-	-	-
Southeastern La	a	-	-	-	-	-	-	-	-	-
Cal	-	3	3	-	-	-	-	-	-	-
at Alabama	-	-	-	-	-	-	-	-	-	-
Vanderbilt				-D	NP (injur	y)-				
at Missouri				-D	NP (injur	y)-				
Texas A&M				-D	NP (injur	y)-				
at Auburn				-D	NP (injur	y)-				
New Mexico St				-D	NP (injur	y)-				
LSU				-D	NP (injur	y)-				
at Mississinni S	t			-D	NP (iniur	·/)-				



2022 SEASON

Totals

Season: Appeared in two games ... made collegiate debut against Idaho (9/10) ... one of 31 student-athletes to make collegiate debut in 2022 ... one of 14 true freshmen to debut in 2022.

Idaho (9/10): Played snaps at left tackle in collegiate debut.

3



CAREER NOTES & RECORDS

Appeared in 49 of 54 career games since arriving on campus, including 26 straight between 2018-21 ... ranks second on the team in career tackles (197) ... three of four career interceptions have come against Michigan (2020, 2021 & 2022 ... earned the nickname "Monster" as an 8-year old defensive end when he knocked a quarterback's helmet off on a sack.

2022 SEASON

Season: Started all nine games.

Illinois (9/2): Recorded six tackles. Idaho (9/10): Made four stops. Western Kentucky (9/17): Logged six tackles ... added one pass breakup. at Cincinnati (9/24): Recorded three tackles ... tallied a first-quarter tackle for loss in coverage. at Nebraska (10/1): Made three stops. Michigan (10/8): Logged nine tackles ... grabbed an interception in the end zone off a tipped ball from Bradley Jennings Jr. in the third quarter ... made fourth down, two-yard tackle for loss at the end of the first half. Maryland (10/15): Made six tackles ... had one pass breakup. at Rutgers (10/22): Recorded five tackles. Penn State (11/5): Tallied four stops.

De. MATTHEWS' CAREER STATS

	GP/GS	Solo	Ast	Ttl	TFL	Sacks	FF	FR-Yds	Int-Yds	QBH	PBU
2018	10/0	13	7	20	1.0-2	-	-	1-0	1-0	-	1
2019	13/6	26	11	37	-	-	-	-	-	-	2
2020	8/8	26	14	40	2.0-6	1.0-3	-	-	1-24	1	6
2021	9/9	31	24	55	4.0-10	1.0-3	-	-	1-19	-	4
2022	9/9	26	20	46	2.0-3	-	-	-	1-0	-	2
Totals	49/32	121	76	197	9.0-21	2.0-6	-	1-0	4-43	1	15

De. MATTHEWS' CAREER GAME-BY-GAME

2022

Opponent	Solo	Ast	Total	TFL	Sacks	FF	FR-Yds	Int-Yds	овн	PBU
Illinois	3	3	6	-	-	-	-	-	-	-
Idaho	3	1	4	-	-	-	-	-	-	-
Western Ky.	2	4	6	-	-	-	-	-	-	1
at Cincinnati	1	2	3	1.0-1	-	-	-	-	-	-
at Nebraska	2	1	3	-	-	-	-	-	-	-
Michigan	8	1	9	1.0-2	-	-	-	1-0	-	-
Maryland	4	2	6	-	-	-	-	-	-	1
at Rutgers	3	2	5	-	-	-	-	-	-	-
Penn State	-	4	4	-	-	-	-	-	-	-
Totals	26	20	46	2.0-3	-	-	-	1-0	-	2

2021

Opponent	Solo	Ast	Total	TFL	Sacks	FF	FR-Yds	Int-Yds	ΩВН	PBU
at Iowa	-	-	-	-	-	-	-	-	-	-
Idaho				-D	NP (Inju	ry)-				
Cincinnati				-D	NP (Inju	ry)-				
at Western Ky	. 3	5	8	1.0-1	- '	-	-	-	-	1
at Penn State	3	4	7	-	-	-	-	-	-	-
Michigan State	e 4	4	8	105	-	-	-	-	-	-
Ohio State	2	-	2	-	-	-	-	-	-	1
at Maryland	10	2	12	1.0-1	-	-	-	-	-	-
at Michigan	2	5	7	-	-	-	-	1-19	-	-
Rutgers	4	2	6	1.0-3	1.0-3	-	-	-	-	-
Minnesota	2	2	4	-	-	-	-	-	-	2
at Purdue					-DNP-					
Totals	31	24	55	4.0-10	1.0-3	-	-	1-19	-	4

2020										
Opponent	Solo	Ast	Total	TFL	Sacks	FF	FR-Yds	Int-Yds	QBH	PBU
Penn State	5	3	8	1.0-3	1.0-3	-	-	-	-	2
at Rutgers	4	2	6	-	-	-	-	-	-	1
Michigan	5	-	5	1.0-3	-	-	-	1-24	-	1
at Michigan St	. 1	1	2	-	-	-	-	-	-	1
at Ohio State	-	3	3	-	-	-	-	-	-	-
Maryland	3	1	4	-	-	-	-	-	-	1
at Wisconsin	4	2	6	-	-	-	-	-	-	-
vs. Ole Miss	4	2	6	-	-	-	-	-	-	-
Totale	26	1/	40	2 0-6	1 0-3	_	_	1-2/	_	7

2019

Opponent	Solo	Ast	Total	TFL	Sacks	FF	FR-Yds	Int-Yds	QBH	PBU
vs. Ball State	6	3	9	-	-	-	-	-	-	-
Eastern Illinois	1	-	1	-	-	-	-	-	-	-
Ohio State	3	-	3	-	-	-	-	-	-	-
Connecticut	3	-	3	-	-	-	-	-	-	-
at Michigan St.		1	1	-	-	-	-	-	-	-
Rutgers	1	1	2	-	-	-	-	-	-	-
at Maryland	2	-	2	-	-	-	-	-	-	-
at Nebraska	1	2	3	-	-	-	-	-	-	-
Northwestern	1	1	2	-	-	-	-	-	-	-
at Penn State	-	1	1	-	-	-	-	-	-	-
Michigan	1	-	1	-	-	-	-	-	-	-
at Purdue	6	-	6	-	-	-	-	-	-	-
vs. Tennessee	1	2	3	-	-	-	-	-	-	2
Totals	26	11	37	-	-	-	-	-	-	2

2018

Opponent	Solo	Ast	Total	TFL	Sacks	FF	FR-Yds	Int-Yds	QBH	PBU
at FIU	-	-	-	-	-	-	1-0	-	-	-
Virginia	2	1	3	-	-	-	-	-	-	-
Ball State	2	1	3	-	-	-	-	-	-	-
Michigan Stat	e -	-	-	-	-	-	-	-	-	1
at Rutgers	3	2	5	-	-	-	-	-	-	-
at Ohio State	-	1	1	-	-	-	-	1-0	-	-
Penn State					-DNP-					
at Minnesota	1	-	1	-	-	-	-	-	-	-
Maryland	-	-	-	-	-	-	-	-	-	-
at Michigan	1	1	2	-	-	-	-	-	-	-
Purdue	4	1	5	1.0-2	-	-	-	-	-	-
Totals	13	7	20	1.0-2	-	-	1-0	1-0	-	1



CAREER NOTES & RECORDS

Paul Hornung Award preseason watch list ... transferred from Florida State prior to the 2021 season ... did not play during the 2020 season and missed final eight games in 2021 due to injury ... appeared in 46 career games with 25 starts, including 35 appearances and 16 starts at Florida State ... among the FSU all-time leaders in put return yardage (No. 10; 582) ... holds two of the top four single-game punt return yardage marks ... earned interdisciplinary social sciences degree from Florida State.

2022 SEASON

Season: Played in seven games with five starts ... missed two games due to injury (at Nebraska, Michigan).

Illinois (9/2): Logged third career 100-yard receiving game and second as a Hoosier ... tallied seven catches for 109 yards and one touchdown ... five of seven catches went for a first down or touchdown ... caught four passes on the go-ahead fourth-quarter drive for 35 yards ... also recorded one tackle. Idaho (9/10): Caught three balls for 51 yards and one touchdown ... caught a 26-yard touchdown score in the third quarter ... all three receptions went for 10-plus yards. Western Kentucky (9/17): Caught five passes for 41 yards ... returned one punt for four yards at Cincinnati (9/24): Made two catches ... returned one punt for 10 yards. Maryland (10/15): Rushed one time for 4 yards ... caught one ball for 7 yards. at Rutgers (10/22): Caught two balls for 14 yards. Penn State (11/5): Made three catches for 5 yards.

D.J. MATTHEWS JR.'S CAREER STATS - RUSHING (* - at Florida State)

	GP/GS	Car	Yds	YPC	YPG	TD	Long	High
2017*	11/-	-	-	-	-	-	-	-
2018*	12/6	2	-	-	-	-	9-SAM	9-SAM
2019*	12/10	4	18	4.5	1.5	-	10-BOIS	10-BOIS
2020*				-DNP-				
2021	4/4	2	28	14.0	7.0	1	14-CIN	28-CIN
2022	7/5	4	0	0.0	0.0	-	4-UMD	4-UMD
IU	11/9	6	28	4.7	2.5	1	14-CIN	28-CIN
Totals	46/25	12	46	3.8	1.0	1	14-CIN	28-CIN

D.J. MATTHEWS JR.'S CAREER STATS - RECEIVING (* - at Florida State)

	GP/GS	Rec	Yds	YPR	YPG	TD	Long High
2017*	11/-	6	72	12.0	6.5	1	27-USM 37-USM
2018*	12/6	42	382	9.1	31.8	1	31-NCST 133-NCST
2019*	12/10	36	355	9.9	29.5	3	60-BC 80-BC
2020*				-DNP-			
2021	4/4	13	165	12.6	41.2	-	44-IDA 120-CIN
2022	7/5	23	224	9.7	32.0	2	52-ILL 109-ILL
IU	11/9	36	389	10.8	35.4	2	52-ILL 120-CIN
Totals	46/25	120	1,198	10.0	26.0	7	60-BC 133-NCST

D.J. MATTHEWS JR.'S CAREER STATS - PUNT RETURNS (* - at Florida State)

	GP/GS	Ret	Yds	YPR	YPG	TD	Long	High
2017*	11/-	18	200	11.1	18.1	-	47-UF	138-UF
2018*	12/6	19	257	13.5	21.4	1	74-MIA	145-MIA
2019*	12/10	19	125	6.6	10.4	-	26-ULM	32-ULM
2020*				-DNP-				
2021	4/4	4	83	20.8	20.8	1	81-IDA	83-IDA
2022	7/5	4	9	2.3	1.3	-	10-CIN	10-CIN
IU	11/9	8	88	11.0	8.0	1	81-IDA	83-IDA
Totals	46/25	64	674	10.5	14.6	2	81-IDA	145-MIA

NOTES: Is 1-of-3 passing for 25 yards in his career ... lone completion came against Florida in 2019 ... has five career tackles.

D.J. MATTHEWS JR.'S CAREER GAME-BY-GAME (* - at Florida State)

2022		Rush	ing			Recei	ving		Pu	nt Re	etur	ns
Opponent	No.	Yds.	TD	Lg	No.	Yds	TD	Lg	No.	Yds	TD	Lg
Illinois	-	-	-	-	7	109	1	52	-	-	-	-
Idaho	-	-	-	-	3	51	1	26	-	-	-	-
Western Ky.	1	-	-	-	5	41	-	13	1	4	-	4
at Cincinnati	-	-	-	-	2	(-3)	-	1	1	10	-	10
at Nebraska					-D	ıl) qn	njury	/)-				
Michigan					-D	ıl) qu	njury	/)-				
Maryland	1	4	-	4	1	7	-	7	-	-	-	-
at Rutgers	1	-	-	-	2	14	-	7	1	(-5)	-	(-5)
Penn State	1	(-4)	-	(-4)	3	5	-	9	-	-	-	-
Totals	4	0	-	4	23	224	2	52	4	9	-	10

Septembrie Sep	2021		Rush	ing			Recei	ving		Pu	nt Re	etur	ns
at lowa		No		_	La								
Idaho		_	-	-	-							-	
Cincinnati		_	_	_	_			_		3	83	1	81
at Western Ky. at Penn State at Maryalnd at Maryalnd at Michigan Rusping Annual Purdue		2	28	1	1/1			_		-			_
at Penn State Michigan State Ohio State at MaryaInd at MaryaInd at MaryaInd at Michigan Rutgers Minesota at Purdue Totals 2 28 1 14 13 165 - 44 4 83 1 81 2019* Rushing Opponent No. Yds TD Lg Alabama State 4 10 6 6 4 24 8 8 1 9 9 9 at Roston College at Rushing Opponent No. Yds TD Lg Naming Ifla.) 4 18 10 36 355 3 60 19 125 - 26 2018* Rushing Opponent No. Yds TD Lg No. Yds TD Lg Naming Ifla.) 1 6 9 9 9 5 32 - 17 1 8 - 8 at Syracuse 1 9 9 9 5 32 - 17 1 8 - 8 at Syracuse 1 9 9 9 5 32 - 17 1 8 - 8 at Syracuse 1 9 9 9 5 32 - 17 1 8 - 8 at Syracuse 1 9 9 9 5 32 - 17 1 8 - 8 at Syracuse 1 9 9 9 5 32 - 17 1 8 - 8 at Syracuse 2 9 9 42 382 1 11 2 10 10 2 3 2 - 2 2 10 3 10 12 2 10 1 1 0 1 0 2 10 1 1 0 1 0 2 10 1 1 0 1 0 3 10 1 2 - 2 4 1 1 1 1 1 1 1 1 4 1 1 1 1 1 1 1 1 1				'						1			
Michigan State	,	-	-	-	-						-	-	-
Ohio State at MaryaInd at MaryaInd at Michigan Rutgers Minnesota at Purdue 2 28 1 14 13 165 - 44 4 83 1 81 2019* Rushing Copponent No, Yds TD Lg Boise State 1 10 - 10 4 19 - 14 1 22 - 22 ULM 2 2 2 - 2 7 47 1 18 2 32 2 - 26 ULM 2 2 - 2 7 47 1 18 2 32 2 - 26 ULM 2 2 - 2 7 47 1 18 2 32 2 - 26 ULM 2 2 - 2 7 47 1 18 2 32 2 - 26 ULM 2 2 - 2 7 47 1 18 2 32 32 - 26 ULM 2 2 - 2 7 47 1 18 2 32 32 - 26 ULM 2 2 - 2 7 47 1 18 2 32 32 - 26 ULM 2 2 - 2 7 47 1 18 2 32 32 - 26 ULM 2 2 - 2 7 47 1 18 2 32 32 - 26 ULM 2 1 1 1 1 1 1 1 1 1 1 1 1 1 1 1 1 1 1													
at Maryalnd at Michigan Rutgers	•							, ,					
at Michigan Rutgers													
Rutgers	at Maryalnd					-D	ıl) qN	njury	')-				
Minnesota at Purdue	at Michigan					-D	ıl) qN	njury	·)-				
at Purdue Totals 2 28 1 14 13 165 - 44 4 83 1 81 2019* Rushing Opponent No. Yds TD Lg No. Yds TD	Rutgers					-D	nl) qN	njury	·)-				
at Purdue Totals 2 28 1 14 13 165 - 44 4 83 1 81 2019* Rushing Opponent No. Yds TD Lg No. Yds TD	Minnesota					-D	ıl) qN	njury	·)-				
Totals	at Purdue												
Punt Returns		2	28	1	14					4	83	1	81
Deponent No. Yds TD Lg No. Yds TD Lg No. Yds TD Lg		_						.:		D.,			
Boise State								_					
ULM													
at Virginia Louisville				-								-	
Louisville		2	2	-	2				18	2	32	-	26
NC State								-					
at Clemson 3 26 - 18 1 9 - 9 at Wake Forest 3 3 27 - 10 1 8 8 - 8 Syracuse 3 3 27 - 10 1 8 8 - 8 Syracuse 3 3 39 - 19 2 at Boston College 3 80 1 60 1 10 - 10 Alabama State at Florida 3 80 1 60 1 10 - 10 Alabama State 3 10 - 12 3 18 5 7 7 7 7 7 7 8 8 8 9 8 9 9 9 9 9 9 9 9 9	Louisville	-	-	-	-	3	44	-	24	3	14	-	11
at Wake Forest 3 27 - 10 1 8 - 8 Syracuse 3 39 - 19	NC State	-	-	-	-	2	27	-	22	4	24	-	9
at Wake Forest 3 27 - 10 1 8 - 8 Syracuse 3 39 - 19	at Clemson	-	-	-	-	3	26	-	18	1	9	-	9
Syracuse		_	_	_	_			_				_	
Miami (Fla.) 1 6 - 6 4 24 - 8 - <		_	_	-	_						-	_	-
at Boston College 3 80 1 60 1 10 - 10 Alabama State 1 12 12 3 8 - 8 at Florida 3 18 2 Totals 4 18 - 10 36 355 3 60 19 125 - 26 2018* Rushing Receiving No. Yds TD Lg Virginia Tech 2 8 8 8 8 8 8 8 8 8 8 8 8 8 8 8	,	1		_						-		-	
Alabama State			-	-	O							-	
at Florida				-	-								
Vis. Arizona State		-	-	-	-			1		3		-	
Totals	at Florida	-	-	-	-	3	10	-	12	-	-	-	-
No. Yes TD Lg Yes	vs. Arizona State) -	-	-	-	-	-	-	-	3	18	-	-
No. Principal	Totals	4	18	-	10	36	355	3	60	19	125	-	26
Virginia Tech - <	2018*		Rush	ing		-	Recei	ving		Pu	nt Re	etur	ns
Samford 1 9 - 9 5 32 - 17 1 8 - 8 at Syracuse - - - - 2 30 - 25 1 1 - 1 Northern III. 1 (-9) - - 3 23 - 11 3 26 - 15 at Louisville - - - 2 33 - 19 5 145 17 Wake Forest - - - 5 15 - 19 5 145 17 Wake Forest - - - 5 40 - 18 4 42 - 2 Celo) - - - - - - - - - - - - - - - - - - - - - - - - - - - - - - - - - -	_	NI_	Vde	TD	Lg	No.	Yds	TD	Lg	No.	Yds	TD	Lg
at Syracuse	Opponent	IAO	<u> us</u>										_
Northern III. 1 (-9) 3 23 - 11 3 26 - 15 at Louisville 2 2 33 - 19 2 32 - 32 at Miami (Fla.) 5 15 - 19 5 145 1 74 Wake Forest 5 40 - 18 4 42 - 27 Clemson 2 (-6) at NC State 10 133 1 31 at NOtre Dame 4 31 - 14 at NOtre Dame 4 31 - 14 at NOtre Dame 2 6 - 3 2 11 1 9 - 9 Florida 2 6 - 3		-		-	-	-	-	-	-	-	-	-	
Northern III. 1 (-9) 3 23 - 11 3 26 - 15 at Louisville 2 2 33 - 19 2 32 - 32 at Miami (Fla.) 5 15 - 19 5 145 1 74 Wake Forest 5 40 - 18 4 42 - 27 Clemson 2 (-6) at NC State 10 133 1 31 at NOtre Dame 4 31 - 14 at NOtre Dame 4 31 - 14 at NOtre Dame 2 6 - 3 2 11 1 9 - 9 Florida 2 6 - 3	Virginia Tech	-	-	-	- 9			-		- 1		-	
at Louisville 2 33 - 19 2 32 - 32 at Miami (Fla.) 5 15 - 19 5 145 1 74 Wake Forest 5 40 - 18 4 42 - 27 Clemson 5 40 - 18 4 42 - 27 Clemson 10 133 1 31 2 (-6) at NC State 4 31 - 14 2 80 ston College 3 37 - 21 1 9 9 - 9 Florida 2 6 - 3	Virginia Tech Samford	1	9	-		5	32		17		8	-	8
at Miami (Fla.) 5 15 - 19 5 145 1 74 Wake Forest 5 40 - 18 4 42 - 27 Clemson 5 40 - 18 4 42 - 27 Clemson 2 (-6) at NC State 10 133 1 31 Boston College 3 37 - 21 1 9 - 9 Florida 2 6 - 3 Totals 2 - 9 42 382 1 31 19 257 1 74 2017* Receiving Punt Returns No. Yds TD Lg Syracuse 1 12	Virginia Tech Samford at Syracuse	1	9	-		5 2	32 30	-	17 25	1	8 1	-	8 1
Wake Forest - - - 5 40 - 18 4 42 - 27 Clemson - - - - - - - 2 (-6) - - at Notre Dame - - - 4 31 - 14 -	Virginia Tech Samford at Syracuse Northern III.	- 1 - 1	9 - (-9)	-		5 2 3	32 30 23	-	17 25 11	1 3	8 1 26	-	8 1 15
Clemson 2 (-6) 2 (-6)	Virginia Tech Samford at Syracuse Northern III. at Louisville	- 1 - 1	9 - (-9)	-		5 2 3 2	32 30 23 33	-	17 25 11 19	1 3 2	8 1 26 32	-	8 1 15 32
at NC State	Virginia Tech Samford at Syracuse Northern III. at Louisville at Miami (Fla.)	- 1 - 1	9 - (-9)	-		5 2 3 2 5	32 30 23 33 15	- - -	17 25 11 19	1 3 2 5	8 1 26 32 145	-	8 1 15 32 74
at Notre Dame	Virginia Tech Samford at Syracuse Northern III. at Louisville at Miami (Fla.) Wake Forest	- 1 - 1	- 9 - (-9) - -	-		5 2 3 2 5 5	32 30 23 33 15 40	- - - -	17 25 11 19 19	1 3 2 5 4	8 1 26 32 145 42	-	8 1 15 32 74 27
Boston College	Virginia Tech Samford at Syracuse Northern III. at Louisville at Miami (Fla.) Wake Forest Clemson	- 1 - 1	- 9 - (-9) - -	-		5 2 3 2 5 5	32 30 23 33 15 40		17 25 11 19 19 18	1 3 2 5 4 2	8 1 26 32 145 42 (-6)	-	8 1 15 32 74 27
Florida - - - 2 6 - 3 - </td <td>Virginia Tech Samford at Syracuse Northern III. at Louisville at Miami (Fla.) Wake Forest Clemson at NC State</td> <td>- 1 - 1</td> <td>- 9 - (-9) - -</td> <td>-</td> <td></td> <td>5 2 3 2 5 5 - 10</td> <td>32 30 23 33 15 40 -</td> <td></td> <td>17 25 11 19 19 18 -</td> <td>1 3 2 5 4 2</td> <td>8 1 26 32 145 42 (-6)</td> <td>-</td> <td>8 1 15 32 74 27</td>	Virginia Tech Samford at Syracuse Northern III. at Louisville at Miami (Fla.) Wake Forest Clemson at NC State	- 1 - 1	- 9 - (-9) - -	-		5 2 3 2 5 5 - 10	32 30 23 33 15 40 -		17 25 11 19 19 18 -	1 3 2 5 4 2	8 1 26 32 145 42 (-6)	-	8 1 15 32 74 27
Totals 2 - 9 42 382 1 31 19 257 1 74 2017* Receiving No. Yds TD Lg Punt Returns No. Yds TD Lg VS. Alabama -DNP- NC State -DNP- at Wake Forest -	Virginia Tech Samford at Syracuse Northern III. at Louisville at Miami (Fla.) Wake Forest Clemson at NC State	- 1 - 1 - -	- 9 - (-9) - - -	-		5 2 3 2 5 5 - 10	32 30 23 33 15 40 -	- - - - 1	17 25 11 19 19 18 -	1 3 2 5 4 2	8 1 26 32 145 42 (-6)	-	8 1 15 32 74 27 -
Receiving Punt Returns No. Yds TD Lg No. Yds TD Lg	Virginia Tech Samford at Syracuse Northern III. at Louisville at Miami (Fla.) Wake Forest Clemson at NC State at Notre Dame	1 - 1	- 9 - (-9) - - - -	-		5 2 3 2 5 5 - 10 4	32 30 23 33 15 40 - 133 31	- - - - 1	17 25 11 19 19 18 - 31	1 3 2 5 4 2	8 1 26 32 145 42 (-6)	-	8 1 15 32 74 27 - -
Opponent No. Yds TD Lg No. Yds TD Lg vs. Alabama -DNP- -DNP- NC State -DNP-	Virginia Tech Samford at Syracuse Northern III. at Louisville at Miami (Fla.) Wake Forest Clemson at NC State at Notre Dame Boston College	1 - 1	9 (-9)			5 2 3 2 5 5 - 10 4 3	32 30 23 33 15 40 - 133 31 37	- - - - 1 -	17 25 11 19 19 18 - 31 14 21	1 3 2 5 4 2 -	8 1 26 32 145 42 (-6) - - 9	-	8 1 15 32 74 27 - - 9
vs. Alabama NC State TONP- NC State TONP- at Wake Forest Miami (Fla.) Tourisville Tourisvi	Virginia Tech Samford at Syracuse Northern III. at Louisville at Miami (Fla.) Wake Forest Clemson at NC State at Notre Dame Boston College Florida	1 - 1	9 (-9)		-	5 2 3 2 5 5 - 10 4 3 2	32 30 23 33 15 40 - 133 31 37 6	- - - - 1 -	17 25 11 19 19 18 - 31 14 21 3	1 3 2 5 4 2 - - 1	8 1 26 32 145 42 (-6) - - 9	- - 1 - - - -	8 1 15 32 74 27 - - - 9
NC State at Wake Forest	Virginia Tech Samford at Syracuse Northern III. at Louisville at Miami (Fla.) Wake Forest Clemson at NC State at Notre Dame Boston College Florida	1 - 1	9 (-9)		-	5 2 3 2 5 5 5 - 10 4 3 2 4 3	32 30 23 33 15 40 - 133 31 37 6	- - - - 1 - -	17 25 11 19 19 18 - 31 14 21 3	1 3 2 5 4 2 - 1 1	8 1 26 32 145 42 (-6) - 9 -	- - 1 - - - - -	8 1 15 32 74 27 - - 9 -
at Wake Forest	Virginia Tech Samford at Syracuse Northern III. at Louisville at Miami (Fla.) Wake Forest Clemson at NC State at Notre Dame Boston College Florida Totals 2017*	1 - 1	9 (-9)		-	5 2 3 2 5 5 5 - 10 4 3 2 42	32 30 23 33 15 40 - 133 31 37 6 382	- - - - 1 - - 1 ving	17 25 11 19 19 18 - 31 14 21 3	1 3 2 5 4 2 - 1 1 -	8 1 26 32 145 42 (-6) - - 9 - 257	- - 1 - - - - - 1	8 1 15 32 74 27 - - 9 - 74
at Wake Forest	Virginia Tech Samford at Syracuse Northern III. at Louisville at Miami (Fla.) Wake Forest Clemson at NC State at Notre Dame Boston College Florida Totals 2017* Opponent	1 - 1	9 (-9)		-	5 2 3 2 5 5 5 - 10 4 3 2 42 No.	32 30 23 33 15 40 - 133 31 37 6 382 Recei	- - - - 1 - - 1 ving	17 25 11 19 19 18 - 31 14 21 3	1 3 2 5 4 2 - 1 1 -	8 1 26 32 145 42 (-6) - - 9 - 257	- - 1 - - - - - 1	8 1 15 32 74 27 - - 9 - 74
Miami (Fla.) - <t< td=""><td>Virginia Tech Samford at Syracuse Northern III. at Louisville at Miami (Fla.) Wake Forest Clemson at NC State at Notre Dame Boston College Florida Totals 2017* Opponent vs. Alabama</td><td>1 - 1</td><td>9 (-9)</td><td>-</td><td>-</td><td>5 2 3 2 5 5 5 - 10 4 3 2 42 No.</td><td>32 30 23 33 15 40 - 133 31 37 6 382 Recei Yds</td><td>- - - - 1 - - 1 ving</td><td>17 25 11 19 19 18 - 31 14 21 3</td><td>1 3 2 5 4 2 - 1 1 -</td><td>8 1 26 32 145 42 (-6) - - 9 - 257</td><td>- - 1 - - - - - 1</td><td>8 1 15 32 74 27 - - 9 - 74</td></t<>	Virginia Tech Samford at Syracuse Northern III. at Louisville at Miami (Fla.) Wake Forest Clemson at NC State at Notre Dame Boston College Florida Totals 2017* Opponent vs. Alabama	1 - 1	9 (-9)	-	-	5 2 3 2 5 5 5 - 10 4 3 2 42 No.	32 30 23 33 15 40 - 133 31 37 6 382 Recei Yds	- - - - 1 - - 1 ving	17 25 11 19 19 18 - 31 14 21 3	1 3 2 5 4 2 - 1 1 -	8 1 26 32 145 42 (-6) - - 9 - 257	- - 1 - - - - - 1	8 1 15 32 74 27 - - 9 - 74
at Duke 1 12 - 12 Louisville 12	Virginia Tech Samford at Syracuse Northern III. at Louisville at Miami (Fla.) Wake Forest Clemson at NC State at Notre Dame Boston College Florida Totals 2017* Opponent vs. Alabama NC State	1 - 1	9 (-9)	-	-	5 2 3 2 5 5 5 - 10 4 3 2 42 No.	32 30 23 33 15 40 - 133 31 37 6 382 Recei Yds -DNP	- - - - 1 - - 1 ving	17 25 11 19 19 18 - 31 14 21 3	1 3 2 5 4 2 - 1 1 -	8 1 26 32 145 42 (-6) - - 9 - 257	- - 1 - - - - - 1	8 1 15 32 74 27 - - 9 - 74
Louisville -	Virginia Tech Samford at Syracuse Northern III. at Louisville at Miami (Fla.) Wake Forest Clemson at NC State at Notre Dame Boston College Florida Totals 2017* Opponent vs. Alabama NC State at Wake Forest	1 - 1	9 (-9)	-	-	5 2 3 2 5 5 5 - 10 4 3 2 42 No.	32 30 23 33 15 40 - 133 31 37 6 382 Recei Yds -DNP	- - - - 1 - - - - TD ving	17 25 11 19 19 18 - 31 14 21 3 31	1 3 2 5 4 2 - 1 1 -	8 1 26 32 145 42 (-6) - - 9 - 257	- - 1 - - - - 1 etur TD	8 1 15 32 74 27 - - 9 - 74 rns Lg
at Boston College	Virginia Tech Samford at Syracuse Northern III. at Louisville at Miami (Fla.) Wake Forest Clemson at NC State at Notre Dame Boston College Florida Totals 2017* Opponent vs. Alabama NC State at Wake Forest Miami (Fla.)	1 - 1	9 (-9)	-	-	5 2 3 2 5 5 5 - 10 4 3 2 42 I No.	32 30 23 33 15 40 - 133 31 37 6 382 Receiv Yds -DNP	- - - - 1 - - - - TD ving	17 25 11 19 19 18 - 31 14 21 3 31 Lg	1 3 2 5 4 2 - 1 1 -	8 1 26 32 145 42 (-6) - - 9 - 257	- - 1 - - - - 1 etur TD	8 1 15 32 74 27 - - 9 - 74 rns Lg
Syracuse - - - - 3 11 - 15 at Clemson - - - - 2 11 - 6 Delaware State - - - - 5 138 - 47 at Florida - - - - 2 6 - 3 ULM 2 23 1 14 3 38 - 24 vs. Southern Miss 3 37 - 27 1 - - -	Virginia Tech Samford at Syracuse Northern III. at Louisville at Miami (Fla.) Wake Forest Clemson at NC State at Notre Dame Boston College Florida Totals 2017* Opponent vs. Alabama NC State at Wake Forest Miami (Fla.)	1 - 1	9 (-9)	-	-	5 2 3 2 5 5 5 - 10 4 3 2 42 I No.	32 30 23 33 15 40 - 133 31 37 6 382 Receiv Yds -DNP	- - - - 1 - - - - TD ving	17 25 11 19 19 18 - 31 14 21 3 31 Lg	1 3 2 5 4 4 2 1 1 19 Pu No.	8 1 26 32 145 42 (-6) - - 9 - 257	- - 1 - - - - 1 etur TD	8 1 15 32 74 27 - - 9 - 74 rns Lg
at Clemson - - - - 2 11 - 6 Delaware State - - - - 5 138 - 47 at Florida - - - - 2 6 - 3 ULM 2 23 1 14 3 38 - 24 vs. Southern Miss 3 37 - 27 1 - - -	Virginia Tech Samford at Syracuse Northern III. at Louisville at Miami (Fla.) Wake Forest Clemson at NC State at Notre Dame Boston College Florida Totals 2017* Opponent vs. Alabama NC State at Wake Forest Miami (Fla.) at Duke	1 - 1 2	9 (-9)	-	-	5 2 3 2 5 5 5 - 10 4 3 2 42 I No.	32 30 23 33 15 40 - 133 31 37 6 382 Receiv Yds -DNP	- - - - 1 - - - - TD ving	17 25 11 19 19 18 - 31 14 21 3 31 Lg	1 3 2 5 4 2 1 1 - 1 9 Pu No.	8 1 26 32 145 42 (-6) - - 9 - 257 nt Re Yds	- - 1 - - - - 1 etur TD	8 1 15 32 74 27 - - - 9 - - 74 rns Lg
at Clemson - - - - 2 11 - 6 Delaware State - - - - 5 138 - 47 at Florida - - - - 2 6 - 3 ULM 2 23 1 14 3 38 - 24 vs. Southern Miss 3 37 - 27 1 - - -	Virginia Tech Samford at Syracuse Northern III. at Louisville at Miami (Fla.) Wake Forest Clemson at NC State at Notre Dame Boston College Florida Totals 2017* Opponent vs. Alabama NC State at Wake Forest Miami (Fla.) at Duke	1 - 1 2	9 (-9)	-	-	5 2 3 2 5 5 5 - 10 4 3 2 42 I No.	32 30 23 33 15 40 - 133 31 37 6 382 Receiv Yds -DNP	- - - - 1 - - - - TD ving	17 25 11 19 19 18 - 31 14 21 3 31 Lg	1 3 2 5 4 2 1 1 - 1 9 Pu No.	8 1 26 32 145 42 (-6) - - 9 - 257 nt Re Yds	- - 1 - - - - 1 etur TD	8 1 15 32 74 27 - - - 9 - - 74 rns Lg
Delaware State - - - - 5 138 - 47 at Florida - - - - 2 6 - 3 ULM 2 23 1 14 3 38 - 24 vs. Southern Miss 3 37 - 27 1 - - -	Virginia Tech Samford at Syracuse Northern III. at Louisville at Miami (Fla.) Wake Forest Clemson at NC State at Notre Dame Boston College Florida Totals 2017* Opponent vs. Alabama NC State at Wake Forest Miami (Fla.) at Duke Louisville at Boston College	1 - 1 2	9 (-9)	-	-	5 2 3 2 5 5 5 - 10 4 3 2 42 I No.	32 30 23 33 15 40 - 133 31 37 6 382 Receiv Yds -DNP	- - - - 1 - - - - TD ving	17 25 11 19 19 18 - 31 14 21 3 31 Lg	1 3 2 5 4 2 - 1 1 - 19 Pu No.	8 1 26 32 145 42 (-6) - - 9 - 257 nt Re Yds	- - 1 - - - - 1 etur TD	8 1 15 32 74 27 - - - 9 - - 74 rns Lg
at Florida 2 6 - 3 ULM 2 23 1 14 3 38 - 24 vs. Southern Miss 3 37 - 27 1	Virginia Tech Samford at Syracuse Northern III. at Louisville at Miami (Fla.) Wake Forest Clemson at NC State at NCtre Dame Boston College Florida Totals 2017* Opponent vs. Alabama NC State at Wake Forest Miami (Fla.) at Duke Louisville at Boston College Syracuse	1 - 1 2	9 (-9)	-	-	5 2 3 2 5 5 5 - 10 4 3 2 42 I No.	32 30 23 33 15 40 - 133 31 37 6 382 Receiv Yds -DNP	- - - - 1 - - - - TD ving	17 25 11 19 19 18 - 31 14 21 3 31 Lg	1 3 2 5 4 2 1 1 - 19 Pu No.	8 1 26 32 145 42 (-6) - - 9 - 257 nt Re Yds	- - 1 - - - - 1 etur TD	8 1 15 32 74 27 - - 9 - 74 rns Lg
ULM 2 23 1 14 3 38 - 24 vs. Southern Miss 3 37 - 27 1 - - -	Virginia Tech Samford at Syracuse Northern III. at Louisville at Miami (Fla.) Wake Forest Clemson at NC State at Notre Dame Boston College Florida Totals 2017* Opponent vs. Alabama NC State at Wake Forest Miami (Fla.) at Duke Louisville at Boston College Syracuse at Clemson	1 - 1 2	9 (-9)	-	-	5 2 3 2 5 5 5 - 10 4 3 2 42 I No.	32 30 23 33 15 40 - 133 31 37 6 382 Receiv Yds -DNP	- - - - 1 - - - - TD ving	17 25 11 19 19 18 - 31 14 21 3 31 Lg	1 3 2 5 4 2 1 1 - 19 Pu No.	8 1 26 32 145 42 (-6) - - 9 - 257 nt Re Yds	- 1	8 1 15 32 74 27 - - 9 - 74 rns Lg
<u>vs. Southern Miss</u> 3 37 - 27 1	Virginia Tech Samford at Syracuse Northern III. at Louisville at Miami (Fla.) Wake Forest Clemson at NC State at Notre Dame Boston College Florida Totals 2017* Opponent vs. Alabama NC State at Wake Forest Miami (Fla.) at Duke Louisville at Boston College Syracuse at Clemson Delaware State	1 - 1 2	9 (-9)	-	-	5 2 3 2 5 5 - 10 4 3 3 2 42 No.	32 30 23 33 15 40 - 133 31 37 6 382 Receiv Yds -DNP	- - - - 1 - - - - TD ving	17 25 11 19 19 18 - 31 14 21 3 31 Lg	1 3 2 5 4 2 1 1 1 2 2 3 2 5 5	8 1 26 32 145 42 (-6) - 9 - 257 nt Re Yds - (-4) 11 11 138	- 1	8 1 15 32 74 277 9 - 74 rns Lg 15 6 47
	Virginia Tech Samford at Syracuse Northern III. at Louisville at Miami (Fla.) Wake Forest Clemson at NC State at Notre Dame Boston College Florida Totals 2017* Opponent vs. Alabama NC State at Wake Forest Miami (Fla.) at Duke Louisville at Boston College Syracuse at Clemson Delaware State at Florida	1 - 1 2	9 (-9)	-	-	5 2 3 2 5 5 - 10 4 3 3 2 42 1 No.	32 30 23 33 15 40 - 133 31 37 6 382 Receivery 4ds DNP - 	- - - 1 - - - - - - - - - - - - - - - -	17 25 11 19 19 18 - 31 14 21 3 31 Lg	1 3 2 5 4 2 1 1 - 1 9 Pu No.	8 1 26 32 145 42 (-6) - - 9 - 257 nt Re Yds		8 1 15 32 74 277 9 - 74 rns Lg 15 6 47 3
10tais 0 /2 2/ 18 200 - 4/	Virginia Tech Samford at Syracuse Northern III. at Louisville at Miami (Fla.) Wake Forest Clemson at NC State at Notre Dame Boston College Florida Totals 2017* Opponent vs. Alabama NC State at Wake Forest Miami (Fla.) at Duke Louisville at Boston College Syracuse at Clemson Delaware State at Florida ULM	1 - 1 2	9 (-9)	-	-	5 2 3 2 5 5 5 - 10 4 3 2 42 No.	32 30 23 33 15 40 - 133 31 37 6 382 Receiv Yds - - - 12 - - - - - - - - - - - - - - -	- - - - 1 - - - - - - - - - - - - - - -	17 25 11 19 19 19 18 - 31 14 21 3 31 Lg 14	1 3 2 5 4 2 1 1 - 1 9 Pur No.	8 1 26 32 145 42 (-6) - 9 - 257 nt Re Yds - (-4) 11 11 1138 6 38		8 1 15 322 744 277 9 - 744
	Virginia Tech Samford at Syracuse Northern III. at Louisville at Miami (Fla.) Wake Forest Clemson at NC State at NCtre Dame Boston College Florida Totals 2017* Opponent vs. Alabama NC State at Wake Forest Miami (Fla.) at Duke Louisville at Boston College Syracuse at Clemson Delaware State at Florida ULM vs. Southern Miss	1 - 1 2	9 (-9)	-	-	5 2 3 2 5 5 5 - 10 4 3 2 42 No.	32 30 23 33 15 40 - 133 31 37 6 382 Receiv Yds - DNP - - - - - - - - - - - - - - - - - - -	- - - - 1 - - - - - - - - - - - - - - -	17 25 11 19 19 18 - 31 14 21 3 31 Lg	1 3 2 5 4 2 1 1 2 3 2 5 2 3 1 1	8 1 26 32 145 42 (-6) 9 - 257 nt Re Yds - - - - - - - - - - - - - - - - - - -	- 1	8 1 15 322 744 27 9 - 744 ms Lg



CAREER NOTES & RECORDS

Moved from quarterback to wide receiver during spring practice in 2022 ... made first career reception against Illinois (9/2/22) ... made first career start at quarterback on the road against Maryland (10/30/21) and accounted for a pair of touchdown passes ... third true freshman quarterback in Indiana history to start a game (*Tre Roberson*, 2011; *Zander Diamont*, 2014) and the sixth to see game action (*Tim Clifford*, 1977; *Nate Sudfeld*, 2012; *Michael Penix Jr.*, 2018).

2022 SEASON

Season: Appeared in all nine games.

Illinois (9/2): Made one catch for one yard. Idaho (9/10): Caught one ball for 15 yards ... rushed once for four yards and a touchdown ... one of three Hoosiers to rush for a touchdown. Western Kentucky (9/17): Recorded two catches for 53 yards ... caught game-tying two-point conversion in the fourth quarter ... first reception of the game went for 48 yards. at Cincinnati (9/24): Made two catches for 16 yards ... rushed one time for one yard. at Nebraska (10/1): Rushed one time for no gain. Michigan (10/8): Caught three passes for 18 yards ... rushed once for no gain. Maryland (10/15): Caught three balls for 9 yards ... completed one pass for 23 yards to Connor Bazelak in the second quarter which set up first-and-goal and an eventual touchdown pass from Bazelak to Cam Camper. Penn State (11/5): Caught two balls for 15 yards.

McCULLEY'S CAREER STATS - RECEIVING

	GP/GS	Rec	Yds	YPR	YPG	TD	Long	High
2021	7/4	-	-	-	-	-	-	-
2022	9/-	14	127	9.1	14.1	-	48-WKU	53-WKU
Totals	16/4	14	127	9.1	7.9	-	48-WKU	53-WKU

McCULLEY'S CAREER STATS - RUSHING

	GP/GS	Car	Yds	YPC	YPG	TD	Long	High
2021	7/4	64	135	2.1	19.3	2	24-MICH	37-MICH
2022	9/-	4	5	1.3	0.6	1	4-IDA	4-IDA
Totals	16/4	68	140	2.1	8.8	3	24-MICH	37-MICH

McCULLEY'S CAREER STATS - PASSING

	GP/GS	Comp	Att	TD	INT	Yds	YPG	Long	High	
2021	7/4	35	82	2	2	475	67.9	52-UMD	242-UMD	
2022	9/-	1	1	-	-	23	2.6	23-UMD	23-UMD	
Totals	16/4	36	83	2	2	498	31.1	52-UMD	242-UMD	

McCULLEY'S GAME-BY-GAME

2022	22 Rushing						Receiving				Passing			
Opponent	No.	Yds	TD	Lg	No.	Yds	TD	Lg	No.	Yds	TD	L		
Illinois	-	-	-	-	1	1	-	1	-	-	-	-		
Idaho	1	4	1	4	1	15	-	15	-	-	-	-		
Western Ky.	-	-	-	-	2	53	-	48	-	-	-	-		
at Cincinnati	1	1	-	1	2	16	-	10	-	-	-	-		
at Nebraska	1	-	-	-	-	-	-	-	-	-	-	-		
Michigan	1	-	-	-	3	18	-	7	-	-	-	-		
Maryland	-	-	-	-	3	9	-	6	1	23	-	23		
at Rutgers	-	-	-	-	1	-	-	-	-	-	-	-		
Penn State	-	-	-	-	2	15	-	10	-	-	-	-		
Totals	4	5	1	4	14	127	-	48	1	23	-	23		

Totals	-	9	•	-	14 127 - 40 1 20 - 20
2021	Rushing				
Opponent	No.	Yds	TD	Lg	
at lowa		-1	DNP	-	
Idaho		-	DNP	-	
Cincinnati		-1	DNP	-	
at Western Ky.		-1	DNP	-	
at Penn State		-	DNP	-	
Michigan State	2	8	-	5	
Ohio State	11	9	-	15	
at Maryland	11	4	-	14	
at Michigan	14	37	-	24	
Rutgers	10	7	-	11	
Minnesota	15	68	1	19	
at Purdue	1	2	1	2	
Totals	64	135	2	24	



2022 SEASON

Awards: Named On3 Midseason True Freshman All-American ... Selected The Athletic Midseason Freshman All-American ... Tabbed one of 24/7sports.com's Top True Freshman following week one (9/6).

Season: Appeared in nine games with four starts ... made first career start against Idaho (9/10) ... made collegiate debut versus Illinois (9/2) ... one of 31 student-athletes to make collegiate debut in 2022 ... one of 14 true freshmen to debut in 2022.

Illinois (9/2): Totaled six tackles with 0.5 tackles for loss ... Tied for Big Ten lead and No. 2 among Power 5 freshmen in total tackles during week one ... first career tackle came on special teams ... combined with JH Tevis on a fourth-quarter tackle for loss. Idaho (9/10): Made five tackles and recorded 2.0 sacks in first-career start ... all five tackles went for a loss or no gain ... combined with Aaron Casey on a second-quarter sack \dots collected a solo quarterback takedown in the second quarter \dots started the third quarter with a combined sack on third down with Bryant Fitzgerald ... tied for the national lead among true freshmen with 2.0 sacks in week two ... graded as the highest rated pass rusher among true freshmen in week two per Pro Football Focus. Western Kentucky (9/17): Made three tackles ... caught the quarterback for a loss of nine on a first-quarter sack. at Cincinnati (9/24): Tallied one quarterback hurry ... played limited snaps due to illness. at Nebraska (10/1): Made five tackles ... recorded a 13-yard sack in the first quarter. Michigan (10/8): Tallied six tackles ... combined with Myles Jackson on a 2-yard TFL in the third quarter. Maryland (10/15): Made three tackles ... tallied first two career pass breakups. at Rutgers (10/22): Made eight tackles ... combined with Alfred Bryant on two-yard stop in the fourth quarter. Penn State (11/5): Recorded two tackles and one pass breakup.

McCULLOUGH'S CAREER STATS

	GP/GS	Solo	Ast	Ttl	TFL	Sacks	FF	FR-Yds	Int-Yds	QBH	PBU
2022	9/4	23	15	38	5.5-37	4.0-33	-	-	-	2	3
Totals	9/4	23	15	38	5 5-37	4 0-33	-	-		2	3

McCULLOUGH'S CAREER GAME-BY-GAME

2022

Opponent	Solo	Ast	Total	TFL	Sacks	FF	FR-Yds	Int-Yds	QBH	PBU
Illinois	2	4	6	0.5-2	-	-	-	-	-	-
Idaho	3	2	5	2.0-11	2.0-11	-	-	-	1	-
Western Ky.	3	-	3	1.0-9	1.0-9	-	-	-	-	-
at Cincinnati	-	-	-	-	-	-	-	-	1	-
at Nebraska	4	1	5	1.0-13	1.0-13	-	-	-	-	-
Michigan	3	3	6	0.5-1	-	-	-	-	-	-
Maryland	2	1	3	-	-	-	-	-	-	2
at Rutgers	4	4	8	0.5-1	-	-	-	-	-	-
Penn State	2	-	2	-	-	-	-	-	-	1
Totals	23	15	38	5.5-37	4.0-33	-	-	-	2	3



2022 SEASON

Season: Appeared in two games ... one of 31 student-athletes to make collegiate debut in 2022 ... one of 14 true freshmen to debut in 2022.

Michigan (10/8): Played on special teams in collegiate debut.

MONDS' CAREER STATS

	GP/GS	Solo	Ast	Ttl	TFL	Sacks	FF	FR-Yds	Int-Yds	QBH	PBU
2022	2/-	-	-	-	-	-	-	-	-	-	-
Totals	2/-	-	-	-	-	-	-	-	-	-	-



Season: Appeared in all nine games ... one of 16 transfer student-athletes to make IU debut in 2022 ... one of 31 student-athletes to make collegiate debut in 2022.

Illinois (9/2): Made Indiana debut. Idaho (9/10): Made first career tackle. at Nebraska (10/1): Made two tackles ... combined with Cam Jones on a second-quarter sack and forced the fumble in the end zone that was picked up by Myles Jackson for an Indiana touchdown. Michigan (10/8): Recorded four tackles. Maryland (10/15): Made one tackle.

MOORE'S CAREER STATS

	GP/GS	Solo	Ast	Ttl	TFL	Sacks	FF	FR-Yds	Int-Yds	QBH	PBU
2022	9/-	6	2	8	0.5-10	0.5-10	1	-	-	-	-
Totals	9/-	6	2	8	0.5-10	0.5-10	1	-	-	-	-

MOORE'S CAREER GAME-BY-GAME

Opponent	2010	AST	rotai	IFL	Sacks	ГГ	rn-ras	int-Yas	ивп	PBU
Illinois	-	-	-	-	-	-	-	-	-	-
Idaho	-	1	1	-	-	-	-	-	-	-
Western Ky.	-	-	-	-	-	-	-	-	-	-
at Cincinnati	-	-	-	-	-	-	-	-	-	-
at Nebraska	1	1	2	0.5-10	0.5-10	1	-	-	-	-
Michigan	3	1	4	-	-	-	-	-	-	-
Maryland	1	-	1	-	-	-	-	-	-	-
at Rutgers	-	-	-	-	-	-	-	-	-	-
Penn State	-	-	-	-	-	-	-	-	-	-
Totals	5	3	8	0.5-10	0.5-10	1	-	-	-	-



CAREER NOTES & RECORDS

Bednarik Award, Jim Thorpe Award and Bronko Nagurski Trophy preseason watch list ... the first Indiana cornerback to earn first-team All-America honors ... just the second cornerback in school history to achieve All-America status ... first Hoosier cornerback since 2007 to collect first-team All-Big Ten recognition in 2020 ... leads active IU defenders with 11 career takeaways (5 interceptions, 4 forced fumbles, and 2 fumble recoveries) ... two-time All-Big Ten honoree (first team, 2020; honorable mention, 2019) ... tabbed Freshman All-American as a true freshman in 2019 ... Led the Big Ten with 13 pass breakups in 2019, a total that was No. 2 among freshmen and No. 11 overall in the FBS.

2022 SEASON

Awards: Bednark Award preseason watch list.

Season: Started all nine games.

Illinois (9/2): Made four tackles ... three of four tackles came in the fourth quarter ... forced a fourth-quarter fumble that was recovered by Illinois. Idaho (9/10): Had two stops. Western Kentucky (9/17): Made seven solo tackles. at Cincinnati (9/24): Made six tackles ... recorded first interception of the season on the opening drive of the second half. at Nebraska (10/1): Made five tackles ... recorded one pass breakup. Michigan (10/8): Recorded four tackles ... stopped Michigan for 5-yard loss on a solo tackle for loss in the first quarter. Maryland (10/15): Made four tackles ... recorded one pass breakup. at Rutgers (10/22): Tallied two tackles. Penn State (11/5): Made team-high eight tackles ... grabbed an interception off a tipped ball in the first quarter.

MULLEN'S CAREER STATS

	GP/GS	Solo	Ast	Ttl	TFL	Sacks	FF	FR-Yds	Int-Yds	QBH	PBU
2019	13/8	25	4	29	3.5-5	-	2	2-0	-	-	13
2020	8/8	27	11	38	4.5-33	3.5-32	1	-	3-2	1	4
2021	7/4	16	3	19	-	-	-	-	-	-	3
2022	9/9	29	13	42	1.0-5	-	1	-	2-0	-	3
Totals	37/29	97	31	128	9.0-43	3.5-32	4	2-0	5-2	1	23

MULLEN'S CAREER GAME-BY-GAME

|--|

2022										
Opponent	Solo	Ast	Total	TFL	Sacks	FF	FR-Yds	Int-Yds	QBH	PBU
Illinois	1	3	4	-	-	1	-	-	-	1
Idaho	1	1	2	-	-	-	-	-	-	-
Western Ky.	7	-	7	-	-	-	-	-	-	-
at Cincinnati	5	1	6	-	-	-	-	1-0	-	-
at Nebraska	3	2	5	-	-	-	-	-	-	1
Michigan	3	1	4	1.0-5	-	-	-	-	-	-
Maryland	3	1	4	-	-	-	-	-	-	1
at Rutgers	2	-	2	-	-	-	-	-	-	-
Penn State	4	4	8	-	-	-	-	1-0	-	-
Totals	29	13	42	1.0-5	-	1	-	2-0	-	3
2021										
Opponent	Solo	Ast	Total	TFL	Sacks	FF	FR-Yds	Int-Yds	QBH	PBU
at Iowa	3	-	3	-	-	-	-	-	-	-
Idaho	7	2	9	-	-	-	-	-	-	-
Cincinnati	4	-	4	-	-	-	-	-	-	-
at Western Ky	·. 1	1	2	-	-	-	-	-	-	3
at Penn State				-D	NP (Injui	ry)-				
Michigan State	е			-D	NP (Injui	· (v)-				
Ohio State	-	-	-	-	-	-	-	-	-	-
at Maryland	1	-	1	_	-	_	-	-	-	-
at Michigan				-D	NP (Injui	v)-				
Rutgers					NP (Injui					
Minnesota					NP (Injui					
at Purdue	-	-	-	-	- '	-	-	-	-	-
Totals	16	3	19		-	-	-	-	-	3
2020										
Opponent	Solo	Ast	Total	TFL	Sacks	FF	FR-Yds	Int-Yds	ΩВН	PBU
Penn State	4	4	8	1.0-1	-	-	-	-	-	-
at Rutgers	5	2	7	2.5-24	2.5-24	_	-	_	_	_
Michigan	3	_	3	-	-	_	-	_	1	2
at Michigan St		1	3	_	_	_	_	2-2	_	_
at Ohio State	4	3	7	_	_	_	_	-	_	_
Maryland	4	-	4	_	_	_	-	1-0	_	_
at Wisconsin	3	1	4	1.0-8	1.0-8	1	-	_	_	2
vs. Ole Miss	2	_	2	-	-	_	-	_	_	_
Totals	27	11	38	4.5-33	3.5-32	1	-	3-2	1	4
2019										
Opponent	Solo	Ast	Total	TFL	Sacks	FF	FR-Yds	Int-Yds	ΩВН	PBU
vs. Ball State	-	-	-	-	-	-	-	-	-	-
Eastern Illinois	s -	_	_	_	_	_	_	_	_	_
Ohio State	2	_	2	1.0-1	_	_	_	_	_	_
Connecticut	1	_	1	-	_	_	_	_	_	1
at Michigan St		_	2	_	-	_	-	-	-	4
			_							



2.5-4

3.5-5

1-0

2022 SEASON

Rutgers

at Maryland

at Nebraska

Northwestern

at Penn State

vs. Tennessee

Michigan

at Purdue

Totals

2

1

6

25

Season: Appeared in all nine games with two starts ... seen time on special teams ... made first career start at center against Western Kentucky (9/17).

Idaho (9/10): Made first career tackle. Western Kentucky (9/17): Made first collegiate start at center and played all 90 plays \dots also played on special teams \dots protected quarterback Connor Bazelak as he threw for 364 yards and two touchdowns ... helped the offense gain 484 yards of total offense. at Cincinnati (9/24): Started at center.



Polynesian College Football Player of the Year preseason watch list ... first Hoosier from American Samoa since the late Pita Elisara (OL; 1998-99) ... born in New Zealand and lived there until 2008 ... moved to American Samoa in 2008 and Australia in 2015 ... played rugby, volleyball, and swam the 100m freestyle growing up.

2022 SEASON

Season: Started all nine games.

Illinois (9/2): Made one tackle. Idaho (9/10): Made one stop. Western Kentucky (9/17): Had two tackles. at Cincinnati (9/24): Made four tackles ... combined with Alfred Bryant for a second-quarter tackle for loss. Michigan (10/8): Logged two tackles ... made one-yard tackle for loss in the second quarter. Maryland (10/15): Made two tackles ... made a 2-yard tackle for loss in first quarter. at Rutgers (10/22): Recorded three tackles. **Penn State (11/5):** Made a pair of tackles.

NOFOAGATOTO'A'S CAREER STATS

	GP/GS	Solo	Ast	Ttl	TFL	Sacks	FF	FR-Yds	Int-Yds	QBH	PBU
2019	10/-	3	6	9	-	-	-	-	-	-	-
2020	8/2	5	7	12	1.0-1	-	-	-	-	-	1
2021	12/-	5	8	13	0.5-1	-	-	-	-	-	-
2022	9/9	8	9	17	2.5-4	-	-	-	-	-	-
Totals	38/11	21	30	51	4.0-6	-	-	-	-	-	1

NOFOAGATOTO'A'S CAREER GAME-BY-GAME

Opponent	Solo	Ast	Total	TFL	Sacks	FF	FR-Yds	Int-Yds	QBH	PBU
Illinois	-	1	1	-	-	-	-	-	-	-
Idaho	1	-	1	-	-	-	-	-	-	-
Western Ky.	1	1	2	-	-	-	-	-	-	-
at Cincinnati	1	3	4	0.5-1	-	-	-	-	-	-
at Nebraska	-	-	-	-	-	-	-	-	-	-
Michigan	1	1	2	1.0-1	-	-	-	-	-	-
Maryland	2	-	2	1.0-2	-	-	-	-	-	-
at Rutgers	1	2	3	-	-	-	-	-	-	-
Penn State	1	1	2	-	-	-	-	-	-	-
Totals	8	9	17	2.5-4	-	-	-	-	-	-

2021	
------	--

Opponent	Solo	Ast	Total	TFL	Sacks	FF	FR-Yds	Int-Yds	QBH	PBU
at Iowa	-	-	-	-	-	-	-	-	-	-
Idaho	-	1	1	-	-	-	-	-	-	-
Cincinnati	-	-	-	-	-	-	-	-	-	-
at Western Ky		-	-	-	-	-	-	-	-	-
at Penn State	-	1	1	0.5-1	-	-	-	-	-	-
Michigan State	∋ -	1	1	-	-	-	-	-	-	-
Ohio State	-	-	-	-	-	-	-	-	-	-
at Maryland	2	-	2	-	-	-	-	-	-	-
at Michigan	-	1	1	-	-	-	-	-	-	-
Rutgers	2	2	4	-	-	-	-	-	-	-
Minnesota	-	1	1	-	-	-	-	-	-	-
at Purdue	1	1	2	-	-	-	-	-	-	-
Totals	5	8	13	0.5-1	-	-	-	-	-	-

2020										
Opponent	Solo	Ast	Total	TFL	Sacks	FF	FR-Yds	Int-Yds	QBH	PBU
Penn State	2	-	2	1.0-1	-	-	-	-	-	-
at Rutgers	-	1	1	-	-	-	-	-	-	1
Michigan	-	-	-	-	-	-	-	-	-	-
at Michigan St		1	1	-	-	-	-	-	-	-
at Ohio State	-	-	-	-	-	-	-	-	-	-
Maryland	1	-	1	-	-	-	-	-	-	-
at Wisconsin	1	3	4	-	-	-	-	-	-	-
vs. Ole Miss	1	2	3	-	-	-	-	-	-	-
Totals	5	7	12	1.0-1	-	-	-	-	-	1

20	19
----	----

2019										
Opponent	Solo	Ast	Total	TFL	Sacks	FF	FR-Yds	Int-Yds	QBH	PBU
vs. Ball State					-DNP-					
Eastern Illinois	-	-	-	-	-	-	-	-	-	-
Ohio State					-DNP-					
Connecticut					-DNP-					
at Michigan St		-	-	-	-	-	-	-	-	-
Rutgers	1	-	1	-	-	-	-	-	-	-
at Maryland	-	-	-	-	-	-	-	-	-	-
at Nebraska	-	-	-	-	-	-	-	-	-	-
Northwestern	-	-	-	-	-	-	-	-	-	-
at Penn State	-	2	2	-	-	-	-	-	-	-
Michigan	1	-	1	-	-	-	-	-	-	-
at Purdue	-	2	2	-	-	-	-	-	-	-
vs. Tennessee	1	2	3	-	-	-	-	-	-	-
Totals	3	6	9	-	-	-	-	-	-	-



2022 SEASON

Season: Appeared in one game ... made collegiate debut against Penn State (11/5) . one of 31 student-athletes to make collegiate debut in 2022 ... one of 14 true freshmen to debut in 2022.

Penn State (11/5): Made collegiate debut on offense.



Season: Appeared in all nine games with four starts.

Illinois (9/2): Tallied seven tackles ... logged first career forced fumble and fumble recovery on the same play in the third quarter ... Logged a tackle for loss on the forced fumble play. Idaho (9/10): Made one tackle. Western Kentucky (9/17): Totaled nine stops ... broke up a first-quarter pass in the end zone on fourth down ... recorded first career sack in the overtime period to force third-and-long ... forced a fumble on the sack in the overtime period, which was recovered by WKU. at Nebraska (10/1): Made four tackles ... tallied 2.0 sacks for first multi-sack game of his career ... logged a first-quarter sack on an intentional grounding call ... second-quarter sack also came on an intentianal grounding call ... added a quarterback hurry. **Michigan (10/8):** Posted two stops. Maryland (10/15): Recorded two tackles. at Rutgers (10/22): Tallied two tackles. Penn State (11/5): Made three tackles.

PIERRE'S CAREER STATS

	GP/GS	Solo	Ast	Ttl	TFL	Sacks	FF	FR-Yds	Int-Yds	овн	PBU
2018	1/-	-	-	-	-	-	-	-	-	-	-
2019	10/-	3	3	6	0.5-2	-	-	-	-	-	-
2020	8/-	1	-	1	-	-	-	-	-	-	-
2021	12/6	29	6	35	2.0-5	-	-	-	1-0	1	4
2022	9/4	20	10	30	4.0-38	2.0-31	2	1-8	-	1	1
Totals	40/10	53	19	72	6.5-45	3.0-31	2	1-8	1-0	2	5

NOTE: Owns one career blocked punt (Idaho; 2021), which is credited as a 20-yard

TFL

Sacks FF FR-Yds Int-Yds QBH PBU

PIERRE'S CAREER GAME-BY-GAME

Solo Ast Total

Opponent

Western Ky.	5	4	9	1.0-6	1.0-6	1	-	-	-	1
at Cincinnati	-	-	-	-	-	-	-	-	-	-
at Nebraska	3	1	4	2.0-25	2.0-25	-	-	-	1	-
Michigan	1	1	2	-	-	-	-	-	-	-
Maryland	1	1	2	-	-	-	-	-	-	-
at Rutgers	1	1	2	-	-	-	-	-	-	-
Penn State	3	-	3	-	-	-	-	-	-	-
Totals	20	10	30	4.0-38	3.0-31	2	1-8	-	1	1
2021										
Opponent :	Solo	Ast	Total	TFL	Sacks	FF	FR-Yds	Int-Yds	QBH	PBU
at lowa	1	-	1	-	-	-	-	-	-	-
Idaho	-	1	1	-	-	-	-	-	-	-
Cincinnati	-	-	-	-	-	-	-	-	-	-
at Western Ky.	1	-	1	-	-	-	-	-	-	-
at Penn State	1	1	2	-	-	-	-	-	-	-
Michigan State		1	9	1.0-2	-	-	-	1-0	-	1
Ohio State	7	-	7	-	-	-	-	-	-	-
- + N A I I	3	1	4	1.0-3	-	-	-	-	-	1
		2	5	-	-	-	-	-	1	1
at Michigan	3					_	-	_	-	1
at Maryland at Michigan Rutgers	3	-	3	-	-					
at Michigan Rutgers Minnesota		-	3 2	-	-	-	-	-	-	-
at Michigan Rutgers	3	- - - 6	-	2.0-5	-	-	-	- - 1-0	- - 1	- - 4

2022 INDIANA FOOTBALL

2020										
Opponent	Solo	Ast	Total	TFL-Yds	Sacks	FF	FR-Yds	Int-Yds	QBH	PBU
Penn State	-	-	-	-	-	-	-	-	-	-
at Rutgers	-	-	-	-	-	-	-	-	-	-
Michigan	1	-	1	-	-	-	-	-	-	-
at Michigan St	t	-	-	-	-	-	-	-	-	-
at Ohio State	-	-	-	-	-	-	-	-	-	-
Maryland	-	-	-	-	-	-	-	-	-	-
at Wisconsin	-	-	-	-	-	-	-	-	-	-
vs. Ole Miss	-	-	-	-	-	-	-	-	-	-
Totals	1	-	1	-	-	-	-	-	-	-

2019										
Opponent	Solo	Ast	Total	TFL-Yds	Sacks	FF	FR-Yds	Int-Yds	QBH	PBU
vs. Ball State	-	-	-	-	-	-	-	-	-	-
Eastern Illinois	; -	2	2	0.5-2	-	-	-	-	-	-
Ohio State	-	-	-	-	-	-	-	-	-	-
Connecticut	1	-	1	-	-	-	-	-	-	-
at Michigan St		-	-	-	-	-	-	-	-	-
Rutgers	1	-	1	-	-	-	-	-	-	-
at Maryland					-DNP-					
at Nebraska	-	-	-	-	-	-	-	-	-	-
Northwestern	1	1	2	-	-	-	-	-	-	-
at Penn State					-DNP-					
Michigan	-	-	-	-	-	-	-	-	-	-
at Purdue					-DNP-					
vs. Tennessee	- :	-	-	-	-	-	-	-	-	-

0.5-2

2018										
Opponent	Solo	Ast	Total	TFL	Sacks	FF	FR-Yds	Int-Yds	QBH	PBU
at FIU					-DNP-					
Virginia					-DNP-					
Ball State					-DNP-					
Michigan State	Э				-DNP-					
at Rutgers					-DNP-					
at Ohio State					-DNP-					
lowa					-DNP-					
Penn State					-DNP-					
at Minnesota					-DNP-					
Maryland					-DNP-					
at Michigan					-DNP-					
Purdue	-	-	-	-	-	-	-	-	-	
Totals	-	-	-	-	-	-	-	-	-	-



2022 SEASON

Totals

Season: Appeared in one game ... one of 16 transfer student-athletes to make IU debut in 2022 ... one of 31 student-athletes to make collegiate debut in 2022.

Idaho (9/10): Hit one kickoff for 65 yards and a touchback.



2022 SEASON

Season: Appeared in five games ... seen time on special teams. **at Cincinnati (9/24):** Played on special teams in season debut.

RAY'S CAREER STATS - RECEIVING

	GP/GS	Rec	Yds	YPR	YPG	TD	Long	High
2020					-DNP-			
2021	5/-	-	-	-	-	-	-	-
2022	5/-	-	-	-	-	-	-	-
Totals	10/-	-	-	-	-	-		-



2022 SEASON

Awards: Semifinalist for the William V. Campbell trophy.

Season: Appeared in seven games with three starts ... made first-career start against Idaho (9/10).

Illinois (9/2): Recorded two tackles ... came up with first career sack on the final Illinois drive of the game to force a third-and-long. Idaho (9/10): Made first-career start ... recorded two tackles. Western Kentucky (9/17): Had one stop. at Cincinnati (9/24): Made one tackle. at Nebraska (10/1): Recorded one tackle. Michigan (10/8): Made two tackles. Penn State (11/5): Tallied a pair of tackles ... combined with Matt Hohlt on a tackle for loss in the fourth quarter.

ROBBINS' CAREER STATS

	GP/GS	Solo	Ast	Ttl	TFL	Sacks	FF	FR-Yds	Int-Yds	QBH	PBU
2019	2/-	-	-	-	-	-	-	-	-	-	-
2020						-DNP-					
2021	12/-	2	2	4	1.0-2	-	-	-	-	-	-
2022	7/3	3	8	11	1.5-9	1.0-8	-	-	-	1	-
Totals	21/3	5	10	15	2.5-11	1.0-8	-	-	-	1	-

ROBBINS' CAREER GAME-BY-GAME

2022										
Opponent	Solo	Ast	Total	TFL	Sacks	FF	FR-Yds	Int-Yds	QBH	PBU
Illinois	2	-	2	1.0-8	1.0-8	-	-	-	-	-
Idaho	-	2	2	-	-	-	-	-	-	-
Western Ky.	-	1	1	-	-	-	-	-	-	-
at Cincinnati	-	1	1	-	-	-	-	-	1	-
at Nebraska	-	1	1	-	-	-	-	-	-	-
Michigan	1	1	2	-	-	-	-	-	-	-
Maryland					-DNP-					
at Rutgers					-DNP-					
Penn State	-	2	2	0.5-1	-	-	-	-	-	-
Totals	3	8	11	1.5-9	1.0-8	-	-	-	1	-

2021										
	Solo	Ast	T otal	TFL	Sacks	FF	FR-Yds	Int-Yds	ΩВН	PBU
at lowa	-	-	-	-	-	-	-	-	-	-
Idaho	1	-	1	1.0-2	-	-	-	-	-	-
Cincinnati	-	-	-	-	-	-	-	-	-	-
at Western Ky.		-	-	-	-	-	-	-	-	-
at Penn State	-	-	-	-	-	-	-	-	-	-
Michigan State) -	-	-	-	-	-	-	-	-	-
Ohio State	-	-	-	-	-	-	-	-	-	-
at Maryland	-	1	1	-	-	-	-	-	-	-
at Michigan	1	1	2	-	-	-	-	-	-	-
Rutgers	-	-	-	-	-	-	-	-	-	-
Minnesota	-	-	-	-	-	-	-	-	-	-
at Purdue	-	-	-	-	-	-	-	-	-	-
Totals	2	2	4	1.0-2	-	-	-	-	-	-

2019										
Opponent	Solo	Ast	Total	TFL	Sacks	FF	FR-Yds	Int-Yds	QBH	PBU
vs. Ball State					-DNP-					
Eastern Illinois	-	-	-	-	-	-	-	-	-	-
Ohio State					-DNP-					
Connecticut					-DNP-					
at Michigan St.					-DNP-					
Rutgers					-DNP-					
at Maryland					-DNP-					
at Nebraska					-DNP-					
Northwestern					-DNP-					
at Penn State					-DNP-					
Michigan					-DNP-					
at Purdue	-	-	-	-	-	-	-	-	-	-
vs. Tennessee					-DNP-					
Totals	-	-	-	-	-	-	-	-	-	-



Season: Appeared in eight games with two starts ... made first career start at Rutgers (10/22) ... seen time on offense and special teams.



2022 SEASON

Season: Appeared in eight games.

Illinois (9/2): Made six tackles ... recorded first career interception on a diving effort at the IU 10 yard line in the fourth quarter \dots added a second-quarter pass breakup. Idaho (9/10): Recorded two tackles. Western Kentucky (9/17): Made four stops. at Cincinnati (9/24): Recorded three tackles. at Nebraska (10/1): Made one tackle. Penn State (11/5): Tallied a pair of stops.

SANGUINETTI'S CAREER STATS

	GP/GS	Solo	Ast	Ttl	TFL	Sacks	FF	FR-Yds	Int-Yds	QBH	PBU
2019	2/-	1	-	1	-	-	-	-	-	-	-
2020	6/-	7	1	8	-	-	-	-	-	-	1
2021	8/2	12	3	15	-	-	-	1-0	1-0	-	4
2022	8/-	10	8	18	-	-	-	-	1-0	-	1
Totals	24/2	30	12	42	-	-	-	1-0	2-0	-	6

SANGUIN	ETTI	'S C	AREE	R GAN	/IE-BY-	·G/	ME			
2022										
Opponent			Total	TFL	Sacks	FF	FR-Yds	Int-Yds	QBH	PBU
Illinois	2	4	6	-	-	-	-	1-0	-	1
Idaho	2	-	2	-	-	-	-	-	-	-
Western Ky.	2	2	4	-	-	-	-	-	-	-
at Cincinnati	2	1	3	-	-	-	-	-	-	-
At Nebraska	1	-	1	-	-	-	-	-	-	-
Michigan	-	-	-	-	-	-	-	-	-	-
Maryland	-	-	-	-	-	-	-	-	-	-
at Rutgers				-DI	NP (Illine	ss)-				
Penn State	1	1	2	-	-	-	-	-	-	-
Totals	10	8	18	-	-	-	-	1-0	-	1
2021										
Opponent	Solo	Ast	Total	TFL	Sacks	FF	FR-Yds	Int-Yds	QBH	PBU
at lowa	2	-	2	-	-	-	1-0	-	-	-
Idaho	2	1	3	-	-	-	-	-	-	1
Cincinnati	4	1	5	-	-	-	-	-	-	1
at Western Ky	/	-	-	-	-	-	-	-	-	-
at Penn State	1	-	1	-	-	-	-	-	-	-
Michigan Stat		-	-	-	-	-	-	1-0	-	1
Ohio State	2	-	2	-	-	-	-	-	-	1
at Maryland					-DNP-					
at Michigan					-DNP-					
Rutgers					-DNP-					
Minnesota					-DNP-					
at Purdue	1	1	2	-	-	-	-	-	-	-
Totals	12	3	15	-	-	-	1-0	1-0	-	4
2020										
Opponent	Solo	Ast	Total	TFL	Sacks	FF	FR-Yds	Int-Yds	QBH	PBU
Penn State					-DNP-					
at Rutgers	3	1	4	-	-	-	-	-	-	-
Michigan	1	-	1	-	-	-	-	-	-	-
at Michigan S	t	-	-	-	-	-	-	-	-	-
at Ohio State	2	-	2	-	-	-	-	-	-	1
Maryland	1	-	1	-	-	-	-	-	-	-
at Wisconsin					-DNP-					
vs. Ole Miss	-	-	-	-	-	-	-	-	-	-
Totals	7	1	8	-	-	-	-	-	-	1

2019										
Opponent	Solo	Ast	Total	TFL	Sacks	FF	FR-Yds	Int-Yds	QBH	PBU
vs. Ball State					-DNP-					
Eastern Illinois	1	-	1	-	-	-	-	-	-	-
Ohio State					-DNP-					
Connecticut	-	-	-	-	-	-	-	-	-	-
at Michigan St					-DNP-					
Rutgers					-DNP-					
at Maryland					-DNP-					
at Nebraska					-DNP-					
Northwestern					-DNP-					
at Penn State					-DNP-					
Michigan					-DNP-					
at Purdue					-DNP-					
vs. Tennessee	!				-DNP-					
Totals		1	-	1	-	-	-	-	-	-



2022 SEASON

Season: Appeared in three games ... made first-career appearance against Illinois (9/2) ... one of 31 student-athletes to make collegiate debut in 2022 ... one of 14 true freshmen to debut in 2022.

Illinois (9/2): Made collegiate debut on special teams.

SHARPE'S CAREER STATS

	GP/GS	Solo	Ast	Ttl	TFL	Sacks	FF	FR-Yds	Int-Yds	QBH	PBU
2022	3/-	-	-	-	-	-	-	-	-	-	-
Totala	2/										

SHARPE'S CAREER GAME-BY-GAME

2022

Opponent	Solo	Ast	Total	TFL	Sacks	FF	FR-Yds	Int-Yds	QBH	PBU
Illinois	-	-	-	-	-	-	-	-	-	-
Idaho	-	-	-	-	-	-	-	-	-	-
Western Ky.	-	-	-	-	-	-	-	-	-	-
at Cincinnati					-DNP-					
at Nebraska					-DNP-					
Michigan					-DNP-					
Maryland					-DNP-					
Totals	-	-	-	-	-	-	-	-	-	-



Owns 52 career appearances with 19 career starts ... 43 appearances and 10 starts came at Auburn (2018-21).

2022 SEASON

Season: Started all nine games ... one of 16 transfer student-athletes to make IU debut in 2022 ... rushed for touchdowns in back-to-back games to start the season ... marked the second time in his career he rushed for scores in back-to-back games (2019, Samford & Alabama) ... first IU player with rushing and receiving touchdown in the same game (at Cincinnati; 9/24/22) since Stevie Scott III against Northwestern in 2019 ... Teamed with Josh Henderson at Cincinnati (9/24) to become the first running back duo with receiving touchdowns in the same game for IU since Jeremi Johnson and Levron Williams against Northwestern in 2001.

Illinois (9/2): Rushed 15 times for 28 yards ... scored the game-winning touchdown on a 1-yard rush with 23 seconds remaining in the game. Idaho (9/10): Rushed for 155 yards on 20 touches ... scored a touchdown in back-to-back games for third time in his career ... one of three Hoosiers to rush for a score in the win ... four rushes went for at least 10 yards ... Took the first play of IU's first fourth quarter drive 46 yards up the middle for a score. Western Kentucky (9/17): Rushed 15 times for 58 yards ... longest carry was a 32-yard run in the third quarter ... had four receptions for 31 yards ... totaled 89 all purpose yards. at Cincinnati (9/24): Rushed 19 times for 79 yards and one touchdown ... caught five balls for 22 yards and a touchdown ... second career game with both a rushing and receiving touchdown ... totaled 101 all purpose yards ... caught a 2-yard touchdown pass in the third quarter ... broke off a 47-yard rushing touchdown in the fourth quarter. at Nebraska (10/1): Rushed nine times for 25 yards ... caught two balls for 5 yards ... scored 1-yard rushing touchdown right before halftime to tie the game. Michigan (10/8): Made four catches for 17 yards ... rushed seven times for 25 yards. Maryland (10/15): Rushed 14 times for 32 yards ... caught two balls for 10 yards. at Rutgers (10/22): Caught one ball for 24 yards ... rushed four times for five yards. Penn State (11/5): Rushed three times ... caught one ball for four yards.

SHIVERS' CAREER STATS - RUSHING (* - at Auburn)

	GP/GS	Car	Yds	YPC	YPG	TD	Long	High
2018*	13/1	70	371	5.3	28.5	3	30-UGA	117-ASU
2019*	12/3	55	286	5.2	23.8	3	27-KSU	102-KSU
2020*	8/6	62	276	4.5	34.5	1	29-A&M	68-A&M
2021*	10/-	15	98	6.5	9.8	1	26-ARK	29-GSU
2022	9/9	106	399	3.8	44.3	4	47-CIN	155-IDA
IU Totals	9/9 52/19	106 307	399 1,419	3.8 4.6	44.3 27.3	4 12	47-CIN 47-CIN	155-IDA 155-IDA

SHIVERS' CAREER STATS - RECEIVING (* - at Auburn)

	GP/GS	Rec	Yds	YPR	YPG	TD	Long	High
2018*	13/1	2	(-8)	-	-	-	-	-
2019*	12/3	4	1	0.2	0.8	-	3-SU	3-SU
2020*	8/6	10	55	5.5	6.9	-	17-NU	24-A&M
2021*	10/-	21	163	7.4	15.3	1	19-ARK	40-A&M
2022	9/9	21	125	6.0	13.9	1	24-RUT	31-WKU
IU	9/9	21	125	6.0	13.9	1	15-WKU	31-WKU
Totals	52/19	59	336	5.7	6.5	2	19-ARK	40-A&M

SHIVERS' CAREER STATS - KICK RETURNS (* - at Auburn)

	GP/GS	Ret	Yds	YPR	YPG	TD	Long	High	
2018*	13/1	1	7	7.0	1.8	-	7-UT	7-UT	
2019*	12/3	4	72	18.0	6.0	-	27-LSU	27-LSU	
2020*	8/6	6	102	17.0	12.8	-	34-UK	68-UA	
2021*	10/-	3	52	17.3	5.2	-	19-OM	37-OM	
2022	9/9	-	-	-	-	-	-	-	
IU	9/9	-	-	-	-	-	-	-	
Totalo	E2/10	1.4	222	166	4 5		24 111/	60 114	

SHIVERS' CAREER GAME-BY-GAME (* - at Auburn)

2022		Rush	ing		1	Recei	ving		
Opponent	No.	Yds	TD	Lg	No.	Yds	TD	Lg	
Illinois	15	28	1	5	1	9	-	9	
Idaho	20	155	1	46	1	3	-	3	
Western Ky.	15	58	-	32	4	31	-	15	
at Cincinnati	19	79	1	47	5	22	1	9	
at Nebraska	9	25	1	8	2	5	-	4	
Michigan	7	25	-	15	4	17	-	9	
Maryland	14	32	-	8	2	10	-	9	
at Rutgers	4	3	-	5	1	24	-	24	
Penn State	3	(-6)	-	3	1	4	-	4	
Totals	106	399	4	47	21	125	1	24	
2021^		Rush	ing		1	Recei	ving		Kick Returns
Opponent	No.	Yds	TD	Lg	No.	Yds	TD	Lg	No. Yds TD Lg

Akron	2	24	1	26	1	19	1	19	-	-	-	-
Alabama State						-DNP-						
at Penn State						-DNP						
Georgia State	2	29	_	26	1	3	_	3			_	_
at LSU	-	-	_	-	5	38	_	17		_	_	_
Georgia	4	16	_	7	3	11	_	8	1	15	_	15
at Arkansas	-	-	_	-	-	-	_	-	'	-	_	-
Ole Miss	1	3	-	3	2	23	-	- 18	2	37	-	19
			-	3 7			-		2		-	
at Texas A&M	3	8	-		6	40	-	12	-	-	-	-
Mississippi State		7	-	5	3	19	-	8	-	-	-	-
at South Carolina	1	10	-	10	-	-	-	-	-	-	-	-
Alabama	-	-	-	-	-		-	-	-	-	-	-
vs. Houston						-DNP						
Totals	15	98	1	26	21	153	1	85	3	52	-	19
2020^		Rush	ing		F	Receiv	ving		Ki	ck Re	tur	ns
Opponent	No.	Yds	TD	Lg	No.	Yds	TD	Lg	No.	Yds	TD	Lg
Kentucky	6	29	-	11	-	-	-	-	1	34	-	34
at Georgia					-D	NP (Ir	njury)-				
Arkansas					-D	NP (Ir	njury	-				
at South Carolina					-D	NP (Ir	njury)-				
at Ole Miss	11	60	1	14	-	-	· - ′	-	-	-	-	-
LSU	5	18	_	6	1	4	-	4	_	_	_	-
Tennessee	14	65	_	13	1	7	-	7	_	_	_	_
at Alabama	6	17	_	6	2	9	-	6	5	68	_	21
Texas A&M	9	68	_	29	4	24	_	9	-	-	_	-
at Mississippi St.		4	-	3	-	-	_	-	_	_	_	_
		15	-	5		11	-	- 17	-	-	-	-
vs. Northwestern Totals	62	276	1	29	2 10	55	-	17	6	102		34
	02		-	29			-	17	-		-	
2019^		Rush				Recei				ck Re		
	_	Yds	TD	Lg	No.	Yds	TD	Lg	No.	Yds	TD	
Oregon	4	2	-	3	-	-	-	-	-	-	-	-
Tulane	1	4	-	4	-	-	-	-	1	16	-	16
Kent State	12	102	-	27	-	-	-	-	-	-	-	-
at Texas A&M	6	14	-	5	1	(-6)	-	-	-	-	-	-
Mississippi State	4	22	-	10	-	-	-	-	-	-	-	-
at Florida						-DNP-	-					
at i ioiida						-טוער			_			
at Arkansas	5	28	1	12	-	- - -	-	-	_	-	-	-
	5 4	28 22	1	12 13	- -	- - -	-	-	1	27	-	27
at Arkansas			1 - -		- - -	- - - -	-	-	1 -	27 -	-	27 -
at Arkansas at LSU	4	22	-	13	- - - 1	-	-	- - - 2	1 -	- 27 - -	-	
at Arkansas at LSU Ole Miss	4 5	22 14	-	13 7	-	-	-	- - 2 3	1	-	-	-
at Arkansas at LSU Ole Miss Georgia	4 5 1	22 14 3	- - -	13 7 3	- - - 1	- - - 2	-		-	-	-	-
at Arkansas at LSU Ole Miss Georgia Samford Alabama	4 5 1 9	22 14 3 55	- - - 1	13 7 3 12 11	- - 1 1	- - 2 3		3	-	- - - 24	-	- - - 22
at Arkansas at LSU Ole Miss Georgia Samford Alabama vs. Minnesota	4 5 1 9	22 14 3 55 11	- - - 1	13 7 3 12	- - 1 1	- - 2 3		3	- - 2	-	-	-
at Arkansas at LSU Ole Miss Georgia Samford Alabama vs. Minnesota Totals	4 5 1 9 1 3	22 14 3 55 11 9 286	- - 1 1 -	13 7 3 12 11 3	- - 1 1 1 -	- - 2 3 2 -	-	3 2 -	- - 2 1	- - 24 5	- - - - -	- - 22 5
at Arkansas at LSU Ole Miss Georgia Samford Alabama vs. Minnesota Totals	4 5 1 9 1 3 55	22 14 3 55 11 9 286 Rush	- - 1 1 - 3	13 7 3 12 11 3 27	- - 1 1 1 - - 4	- - 2 3 2 - 1	- - ving	3 2 -	- - 2 1 4	- 24 5 72 ck Re		- - 22 5 27 ns
at Arkansas at LSU Ole Miss Georgia Samford Alabama vs. Minnesota Totals 2018^ Opponent	4 5 1 9 1 3 55	22 14 3 55 11 9 286 Rush	- - 1 1 - 3 ing TD	13 7 3 12 11 3 27 Lg	- - 1 1 1 - - 4	- - 2 3 2 -	- - ving	3 2 -	- - 2 1 4	- - 24 5		- - 22 5 27 ns Lg
at Arkansas at LSU Ole Miss Georgia Samford Alabama vs. Minnesota Totals 2018^ Opponent Washington	4 5 1 9 1 3 55 No.	22 14 3 55 11 9 286 Rush Yds	- - 1 1 - 3 ing TD	13 7 3 12 11 3 27 Lg	- - 1 1 1 - - 4	- - 2 3 2 - 1	- - ving	3 2 -	- - 2 1 4	- 24 5 72 ck Re		- - 22 5 27 ns
at Arkansas at LSU Ole Miss Georgia Samford Alabama vs. Minnesota Totals 2018 ^A Opponent Washington Alabama State	4 5 1 9 1 3 55 No.	22 14 3 55 11 9 286 Rush Yds 7	- - 1 1 - 3 ing TD	13 7 3 12 11 3 27 Lg 7 26	- - 1 1 1 - - 4	- - 2 3 2 - 1	- - ving	3 2 -	- - 2 1 4	- 24 5 72 ck Re		- - 22 5 27 ns Lg
at Arkansas at LSU Ole Miss Georgia Samford Alabama vs. Minnesota Totals 2018^ Opponent Washington Alabama State LSU	4 5 1 9 1 3 55 No. 1 13 7	22 14 3 55 11 9 286 Rush Yds 7 117 25	- - 1 1 - 3 ing TD - 1	13 7 3 12 11 3 27 Lg 7 26 13	- - 1 1 1 - - 4	- - 2 3 2 - 1	- - ving	3 2 -	- - 2 1 4	- 24 5 72 ck Re		- - 22 5 27 ns Lg
at Arkansas at LSU Ole Miss Georgia Samford Alabama vs. Minnesota Totals 2018^ Opponent Washington Alabama State LSU Arkansas	4 5 1 9 1 3 55 No. 1 13 7 2	22 14 3 55 11 9 286 Rush 7 117 25 1	1 1 2 3 ing TD	13 7 3 12 11 3 27 26 13 1	- - 1 1 1 - - 4 F No.	- 2 3 2 - 1 Receiv Yds - -	- - ving	3 2 -	- - 2 1 4	- 24 5 72 ck Re		- - 22 5 27 ns Lg
at Arkansas at LSU Ole Miss Georgia Samford Alabama vs. Minnesota Totals 2018^ Opponent Washington Alabama State LSU Arkansas Southern Miss	4 5 1 9 1 3 55 No. 1 13 7 2	22 14 3 55 11 9 286 Rush Yds 7 117 25 1	- - 1 1 - 3 ing TD - 1 1 -	13 7 3 12 11 3 27 Lg 7 26 13 1 4	- - 1 1 1 - - 4	- - 2 3 2 - 1 Receiv Yds - - - (-6)	- - ving	3 2 -	- - 2 1 4	- 24 5 72 ck Re		- - 22 5 27 ns Lg
at Arkansas at LSU Ole Miss Georgia Samford Alabama vs. Minnesota Totals 2018^ Opponent Washington Alabama State LSU Arkansas Southern Miss at Mississippi St.	4 5 1 9 1 3 55 No. 1 13 7 2 2 1	22 14 3 55 11 9 286 Rush Yds 7 117 25 1 1 8	3 ing TD	13 7 3 12 11 3 27 Lg 7 26 13 1 4 8	- - 1 1 1 1 - - 4 F No.	- - 2 3 2 - 1 Receiv Yds - - - (-6)	- - ving	3 2 -	- 2 1 4 Ki No.	- 24 5 72 ck Re Yds 		22 5 27 ns Lg
at Arkansas at LSU Ole Miss Georgia Samford Alabama vs. Minnesota Totals 2018^ Opponent Washington Alabama State LSU Arkansas Southern Miss at Mississippi St. Tennessee	4 5 1 9 1 3 55 No. 1 13 7 2 2 1 1	22 14 3 55 11 9 286 Rush Yds 7 117 25 1 1 8 8	- - 1 1 - 3 ing TD - 1 1 -	13 7 3 12 11 3 27 27 Lg 7 26 13 1 4 8 8 8	- - 1 1 1 - - 4 F No.	- - 2 3 2 - 1 Receiv Yds - - - (-6)	- - ving	3 2 -	- - 2 1 4	- 24 5 72 ck Re		- - 22 5 27 ns Lg
at Arkansas at LSU Ole Miss Georgia Samford Alabama vs. Minnesota Totals 2018^ Opponent Washington Alabama State LSU Arkansas Southern Miss at Mississippi St.	4 5 1 9 1 3 55 No. 1 13 7 2 2 1	22 14 3 55 11 9 286 Rush Yds 7 117 25 1 1 8	3 ing TD	13 7 3 12 11 3 27 Lg 7 26 13 1 4 8	- - 1 1 1 1 - - 4 F No.	- - 2 3 2 - 1 Receiv Yds - - - (-6)	- - ving	3 2 -	- 2 1 4 Ki No.	- 24 5 72 ck Re Yds 		22 5 27 ns Lg
at Arkansas at LSU Ole Miss Georgia Samford Alabama vs. Minnesota Totals 2018^ Opponent Washington Alabama State LSU Arkansas Southern Miss at Mississippi St. Tennessee	4 5 1 9 1 3 55 No. 1 13 7 2 2 1 1	22 14 3 55 11 9 286 Rush Yds 7 117 25 1 1 8 8	- - 1 1 - 3 ing TD - 1 1 - -	13 7 3 12 11 3 27 27 Lg 7 26 13 1 4 8 8 8	- - 1 1 1 1 - - 4 F No.	- - 2 3 2 - 1 Receiv Yds - - - (-6)	- - ving	3 2 -	- 2 1 4 Ki No.	- 24 5 72 ck Re Yds 		22 5 27 ns Lg
at Arkansas at LSU Ole Miss Georgia Samford Alabama vs. Minnesota Totals 2018^ Opponent Washington Alabama State LSU Arkansas Southern Miss at Mississippi St. Tennessee at Ole Miss	4 5 1 9 1 3 55 No. 1 13 7 2 2 1 1 10	22 14 3 55 11 9 286 Rush Yds 7 117 25 1 1 8 8	- - 1 1 - 3 ing TD - 1 1 - -	13 7 3 12 11 3 27 27 Lg 7 26 13 1 4 8 8 13	- - 1 1 1 1 - - 4 F No.	- - 2 3 2 - 1 Receiv Yds - - - (-6)	- - ving	3 2 -	- 2 1 4 Ki No.	- 24 5 72 ck Re Yds 		22 5 27 ns Lg
at Arkansas at LSU Ole Miss Georgia Samford Alabama vs. Minnesota Totals 2018^ Opponent Washington Alabama State LSU Arkansas Southern Miss at Mississippi St. Tennessee at Ole Miss Texas A&M	4 5 1 9 1 3 55 No. 1 13 7 2 2 1 1 10 2	22 14 3 55 11 9 286 Rush Yds 7 117 25 1 1 8 8 45 11	3 ing TD	13 7 3 12 11 3 27 27 Lg 7 26 13 1 4 8 8 13 8	- - 1 1 1 1 - - 4 F No.	- - 2 3 2 - 1 Receiv Yds - - - (-6)	- - ving	3 2 -	- 2 1 4 Ki No.	- 24 5 72 ck Re Yds 		22 5 27 ns Lg
at Arkansas at LSU Ole Miss Georgia Samford Alabama vs. Minnesota Totals 2018^ Opponent Washington Alabama State LSU Arkansas Southern Miss at Mississippi St. Tennessee at Ole Miss Texas A&M at Georgia	4 5 1 9 1 3 55 No. 1 13 7 2 2 1 1 10 2 4	22 14 3 55 11 9 286 Rush Yds 7 117 25 1 1 8 8 45 11 43	- - 1 1 - 3 ing TD - 1 1 - - - - - -	13 7 3 12 11 3 27 27 Lg 7 26 13 1 4 8 8 13 8 30	- - 1 1 1 1 - - 4 F No.	- - 2 3 2 - 1 Receiv Yds - - - (-6)	- - ving	3 2 -	- 2 1 4 Ki No.	- 24 5 72 ck Re Yds 		22 5 27 ns Lg
at Arkansas at LSU Ole Miss Georgia Samford Alabama vs. Minnesota Totals 2018^ Opponent Washington Alabama State LSU Arkansas Southern Miss at Mississippi St. Tennessee at Ole Miss Texas A&M at Georgia Liberty	4 5 1 9 1 3 55 No. 1 13 7 2 2 1 1 10 2 4 6	22 14 3 55 11 9 286 Rush . Yds 7 117 25 1 1 8 8 8 45 11 43 45	- - 1 1 - 3 ing TD - 1 1 - - - - - -	13 7 3 12 11 3 27 27 Lg 7 26 13 1 4 8 8 13 8 30 25	- - 1 1 1 1 - - 4 F No.	- - 2 3 2 - 1 Receiv Yds - - - (-6)	- - ving	3 2 -	- 2 1 4 Ki No.	- 24 5 72 ck Re Yds 		22 5 27 ns Lg



Appeared in 39 career games with 19 career starts ... Made 14 starts and 30 total appearances at North Carolina (2019-21).

2022 SEASON

Season: Appeared in all nine games with five starts ... one of 16 transfer student-athletes to make IU debut in 2022.

Illinois (9/2): Caught two passes for 22 yards ... made a 24-yard reception on IU's final drive of the first half on third-and-9. Idaho (9/10): Made two catches for 13 yards. Western Kentucky (9/17): Recorded four catches for 51 yards ... caught 30-yard pass on final drive of the third quarter. at Cincinnati (9/24): Made one catch for 6 yards. at Nebraska (10/1): Caught six passes for 57 yards ... scored on a 13-yard pass in the second quarter for first career touchdown at Indiana. Michigan (10/8): Caught teamhigh seven passes for 57 yards. Maryland (10/15): Made six catches for 99 yards. at Rutgers (10/22): Made one catch for four yards. Penn State (11/5): Caught three balls for 26 yards.

SIMMONS' CAREER STATS - RECEIVING

	GP/GS	Rec	Yds	YPR	YPG	TD	Long	High	
2019*	11/-	4	72	18	6.5	1	33-MER	33-MER	
2020*	11/8	15	201	13.4	18.3	1	51-Duke	67-Duke	
2021*	8/6	11	243	22.1	30.4	1	63-GT	110-GT	
2022	9/5	32	335	10.5	37.2	1	40-UMD	99-UMD	
IU	9/5	32	335	10.5	37.2	1	40-UMD	99-UMD	
Totals	39/19	62	851	13.7	21.8	4	63-GT	110-GT	

SIMMONS' CAREER GAME-BY-GAME (* - at North Carolina)

2022		Receiv			
Opponent	No.	Yds	TD	Lg	
Illinois	2	22	-	24	
Idaho	2	13	-	8	
Western Ky.	4	51	-	30	
at Cincinnati	1	6	-	6	
at Nebraska	6	57	1	15	
Michigan	7	57	-	13	
Maryland	6	99	-	40	
at Rutgers	1	4	-	4	
Penn State	3	26	-	14	
Totals	32	335	1	40	

Totals	32 333 1 40
2021*	Receiving
Opponent	No. Yds TD Lg
at Virginia Tech	3 46 - 23
Georgia State	3 73 1 41
Virginia	
at Georgia Tech	3 110 - 63
Duke	1 7 - 7
Florida State	1 7 - 7
Miami	
at Notre Dame	
Wake Forest	-DNP-
at Pittsburgh	-DNP-
Wofford	-DNP-
at NC State	-DNP-
South Carolina	-DNP-

Totals	11 243 1 63
2020*	Receiving
Opponent	No. Yds TD Lg
Syracuse	
at Boston College	
Virginia Tech	-DNP-
at Florida State	
NC State	5 38 - 9
at Virginia	3 48 - 22
at Duke	2 67 - 51
Wake Forest	1 4 - 4
Notre Dame	2 11 1 6
Western Carolina	2 33 - 17
Miami	
Texas A &M	
Totals	15 201 1 51

ı	2019*	Re	eceivi	ing		
	Opponent	No.	Yds	TD	Lg	
	South Carolina	-	-	-	-	
	Miami		-DNP	_		
	at Wake Forest	1	8	-	8	
	Appalachian State		-DNP	-		
	Clemson	-	-	-	-	
	at Georgia Tech	1	11	-	11	
	at Virginia Tech	-	-	-	-	
	Duke	1	20	-	20	
	Virginia	-	-	-	-	
	at Pittsburgh	-	-	-	-	
	Mercer	1	33	1	33	
	NC State	-	-	-	-	
	Temple	-	-	-	-	
ı	Totals	4	72	1	33	



2022 SEASON

Season: Appeared in one game ... made collegiate debut against Penn State (11/5) ... one of 31 student-athletes to make collegiate debut in 2022 ... one of 14 true freshmen to debut in 2022.

Penn State (11/5): Made collegiate debut on defense ... recorded first career tackle.

SNEED'S CAREER STATS

	GP/GS	Solo	Ast	Ttl	TFL	Sacks	FF	FR-Yds	Int-Yds	αвн	PBU
2022	1/-	1	-	1	-	-	-	-	-	-	-
Totals	1/-	1	-	1	-	-	-	-	-	-	

SNEED'S CAREER GAME-BY-GAME

2022

Opponent	Solo	Ast Total	TFL	Sacks	FF	FR-Yds	Int-Yds	QBH	PBU
Illinois				-DNP-					
Idaho				-DNP-					
Western Ky.				-DNP-					
at Cincinnati				-DNP-					
at Nebraska				-DNP-					
Michigan				-DNP-					
Maryland				-DNP-					
at Rutgers				-DNP-					
Penn State	1	- 1	-	-	-	-	-	-	-
Totals	1	- 1	-	-	-	-	-	-	-



Season: Appeared in one game ... made collegiate debut against Penn State (11/5) ... one of 31 student-athletes to make collegiate debut in 2022 ... one of 14 true freshmen to debut in 2022.

Penn State (11/5): Made collegiate debut ... completed 3-of-6 passes for 8 yards.

SORSBY'S CAREER STATS - PASSING

	GP/GS	Comp	Att	TD	INT	Yds	YPG	Long	High
2022	1/-	3	6	-	1	8	8.0	9-PSU	8-PSU
Totals	1/-	3	6	-	1	8	8.0	9-PSU	8-PSU

SORSBY'S CAREER STATS - RUSHING

	GP/GS	Car	Yds	YPC	YPG	TD	Long	High
2022	1/-	2	(-8)	(-4.0)	(-8.0)	-	-	-
Totals	1/-	2	(-8)	(-4.0)	(-8.0)			

SORSBY'S GAME-BY-GAME - PASSING

2022

Opponent	Comp	Att	TD	INT	Pct.	Yds	Lg	
Illinois				-DNP-				
Idaho				-DNP-				
Western Ky.				-DNP-				
at Cincinnati				-DNP-				
Michigan				-DNP-				
Maryland				-DNP-				
at Rutgers				-DNP-				
Penn State	3	6	-	1	.500	8	9	
Totals	3	6	-	1	.500	8	9	

SORSBY'S GAME-BY-GAME - RUSHING

2022 Opponent	Rushing No. Yds TD Lg			
Illinois	-DNP-			
Idaho	-DNP-			
Western Ky.	-DNP-			
at Cincinnati	-DNP-			
at Nebraska	-DNP- -DNP-			
Michigan	-DNP-			
Maryland	-DNP-			
at Rutgers	-DNP-			
Penn State	2 (-8)			
Totals	2 (-8)			



CAREER NOTES & RECORDS

The 2019 Indiana Mr. Football and Gatorade Player of the Year joined the program as a walk-on ... named the 5A Player of the Year in 2018 and 2019 ... USA TODAY and MaxPreps All-American ... four-time all-state selection ... holds state records in career rushing yardage (10,867) and career points, and single-season rushing touchdowns and total TDs ... closed his career with 175 total scores.

2022 SEASON

Season: Appeared in seven games.

Idaho (9/10): Made season debut on special teams. **Maryland (10/15):** Recorded first career tackle.

SPEGAL'S CAREER STATS - RUSHING

	GP/GS	Car	Yds	YPC	YPG	TD	Long	High
2021	4/-	19	62	3.3	15.5	-	10-RU	37-PUR
2022	7/-	-	-	-	-	-	-	-
Totals	11/-	19	62	3.3	7.8	-	10-RU	37-PUR

SPEGAL'S CAREER GAME-BY-GAME

2022		Rush	nıng	
Opponent	No.	Yds	TD	Lg
Illinois		-	DNF)_
Idaho	-	-	-	-
Western Ky.	-	-	-	-
at Cincinnati		-	DNF	D_
at Nebraska	-	-	-	-
Michigan	-	-	-	-
Maryland	-	-	-	-
at Rutgers	-	-	-	-
Penn State	-	-	-	-
Totals	-	-	-	-
2021		Rush	nina	
				_
Opponent	No.	Yds	TD	Lg
Opponent at lowa	No.	Yds	<u>td</u> DNF	
	No.			
at Iowa		3	DNF	3
at Iowa Idaho		3 -	DNF -	3
at Iowa Idaho Cincinnati		3 -	DNF - DNF	3
at Iowa Idaho Cincinnati at Western Ky.		3 -	DNF - DNF	3 >- >- >-
at Iowa Idaho Cincinnati at Western Ky. at Penn State		3 -	DNF - DNF DNF	3 >- >- >- >-
at Iowa Idaho Cincinnati at Western Ky. at Penn State Michigan State		3 -	DNF DNF DNF DNF	3 0- 0- 0- 0- 0- 0-
at Iowa Idaho Cincinnati at Western Ky. at Penn State Michigan State Ohio State		3	DNF - DNF DNF DNF DNF	3 D_ D_ D_ D_ D_
at Iowa Idaho Cincinnati at Western Ky. at Penn State Michigan State Ohio State at Maryland		3	DNF - DNF DNF DNF DNF	3 D_ D_ D_ D_ D_
at Iowa Idaho Cincinnati at Western Ky. at Penn State Michigan State Ohio State at Maryland at Michigan	1	3 -	DNF DNF DNF DNF DNF DNF	3 0- 0- 0- 0- 0- 0- 0- 0- 0- 0- 0- 0- 0-



2022 SEASON

Totals

2022

Season: Appeared in all nine games with two starts ... made first career start against Michigan (10/8).

Western Kentucky (9/17): Made first career catch on 5-yard reception. at Cincinnati (9/24): Caught two balls for 28 yards. Michigan (10/8): Made first career start. Maryland (10/15): Made three catches for 10 yards ... caught first career touchdown in the fourth quarter on a 3-yard reception.

STEINFELDT'S CAREER STATS - RECEIVING

19 62 - 10

	GP/GS	Rec	Yds	YPR	YPG	TD	Long	High	
2021	1/-	-	-	-	-	-	-	-	
2022	9/2	6	52	8.7	5.8	1	17-CIN	28-CIN	
Totals	10/2	6	42	8.7	5.2	1	17-CIN	28-CIN	_

Receiving

STEINFELDT'S CAREER GAME-BY-GAME

Opponent	No.	Yds	TD	Lg	
Illinois	-	-	-	-	
Idaho	-	-	-	-	
Western Ky.	1	14	-	14	
at Cincinnati	2	28	-	17	
at Nebraska	-	-	-	-	
Michigan	-	-	-	-	
Maryland	3	10	1	5	
at Rutgers	-	-	-	-	
Penn State	-	-	-	-	
Totals	6	52	1	17	
2021	F	Recei	ving		
Opponent	No.	Yds	TD	Lg	
at lowa			DNP	-	
at Iowa Idaho		-			
		- - -	DNP DNP DNP	- -	
Idaho		- - -	DNP DNP	- -	
ldaho Cincinnati		- - -	DNP DNP DNP	- - -	
ldaho Cincinnati at Western Ky.		- - - -	DNP DNP DNP DNP	- - -	
Idaho Cincinnati at Western Ky. at Penn State		- - - -	DNP DNP DNP DNP DNP	- - - -	
Idaho Cincinnati at Western Ky. at Penn State Michigan State		- - - - -	DNP DNP DNP DNP DNP DNP	- - - - -	
Idaho Cincinnati at Western Ky. at Penn State Michigan State Ohio State		- - - - - -	DNP DNP DNP DNP DNP DNP DNP	- - - - - -	
Idaho Cincinnati at Western Ky. at Penn State Michigan State Ohio State at Maryland		- - - - - -	DNP DNP DNP DNP DNP DNP DNP	- - - - - -	
Idaho Cincinnati at Western Ky. at Penn State Michigan State Ohio State at Maryland at Michigan		-1 -1 -1 -1 -1 -1 -1	DNP DNP DNP DNP DNP DNP DNP	- - - - - -	
Idaho Cincinnati at Western Ky. at Penn State Michigan State Ohio State at Maryland at Michigan Rutgers	-	-1 -1 -1 -1 -1 -1 -1	DNP DNP DNP DNP DNP DNP DNP DNP DNP	- - - - - -	

2022 INDIANA FOOTBALL 80



2022 SEASON

Season: Appeared in eight games with one start

Illinois (9/2): Caught two passes for eight yards. Western Kentucky (9/17): Made three catches for 28 yards. at Nebraska (10/1): Caught two passes for 33 yards ... career long catch of 28 yards in the second quarter. Michigan (10/8): Missed game due to injury. Maryland (10/15): Made two catches for 33 yards. at Rutgers (10/22): Caught three balls for 41 yards. Penn State (11/5): Caught two passes for 12 yards.

SWINTON'S CAREER STATS - RECEIVING

	GP/GS	Rec	Yds	YPR	YPG	TD	Long	High	
2020	8/1	4	52	13.0	6.5	-	17-RU	23-RU	
2021	11/1	15	115	7.7	10.5	1	15-(2x)	33-IDA	
2022	8/1	12	122	10.2	15.3	-	35-RUT	41-RUT	
Totals	27/3	31	289	9.3	10.7	1	35-RUT	41-RUT	

SWINTON'S CAREER GAME-BY-GAME

2022	Receiving
Opponent	No. Yds TD Lg
Illinois	2 8 - 4
Idaho	
Western Ky.	3 28 - 11
at Cincinnati	
at Nebraska	2 33 - 28
Michigan	-DNP-
Maryland	
at Rutgers	3 41 - 35
Penn State	2 12 - 9
Totals	12 122 - 35
2021	Receiving
Opponent	No. Yds TD Lg
at lowa	-DNP-
Idaho	3 33 1 15
Cincinnati	
at Western Ky.	1 14 - 14
at Penn State	1 14 - 14
Michigan State	4 10 - 6
Ohio State	1 3 - 3
at Maryland	
at Michigan	
Rutgers	2 26 - 15
Minnesota	1 7 - 7
at Purdue	2 8 - 4
Totals	13 107 1 15
2020	Receiving
Opponent	No. Yds TD Lg
Penn State	2 23 - 13
at Rutgers	1 17 - 17
Michigan	
at Michigan St.	1 12 - 12
at Ohio State	
Maryland	



2022 SEASON

at Wisconsin vs. Ole Miss **Totals**

Season: Appeared in one game \dots made collegiate debut against Idaho (9/10) \dots one of 31 student-athletes to make collegiate debut in 2022.

Idaho (9/10): Appeared on offense in the fourth quarter.



CAREER NOTES & RECORDS

Appeared in 29 career games with 15 starts ... made 20 appearances and 15 starts in three seasons at Cal ... earned degree in American studies with a minor in dutch studies from Cal ... made IU debut in 2022 season opener.

2022 SEASON

Season: Appeared in all nine games ... one of 16 transfer student-athletes to make IU debut in 2022.

Illinois (9/2): Recorded four tackles ... combined on a tackle for loss with Aaron Casey on fourth-and-goal during crucial goal-line stand in the fourth quarter ... teamed with Dasan McCullough on a fourth-quarter tackle for loss. Idaho (9/10): Made four tackles. Western Kentucky (9/17): Had one tackle ... added one pass breakup. at Nebraska (10/1): Made three stops. Michigan (10/8): Made one tackle. Maryland (10/15): Recorded two tackles. at Rutgers (10/22): Made two tackles. Penn State (11/5): Recorded a pair of stops.

TEVIS' CAREER STATS (* - at Cal)

	GP/GS	Solo	Ast	Ttl	TFL	Sacks	FF	FR-Yds	Int-Yds	QBH	PBU
2018*	-	-	-	-	-	-	-	-	-	-	-
2019*	4/-	2	3	5	-	-	-	-	-	-	-
2020*	4/3	8	10	18	3.0-11	2.0-10	-	-	-	-	-
2021*	12/12	19	18	37	5.5-14	1.0-2	-	-	-	-	3
2022	9/-	5	14	19	2.0-4	-	-	-	-	-	1_
IU	9/-	5	14	19	2.0-4	-	-	-	-	-	1
Totals	29/15	34	45	79	10.5-29	3.0-12	-	-	-	-	4

TEVIS' CAREER GAME-BY-GAME (* - at Cal)

2022										
Opponent	Solo	Ast	Total	TFL	Sacks	FF I	FR-Yds	Int-Yds	QBH	PBU
Illinois	-	4	4	2.0-4	-	-	-	-	-	-
Idaho	-	4	4	-	-	-	-	-	-	-
Western Ky.	1	-	1	-	-	-	-	-	-	1
at Cincinnati	-	-	-	-	-	-	-	-	-	-
at Nebraska	1	2	3	-	-	-	-	-	-	-
Michigan	-	1	1	-	-	-	-	-	-	-
Maryland	1	1	2	-	-	-	-	-	-	-
at Rutgers	2	-	2	-	-	-	-	-	-	-
Penn State	-	2	2	-	-	-	-	-	-	-
Totals	5	14	19	2.0-4	-	-	-	-	-	1

2021*										
Opponent	Solo	Ast	Total	TFL	Sacks	FF	FR-Yds	Int-Yds	QBH	PBU
Nevada	3	3	6	2.5-7	-	-	-	-	-	-
at TCU	4	2	6	-	-	-	-	-	-	-
Sacramento Sta	ate0	2	2	-	-	-	-	-	-	1
at Washington	-	3	3	-	-	-	-	-	-	1
Washington S	t. 2	3	5	1.0-3	-	-	-	-	-	1
at Oregon	-	1	1	-	-	-	-	-	-	-
Colorado	3	-	3	2.0-4	1.0-2	-	-	-	-	-
Oregon State	1	-	1	-	-	-	-	-	-	-
at Arizona	4	2	6	-	-	-	-	-	-	-
at Stanford	1	-	1	-	-	-	-	-	-	-
at UCLA	1	1	2	-	-	-	-	-	-	-
USC	-	1	1	-	-	-	-	-	-	-
Totals	19	18	37	5.5-14	1.0-2	-	-	-	-	3
0000*										

2020*										
Opponent	Solo	Ast	Total	TFL	Sacks	FF	FR-Yds	Int-Yds	QBH	PBU
at UCLA	4	6	10	-	-	-	-	-	-	-
at Oregon St	ate 1	1	2	1.0-1	-	-	-	-	-	-
Stanford	2	2	4	2.0-10	2.0-10	-	-	-	-	-
Oregon	1	1	2	-	-	-	-	-	-	-
Totals	8	10	18	3.0-11	2.0-10	-	-	-	-	-

2019*										
Opponent	Solo	Ast	Total	TFL	Sacks	FF	FR-Yds	Int-Yds	QBH	PBU
UC Davis					-DNP-					
at Washington					-DNP-					
North Texas					-DNP-					
at Ole Miss					-DNP-					
Arizona State					-DNP-					
at Oregon					-DNP-					
Oregon State					-DNP-					
at Utah	1	2	3	-	-	-	-	-	-	-
Washington St	t.				-DNP-					
USC	1	1	2	-	-	-	-	-	-	-
at Stanford	-	-	-	-	-	-	-	-	-	-
at UCLA					-DNP-					
vs. Illinois	-	-	-	-	-	-	-	-	-	-
Totals	2	3	5	-	-	-	-	-	-	-



Season: Appeared in one game ... made collegiate debut against Penn State (11/5) ... one of 31 student-athletes to make collegiate debut in 2022 ... one of 14 true freshmen to debut in 2022.

Penn State (11/5): Made collegiate debut on defense ... recorded first two career tackles ... combined with Jordan Grier on tackle for loss in the fourth quarter.

TURNER'S CAREER STATS

	GP/GS	Solo	Ast	Ttl	TFL	Sacks	FF	FR-Yds	Int-Yds	QBH	PBU
2022	1/-	1	1	2	0.5-0	-	-	-	-	-	-
Totals	1/-	1	1	2	0.5-0		-	-	-	-	-

TURNER'S CAREER GAME-BY-GAME

Opponent	Solo	Ast	l otal	IFL	Sacks	FF	FK-Yds	Int-Yds	GRH	PBU		
Illinois					-DNP-							
Idaho					-DNP-							
Western Ky.				-DNP-								
at Cincinnati					-DNP-							
at Nebraska				-DNP-								
Michigan					-DNP-							
Maryland					-DNP-							
at Rutgers					-DNP-							
Penn State	1	1	2	0.5-0	-	-	-	-	-	-		
Totals	1	1	2	0.5-0	-	-	-	-	-	-		



2022 SEASON

Season: Appeared in four games ... made collegiate debut against Idaho (9/10) ... one of 31 student-athletes to make collegiate debut in 2022.

Idaho (9/10): Made collegiate debut on special teams



CAREER NOTES & RECORDS

Started the final two games of 2020 at quarterback ... transfer from Utah prior to the 2019 season ... ranked the No. 4 pro-style quarterback nationally by Rivals and the No. 13 player in California by 247Sports ... earned a place in the 2017 Elite 11 Finals as The Opening ... earned his degree in supply chain management from Indiana in May 2020 ... 2022 Team Captain.

2022 SEASON

Season: Started one game ... made season debut against Penn State (11/5)

Penn State (11/5): Completed 9-of-12 passes for 82 yards ... threw an 11-yard strike to AJ Barner for a touchdown ... rushed 10 times for 8 yards ... three runs accounted for first downs ... left the game in the second quarter due to injury.

TUTTLE'S CAREER STATS - PASSING

	GP/GS	Comp	Att	TD	INT	Yds	YPG	Long	High	
2019	5/-	6	11	-	-	34	6.8	11-EIU	18-EIU	
2020	3/2	44	72	2	1	362	120.7	35-WIS	201-OM	
2021	6/2	45	87	2	5	423	70.5	76-IDA	188-MSU	
2022	1/1	9	12	1	-	82	82.0	35-PSU	82-PSU	
Totals	15/5	104	182	5	6	901	60.1	76-IDA	201-OM	

TUTTLE'S CAREER STATS - RUSHING

	GP/GS	Car	Yds	YPC	YPG	TD	Long	High
2019	5/-	9	20	2.2	4.0	-	9-UCONN	9-UCONN
2020	3/2	15	37	2.5	12.3	-	11-WIS	45-OM
2021	6/2	16	17	1.1	2.8	-	12-RU	8-PSU
2022	1/1	10	8	0.8	8.0	-	15-PSU	8-PSU
Totals	15/5	50	82	1.6	5.5	-	12-RU	45-OM

TUTTLE'S GAME-BY-GAME - PASSING

2022	
------	--

2022								
Opponent	Comp	Att	TD	INT	Pct.	Yds	Lg	
Illinois				-DNP-				
Idaho				-DNP-				
Western Ky.				-DNP-				
at Cincinnati				-DNP-				
Michigan				-DNP-				
Maryland				-DNP-				
at Rutgers				-DNP-				
Penn State	9	12	1	-	.750	82	35	
Totals	9	12	1	-	.750	82	35	
2021								
Opponent	Comp	Att	TD	INT	Pct.	Yds	l a	
at lowa	0	2	- 10	11/11	FUL.	rus	Lg	
				-	-	- 01	-	
Idaho	2	4	1	-	.500	91	76	
Cincinnati				-DNP-				
at Western Ky.				-DNP-				
at Penn State	6	12	-	1	.500	77	27	
Michigan State		52	-	2	.538	188	22	
Ohio State	4	7	1	-	.571	41	15	
at Maryland				NP (Injur				
at Michigan			-D	NP (Injur	y)-			
Rutgers	5	10	-	2	.500	26	15	
Minnesota			-D	NP (Injur	y)-			
at Purdue			-D	NP (Injur	y)-			
Totals	45	87	2	5	.559	423	76	
2020								
	Comp	Att	TD	INT	Pct.	Yds	La	
Opponent	Comp	Att	TD	INT -DNP-	Pct.	Yds	Lg	
Opponent Penn State	Comp	Att	TD	-DNP-	Pct.	Yds	Lg	
Opponent Penn State at Rutgers	Comp	Att	TD	-DNP- -DNP-	Pct.	Yds	Lg	
Opponent Penn State at Rutgers Michigan		Att	TD	-DNP- -DNP- -DNP-	Pct.	Yds	Lg	
Opponent Penn State at Rutgers Michigan at Michigan St.		Att	TD	-DNP- -DNP- -DNP- -DNP-	Pct.	Yds	Lg	
Opponent Penn State at Rutgers Michigan at Michigan St. at Ohio State				-DNP- -DNP- -DNP- -DNP- -DNP-				
Opponent Penn State at Rutgers Michigan at Michigan St. at Ohio State Maryland	5	5	-	-DNP- -DNP- -DNP- -DNP- -DNP-	1.000	31	22	
Opponent Penn State at Rutgers Michigan at Michigan St. at Ohio State Maryland at Wisconsin	5 13	5 22	- 2	-DNP- -DNP- -DNP- -DNP- -DNP- -	1.000 .591	31 130	22 35	
Opponent Penn State at Rutgers Michigan at Michigan St. at Ohio State Maryland at Wisconsin vs. Ole Miss	5 13 26	5 22 45	- 2 -	-DNP- -DNP- -DNP- -DNP- -DNP- -	1.000 .591 .578	31 130 201	22 35 20	
Opponent Penn State at Rutgers Michigan at Michigan St. at Ohio State Maryland at Wisconsin vs. Ole Miss Totals	5 13	5 22	- 2	-DNP- -DNP- -DNP- -DNP- -DNP- -	1.000 .591	31 130	22 35	
Opponent Penn State at Rutgers Michigan at Michigan St. at Ohio State Maryland at Wisconsin vs. Ole Miss Totals 2019	5 13 26 44	5 22 45 72	2 -	-DNP- -DNP- -DNP- -DNP- -DNP- - 1	1.000 .591 .578	31 130 201 362	22 35 20 35	
Opponent Penn State at Rutgers Michigan at Michigan St. at Ohio State Maryland at Wisconsin vs. Ole Miss Totals 2019 Opponent	5 13 26	5 22 45	- 2 -	-DNP- -DNP- -DNP- -DNP- -DNP- 1	1.000 .591 .578	31 130 201	22 35 20	
Opponent Penn State at Rutgers Michigan at Michigan St. at Ohio State Maryland at Wisconsin vs. Ole Miss Totals 2019 Opponent vs. Ball State	5 13 26 44 Comp	5 22 45 72	2 -	-DNP- -DNP- -DNP- -DNP- -DNP- - 1	1.000 .591 .578 .602	31 130 201 362 Yds	22 35 20 35 Lg	
Opponent Penn State at Rutgers Michigan at Michigan St. at Ohio State Maryland at Wisconsin vs. Ole Miss Totals 2019 Opponent vs. Ball State Eastern Illinois	5 13 26 44 Comp	5 22 45 72 Att	2 -	-DNP- -DNP- -DNP- -DNP- -DNP- 1	1.000 .591 .578 . 602 Pct .	31 130 201 362 Yds	22 35 20 35 Lg	
Opponent Penn State at Rutgers Michigan at Michigan St. at Ohio State Maryland at Wisconsin vs. Ole Miss Totals 2019 Opponent vs. Ball State Eastern Illinois Ohio State	5 13 26 44 Comp	5 22 45 72 Att	2 - 2 TD	-DNP- -DNP- -DNP- -DNP- -DNP- - 1 1 INT -DNP- -	1.000 .591 .578 . 602 Pct. .429	31 130 201 362 Yds	22 35 20 35 Lg	
Opponent Penn State at Rutgers Michigan at Michigan St. at Ohio State Maryland at Wisconsin vs. Ole Miss Totals 2019 Opponent vs. Ball State Eastern Illinois	5 13 26 44 Comp	5 22 45 72 Att	- 2 - 2 TD	-DNP- -DNP- -DNP- -DNP- -DNP- - 1 1 INT -DNP-	1.000 .591 .578 . 602 Pct .	31 130 201 362 Yds	22 35 20 35 Lg	
Opponent Penn State at Rutgers Michigan at Michigan St. at Ohio State Maryland at Wisconsin vs. Ole Miss Totals 2019 Opponent vs. Ball State Eastern Illinois Ohio State	5 13 26 44 Comp	5 22 45 72 Att	- 2 - 2 TD	-DNP- -DNP- -DNP- -DNP- -DNP- - 1 1 INT -DNP- -	1.000 .591 .578 . 602 Pct. .429	31 130 201 362 Yds	22 35 20 35 Lg	
Opponent Penn State at Rutgers Michigan at Michigan St. at Ohio State Maryland at Wisconsin vs. Ole Miss Totals 2019 Opponent vs. Ball State Eastern Illinois Ohio State Connecticut	5 13 26 44 Comp	5 22 45 72 Att	- 2 - 2 TD	-DNP- -DNP- -DNP- -DNP- - 1 1 INT -DNP- -	1.000 .591 .578 . 602 Pct. .429	31 130 201 362 Yds	22 35 20 35 Lg	
Opponent Penn State at Rutgers Michigan at Michigan St. at Ohio State Maryland at Wisconsin vs. Ole Miss Totals 2019 Opponent vs. Ball State Eastern Illinois Ohio State Connecticut at Michigan St.	5 13 26 44 Comp	5 22 45 72 Att	- 2 - 2 TD	-DNP- -DNP- -DNP- -DNP- - 1 1 INT -DNP- - - - -	1.000 .591 .578 . 602 Pct. .429	31 130 201 362 Yds	22 35 20 35 Lg	
Opponent Penn State at Rutgers Michigan at Michigan St. at Ohio State Maryland at Wisconsin vs. Ole Miss Totals 2019 Opponent vs. Ball State Eastern Illinois Ohio State Connecticut at Michigan St. Rutgers	5 13 26 44 Comp	5 22 45 72 Att	- 2 - 2 TD	-DNP- -DNP- -DNP- -DNP- - 1 1 	1.000 .591 .578 . 602 Pct. .429	31 130 201 362 Yds	22 35 20 35 Lg	
Opponent Penn State at Rutgers Michigan at Michigan St. at Ohio State Maryland at Wisconsin vs. Ole Miss Totals 2019 Opponent vs. Ball State Eastern Illinois Ohio State Connecticut at Michigan St. Rutgers at Maryland	5 13 26 44 Comp	5 22 45 72 Att	- 2 - 2 TD	-DNP- -DNP- -DNP- -DNP- - - 1 1 1 INT -DNP- - - - - - - - - - - - - - - - - - -	1.000 .591 .578 . 602 Pct. .429	31 130 201 362 Yds	22 35 20 35 Lg	
Opponent Penn State at Rutgers Michigan at Michigan St. at Ohio State Maryland at Wisconsin vs. Ole Miss Totals 2019 Opponent vs. Ball State Eastern Illinois Ohio State Connecticut at Michigan St. Rutgers at Maryland at Nebraska	5 13 26 44 Comp	5 22 45 72 Att	- 2 - 2 TD	-DNP- -DNP- -DNP- -DNP- - - 1 1 INT -DNP- - - - - - - - - - - - - - - - - - -	1.000 .591 .578 . 602 Pct. .429	31 130 201 362 Yds	22 35 20 35 Lg	
Opponent Penn State at Rutgers Michigan at Michigan St. at Ohio State Maryland at Wisconsin vs. Ole Miss Totals 2019 Opponent vs. Ball State Eastern Illinois Ohio State Connecticut at Michigan St. Rutgers at Maryland at Nebraska Northwestern at Penn State	5 13 26 44 Comp	5 22 45 72 Att	- 2 - 2 TD	-DNP- -DNP- -DNP- -DNP- -DNP- - - 1 1 INT -DNP- - - - -DNP- - - -DNP- - - - - - - - - - - - - - - - - - -	1.000 .591 .578 . 602 Pct. .429	31 130 201 362 Yds	22 35 20 35 Lg	
Opponent Penn State at Rutgers Michigan at Michigan St. at Ohio State Maryland at Wisconsin vs. Ole Miss Totals 2019 Opponent vs. Ball State Eastern Illinois Ohio State Connecticut at Michigan St. Rutgers at Maryland at Nebraska Northwestern at Penn State Michigan	5 13 26 44 Comp	5 22 45 72 Att 7 2 1	- 2 - 2 TD	-DNP- -DNP- -DNP- -DNP- - - 1 1 1 INT -DNP- - - - -	1.000 .591 .578 . 602 Pct. .429 .500 1.000	31 130 201 362 Yds 18 4 5	22 35 20 35 Lg 11 4 5	
Opponent Penn State at Rutgers Michigan at Michigan St. at Ohio State Maryland at Wisconsin vs. Ole Miss Totals 2019 Opponent vs. Ball State Eastern Illinois Ohio State Connecticut at Michigan St. Rutgers at Maryland at Nebraska Northwestern at Penn State Michigan at Purdue	5 13 26 44 Comp	5 22 45 72 Att 7 2 1	- 2 - 2 TD	-DNPDNPDNPDNPDNPDNPDNPDNPDNPDNPDNPDNPDNPDNPDNPDNPDNP-	1.000 .591 .578 . 602 Pct. .429 .500 1.000	31 130 201 362 Yds 18 4 5	22 35 20 35 Lg 11 4 5	
Opponent Penn State at Rutgers Michigan at Michigan St. at Ohio State Maryland at Wisconsin vs. Ole Miss Totals 2019 Opponent vs. Ball State Eastern Illinois Ohio State Connecticut at Michigan St. Rutgers at Maryland at Nebraska Northwestern at Penn State Michigan	5 13 26 44 Comp	5 22 45 72 Att 7 2 1	- 2 - 2 TD	-DNP- -DNP- -DNP- -DNP- - - 1 1 1 INT -DNP- - - - -	1.000 .591 .578 . 602 Pct. .429 .500 1.000	31 130 201 362 Yds 18 4 5	22 35 20 35 Lg 11 4 5	

TUTTLE'S GAME-BY-GAME - RUSHING

2022	- 1	Rush	ning	
Opponent	No.	Yds	TD	Lg
Illinois		-	DNP	-
Idaho		-	DNP	-
Western Ky.		-	DNP	-
at Cincinnati		-	DNP	-
at Nebraska		-	DNP	-
Michigan		-	DNP	-
Maryland		-	DNP	-
at Rutgers		-	DNP	-
Penn State	10	8	-	15
T	40	_		4-

lotais	10	8	-	15
2021		Rush	_	
Opponent	No.	Yds	TD	Lg
at Iowa	-	-	-	-
Idaho	-	-	-	-
Cincinnati		-1	DNF	-
at Western Ky.		-1	DNF	-
at Penn State	4	8	-	10
Michigan State	5	3	-	11
Ohio State	4	(-7)	-	5
at Maryland	-D	NP (I	njur	/)-
at Michigan	-D	NP (I	njur	/)-
Rutgers	3	13	-	12
Minnesota	-D	NP (I	njur	√)-

16 17 -

2020		Rush	ing	
Opponent	No.	Yds		Lg
Penn State			DNP	
at Rutgers		-	DNP	-
Michigan		-	DNP	-
at Michigan St.		-	DNP	_
at Ohio State		_	DNP	-
Maryland	-	-	-	-
at Wisconsin	6	11	-	3
vs. Ole Miss	9	26	-	9
Totals	15	37	-	9
2019		Duch		
	NI-	Rush		1
Opponent	IVO.	Yds		
vs. Ball State	_		DNP	
Eastern Illinois	2	7	-	4
Ohio State	2	(-5)	-	3
Connecticut	2	9	-	5
at Michigan St.			DNP	
Rutgers			DNP	
at Maryland			DNP	
at Nebraska			DNP	
Northwestern	1	6		6
at Penn State			DNP	
Michigan	2	3	-	2
at Purdue			DNP	
vs. Tennessee		-	DNP	-
Totals	9	20	-	6




Season: Appeared in four games.

Illinois (9/2): Saw time on special teams. Idaho (9/10): Made an appearence on offense and special teams.

WALKER'S CAREER STATS - RECEIVING

	GP/GS	Rec	Yds	YPR	YPG	TD	Long	High
2020					-DNP-			
2021	2/-	-	-	-	-	-	-	-
2022	4/-	-	-	-	-	-	-	-
Totals	6/-	-	-	-	-	-	-	-



2022 SEASON

Season: Appeared in all nine games ... seen time on defense and special teams.

Western Kentucky (9/17): Made first career tackle. at Cincinnati (9/24): Recorded one tackle. Maryland (10/15): Made one tackle. Penn State (11/5): Recorded a pair of tackles.

WATLEY-NEELY'S CAREER STATS

	GP/GS	Solo	Ast	Ttl	TFL	Sacks	FF	FR-Yds	Int-Yds	QBH	PBU
2020	2/-	-	-	-	-	-	-	-	-	-	-
2021						-DNP-					
2022	9/-	4	1	5	-	-	-	-	-	-	-
Totals	11/-	4	1	5	-	-	-	-	-	-	-

WATLEY-NEELY'S CAREER GAME-BY-GAME

2022

Opponent	Solo	Ast	Total	TFL	Sacks	FF	FR-Yds	Int-Yds	QBH	PBU
Illinois	-	-	-	-	-	-	-	-	-	-
Idaho	-	-	-	-	-	-	-	-	-	-
Western Ky.	1	-	1	-	-	-	-	-	-	-
at Cincinnati	1	-	1	-	-	-	-	-	-	-
at Nebraska	-	-	-	-	-	-	-	-	-	-
Michigan	-	-	-	-	-	-	-	-	-	-
Maryland	1	-	1	-	-	-	-	-	-	-
at Rutgers	-	-	-	-	-	-	-	-	-	-
Penn State	1	1	2	-	-	-	-	-	-	-
Totals	4	1	5	-	-	-	-	-	-	-

2020

2020										
Opponent	Solo	Ast	Total	TFL	Sacks	FF	FR-Yds	Int-Yds	QBH	PBU
Penn State					-DNP-					
at Rutgers					-DNP-					
Michigan					-DNP-					
at Michigan St		-	-	-	-	-	-	-	-	-
at Ohio State					-DNP-					
Maryland	-	-	-	-	-	-	-	-	-	-
at Wisconsin					-DNP-					
vs. Ole Miss					-DNP-					
Totals	-	-	-	-	-	-	-	-	-	-



CAREER NOTES & RECORDS

Appeared in 24 career games with eight starts ... five appearances came during the 2020 season ... made collegiate debut at Michigan State (11/14/20) ... redshirted his initial season on campus ... Academic All-Big Ten.

2022 Season

Season: Started seven games at right guard.

Illinois (9/2): Protected Connor Bazelak to the tune of 330 yards passing. Idaho (9/10): Helped the offense pile up 436 yards of total offense, including 239 yards rushing ... part of an offensive line that did not allow a sack ... PFF charted one total pressure allowed, which tied for the fewest among Power 5 programs in Week 2 ... Paved the way for three different rushers to score touchdowns (Josh Henderson, Donaven McCulley, Shaun Shivers) ... protected Connor Bazelak in his eighth career multi-touchdown pass game. Western Kentucky (9/17): Rotated snaps at right guard with Kahlil Benson ... also played on special teams ... protected quarterback Connor Bazelak as he threw for 364 yards and two touchdowns ... helped the offense gain 484 yards of total offense. Maryland (10/15): Protected Connor Bazelak in his three passing touchdown performance.



2022 SFASON

Season: Appeared in one game ... made collegiate debut against Penn State (11/5) ... one of 31 student-athletes to make collegiate debut in 2022.

Penn State (11/5): Made collegiate debut ... completed 4-of-11 passes for 41 yards ... rushed four times for 24 yards.

D. WILLIAMS II'S CAREER STATS - PASSING

	GP/GS	Comp	Att	TD	INT	Yds	YPG	Long	High	
2021				-D1	NP (Inju	ry)-				
2022	1/-	4	11	-	2	41	41.0	13-PSU	41-PSU	
Totals	1/-	4	11	-	2	41	41.0	13-PSU	41-PSU	

D. WILLIAMS II'S CAREER STATS - RUSHING

	GP/GS	Car	Yds	YPC	YPG	TD	Long	High
2021				-D	NP (Inju	ry)-		
2022	1/-	4	24	6.0	24.0	-	11-PSU	24-PSU
Totals	1/-	4	24	6.0	24.0	-	11-PSU	24-PSU

D. WILLIAMS II'S GAME-BY-GAME - PASSING

)22

Opponent	Comp	Att	TD	INT	Pct.	Yds	Lg	
Illinois				-DNP-				
Idaho				-DNP-				
Western Ky.				-DNP-				
at Cincinnati				-DNP-				
Michigan				-DNP-				
Maryland				-DNP-				
at Rutgers				-DNP-				
Penn State	4	11	-	2	.364	41	13	
Totale	4	11		2	364	41	13	

D. WILLIAMS II'S GAME-BY-GAME - RUSHING

2022	Rushing		
Opponent	No. Yds TD Lg		
Illinois	-DNP-		
Idaho	-DNP-		
Western Ky.	-DNP-		
at Cincinnati	-DNP-		
at Nebraska	-DNP-		
Michigan	-DNP-		
Maryland	-DNP-		
at Rutgers	-DNP-		
Penn State	4 24 - 11		
Totals	4 24	- 11	



CAREER NOTES & RECORDS

Appeared in 51 of 54 career games since arriving on campus ... ranks No. 3 on the team with 51 career appearances ... team's active leader in interceptions (6) ... tied for the team lead, and ranked No. 3 in the Big Ten, and No. 8 nationally in interceptions in 2020 ... opened 2020 with an interception in three straight games ... second-team All-Big Ten in 2020 ... wears No. 23 in remembrance of a pee-wee football teammate with who passed away from leukemia.

2022 Season

Season: Started seven games ... missed two games with injury (Michigan, Maryland).

Illinois (9/2): Tallied six tackles ... Combined with Bradley Jennings Jr. on a fourthquarter tackle for loss ... recovered a fumble on the game's final play to seal the win. Idaho (9/10): Recorded a team-high eight tackles ... had one pass breakup. Western Kentucky (9/17): Recorded five tackles ... made one tackle for loss ... blocked a field goal in overtime that led to game-winning field goal for IU. at Cincinnati (9/24): Made three tackles ... recorded two pass breakups. at Nebraska (10/1): Logged one stop ... lone tackle went for 1-yard loss in the third quarter. at Rutgers (10/22): Made three stops. Penn State (11/5): Recorded three tackles.

Ja. WILLIAMS' CAREER STATS

	GP/GS	Solo	Ast	Ttl	TFL	Sacks	FF	FR-Yds	Int-Yds	QBH	PBU
2018	12/-	19	3	22	1.0-3	1.0-3	-	-	1-2	-	2
2019	13/7	15	4	19	-	-	-	-	1-29	-	3
2020	8/5	26	4	30	2.0-7	1.0-3	-	-	4-93	2	1
2021	11/9	28	13	41	1.0-3	-	-	-	-	-	11
2022	7/7	22	7	29	2.5-8	-	-	1-0	-	-	4
Totals	51/28	110	31	141	6.5-21	2.0-6	-	1-0	6-124	2	21

NOTES: Owns one career blocked field goal (Western Kentucky, 2022).

Ja. WILLIAMS' CAREER GAME-BY-GAME

20	22
----	----

Opponent	Solo	Ast	Total	TFL	Sacks	FF	FR-Yds	Int-Yds	QBH	PBU
Illinois	4	2	6	0.5-2	-	-	1-0	-	-	-
Idaho	6	2	8	-	-	-	-	-	-	1
Western Ky.	3	2	5	1.0-5	-	-	-	-	-	1
at Cincinnati	2	1	2	-	-	-	-	-	-	2
at Nebraska	1	-	1	1.0-1	-	-	-	-	-	-
Michigan				-D	NP (Injui	'y)-				
Maryland				-D	NP (Injui	~y)-				
at Rutgers	3	-	3	-	-	-	-	-	-	-
Penn State	3	-	3	-	-	-	-	-	-	-
Totals	22	7	29	2.5-8	-	-	1-0	-	-	4

2021

2021										
Opponent	Solo	Ast	Total	TFL	Sacks	FF	FR-Yds	Int-Yds	QBH	PBU
at Iowa	1	2	3	-	-	-	-	-	-	1
Idaho					-DNP-					
Cincinnati	1	1	2	-	-	-	-	-	-	-
at Western Ky	. 2	3	5	-	-	-	-	-	-	1
at Penn State	4	2	6	-	-	-	-	-	-	1
Michigan State	e 2	-	2	-	-	-	-	-	-	-
Ohio State	5	2	7	-	-	-	-	-	-	2
at Maryland	6	-	6	-	-	-	-	-	-	1
at Michigan	2	1	3	-	-	-	-	-	-	3
Rutgers	2	1	3	-	-	-	-	-	-	1
Minnesota	1	-	1	1.0-3	-	-	-	-	-	1
at Purdue	2	1	3	-	-	-	-	-	-	-
Totals	26	12	38	1.0-3	-	-	-	-	-	11

2020

Opponent	Solo	Ast	Total	TFL	Sacks	FF	FR-Yds	Int-Yds	QBH	PBU
Penn State	3	1	4	-	-	-	-	1-14	1	1
at Rutgers	3	-	3	1.0-4	-	-	-	1-0	1	-
Michigan	1	-	1	-	-	-	-	1-36	-	-
at Michigan St	t. 2	1	3	-	-	-	-	-	-	-
at Ohio State	6	1	7	1.0-3	1.0-3	-	-	-	-	-
Maryland	1	-	1	-	-	-	-	1-43	-	-
at Wisconsin	4	-	4	-	-	-	-	-	-	-
vs. Ole Miss	6	1	7	-	-	-	-	-	-	-
Totals	26	4	30	2.0-7	1.0-3	-	-	4-93	2	1

2019

Opponent	Solo	Ast	Total	TFL	Sacks	FF	FR-Yds	Int-Yds	QBH	PBU
vs. Ball State	1	1	2	-	-	-	-	1-29	-	-
Eastern Illinois	· -	-	-	-	-	-	-	-	-	1
Ohio State	4	-	4	-	-	-	-	-	-	1
Connecticut	-	-	-	-	-	-	-	-	-	-
at Michigan St	t. 2	1	3	-	-	-	-	-	-	-
Rutgers	-	-	-	-	-	-	-	-	-	-
at Maryland	-	1	1	-	-	-	-	-	-	1
at Nebraska	-	1	1	-	-	-	-	-	-	-
Northwestern	-	-	-	-	-	-	-	-	-	-
at Penn State	1	-	1	-	-	-	-	-	-	-
Michigan	4	-	4	-	-	-	-	-	-	-
at Purdue	-	-	-	-	-	-	-	-	-	-
vs. Tennessee	3	-	3	-	-	-	-	-	-	-
Totals	15	4	19	-	-	-	-	1-29	-	3

2018

2018										
Opponent	Solo	Ast	Total	TFL	Sacks	FF	FR-Yds	Int-Yds	QBH	PBU
at FIU	2	1	3	-	-	-	-	-	-	-
Virginia	-	-	-	-	-	-	-	-	-	-
Ball State	4	-	4	-	-	-	-	-	-	1
Michigan Stat	e 1	-	1	-	-	-	-	-	-	-
at Rutgers	4	1	5	1.0-3	1.0-3	-	-	-	-	-
at Ohio State	1	-	1	-	-	-	-	-	-	-
lowa	-	-	-	-	-	-	-	-	-	-
Penn State	1	-	1	-	-	-	-	-	-	-
at Minnesota	-	1	1	-	-	-	-	-	-	-
Maryland	3	-	3	-	-	-	-	1-2	-	1
at Michigan	2	-	2	-	-	-	-	-	-	-
Purdue	1	-	1	-	-	-	-	-	-	-
Totals	19	3	22	1.0-3	1.0-3	-	-	1-2	-	2



Appeared in all 42 career games since arriving on campus \dots served as the primary long snapper in every game of his career \dots has two career tackles, both coming during the 2021 season.

2022 SEASON

Season: Started all nine games at long snapper.



2022 SEASON

Season: Appeared in one game \dots made collegiate debut against Penn State (11/5) \dots one of 31 student-athletes to make collegiate debut in 2022.

Penn State (11/5): Made collegiate debut on special teams.

ZACCHEO'S CAREER STATS

	GP/GS	Solo	Ast	Ttl	TFL	Sacks	FF	FR-Yds	Int-Yds	αвн	PBU
2021						-DNP-					
2022	1/-	-	-	-	-	-	-	-	-	-	-
Totals	1/-	-	-	-	-	-	-	-	-	-	-