## **GAME CENTER**

GAME SEVEN // SATURDAY, OCTOBER 15, 2022 // ESPN2 // 3:30 P.M. ET MEMORIAL STADIUM (52,656) // BLOOMINGTON, INDIANA



**TELEVISION: ESPN2** Anish Shroff (pbp), Brock Osweiler (analyst), Taylor McGregor (sideline)

FOOTBALL

**RADIO: Indiana Hoosier Sports Network** Don Fischer (pbp), Rhett Lewis (analyst), Joe Smith, John Herrick

SIRIUS/ONLINE: XM (134 OR 195) // SXM APP (957)

## **2022 SCHEDULE**



ILLINOIS // W, 23-20 // 44,357 Memorial Stadium // Bloomington, Indiana // FS1

IDAHO // W, 35-22 // 46,785 Memorial Stadium // Bloomington, Indiana // BTN

at CINCINNATI // L, 24-45 // 38,464

Nippert Stadium // Cincinnati, Ohio // ESPN2

WESTERN KENTUCKY // W, 33-30 (OT) // 48,952 Memorial Stadium // Bloomington, Indiana // BTN

at NEBRASKA // L, 21-35 // 86,804 Memorial Stadium // Lincoln, Nebraska // BTN

MICHIGAN // L, 10-31 // 50,805 Memorial Stadium // Bloomington, Indiana // FOX

MARYLAND // 3:30 p.m. ET // ESPN2 Memorial Stadium // Bloomington, Indiana

at RUTGERS // Noon ET // BTN SHI Stadium // Piscataway, New Jersey

PENN STATE Memorial Stadium // Bloomington, Indiana

at OHIO STATE Ohio Stadium // Columbus, Ohio

> at MICHIGAN STATE Spartan Stadium // East Lansing, Michigan

PURDUE Memorial Stadium // Bloomington, Indiana

## **BY THE NUMBERS**



CAM JONES is just the third IU football student-athlete to be elected a three-time team captain. **MORE ON PAGE 5** 



Of Tom Allen's 64 career games as a head coach, 24 of those have been decided by seven of fewer points, including two of six games in 2022.

**MORE ON PAGE 12** 

In his first start as a Hoosier, Bradley Jennings Jr. logged h 13 first career double-digit tackle game with 13 stops. The redshirt senior had six solo tackles with 1.0 tackle for loss.

> With 4.0 sacks on the season, true freshman DASAN MCCULLOUGH is No. 2 nationally among rookies. **MORE ON PAGE 13**

## INDIANA HOOSIERS

Ranking (AP/Coaches) NR/NR Last Game. . . . L, 10-31 vs. No. 4/4 Michigan

Record at IU (Year). . . . . . . . . . . . . . . . Same

## SETTING THE SCENE

• Indiana (3-3, 1-2 B1G) will look to rebound after its first home loss of the season against Maryland (4-2, 1-2 B1G) on Saturday, Oct. 15. Kickoff is set for 3:30 p.m. ET inside Memorial Stadium (52,656; Field Turf) on ESPN2.

• The Hoosiers are 7-3 all-time against the Terrapins, including a 4-1 record in Bloomington.

## **MORE ON PAGE 3**

• With Maryland receiving votes in the AP and Coaches polls, it gives IU an opponent that is currently ranked or receiving votes on the schedule for five of the last seven weeks. Three (Michigan, Penn State and Ohio State) sit ranked among the top 10 in this week's poll.

## **NEWS & NOTES**

• Head coach Tom Allen is on pace to join a select group of coaches in IU history, as he is one victory away from the 30-win mark. MORE ON PAGE 4 & 19

• Wide receiver Cam Camper is the eighth IU wideout (10 occurrences) with a pair of 10-catch games in a season and is just one shy of joining Whop Philyor (3; 2019) and Damarlo Belcher (3; 2010) atop that list.

## **MORE ON PAGE 9**

• Place kicker Charles Campbell continues to move up the career field goals made and scoring charts at IU, sitting among the top 10 in field goals made (34) and top 20 in career scoring (161).

## MORE ON PAGE 4 & 11

 Outside linebacker Dasan McCullough is tied for the lead among all FBS true freshmen in tackles for loss or no gain and is No. 2 in sacks per Pro Football Focus.

## **MORE ON PAGE 15**

• Running backs Shaun Shivers and Josh Henderson became the first pair of running backs with receiving touchdowns in the same game since 2001 when they each hauled in touchdown passes at Cincinnati.

## **MORE ON PAGE 8**

• Camper and D.J. Matthews Jr. (109 yards) each racked up 100-plus yards receiving against Illinois to become the first Indiana duo to reach the century mark in the same game since 2018.

## **MORE ON PAGE 4**

. For the second straight season, the Indiana special teams units have blocked multiple kicks in a year for special teams coordinator Kasey Teegardin. The two blocked field goals in 2022 mark the seventh and eighth blocked kicks in that span. **MORE ON PAGE 11** 

• Don Fischer, the Voice of the Hoosiers, will begin his 50th season on the call in 2022 and will be honored by the National Football Foundation. He will also be inducted into the IU Hall of Fame this weekend as the entire class will be honored at halftime of the game.





2022 <sup>w</sup> GAME NOTES

12007010	
nking (AP/Coaches)	RV/RV
st GameL	, 29-31 vs. Purdue
ad Coach	Mike Locksley
Career Record (Year)	19-51 (8th)

th

MARYLAND TERRAPINS

Ra

Las ue He

Record at UMD (Year) ..... 17-25 (5th)





## GAME WEEK MEDIA SCHEDULE

MONDAY	TUESDAY	WEDNESDAY	THURSDAY	FRIDAY	SATURDAY
Noon Weekly Press Conference (Henke Hall of Champions)	11:15 a.m. Student-Athlete Availability (Football Team Room)	7:05 p.m. Inside Indiana Football w/ Tom Allen at Southern Stone	11:30 a.m. Tom Allen Press Conference (Zoom)	No media availability	3:30 p.m. ET Maryland at Indiana (Memorial Stadium)
11 - Lunch 11:20 – Student-Athletes Noon - Tom Allen 12:30 – Bell/Wilt	Student-Athletes can be requested through Jeff Keag		Contact Jeff Keag for Zoom information		Head coach Tom Allen and selected student-athletes will be available following the game.

## **MEDIA INFORMATION**

#### STRATEGIC COMMUNICATIONS CONTACTS

Senior assistant athletic director for strategic communications and football contact Jeff Keag (812-855-8209 office, 812-219-2925 cell, jkeag@indiana.edu) and assistant director of strategic communications Greg Campbell (812-856-2939 office, 814-876-0824 cell, campbeg@iu.edu) handle all media requests for the Indiana football program.

#### WEEKLY PRESS CONFERENCE

Indiana head coach **Tom Allen** will hold his weekly press conference every Monday during the regular season at 11 a.m. ET in the Henke Hall of Champions.

Selected student-athletes will be available at 11:20 a.m., followed by Allen at Noon. Offensive coordinator/quarterbacks **Walt Bell** and defensive coordinator/linebackers **Chad Wilt** will follow Allen at 12:30 and 12:45, respectively.

Lunch will be provided. Live streaming will be made available on IUHoosiers.com and a transcript will be provided by ASAP Sports.

#### PRACTICE SCHEDULE

Practices are closed to the media. Requested coaches and studentathletes will be available in the Football Team Room in the North End Zone complex for post-practice interviews on Tuesdays.

Allen, Bell, Wilt, and student-athletes made available at Monday's press conference will not be available.

#### **INTERVIEW REQUESTS**

All student-athlete and coaching staff interview requests should be directed to **Jeff Keag**. Requests for post-practice interviews should be made at least 24 hours in advance. Personal phone numbers will not be made available to media. Student-Athletes have been instructed not to conduct interviews when contacted without prior approval from the strategic communications staff. Please contact Keag if you would like to contact student-athlete family members.

## POST-GAME INTERVIEW POLICY

The Indiana locker room is closed at all times. A strategic communications staff memebr will collect student-athlete requests in the press box midway through the fourth quarter. Requested studentathletes will be available in the weight room of the North End Zone Complex immediately following head coach Tom Allen's post-game press conference.

Allen will be available in the Football Team Room of the North End Zone Complec following his post-game radio duties. Post-game interviews on the road will be held in accordance with the host school's procedures.

#### CREDENTIALS

Working credentials for the 2022 Indiana football season must be requested at clients.sportssystems.com/clients/indiana.

Credentials may be mailed to a provided address. To guarantee that your credential is mailed in a timely fashion, your request should be made 10 days prior to the game. All requests made during the week of the game will be held at media will call, which is located at ticket booth No. 3 located on the west side of Memorial Stadium and opens three hours prior to kickoff.

#### **IUHOOSIERS.COM**

IUHoosiers.com is the official web site of the Indiana football program. This is the best and most efficient way for media wishing to receive updated information on IU football.

#### SOCIAL MEDIA

Follow Indiana Football on Twitter and Instagram (@IndianaFootball) and Facebook (facebook.com/IndianaFootball). Head coach **Tom Allen** is on Twitter (@CoachAllenIU) and Facebook (facebook.com/CoachAllenIU).

## QUICK FACTS

## UNIVERSITY FACTS

Location
<b>Population</b>
Founded
Joined Big Ten
First Year of Big Ten Football
Enrollment
Nickname
Colors
Marching Band Marching Hundred
President
Director of Athletics Scott Dolson
Senior Woman Administrator
Faculty Representative
Ticket Office Phone
Website
Twitter
Facebook/Instagram@IndianaFootball

## HEAD COACH

Head Coach
Alma Mater (Maranatha Baptist '92; Indiana '02)
Career Record (Yrs)
Record at Indiana (Yrs)
*Coached in the 2016 Foster Farms Bowl

#### **COACHING STAFF**

Craig Johnson - Associate Head Coach/Running Backs Brandon Shelby - Assistant Head Coach/Cornerbacks Walt Bell - Offensive Coordinator/Quarterbacks Rod Carey - Run Game Coordinator/Offensive Line Adam Henry - Co-Offensive Coordinator/Wide Receiver Jason Jones - Safeties Paul Randolph - Defensive Line Kasey Teegardin - Special Teams Coordinator/Outside Linebackers Chad Wilt - Defensive Coordinator/Linebackers Kevin Wright - Tight End

## STRATEGIC COMMUNICATIONS

Football Contact							Jeff Keag
Office Phone							812-855-6209
Cell Phone							812-219-2925
Email							. jkeag@indiana.edu
Secondary Contact							Greg Campbell
Office Phone							812-856-2939
Cell Phone							814-876-0824
Email							campbeg@iu.edu
Fax							
Press Box Phone							812-855-2754

## TEAM INFORMATION

Offensive Formation								. 1	Μι	ultiple
Defensive Formation								. I	Mι	ultiple
Letterwinners Returning/Lost									. !	50/45
Offense	 									24/17
Defense										20/26
Special Teams	 									. 4/2
Starters Returning/Lost										14/12
2021 Overall Record										. 2-10
2021 Big Ten Record/Finish						0	-9,	/7	th	(East)



**COLLEGEPRESSBOX.COM** is the official media website for FBS football. Access and download game notes, quotes, statistics, media guides, headshots, logos and more for each conference and its member institutions, postseason games, awards and the College Football Playoff. Register for access at collegepressbox.com/register.



## **MARYLAND: PAST AND PRESENT**

## 3

## 3-3, 1-2 B1G (Home: 3-1, Away: 0-2)

INDIANA HOOSIERS

2022 STATIS	TICAL LEADERS
Passing	Connor Bazelak 155-of-295, 1,597 yds, 9 TD/6 INT
Rushing	Shaun Shivers
-	Josh Henderson
Receiving	Cam Camper
-	Emery Simmons
	Josh Henderson
Tackles	Cam Jones, LB 54 tkls, 3.0 TFL, 1.0 sack, 1 FF, 1 FR
	Aaron Casey, LB
	Dasan McCullough, OLB 25 tkls, 5.0 TFL, 4.0 sacks
Sacks	Dasan McCullough, OLB
Interceptions	Five tied
Scoring	Charles Campbell, K
°,	Shaun Shivers, RB
	Josh Henderson, RB
	D.J. Matthews Jr., WR

U	4-2, 1-2 B1G (Home: 3-1, Away: 1-1)	
2022 ST	ATISTICAL LEADERS	

MARYLAND TERRAPINS

Passing	Taulia Tagovailoa . 146-of-197, 1,731 yds, 11 TD/5 INT
Rushing	Roman Hemby
	Antwain Littleton II
Receiving	Rakim Jarrett
	Corey Dyches
	Jeshaun Jones
Tackles	Beau Brade, DL
	Jaishawn Barham, LB . 34 tkls, 4.5 TFL, 3.0 sacks, 1 FF
	Ahmad McCullough, DB
Sacks	Jaishawn Barham, LB
Interceptions	Four tied
Scoring	Chad Ryland, K
	Antwain Littleton II, RB
	Roman Hemby, RB

# NATIONAL RANKINGS

#### Indiana Category Maryland NCAA Rank NCAA Rank Avg. Avg. 357.0 97 Total Offense 26 461.7 90.8 124 **Rushing Offense** 66 157.0 266.2 40 Passing Yards Gained 19 304.7 24.3 Scoring Offense 40 34.0 98 428.5 108 Total Defense 78 388.8 146.3 73 Rushing Defense 37 118.5 282.2 118 Passing Yards Allowed 111 270.3 30.5 Scoring Defense 48 22.7 98 Even 65 Turnover Margin 83 -0.17 42 .404 61 3rd Down Conversion Pct .444 4th Down Conversion Pct 17 .182 128 .727 .739 109 Red Zone Offense 12 .952 .750 26 Red Zone Defense 17 .720 70 131 51 First Downs Gained 123 First Downs Allowed 131 95 110 139 Fewest Penalties Per Game 38 121 8.33 5.5 24:44 130 Time of Possession 74 29:28 83.0 59.3 PFF Offensive Grade 15 120 69.6 100 PFF Defensive Grade 57 75.4 PFF Special Teams Grade 53 742 67 75.8

## LAST MEETING

# 10 20 30 40 F (1) - 10 7 18 35 (1) 14 - 14 10 38

## GAME 8 \\ OCTOBER 30, 2021 Maryland Stadium \\ College Park, MD.

11:00	UMD	Fleet-Davis 1 yd run (Petrino kick)	
7 plays,	35 yards	s, TOP 2:34	0-7
03:55	UMD	Faamatau 1 yd run (Petrino kick)	
9 plavs,			0 - 14
13:42	IND	Carr 1 yd run (Campbell kick)	
7 plays,	77 yards	s, TOP 2:18	7 - 14
80:00	IND	Campbell 55 yd field goal	
9 plays,	35 yards	s, TOP 1:51	10 - 14
11:12	IND	Carr 66 yd run (Campbell kick)	
5 plays,	86 yards	s, TOP 1:47	17 - 14
7 plays,	75 yards	s, TOP 2:38	17 - 21
04:04	UMD	Carriere 14 yd pass from Tagovailoa (Pet	rino kick)
8 plays,	81 yards	s, TOP 2:58	17 - <i>28</i>
14:12	IND	Campbell 29 yd field goal	
11 plays	s, 67 yan	ds, TOP 4:46	20 - 28
12:12	UMD	Carriere 45 yd pass from Tagovailoa (Pet	rino kick)
6 plays,	68 yards	s, TOP 1:51	20 - 35
09:28	IND	Hendershot 18 yd pass from McCulley	
		(Hendershot pass from McCulley)	
6 plays,	75 yards	s, TOP 2:44	28 - 35
01:20	UMD	Petrino 41 yd field goal	
12 plays	s, 36 yari	ds, TOP 5:16	28 - 38
01:00	IND	Hendershot 8 yd pass from McCulley (Cam	obell kick)
2 plays,	75 yards	s, TOP 0:20	35 - 38
	7 plays, 03:55 9 plays, 13:42 7 plays, 00:08 9 plays, 11:12 5 plays, 08:34 7 plays, 08:34 7 plays, 04:04 8 plays, 14:12 11 play: 12:12 6 plays, 09:28 6 plays, 01:20 12 plays, 01:00	7 plays, 35 yard: 03:55 UMD 9 plays, 90 yard: 13:42 IND 7 plays, 77 yard: 00:08 IND 9 plays, 35 yard: 11:12 IND 5 plays, 36 yard: 08:34 UMD 7 plays, 75 yard: 04:04 UMD 8 plays, 81 yard: 14:12 IND 11 plays, 67 yard: 09:28 IND 6 plays, 75 yard: 09:28 IND 6 plays, 75 yard: 01:20 UMD 12 plays, 36 yard: 01:20 UMD	<ul> <li>7 plays, 35 yards, TOP 2:34</li> <li>03:55 UMD Faamatau 1 yd run (Petrino kick)</li> <li>9 plays, 90 yards, TOP 3:25</li> <li>13:42 IND Carr 1 yd run (Campbell kick)</li> <li>7 plays, 77 yards, TOP 2:18</li> <li>00:08 IND Campbell 55 yd field goal</li> <li>9 plays, 35 yards, TOP 1:51</li> <li>11:12 IND Carr 66 yd run (Campbell kick)</li> <li>5 plays, 86 yards, TOP 1:47</li> <li>08:34 UMD Faamatau 1 yd run (Petrino kick)</li> <li>7 plays, 75 yards, TOP 2:38</li> <li>04:04 UMD Carriere 14 yd pass from Tagovailoa (Pet 8 plays, 81 yards, TOP 2:58</li> <li>14:12 IND Carriere 45 yd pass from Tagovailoa (Pet 6 plays, 68 yards, TOP 1:51</li> <li>09:28 IND Hendershot 18 yd pass from McCulley (Hendershot pass from McCulley)</li> <li>6 plays, 75 yards, TOP 2:44</li> <li>01:20 UMD Petrino 41 yd field goal</li> <li>12 plays, 36 yards, TOP 2:16</li> </ul>

	IND	UMD
First Downs	17	30
Rushing Attempts-Yards (Net)	42-204	46-79
Passing Yards (Net)	242	433
Att-Comp-Int	25-14-0	40-26-0
Plays-Total Offense	67-446	86-512
Fumble Returns-Yards		
Punt Returns-Yards	1-9	1-6
Kickoff Returns-Yards	1-19	1-27
Interception Returns-Yards		
Punts (Number-Avg)	7-38.7	5-36.6
Fumbles-Lost		1-0
Penalties-Yards	7-65	5-40
Possession Time	27:58	32:02
Third-Down Conversions	4-of-16	7-of-15
Fourth-Down Conversions	2-of-2	0-of-1
Red-Zone Scores-Chances	4-of-5	5-of-6
Sacks By: Number-Yards	2-18	4-24

RUSHING (*Att-Yards*): *Indiana*- Carr, Stephen 21-136; Fitzgerald, Bryant 1-25; Ervin-Poindexter, Davion 5-24; Fryfogle, Ty 1-8; Childers, Chris 3-7; McCulley, Donaven 11-4. *Maryland*- Faamatau, Challen 21-44; Fleet-Davis, Tayon 16-40; Tagovailoa, Taulia 6-0; TEAM 3-minus 5.

PASSING (Att-Comp-TD-Yards): Indiana- McCulley, Donaven 14-25-0-242. Maryland- Tagovailoa, Taulia 26-40-0-433.

RECEIVING (Rec-Yards): Indiana- Hendershot, Peyton 6-106; Fryfogle, Ty 4-78; Hewitt, Jacolby 2-3; Marshall, Miles 1-41; Carr, Stephen 1-14. Maryland- Carriere,Carlos 8-134; Jarrett, Rakim 5-102; Fleming, Marcus 4-70; Fleet-Davis, Tayon 3-64; Okonkwo, Chigoziem 2-2; Faamatau, Challen 1-37; Cobbs, Brian 1-19; Felton, Tai 1-5; McDonald, Colby 1-0.

#### INTERCEPTIONS (INT-Yards): Indiana- None. Maryland- None.

FUMBLES (FR-Yards): Indiana- None. Maryland- Still, Targeeb 1-0.

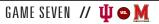
SACKS (UA-A): Indiana- McFadden, Micah 1-0; Kramer, Weston 1-0. Maryland- Still, Tarheeb 1-0; Rose, Greg 1-0; Nasili-Kite, Mosiah 1-0; Cross, Nick 1-0.

TACKLES (UA-A): Indiana- Matthews, Devon 10-2; McFadden, Micah 5-3; Handy, Jaren 5-2; Williams, Jaylin 6-0; Jones, Cam 4-2; Pierre, Noah 3-1; Anderson, Ryder 3-1; Bryant, Alfred 3-0; McCrary-Ball, Marcelino 2-1; Elliott, Demarcus 1-2; Nofoagatoto'a, Sio 2-0; Fitzgerald, Bryant 2-0; Kramer, Weston 2-0; Layne, Raheem 1-1; Casey, Aaron 1-1; Miller, James 1-0; Mullen, Tiawan 1-0; Ziemba, Michael 0-1; Barner, AJ 0-1; Robbins, Beau 0-1; Allen, Thomas 0-1. Maryland- Mosley, Jordan 6-2; Nasili-Kite, Mosiah 4-4; Finau, Ami 3-3; Cross, Nick 4-1; Hyppolite II, Ruben 4-0; Okuayinonu, Sam 3-1; Rogers, Lawtez 3-1; McCullough, Ahmad 2-2; Still, Tarheeb 3-0; Booker Jr., Anthony 2-0; Bennett, Jakorian 2-0; Spraggins, Gereme 2-0; Akingbesote, Tom 1-0; Wilmot, Riyad 1-0; Rose, Greg 1-0; Baylor, Tyler 1-0; Carriere, Carlos 1-0; TEAM 1-0; Gater, Lavonte 0-1; Johnson, Taizse 0-1.

## **SERIES HISTORY**

All-Time       . Indiana leads, 7-3         In Bloomington       . Indiana leads, 4-1         In College Park       . Indiana leads, 3-2         Neutral Site       . N/A
Longest Indiana Win Streak
Largest Margin of Victory         19 (47-28) - 2015           Largest Margin of Defeat         22 (15-37) - 2014
Most Points Scored         47 - 2015           Most Points Allowed         42 - 2017

Date	Winner - Score	Site
10/30/2021	Maryland - 35-38	А
11/28/2020	Indiana - 27-11	Н
10/19/2019	Indiana - 34-28	А
11/10/2018	Indiana - 34-32	Н
10/28/2017	Maryland - 39-42	А
10/29/2016	Indiana - 42-36	Н
11/21/2015	Indiana - 47-28	А
9/27/2014	Maryland - 15-37	Н
11/9/1935	Indiana - 13-6	А
11/17/1934	Indiana - 17-14	Н



## **TEAM NOTES**

## L-E-O EQUATES TO W-I-N

Indiana head coach Tom Allen is closing in on 30 career wins as the frontman for the Hoosiers, a feat accomplished by six other IU head coaches in program history.

Over the first five seasons, Allen's 26 wins were tied for the most by a Hoosier head coach with the program's all-time winningest coach, Bill Mallory

Allen is on pace to join some legendary names on IU's list, which includes College Football Hall of Famer Alvin "Bo" McMillin and legendary college football coach/personality Lee Corso

Overall Wins	Head Coach	Years	First Five Seasons
69	Bill Mallory	1984-96	26
63	Alvin "Bo" McMillin	1934-47	18
41	Lee Corso	1973-82	15
35	James M. Sheldon	1905-13	21
33	James H. Horne	1898-1904	23
31	John Pont	1965-72	22
29	Tom Allen	2016-present	t 26

## O CAPTAIN! MY CAPTAIN!

When Walt Whitman penned his famous metaphoric poem he wasn't referring to fall football camp when he said "our fearful trip is done," but the five captains for Indiana are ready to win the sought after prize.

Tight end AJ Barner, linebacker Cam Jones, safety Devon Matthews, cornerback Tiawan Mullen and guarterback Jack Tuttle each earned the honor from their teammates.

While four of them are first-time captains, Jones becomes just the third Indiana football student-athlete to serve as team captain three times, joining Antwan Randle El (1999-2000-01) and Emmett King (1895-96-97).

#### **B1G DEBUTS**

A pair of newcomers wrote their names into the Indiana record books. on Friday (Sept. 2) against Illinois, as quarterback Connor Bazelak and wide receiver Cam Camper each had record-setting debuts.

For Camper, his 156 yards receiving are the most by an Indiana pass catcher in a debut in program history. He caught 11 passes, six that went for a first down, with three coming on the game-winning drive late in the fourth quarter.

Bazelak threw for 330 yards and completed 28 passes with one touchdown. His 330 yards passing are the most in a debut since Antwaan Randle El threw for 385 against Western Michigan on September 12, 1998.

#### LEO, 3-0

Indiana improved to 3-0 on the season with its second come-frombehind victory of the season versus Western Kentucky on Sept. 17. It is the 19th time in IU history that a team began a season 3-0 and the third time under head coach Tom Allen.

Allen started the 2020 season with a 4-0 mark and the 2018 season with a 3-0 record. Prior to Allen, IU had started just two seasons 3-0 or better since 2010.

#### CENTURY MARK DUO

Indiana has been know for some bruising running backs in the past, but in the season opener against Illinois it was the receivers that stole the show.

Junior Cam Camper (156 yards) and graduate student D.J. Matthews Jr. (109 yards) became the 14th IU duo to rack up 100 receiving yards in the same game and first since Nick Westbrook (109 yards) and J-Shun Harris II (104 yards) against Ohio State in 2018.

(entucky (9/21/91) Scott McGowan (113) & Thomas Lewis (108) Northwestern (10/12/91) Thomas Lewis (123) & Scott McGowan (115) Michigan State (10/3/92) Eddie Baety (120) & Scott McGowan (106) Ball State (9/13/1997) O.J. Conner (140) & Dorian Wilkerson (130) James Hardy (122) & Jahkeen Gilmore (107) Nicholls State (9/10/05) Ball State (11/3/07) Ray Fisher (134) & James Hardy (122) Arkansas State (10/16/10) Damarlo Belcher (121) & Tendon Doss (103) lowa (11/3/12) Cody Latimer (113) & Kofi Hughes (110) Rutgers (11/17/15) Ricky Jones (119), Simmie Bobbs Jr. (107) & Ricky Jones (208) & Nick Westbrook (129) Wake Forest (9/24/16) at Maryland (10/28/17) Simmie Cobbs Jr. (138) & Whop Philyor (127) at Purdue (11/25/17) Taysir Mack (132) & Simmie Cobbs Jr. (105) at Ohio State (10/6/18) Nick Westbrook (109) & J-Shun Harris II (104) Cam Camper (156) & D.J. Matthews Jr. (109) Illinois (9/2/22)

## CAMPBELL KICKIN' IT

Charles Campbell has been the primary place kicker for the Hoosiers since the start of the 2020 season and in that span has pushed his name among some of the best to do it in Bloomington.

Mitchell Paige (100)

In 28 career appearances, Campbell has made 34 field goals (1.26 fgpg)

to sit among the top 10 in career field goals made in program history.

	FGM	Student-Athlete	Years
1.	69	Griffin Oakes	2014-17
2.	53	Mitch Ewald	2010-13
3.	48	Scott Bonnell	1989-92
4.	47	Pete Stoyanovich	1985-88
5.	44	Bill Manolopoulos	1993-96
6.	43	Andy Payne	1997-2000
	43	Austin Starr	2006-08
8.	34	Charles Campbell	2019-present
9.	33	Bryan Robertson	2001-04
10.	32	Logan Justus	2016-19

His 59 career extra points rank No. 11 all-time at IU and is six shy equaling Bryan Robertson (65; 2001-04) for No. 10 in program history.

With 34 field goals and 59 extra points, Campbell has accounted for 161 career points to sit No. 18 all-time at Indiana.

	Pts.	Student-Athlete (Pos.)	Years
1.	412	Anthony Thompson (RB)	1986-89
2.	354	Griffin Oakes (K)	2014-17
3.	320	Mitch Ewald (K)	2010-13
4.	270	Antwaan Randle El (QB)	1998-2001
5.	261	Scott Bonnell (K)	1989-92
15.	173	Logan Justus (K)	2016-19
16.	164	Bryan Robertson (K)	2001-04
	164	Stephen Houston (RB)	2010-13
18.	161	Charles Campbell (K)	2019-present
19.	154	Shane Wynn (WR)	2011-14
20.	150	Vaughn Dunbar (RB)	1990-91

## **AT THE START**

	• ·			<b>0</b>	
Opponent	Coin	Choice	IU 1et Drive	Opponent 1st Drive	Game
	Toss	Choice	1st Drive	IST Drive	Camptains
ILLINOIS	Illinois	Receive	Field Goal	Punt	AJ Barner, Devon Matthews, Tiawan Mullen, Jack Tuttle
IDAHO	Idaho	Deferred (IU Received)	3-and-out	3-and-out	AJ Barner, Devon Matthews, Tiawan Mullen, Jack Tuttle
WESTERN KENTUCKY	Indiana	Deferred (WKU Received)	Field Goal	Punt	AJ Barner, Devon Matthews, Tiawan Mullen, Jack Tuttle
at Cincinnati	Cincinnati	Deferred (IU Received)	Punt	Punt	AJ Barner, Devon Matthews, Tiawan Mullen, Jack Tuttle
at Nebraska	Nebraska	Deferred (IU Received)	Punt	Touchdown	AJ Barner, Devon Matthews, Tiawan Mullen, Jack Tuttle
MICHIGAN	Indiana	Deferred (UM Received)	Punt	Touchdown	AJ Barner, Devon Matthews, Tiawan Mullen, Jack Tuttle
MARYLAND					
at Rutgers					
PENN STATE					
at Ohio State					
at Michigan State					
PURDUE					

## **#PROIU**

Indiana are again well represented in the National Football League as 14 former Hoosiers are part of NFL organizations, including Rodger Saffold in his 13th NFL season to lead the group.

Of the 14 Hoosiers, six of those finished their careers during the 2021 season, including Ryder Anderson, Peyton Hendershot, Caleb Jones, Raheem Layne, Marcelino McCrary-Ball and Micah McFadden.

The longest tenured Hoosier in the NFL is Saffold, who will begin his 13th season (missed 2019 due to injury) in 2022. Dan Feeney (6th), Nate Sudfeld (6th) and Ian Thomas (5th) have all spent at least five seasons in the NFL. Nick Westbrook-Ikhine begins his third season with the Tennessee Titans.

Ryder Anderson	New York Giants
Tevin Coleman	San Francisco 49ers
Dan Feeney	New York Jets
Peyton Hendershot	Dallas Cowboys
Caleb Jones	Green Bay Packers
Raheem Layne	Los Angeles Chargers
Wes Martin	Washington Commanders
Marcelino McCrary-Ball	San Francisco 49ers
Micah McFadden	New York Giants
Rodger Saffold	Buffalo Bills
Tegray Scales	Cincinnati Bengals
Nate Sudfeld	Detroit Lions
lan Thomas	Carolina Panthers
Nick Westbrook-Ikhine	Tennessee Titans



## TRANSFER TALENT

Indiana added a handful of transfer student-athletes in the offseason, head coach Tom Allen brought in 13 student-athletes with prior NCAA Division I gridiron experience

That list includes six on the offensive side of the ball and seven defensive players.

Connor Bazelak, QB - Missouri Jared Casey, LB - Kentucky Andison Coby, WR - Tennessee LeDarrius Cox, DL - Ole Miss Parker Hanna, OL - West Texas A&M Josh Henderson, RB - North Carolina Myles Jackson, OLB - UCLA Bradley Jennings Jr., LB - Miami (Fla.) Brylan Lanier, DB - Alabama Patrick Lucas Jr., DL - Ole Miss Shaun Shivers, RB - Auburn Emery Simmons, WR - North Carolina JH Tevis, DL - Cal

Against Illinois, all 13 transfer student-athletes saw time on the field, with Bazelak, Jackson and Shivers each earning starts in Week One. Add in junior college transfers Cam Camper and Louis Moore and IU played 15 transfer student-athletes in the season opener.

## FRESH FACES ON THE FIELD

Season openers are always memorable for the newcomers that get to see the field and versus Illinois, Indiana had 21 student-athletes make their debuts for the Cream and Crimson.

In all 34 players have made their debuts. The 2022 season has featured eight true freshmen, 16 transfer student-athletes and 10 current Hoosiers make debuts.

Offensive lineman Kahlil Benson and tight end James Bomba each made their collegiate debuts against Illinois, while 10 more have appeared for the first time this season after spending at least one year on campus.

True freshmen wide receiver Omar Cooper Jr., defensive back Phillip Dunnam, defensive lineman Nick James, outside linebacker Dasan McCullough and defensive back Jamari Sharpe all debuted in the opener, while running back Javlin Lucas and offensive lineman Brav Lynch debuted in game two. Defensive back James Monds III debuted against Michigan.

Sixteen transfer student-athletes also made their Indiana debut: Connor Bazelak, Cam Camper, Jared Casey, Andison Coby, LeDarrius Cox, Parker Hanna, Josh Henderson, Myles Jackson, Bradley Jennings Jr., Brylan Lanier, Patrick Lucas Jr., Louis Moore, Alejandro Quintero, Shaun Shivers, Emery Simmons and JH Tevis.

#### BACK HOME IN INDIANA

The Hoosiers historically hit the road early in the season. The 2022 season was a different story with the first three games of the season inside the confines of Memorial Stadium.

A win over Idaho marked just the 30th time (since 1897 - 126 years) that the program played consecutive games at home to start a season.

It was just the fifth time since 2000 that Indiana played back-to-back games to open a season in front of the home crowd. IU started the 2015 (2-0), 2013 (1-1), 2009 (2-0) and 2008 (2-0) seasons with consecutive home games, as well

Over the 30 seasons with two straight at home to open the year, IU has gone 2-0 on 18 occasions and posted a 1-0-1 record during the 1900 season. An overtime win over Western Kentucky in Week Three was the 12th

time in IU history the program played three straight games at home to start a season

Going 3-0, IU joined the 2015 and 1917 teams as the only teams to start a season with three straight wins at home.

#### SCHOLARSHIP SURPRISES

The week leading up to the season opener is always filled with excitement and head coach Tom Allen added to that for three student-athletes.

Allen awarded tight ends Ryan Barnes and James Bomba and wide receiver Christian Harris scholarships during the week.

Bomba is the third generation of his family to earn a football scholarship for Indiana. His father, Matt, was a letterman from 1990-92), while both grandfathers, Brad (1954-56) and Bob Van Pelt (1964-66) were each IU football student-athletes.

Barnes has appeared in seven games over his four years on campus and Harris owns 14 career appearances and was the 2020 Chris Beaty Outstanding Walk-On Player of the Year for the program.

## **FRIDAY NIGHT LIGHTS**

Parents, students and fans all remember those Friday nights sitting in the stands at local high schools around the country. However, Tom Allen

was once roaming the high school sidelines in the Indiana as a head coach. For the second time in his tenure as IU's head coach, Allen walked the

sidelines coaching a college game. The game marked the fifth time in program history that IU played on a

Friday night in the fall and its first since 2018. Four of the five Friday night games have been Big Ten contests.

The 1995 contest was a battle for the Old Oaken Bucket and was the only other Friday night game played in Memorial Stadium.

Date	Opponent	Score
Sept. 2, 2022	Illinois	W, 23-20
Oct. 26, 2018	at Minnesota	L, 31-38
Sept. 2, 2005	at Central Michigan	W, 20-13
Nov. 24, 1995	Purdue	L, 14-51
Oct. 16, 1987	at Minnesota	W, 18-17

The regular season non-Saturday history with Illinois started on November 26, 1931 in Champaign. That game ended in a 0-0 tie, but

the win was awarded to Indiana by virtue of an 8-4 edge in first downs. The first non-Saturday contest in IU history was against border rival Kentucky on Thursday, November 30, 1893. The two teams played to a 24-24 tie in Lexington.

In all, Indiana holds a 9-3-1 mark in non-Saturday games in program history, with the last non-Saturday contest a setback to Ohio State (49-21) to open the 2017 season at Memorial Stadium on Thursday.

#### **B1G GRADS**

Entering the 2022 season, Indiana's roster will feature 17 studentathletes that have already earned their degrees.

Of the 17 graduates, 11 of them own degrees from Indiana (\*), while six of them came to Indiana with degrees already in hand.

D.J. Matthews Jr.     Interdisciplinary Social Science       Noah Pierre *     Exercise Science       Beau Robbins *     Finance       Shaun Shivers     Interdisciplinary Studies	Noah Pierre * Beau Robbins * Shaun Shivers JH Tevis	Exercise Science Finance Interdisciplinary Studies American Studies (Dutch Studies minor)
--	--	--

## J-WILL TAKES IT AWAY

Jaylin Williams made the decision to return for his fifth season at Indiana because of what he called unfinished business. That statement was aimed towards the 2021 season and its results, but it might also be personal.

Williams collected at least one interception in each of his first three seasons on campus, before being shut out in 2021. He is back for 2022 and looking to join the top-10 all-time in Hoosier history.

Williams will need three interceptions to move into a tie for No. 8 on the all-time list and he is looking to return to his 2020 form that saw him rank No. 8 nationally - third in the B1G - with four interceptions.

Name	INT
Tim Wilbur (1978-82)	19
Tracy Porter (2004-07)	16
John McDonald (1943, 46-48)	10
Eric Allen (1994-96)	10
Seven Tied	9
	Tim Wilbur (1978-82) Tracy Porter (2004-07) John McDonald (1943, 46-48) Eric Allen (1994-96)

Last: Jonathan Crawford (2015-18)

## **ASSOCIATED PRESS TOP 25**

Rk	Team (1st Place Votes)	Record	Pts	Prev.
1.	Georgia (32)	6-0	1,535	2
2.	Ohio State (20)	6-0	1,507	3
3.	Alabama (11)	6-0	1,489	1
4.	Clemson	6-0	1,348	5
5.	Michigan	6-0	1,319	4
6.	Tennessee	5-0	1,232	8
7.	USC	6-0	1,214	6
8.	Oklahoma State	5-0	1,150	7
9.	Ole Miss	6-0	1,061	9
10.	Penn State	5-0	974	10
11.	UCLA	6-0	907	18
12.	Oregon	5-1	893	12
13.	TCU	5-0	819	17
14.	Wake Forest	5-1	748	15
15.	NC State	5-1	746	14
16.	Mississippi State	5-1	589	23
17.	Kansas State	5-1	559	20
18.	Syracuse	5-0	393	22
19.	Kansas	5-1	330	19
20.	Utah	4-2	328	11
21.	Cincinnati	5-1	257	24
T-22.	Texas	4-2	150	NR
T-22.	Kentucky	4-2	150	13
24.	Illinois	5-1	117	NR
25.	James Madison	5-0	105	NR

Receiving Votes: North Carolina 98, Baylor 91, BYU 61, Coastal Carolina 61, Notre Dame 58, Florida 56, Tulane 42, Purdue 34, Florida State 18. South Carolina 12. Washington State 10. Minnesota 5. LSU 4. Maryland 4. San Jose State 1.

## **USA TODAY/AFCA COACHES POLL**

Rk	Team	Record	Pts	Trend
1.	Alabama (35)	6-0	1540	1
2.	Georgia (18)	6-0	1516	2
3.	Ohio State (10)	6-0	1477	3
4.	Michigan	6-0	1354	4
5.	Clemson	6-0	1328	5
6.	USC	6-0	1219	6
7.	Oklahoma State	5-0	1197	7
8.	Tennessee	5-0	1168	8
9.	Ole Miss	6-0	1075	9
10.	Penn State	5-0	992	10
11.	Oregon	5-1	885	12
12.	UCLA	6-0	815	19
13.	NC State	5-1	808	14
14.	Wake Forest	5-1	776	15
15.	TCU	5-0	765	18
16.	Kansas State	5-1	539	20
17.	Mississippi State	5-1	533	23
18.	Syracuse	5-0	424	21
19.	Utah	4-2	364	11
20.	Kansas	5-1	290	17
21.	Cincinnati	5-1	248	NR
22.	Kentucky	4-2	219	13
23.	Baylor	3-2	210	22
24.	Texas	4-2	155	NR
25.	North Carolina	5-1	99	NR

Receiving Votes: BYU 82; Illinois 77; James Madison 70; Coastal Carolina 55; Florida 52; Tulane 32; South Carolina 21; Minnesota 14; Notre Dame 13; UCF 10; Maryland 8; Washington State 7; Washington 7; Texas A&M 7; Purdue 7; LSU 5; Liberty 5; Florida State 4; Pittsburgh 2; San Jose State 1.



## PRESEASON HONORS

Indiana saw a number of football student-athletes earn preseason honors prior to the 2022 season, with representatives from the offense, defense and special teams

The following Hoosiers found themselves on preseason watch lists for national awards

AFCA Good Works Team - Jack Tuttle Doak Walker Award - Shawn Shivers Wuerffel Trophy - Jack Tuttle Paul Hornung Award - D.J. Matthews Jr. Bednarik Award - Tiawan Mullen Patrick Mannelly Award - Sean Wracher Polynesian Player of the Year Award - Sio Nofoagatoto'a Ray Guy Award - James Evans Campbell Trophy - Beau Robbins

On top of the watch lists, cornerbacks Tiawan Mullen earned preseason All-America honors from Pro Football Focus and was rated as the No. 9 collegiate cornerback by the publication entering 2022.

Offensive lineman Luke Haggard was named as one of the top-10 offensive tackles for the 2023 NFL Draft by PFF. The senior was ranked as the No. 9 draft-eligible offensive tackle by the publication.

Seven Indiana student-athletes were named to the preseason watch list for the Reese's Senior Bowl, as Haggard and Mullen were joined by offensive lineman Matthew Bedford, linebacker Cam Jones, safety Devon Matthews, running back Shaun Shivers and cornerback Jaylin Williams.

#### **STAFF UPDATE**

Head coach Tom Allen has two new coordinators and a total of five new coaches on his staff in 2022

The offensive is led by Walt Bell in his sixth season as a collegiate offensive coordinator, to go along with three seasons as the head coach at UMass

Bell is joined on the offensive staff by a pair of NFL veteran coaches in associate head coach Craig Johnson and co-offensive coordinator Adam Henry. Johnson coaches the running backs, while Henry works with the wide receivers.

Defensively, Chad Wilt joined the staff as the defensive coordinator and linebackers coach. The defensive line is led by Paul Randolph.

Of the 15 countable on-field coaches for IU, nine of them were new faces for the 2022 season: all four GAs, along with the five position coaches mentioned above.

#### RHETT RETURNS TO B-TOWN

A.I RARNER

Team Captain

**CAM CAMPER** 

**JAMES EVANS** 

CAM JONES

Team Captain

**CONNOR BAZELAK** 

CHARLES CAMPBELL

Honorable Mention (9/6)

Unitas Golden Arm Award Preseason Watch List

B1G Special Teams Player of the Week (9/19)

Earl Campbell Tyler Rose Player of the Week

Lou Groza Award Star of the Week (9/5)

Lou Groza Award Star of the Week (9/19)

Ray Guy Award Preseason Watch List

As Don Fischer spends his 50th year in the radio booth for the Hoosiers, former letterwinner Rhett Lewis is in his first season on the call for Indiana Football.

A wide receiver for the Hoosiers for three seasons, he saw action in 27 games during the 2002, 04-05 seasons.

Kleinschmidt, who began using his middle name of Lewis as his last name professionally in 2014, is the son of Dean Kleinschmidt, a 1970 IU graduate and head football trainer at IU from 2004-06.

Dean was a head trainer in the NFL for 41 seasons - with the New Orleans Saints (31 years), Washington Redskins (2), and Detroit Lions (8). Lewis is currently a host across several NFL Network programs,

including NFL Now, NFL Total Access, and Path to the Draft. He also hosts various SiriusXM shows, including regular appearances on SiriusXM Big Ten Radio

## TWO HOOSIERS ON COLLEGE FOOTBALL HALL OF FAME BALLOT

A pair of Indiana All-Americans in running back Vaughn Dunbar (1990-91) and quarterback Antwaan Randle El (1998-2001) are on the ballot for the College Football Hall of Fame in 2022.

Randle El earned All-Big Ten distinction in 1999, 2000 and 2001, and was named Big Ten Freshman of the Year in 1998. The Big Ten MVP, and first-team All-American in 2001, Randle El finished sixth in the Heisman Trophy balloting that season.

The Riverdale, Illinois, native was the first in NCAA history to score 40 career touchdowns (45) and throw 40 career touchdown passes (42). He was also the first to record over 2,500 total yards in four seasons, and the first to both pass for over 6,000 and rush for over 3,000 career yards.

Dunbar was a first-team All-B1G pick and unanimous first-team All-American in 1991 when he led the nation in rushing (1,805) and finished sixth in Heisman voting. The Fort Wayne, Indian, native posted consecutive 1,000-yard

seasons and finished his career No. 3 on the career rushing charts at IU with 3,029 yards, a total that currently sits No. 7 all-time in program history. He led IU to a pair of bowl appearances and a win in the 1991 Copper Bowl as the game's offensive MVP.

Six Indiana football student-athletes are already among the less than one percent enshrined in the CFB Hall of Fame: Zora Clevenger (HB: 1900-03), Alvin "Bo" McMillin (Coach; 1934-47), Pete Pihos (End/ FB' 1942-43, 45-47), George Taliaferro (HB; 1945, 47-48), Anthony Thompson (RB; 1986-89) and John Tavener (1941-44)

## FISCHER 50TH SEASON FEATURES NFF AWARD, IU HALL OF FAME HONORS

In his 50th season with the Indiana football program, the legendary "Voice of the Hoosiers" Don Fischer was named the 2022 recipient of the National Football Foundation and College Hall of Fame's Chris Schenkel Award.

His iconic career also earned him an induction into the IU Hall of Fame Class of 2022.

The Schenkel Award recognizes individuals who have had long, distinguished careers broadcasting college football with direct ties to a specific university. Fischer will be honored during the 64th NFF Annual Awards Dinner Presented by Las Vegas on Dec. 6. Fischer is the second longest tenured radio play-by-play announcer in

college football, tied with Tommy Suggs of Clemson.

School	Year in 2022
Pitt	54th
Indiana	50th
Clemson	50th
Cal	49th
Louisiana Tech	48th
	Pitt Indiana Clemson Cal

## SIX EARN PRESEASON ALL-B1G

The national Preseason All-Big Ten lists included eight different Hoosiers entering 2022, as Phil Steele and Pro Football Focus each released their lists in the offseason.

Defensively, linebacker Cam Jones, defensive back Devon Matthews, defensive back Tiawan Mullen and defensive back Jaylin Williams were among the four-team list released by Phil Steele. Specialists Place kicker Charles Campbell and long snapper Sean Wracher were also among Steele's list.

Campbell, Matthews, Mullen and Williams joined offensive lineman Luke Haggard and return specialist D.J. Matthews Jr. on the Pro Football Focus Preseason All-B1G squad

#### **HONORS TRACKER**

D.J. MATTHEWS JR. Paul Hornung Trophy Preseason Watch List

**DEVON MATTHEWS** Team Captain

#### DASAN McCULLOUGH

24/7Sports Top Freshmen - Week One (9/6) On3 Midseason True Freshman All-America Team

TIAWAN MULLEN Team Captain Bednarik Award Preseason Watch List No. 9 rated FBS cornerback per PFF

SIO NOFOAGATOTO'A

Polynesian Player of the Year Preseason Watch List

**BEAU ROBBINS** William V. Campbell Trophy Semifinalist

SHAIIN SHIVERS Doak Walker Award Preseason Watch List

#### JACK TUTTLE Team Captain

AFCA Good Works Team nominee Wuerffel Trophy nominee

SEAN WRACHER Patrick Mannelly Award Preseason Watch List

Offense Defense **Special Teams** Scout Team

#### PURDUE

Offense Defense Special Teams Scout Team

#### **PLAYERS OF THE GAME**

6

The Indiana coaching staff will select offensive, defensive and special teams players of the week after each win in 2022. The staff will also recognize scout team players of the game each week.

#### ILLINOIS Offense. ...... Connor Bazelak, D.J. Matthews Jr.

Defense	Alfred Bryant, Cam Jones
Special Teams Charles Carr Scout Team Offense Defense	npbell, Noah Pierre, Josh Sanguinetti 
Defense Special Teams Scout Team Offense Defense	Shaun Shives Dasan McCullough James Evans, Andison Coby Ricky Tamis Kaiden Turner Mitchell Evans
Defense	

cout Team	
Offense	Brendan Sorsby
Defense	Nick Grieser
Special Teams	Trevell Mullen

#### AT CINCINNATI Scout Team

Coulican	
Offense	Will Jontz, Luke Wiginton
Defense	Jeff Utzinger
Special Teams	Mitchell Evans, Jeff Utzinger

## AT NEBRASKA

Scout Team	
Offense	David Holloman, Peter Schulz
Defense	Patrick Finley
Special Teams	Liam Zaccheo

#### MICHIGAN Scout Team

Offense	Declan McMahon, Carter Smith
Defense	Venson Sneed
Special Teams	Camden Jordan

#### MARYLAND

Offense Defense Special Teams Scout Team

#### AT RUTGERS

Offense Defense Special Teams Scout Team

#### PENN STATE

Offense Defense **Special Teams** Scout Team

AT OHIO STATE Offense Defense **Special Teams** Scout Team

AT MICHIGAN STATE



## QUARTERBACKS

QU	ARTERBACKS (6)				
No.	Name	Ht.	Wt.	Yr.	State
5	Williams II, Dexter	6-1	209	SoR	Ga.
9	Bazelak, Connor	6-3	224	JrR	Ohio
14	Tuttle, Jack ***	6-4	212	SrR	Calif.
15	Sorsby, Brendan	6-3	221	Fr.	Texas
16	Gremel, Grant *	6-3	206	JrR	Ind.
25	Jontz, Will *	6-3	228	JrR	Mich.

• Indiana's quarterback room has a pair of experienced quarterbacks that offensive coordinator and position coach **Walt Bell** can look to during 2022 in **Connor Bazelak** and **Jack Tuttle**.

• Bazelak began his career at Missouri, where he was the 2020 SEC Co-Freshman of the Year after throwing for 2,366 yards and seven touchdowns in eight starts (10 games played).

• The Dayton, Ohio, native followed that up with 2,548 yards passing and 16 touchdowns in 11 starts in 2021.

• The four-star recruit out of Archbishop Alter finished his twoyear stay in Columbia, as just the ninth Tiger quarterback to pass for at least 5,000 yards in a career.

 At IU, Bazelak has already engineered two game-winning or game-tying drives in the fourth quarter to go along with three multi-TD pass games.

 Against Illinois in the season opener, he became the first IU quarterback to pass for 300 yards in a debut since *Antwaan Randle EI* (385) against Western Michigan on Sept. 12, 1998, when he drove the team for a game-winning score in the fourth quarter.

• A fourth-quarter touchdown drive and two-point conversion against Western Kentucky came with under four minutes left in the fourth quarter and **Charles Campbell** won it for IU with a 51-yard field goal in overtime.

• With a 31-for-66 outing at Cincinnati, Bazelak set a program single-game record for passing attempts in a game. His 66 throws were one more than **Richard Lagow**'s 65 tosses against Ohio State in the 2017 season opener.

• Bazelak 33 completions against Western Kentucky are tied for No. 8 on the single-game list at Indiana. His career high for completions is 34 versus Kentucky in 2021 at Missouri. • Jack Tuttle stepped into a starting role in both the 2020 and 2021 seasons after injuries and has appeared in 14 games with four starts in his Hoosier career.

• Stepping in for the final three games of the 2020 season, Tuttle went 44-of-72 (61.1 percent) for 362 yards with two touchdowns and one interception and led the Hoosiers to a pair of victories and a berth in the Outback Bowl.

• In his first career start, he guided IU to a 14-6 win at No. 16 Wisconsin, the program's first win in Madison since 2001. Tuttle completed 13-of-22 for 130 yards with two TDs and zero INTs.

• The redshirt senior graduated with a supply chain management degree in May 2021 and is a two-time Academic All-Big Ten honoree and 2021 semifinalist for the William V. Campbell Trophy.

• Tuttle transferred from the University of Utah on Dec. 17, 2018, practiced with team, and was ruled eligible for the 2019 campaign in the spring. He did not see action at Utah.

• A graduate of Mission Hills High School in San Marcos, Calif., Tuttle was a Rivals and 247Sports four-star prospect, the No. 4 pro-style quarterback nationally by Rivals, the No. 5 pro-style quarterback nationally by 247Sports, and the No. 13 player in California by 247Sports.

• Tuttle's father, Jay, was a walk-on kicker at IU (1986-88).

• Add into the mix **Grant Gremel**, who started the 2021 season finale at Purdue and was the first walk-on quarterback to start a game for IU since 1995.

 Redshirt-sophomore Dexter Williams II is also among the quarterback stable, as he redshirted his first season on campus, before an ACL injury ended his 2021 season during spring practice.

 Williams was among the top dual-threat quarterbacks in the country as a senior at Mount de Sales Academy in Georgia.
 24/7Sports rated him the No. 13 dual-threat quarterback nationally.

 The newcomer to the room is freshman Brendan Sorsby of Lake Dallas High School in Corinth, Texas. He threw for 1,271 yards in seven games during an injury-shortened senior season.

• Sorsby was the No. 13 rated pocket passer nationally per ESPN after he threw for 14 touchdowns in 2021.



## \* - Varsity letter earned

GAME SEVEN // 🌵 👁 M

## **RUNNING BACKS**

RUNNING BACKS (9)

No.	Name	Ht.	Wt.	Yr.	State
2	Shivers, Shaun	5-7	188	Sr.+	Fla.
12	Lucas, Jaylin	5-9	170	Fr.	La.
26	Henderson, Josh	5-11	215	Sr.	N.J.
27	Howland, Trent *	6-3	235	FrR	.
28	Spegal, Charlie *	5-10	221	SoR	Ind.
33	Holloman, David *	6-0	205	FrR	Mich.
35	Wethington, Brett	6-0	216	SoR	Ind.
36	Lozano, Reece	6-1	190	Fr.	Ind.
37	McMahon, Declan	6-0	192	Fr.	N.Y.

\* - Varsity letter earned

 Associate head coach and 38-year coaching veteran Craig Johnson is in his first season with the Cream and Crimson and his 21st in collegiate football.

• Johnson returns to the college sidelines in a coaching capacity for the first time since 1999, as he spent the 20 seasons in the NFL between 1999 and 2019.

 A quarterback during his time at the University of Wyoming, Johnson has tutored five NFL All-Pro selections, including running backs Saguon Barkley and Chris Johnson.

• The running backs room is a mixture of young recruits and veteran backs from the transfer portal in 2022.

• The most experienced back in the room is Auburn transfer **Shaun Shivers**. His 49 games played are tied for second most college football games played on the IU roster (51, Fitzgerald; 49, Jaylin Williams).

 In four seasons at Auburn, Shivers compiled 1,464 all-purpose yards as a runner, receiver and kick returner. He rushed for 1,020 yards and eight touchdowns in his career.

• In his second appearance for the Cream and Crimson, Shivers rushed for a career-high 155 yards on a career-best 20 carries.

• He scored a rushing touchdown in the first two games of the season, which marked the third time in his career (2019, Samford & Alabama; 2018, Alabama State & LSU) he found the end zone on the ground in back-to-back games.

 Shivers caught a 2-yard touchdown pass then bounced outside for a 47-yard touchdown run at Cincinnati. He is first Hoosier running back with a rushing and receiving score in the same game since Stevie Scott against Northwestern (11/2/19).

• Against the Bearcats in the fourth game of the season, **Shaun Shivers** and **Josh Henderson** each caught touchdown passes to mark the first time since 2001. Henderson caught a 19-yard touchdown pass in the second quarter and Shivers grabbed a 2-yard scoring pass in the third quarter.

In 2001, *Jeremi Johnson* and *Levron Williams* each caught scoring passes versus Northwestern in a 56-21 victory at Memorial Stadium. *Antwaan Randle EI* threw both touchdown passes, 27 yards to Williams and 10 yards to Johnson in the first quarter.

• Josh Henderson joined the program after appearing in 23 games during three seasons at North Carolina.

 Henderson scored rushing touchdowns in back-to-back games for the first time in his career with scores against Idaho and Western Kentucky. The score against Idaho was his first collegiate touchdown.

• The Pennington, New Jersey, native scored for the third straight game at Cincinnati with a 19-yard touchdown grab.

• True freshman **Jaylin Lucas** enrolled in spring classes and participated in spring practice and is heralded as one of the fastest players on the roster.

• Lucas has seen time as a running back and kick off return man, logging 251 all-purpose yards (112 rushing, 28 receiving, 111 kick return).

• Lucas was rated as the No. 12 all-purpose back in the class of 2022 by Rivals and earned first-team All-Louisiana during his senior season at Edna Carr High School in New Orleans . He played his first three prep seasons at Terrenbonne High School prior to Hurricane Ida.

• On the track, Lucas finished No. 6 at the LHSAA state track and field championships as a senior.

• Indiana's Mr. Football in 2019, **Charlie Spegal** entered the season as the most experienced running back at IU, as he rushed for 62 yards on 19 carries during his redshirt-freshman season in 2021.

• Both **David Holloman** and **Trent Howland** saw time during their true freshmen seasons in 2021, with each receiving a redshirt season.

• Five of the last six featured running backs have reached the NFL – *Stevie Scott III* (New Orleans, Denver), *Devine Redding* (Kansas City, Tampa Bay), *Jordan Howard* (Philadelphia, Miami, Chicago), *Tevin Coleman* (New York Jets, San Francisco, Atlanta), and *Stephen Houston* (New England, Pittsburgh, Baltimore).





## **WIDE RECEIVERS**

WIDE RECEIVERS (18)

No.	Name	Ht.	Wt.	Yr.	State
0	Simmons, Emery	6-1	188	Sr.	N.C.
1	McCulley, Donaven *	6-5	210	So.	Ind.
3	Cooper Jr., Omar	6-1	191	Fr.	Ind.
4	Baker, David *	6-3	202	SoR	Ind.
6	Camper, Cam	6-2	200	Jr.	Texas
7	Matthews Jr., D.J. *	5-11	160	Gr.+	Fla.
8	Smith, Jaquez	6-1	200	FrR	Ga.
10	Coby, Andison	6-2	175	Jr.	Fla.
13	Perry, Kamryn	5-9	162	Fr.	Ga.
18	Swinton, Javon **	6-2	190	Jr.	Va.
19	Holt-Bennett, Malachi *	6-3	191	So.	Ala.
38	Wasserstrom, Jackson	6-1	175	Fr.	Ind.
80	Delp, Connor	5-10	165	R-Fr.	Ind.
81	Simmons, Brady	6-1	165	Fr.	Ind.
82	Harris, Christian ***	6-3	185	SrR+	.
83	Jochem, Eli	6-1	187	FrR	Pa.
85	Ray, McCall *	5-11	190	JrR	Ind.
89	Jordan, Camden	6-0	185	So.	Ind.

\* - Varsity letter earned

• First-year co-offensive coordinator and wide receivers coach **Adam Henry** returns to college coaching after spending the last seven years working with some of the best NFL wideouts.

• His previous two collegiate coaching stops both came in the state of Louisiana, as he spent 10 years at McNeese State and three at LSU.

• His time at LSU produced three NFL Draft picks from the wide receiver spot from just the 2014 draft class. Jarvis Landry, Odell Beckham Jr. and James Wright were all taken in the 2014 draft.

• **D.J. Matthews Jr.** is in his second year with the program after being a graduate transfer (Florida State) during the 2021 season, but his 2021 season was cut short by a knee injury in the fourth game of the season at Western Kentucky.

• Matthews Jr. posted his third career 100-yard receiving game second as a Hoosier - with 109 yards on seven catches in the 2022 opener versus Illinois. His total included a 52-yard touchdown grab in the second quarter.

 In four 2021 games, Matthews Jr. caught 13 passes for 165 yards and returned four punts for 83 yards and one touchdown.
 He took a punt 81 yards for a score against Idaho in week two.

• In 35 games (16 starts) at FSU, Matthews had 84 receptions for 809 yards and five touchdowns to go along with one punt return TD.

• The Jacksonville, Florida, native finished his FSU career No. 10 on the program's career punt return yards (582) and returns (56). He also holds two of the top-4 single-game marks.

• Matthews did not play in 2020 while finishing his interdisciplinary social science degree.

• Emery Simmons joined the program after being recruited by IU out of high school, but spent three seasons at North Carolina before heading to Bloomington.

• Simmons posted back-to-back games with 6-or-more receptions at Nebraska (6 for 57 yards) and agaisnt Michigan (7 for 57 yards).

 He caught 30 passes for 516 yards and three touchdowns over 30 games played, with one scoring grab in each of his three seasons. • Cam Camper is a self-proclaimed late bloomer and spent two seasons at Trinity Valley C.C. before he joined the Hoosiers, and has already left his mark on the program.

 Through four games, Camper had logged a pair of double-digit catch games and owned the most receptions for an IU wideout over the first four games of a season this century (33).

• Camper's two double-digit reception games are one shy of the program record for a single season, as he is just the eighth wideout (10th occurrence) in IU history with multiple games of 10-plus catches.

1. Whop Philyor	3	2019	
Damarlo Belcher	3	2010	
3. Cam Camper	2	2022	
Whop Philyor	2	2020	
Simmie Cobbs Jr.	2	2017	
Luke Timian	2	2017	
Shane Wynn	2	2012	
James Hardy	2	2007	
James Hardy	2	2005	
Kenny Allen	2	1985	

• With his 156 yards receiving, Camper totaled the highest yardage total in an Indiana debut in program history. He caught his first collegiate touchdown pass to set up the game-tying two-point conversion versus Western Kentucky.

 Camper was a football walk-on at Sam Houston State for one season before he spent two years at Trinity Valley C.C. in Texas where he caught 50 passes for 858 yards and four touchdowns.

• From his senior year of high school to this season, Camper grew five inches and gained 40 pounds thanks to a late growth spurt.

 One of the most followed storyline during fall camp was the move of sophomore **Donaven McCulley** from quarterback to wide receiver after one season on campus.

• After staring four games and quarterback in 2021, McCulley made the move to wide receiver during spring practice.

• McCulley threw a number of his touchdown passes to freshman **Omar Cooper Jr.** while the duo played together at Lawrence North High School in Indianapolis.



GAME SEVEN 🖊 🛡 M

## **TIGHT ENDS**

## TIGHT ENDS (8)

No.	Name	Ht.	Wt.	Yr.	State
39	Barnes, Ryan **	6-4	240	SrR	Ind.
45	Walker, Trey *	6-5	245	JrR	
48	Bomba, James	6-6	245	FrR	Ind.
49	Daugstrup, Sam	6-5	240	SoR	Ohio
84	Steinfeldt, Aaron *	6-5	245	FrR	Ind.
86	Foley, Brody	6-6	248	Fr.	Ohio
87	Miller, Ryan	6-6	225	Fr.	Ohio
88	Barner, AJ **	6-6	250	Jr.	Ohio

. In his third season coaching the tight ends, Kevin Wright entered with the most inexperienced group on the roster (44 career games played).

• The most experience in the room comes in the form of 6-foot-6 former high school linebacker AJ Barner and his 24 games played, with most of that time seen on special teams.

· Barner appeared in the first five games before missing the contest against Michigan due to injury. He is week-to-week as we enter the second half of the season.

· He currently has a streak of nine straight games with a reception dating back to Week Nine of the 2021 season. Seven of those games have featured multiple grabs.

• His career ledger includes 27 receptions for 283 yards (10.5 ypr), with both career touchdowns coming against Idaho (76 yards, 2021; 43 yards, 2022).

· With a blocked punt during the 2021 season versus Idaho, Barner is a part of the special teams unit that has at least one blocked kick in each of special team's coordinator Kasey Teegardin's seasons in charge of the unit.

· Barner was his conference defensive player of the year as a senior in high school.

· Behind Barner are a pair of redshirt freshmen in James Bomba and Aaron Steinfeldt, while true freshmen Brody Foley and Ryan Miller enter as heralded recruits.

• Bomba is an Indiana legacy, as his father, Matt Bomba (1990-92), and grandfathers, Brad Bomba (1954-56) and Bob Van Pelt (1964-66), all lettered in football at IU. His mother, Kelly, an executive associate athletic director for the Hoosiers.

 Bomba and Steinfeldt each made their first career catches versus Western Kentucky in Week Three.

• Bomba went to Bloomington South High School and was a two-time all-state pick who joined the team as a walk-on in 2021 and earned a scholarship in 2022.

· Steindeldt is a Bloomington North product and earned allstate honors twice as a prep standout. He was the Indiana Football Coaches Association Mr. Football positional winner as a senior

• The 6-foot-5, 245-pounder made his first career start against Michigan on Homecoming.

• A three-sport all-conference performer that also earned honorable mention all-state honors in basketball.

• He appeared in one game during his true freshman season, the series finale at Purdue.

\* - Varsity letter earned

## **OFFENSIVE LINE**

• Redshirt sophomore Mike Katic (6-4, 312) was named IU's 2020 Offensive Newcomer of the Year after starting four games at left guard with six appearances overall during his redshirtfreshman season

• After earning a starting spot in 2020, Katic has started 19 of his 21 career appearances. Of his 19 starts, 17 have come at right guard and two at center. He made his first career start at center at Nebraska (Oct. 1). He missed three games during the 2021 season.

• Zach Carpenter (6-5, 320) joined the program as a transfer from the University of Michigan and participated in spring ball prior to the 2021 season.

· After appearing in five games with two starts during his two seasons at Michigan. Carpenter has nine appearances and six starts over the last two seasons at IU.

• He started the first two games of 2022 at center, injured his hand prior to the Western Kentucky game and returned at left guard at Nebraska and against Michigan.

• A top-50 defensive lineman coming out of high school, Caleb Murphy moved to center during fall camp and made his first collegiate start versus Western Kentucky at center.

• Murphy had played in 12 career games as a part of the field goal and extra point protection teams. He started two games at center for the injured Zach Carpenter and has four appearances in 2022.

• The NFL features four former Hoosiers in Dan Feeney (6th season; New York Jets), Caleb Jones (1st season; Green Bay), Wes Martin (4th season; Washington) and Rodger Saffold (13th season; Buffalo).

## **OFFENSIVE LINE (21)**

No.	Name	Ht.	Wt.	Yr.	State
50	Carpenter, Zach *	6-5	300	JrR	Ohio
51	Hanna, Parker	6-5	300	Sr.+	Texas
53	Fiacable, Vinny	6-4	304	FrR	Ind.
54	Greer, Jack	6-3	303	Fr.	Ind.
55	Murphy, Caleb *	6-4	295	SoR	Ind.
56	Katic, Mike **	6-4	310	JrR	Pa.
58	Bradberry, Chris	6-6	295	SrR+	Calif.
61	Tamis, Ricky	6-3	290	JrR	Fla.
62	Knight, Cameron *	6-3	295	SoR	Ind.
65	Smith, Carter	6-5	293	Fr.	Ohio
67	Benson, Kahlil	6-6	312	SoR	Miss.
69	Schulz, Peter	6-2	245	JrR	Mich.
70	Haggard, Luke **	6-7	305	Sr.+	Calif.
71	Holtz, Randy **	6-7	325	SoR	Ind.
72	Moore, DJ	6-5	320	Fr.	Ind.
73	Weaver, Tim **	6-6	306	JrR	Pa.
74	Lynch, Bray	6-5	290	Fr.	Texas
75	Wiginton, Luke	6-5	307	SoR	Ind.
76	Bedford, Matthew ***	6-6	310	Sr.	Tenn.
77	Sales Jr., Joshua *	6-6	310	FrR	Ind.
79	Williams, Max	6-6	300	Fr.	Ind.

• A three-year starter at center, Rod Carey returned to Bloomington as a quality control coach in 2022 and moved into the role of run game coordinator/offensive line coach after week six

· Carey spent 10 seasons as an FBS head coach with seven years at Norther Illinois and three at Temple. His time at NIU featured a trip to the 2013 Orange Bowl.

offensive line upon his arrival in Bloomington and has started 28 of 29 career games played for the Cream and Crimson.

• IU's 2019 Offensive Newcomer of the Year, Bedford has made nine starts at right tackle, eight starts each at right guard and left tackle and three starts at left quard.

• Bedford started the 2022 season opener, but will miss the remainder of the season due to injury. Graduate transfer Parker Hanna - a four-year starter at West Texas A&M - has started the last five games at right tackle.

• An honorable-mention All-Big Ten pick as a junior, Bedford saw 475 snaps in pass protection during the 2021 season and allowed just 20 total pressures for a 97.6% pass blocking efficiency rating from Pro Football Focus.

• Luke Haggard (6-7, 305) gained 30 pounds in the 2021 offseason after he started all six games he appeared in at left tackle in his FBS debut in 2021.

• Haggard was rated as the No. 9 NFL Draft offensive tackle prospect by Pro Football Focus during the 2022 offseason.

• A senior out of Santa Rosa (Calif.) Junior College, Haggard was a team captain and an All-Bay 6 conference selection during his two years at junior college.

\* - Varsity letter earned



· Senior Matthew Bedford planted roots on the Indiana

## **SPECIALISTS**

## PLACE KICKERS (3)

Name	Ht.	Wt.	Yr.	State
Freeman, Chris**	6-2	192	SoR	Ind
Campbell, Charles***	5-9	175	SrR	Tenn
Quintero, Alejandro	6-1	195	So.	Texas
	Freeman, Chris** Campbell, Charles***	Freeman, Chris**6-2Campbell, Charles***5-9	Freeman, Chris**         6-2         192           Campbell, Charles***         5-9         175	

## **PUNTERS (2)**

No.	Name	Ht.	Wt.	Yr.	State
94	Evans, James*	6-1	218	So.	NZ
96	Quintero, Alejandro	6-1	195	So.	Texas

## LONG SNAPPERS (3)

No.	Name	Ht.	Wt.	Yr.	State
81	Robinson, Kurtis	6-3	185	R-Fr.	Ga.
95	Wracher, Sean***	6-4	208	Sr.	Ohio
97	Wellmann, Jake	6-1	215	SoR	Ind.

• Special teams coordinator Kasey Teegardin is in his third season and has helped turn the unit into one of the more consistent in the Big Ten.

· Teegardin's units have blocked at least one kick in each of his three seasons as the corps leader. The ledger includes eight blocked kicks: three field goals, four punts and one extra point.

Two of those blocks have come during the 2022 season, both field goals. The Hoosiers got a hand on an overtime kick versus Western Kentucky (Jaylin Williams) and Michigan (James Head Jr.).

• Place kicker Charles Campbell continues his move up the kicking record books in 2022. He sits No. 8 on the career field goals made charts at 34 successful tries.

· His 161 career points are No. 18 all-time at Indiana, just three points away from the duo of Stephen Houston (164; 2010-13) and Bryan Robertson (164; 2001-04).

· Campbell owns five career games - two in 2022 - with at least three made field goals. Those games include Western Kentucky (4-for-4, 2022), Illinois (3-for-3, 2022), Michigan State (3-for-4; 2021), at Western Kentucky (4-for-4; 2021) and at Rutgers (3-for-3; 2020).

· His 13-point effort versus WKU marked his fourth career double-digit point game: Western Kentucky (13: 2022), Illinois (11. 2022), at Western Kentucky (15; 2021) and at Rutgers (13; 2020).

• He was Phil Steele's first-team All-Big Ten kicker in 2020 after he won the starting role during camp and connected on 10-of-11 field goals (90.9 percent) and all 25 extra points.

• The Jackson, Tennessee, native led the conference in field goal percentage (No. 9 nationally), finished third in field goals made and scoring per game among kickers (6.9), and tied for sixth in scoring per game among all players.

 Campbell made all three of his attempts from 50-plus yards in 2020 to become the second Hoosier to record three 50-yarders in one season (Pete Stoyanovich, 1988).

· The redshirt senior is No. 2 in IU history with four 50-yarder field goals in his career (Stoyanovich, 6). His makes came against Western Kentucky (2022), at Maryland (2021) and vs. Ole Miss (2; 2020).

· His 53-yarder versus Ole Miss in the Outback Bowl set an Indiana and Outback Bowl record and shares No. 3 in school history. His 55-yard make at Maryland is tied for No. 2 in program history.

· Campbell is a three-time Groza Star of the Week: a three field goal performance versus Rutgers (2020) and a programrecord-tying four made field goals against Western Kentucky in 2021 and 2022.

 Campbell was a U.S. Army All-American and kicked in the 2018 U.S. Army All-American Bowl out of University School of Jackson.

• Sophomore James Evans took over the reins at punter in 2021 after he enrolled in 2021 spring classes and participated in practice after committing to Indiana sight unseen in person.

 In 2022, Evans ranks No. 4 in the B1G and No. 21 nationally in punting average at 44.7 yards per punt. The IU record for a season is 44.8 ypp by Drew Hagan in 1999.

• He trained under Nathan Chapman and John Smith at Prokick Australia and hadn't played a down of American football or visited the United States prior to his arrival in Bloomington.

• Sean Wracher earned third-team All-Big Ten honors from Phil Steele in each of his three seasons on campus and is a Patrick Mannelly Award watch list member entering 2022.

· He has started all 38 games since stepping foot on campus and has snapped for all-league kickers Justus (2019) and Campbell (2020), and a Ray Guy Award semifinalist in Whitehead (2020).

• The Akron, Ohio, native was a Kohl'sKicking.com five-star prospect and ranked the No. 1 long snapper nationally by Kornblue Kicking.

## \* - Varsity letter earned



11

GAME SEVEN // 🔱 👁 M

## LINEBACKERS

LINEBACKERS (11)

No.	Name	Ht.	Wt.	Yr.	State
4	Jones, Cam ****	6-3	228	Sr.+	Tenn.
5	Jennings Jr., Bradley	6-1	222	SrR+	Fla.
8	Casey, Jared	6-3	215	JrR	Ky.
14	Turner, Kaiden	6-2	223	Fr.	Ark.
27	Trueblood, Xavier	5-11	215	SoR	Ind.
34	Utzinger, Jeff	6-2	222	Fr.	Ind.
43	Hohlt, Matt*	6-2	222	FrR	Ind.
44	Casey, Aaron ***	6-2	228	SrR	Ga.
46	Jones, Isaiah	6-2	220	Fr.	Ohio
48	Tallen, Sam	6-2	210	Fr.	.

• There is no drop off at linebacker due to the departure of **Micah McFadden** to the NFL, as **Cam Jones** is back for his final collegiate season as the anchor of the IU defense and leads the Big Ten and is No. 7 nationally in tackles per game (10.8).

• Jones piled up 54 tackles over the first five games, the most by an IU defender since at least 2005. He missed the sixth game due to injury and will miss several weeks.

• Jones started off 2022 with his first career double-digit tackle effort, as he racked up 12 tackles - six solo - and added a firstquarter sack and fumble recovery versus Illinois.

• He racked up 13 tackles against Western Kentucky - seven solo - with 1.0 tackle for loss. He forced a fourth-quarter fumble that **Myles Jackson** recovered and led to an IU field goal.

• At Cincinnati and Nebraska, Jones piled up 11 stops each to lead the team.

• An honorable-mention All-Big Ten pick in 2020, a three-time team captain, and Academic All-Big Ten selection, started his career at the husky position, but has appeared in 34 games at linebacker since moving in 2019.

• He made his first career start in the 2020 opener and win over No. 8 Penn State, where he made a then-career-best seven stops, one for loss, and matched a then-career-high with six solos.

• In 2021, Jones nearly doubled his career high in single season tackles with 64 after back-to-back 35-stops seasons in 2019 and 2020.

• Jones' 10 career takeaways are tied for the most among IU defenders with **Tiawan Mullen**. His takeaway ledger includes five forced fumbles, three fumble recoveries and two interceptions.

 His 208 career tackles are the most on the team, rank No. 6 among active Big Ten defenders and No. 5 among active B1G linebackers (top five below).

Jack Campbell, Iowa	240
Mariano Sori-Marin, Minnesota	218
Seth Benson, Iowa	214
Luke Reimer, Nebraska	209
Cam Jones, Indiana	208
Jacoby Windmon , Michigan State	195

• Aaron Casey dons the iconic No. 44 this season in honor of IU legend *George Taliaferro*, who was the first African American drafted by an NFL team.

• With his public financial management degree already complete, Casey earned the second starting linebacker spot after 33 appearances and one starts entering the season.

• In just three games in 2022, Casey surpassed his career tackles for loss total entering the season (5.5) with 6.0.

• His first double-digit tackle game at Cincinnati (10 tackles) pushed his season total to 31 stops. That four-game total in 2022 surpassed his single-season career high of 25 in 2021.

• Casey had played in every game of his career since his 2018 redshirt season with 45 tackles and 5.5 for loss entering the season.

• Transfers **Jared Casey** and **Bradley Jennings Jr.** add depth to an otherwise young corps.

• Casey played three seasons at Kentucky before arriving in Bloomington, where he appeared in 27 games with 30 tackles.

• Jennings Jr. is in his fifth season of college football with 41 games played and 98 tackles in a career that began at the University of Miami.

• In his first start for the Cream and Crimson, Jennings Jr. piled up his first double-digit tackle game against Michigan with 13 stops - six solo.

\* - Varsity letter earned



GAME SEVEN 🖊 🛡 M

## **DEFENSIVE LINE**

 While the defense returns the most experience on the team, the defensive line brought back 115 career games played at Indiana and 172 collegiate appearances entering the year.

• Along with three-year letterwinner and 2019 honorable mention All-Big Ten pick **Demarcus Elliott, Sio Nofoagatoto'a** (three letters) and **James Head Jr.** (four letters) have played their fair share of football.

• Elliott has started 36 of the 39 games in which he has appeared since his arrival in Bloomington from Garden City (Kan.) Community College in 2019, the most starts on the team.

• With his media degree in hand, Head Jr. has appeared in 40 games with 20 starts.

• Limited to just seven games due to injury in 2021, Head has produced 58 tackles in his 39 appearances with 10.0 tackles for loss in his career.

• The Miami native produced a sterling career at Southridge High School, where he finished with 250 stops, 47 for loss and 45 sacks.

• Nofoagatoto'a was born in New Zealand and lived there until 2008, when he moved to American Samoa. He relocated to Australia in 2015, before attending his final two years of high school at Clearwater (Fla.) Academy International.

• He is the first Hoosier from American Samoa since offensive lineman *Pita Elisara* (1998-99).

• Even some of the new faces on the line entered the 2022 season with extensive experience in the college game, with transfer student-athletes **LeDarrius Cox** (Ole Miss), **Patrick Lucas Jr.** (Ole Miss) and **JH Tevis** (Cal) all appearing in double-digit games prior to arriving on campus.

 Tevis had the most experience with 21 career games at Cal, where he earned honorable-mention All-Pac 12 once during his three seasons.

 His 2021 season featured 37 tackles, 5.5 for loss and one sack on his way to earning postseason honors from the Pac 12.

• Cox and Lucas Jr. appeared in 13 and 11 games, respectively, during their two seasons on the defensive line together at Ole Miss.

• The true freshman trio of Nick James, J'Mari Monette and Venson Sneed Jr. are among those that impressed during fall camp.

• Two of those three (James and Sneed) enrolled early and participated in spring classes and practice.

 James was among the top recruits nationally with a No. 229 ranking nationally per ESPN out of IMG Academy. A native of Alabama, he spent his first two prep seasons at Prattville High School.

• Monette was a part of the Louisiana High School Athletic Association 5A state runner up squad Alexandria High School.

 Sneed is another four-star prospect that was among the top-30 defensive end prospects, while he also participated in basketball and weight lifting at Winter Park (Fla.) High School.

\* - Varsity letter earned

## CORNERBACKS

• The cornerbacks room features **Tiawan Mullen** (1st team) and **Jaylin Williams** (2nd team), the first cornerback duo in Indiana history to earn All-Big Ten honors in the same season during the 2020 campaign.

 Mullen, who allowed just 14 completions in 2020, earned first-team All-America accolades from the Football Writers Association of America, the first cornerback in school history to collect first-team recognition and just the second (Tim Wilbur, 2nd team in 1980) to achieve All-America status.

 The Fort Lauderdale, Florida, native was the program's first cornerback to secure first-team all-conference honors since *Tracy Porter* in 2007.

• For the third straight season, Mullen finds himself on the preseason watch list for the Bednarik Award, as he tied for No. 1 on the team with 10 career takeaways (4 interceptions, 4 forced fumbles, and 2 fumble recoveries), with **Cam Jones**.

 In the 2020 victory at Michigan State, Mullen recorded the first two interceptions of his career to mark the first multi-pick game at IU since *Jonathan Crawford* vs. Purdue in 2016.

• Along with his 2020 All-America honors, Mullen wsa a Freshman All-American (247Sports, The Athletic) and honorable-mention All-Big Ten in 2019.

 His older brother, Trayvon, played cornerback at Clemson University (2016-18) and is a member of the Las Vegas Raiders, and his cousin (mother's side), Lamar Jackson, played at Louisville (2015-17) and is the Baltimore Ravens quarterback.

• **Trevell Mullen** joins his older brother on the Indiana roster this season after a standout prep career that earned him a top-200 national ranking from ESPN and Rivals while at Coconut Creek High School in Fort Lauderdale, Florida.

• Williams, a senior out of Memphis, is the team's active leader in interceptions (6) and ranks No. 2 on the team in career games played (49).

• His seven career takeaways are tied for No. 3 on the team with **Bryant Fitzgerald**, and behind Jones (10) and Mullen (10). His 134 career stops are No. 4 on the team, as well.

• He opened 2020 with INTs in three-consecutive games and finished with four overall, which tied for the team lead, ranked third in the Big Ten, and shared eighth nationally.

• After missing the final 10 games of the 2021 season due to injury, redshirt sophomore **Christopher Keys** has moved his way up the depth chart in 2022.

• The No. 15 prospect in Mississippi and No. 46 cornerback nationally by 247Sports, Keys has piled up nine tackles and one pass breakup in five appearances in 2022.

• Redshirt sophomore **Lem Watley-Neely** and Alabama transfer **Brylan Lanier** add depth to a position that was ravaged with injury in 2021.

• Watley-Neely has eight appearances under his belt in his third season on campus. An all-state pick from Harper Woods (Mich.) High School, he played nine different positions in his senior season and hauled in three interceptions.

• It doesn't get more Alabama than Lanier, who attended Paul W. Bryant High School in Tuscaloosa and then walked on for the Crimson Tide in 2021. He received his redshirt season prior to transferring to Indiana.

\* - Varsity letter earned

#### **CORNERBACKS (10)** Wt. Yr. State No Name Ht Monds III, James Fla. 2 5-11 182 Fr. 3 Mullen, Tiawan \*\*\* 5-10 180 Sr. Fla. 7 Keys, Christopher \*\* 6-0 183 So.-R Miss. Lanier, Brylan 9 6-1 182 Fr.-R Ala. 12 Watley-Neely, Lem \* 6-0 180 So.-R Mich. 13 Mullen, Trevell 160 Fr. Fla. 5-11 22 Sharpe, Jamari 187 Fr. Fla. 6-1 Williams, Jaylin \*\*\*\* 188 23 6-0 Sr.+ Tenn. 29 Zaccheo, Liam 6-0 185 So.-R Fla. 35 Stewart, Aaron 5-11 175 Fr. Ind





## SAFETIES

## SAFETIES (14)

No.	Name	Ht.	Wt.	Yr.	State
1	Matthews, Devon ****	6-2	205	Sr.+	Fla.
15	Dunnam, Phillip	6-1	180	Fr.	Fla.
16	Grier, Jordan *	6-0	202	So.	Ga.
17	Haynes, Jonathan *	5-11	200	Gr.+	Miss.
19	Sanguinetti, Josh ***	6-1	190	JrR	Fla.
20	Moore, Louis	6-1	190	Jr.	Texas
21	Pierre, Noah ****	5-11	180	SrR	Fla.
24	Bonds, Bryson **	6-1	204	SoR	Texas
30	Evans, Mitchell	5-11	190	Fr.	Ind.
31	Fitzgerald, Bryant ****	6-0	205	SrR+	Ind.
33	Hole, Connor	5-11	180	SoR	Ind.
36	Grieser, Nicholas *	6-0	190	JrR	Ind.
38	Pearce, Drew	5-11	187	FrR	Ind.
39	Finley, Patrick	6-0	186	SoR	Ind.

• Big Ten football is nothing new for **Justin Jones**' group in 2022, as the room returns seven letterwinners on the back end.

• A 2020 third-team All-Big Ten selection, **Devon "Monster" Matthews** handles strong safety duties for the fourth straight season. His 46 career games played are tied for No. 5 on the team (**Alfred Bryant**).

• In nine games last season, Matthews racked up 54 tackles, 4.0 tackles for loss and hauled in one interception. He also missed three games due to injury.

• His 182 tackles rank No. 2 on the current team, behind **Cam Jones**' 208 stops.

• Versus Michigan, Matthews came up with this fourth career interception - three coming against the Wolverines. He picked off a UM quarterback in 2022, 2021 and 2020, while grabbing a 2018 interception versus Ohio State.

 A Jacksonville, Florida, native, Matthews earned the nickname "Monster" as an 8-year old defensive end when he knocked a quarterback's helmet off on a sack.

• Noah Pierre was one of the unsung heroes on the back end of the 2021 defense with six starts in 12 appearances in a multitude of spots on the defense and moved to Husky in 2022.

• Pierre came up with one of the bigger defensive plays against Western Kentucky in 2022 with a solo sack and forced fumble to force a third-and-long in overtime prior to the blocked field goal.

• His 35 tackles in 2021 were 7x his career total (7 in 19 games) and he added his first career interception against Michigan State (10/16/21) in his first career start.

• Josh Sanguinetti missed four games due to injury in 2021, but was productive on the back end in his eight appearances - two starts - with 17 stops and one interception.

• Sanguinetti got the first interception of the 2022 season with a diving interception to stop an Illinois scoring threat inside the IU 30 yard line.

 Bryant Fitzgerald leads all Hoosiers with 51 games played, which includes 29 starts overall (20 at husky).

 $\bullet\,$  Fitzgerald's seven career takeaways are tied for No. 3 among IU defenders.

• Fitzgerald owns 165 career tackles, which sits No. 3 on the team, just behind **Cam Jones** (208) and **Devon Matthews** (182).

• With 10 stops against Western Kentucky, Fitzgerald posted his first career double-digit tackle game.

• He led the team with three interceptions during his redshirt freshman season, a total that was tied for the most among freshmen in the Big Ten and No. 7 nationally.

• After using his graduate transfer in 2021, **Jonathan Haynes** returns for his fourth season of Division I football (two at Ole Miss) after missing most of the 2021 campaign with injury.


• Haynes has appeared in 28 career games - four in 2021 - with 97 career tackles and two career interceptions.

• Newcomers in true freshman **Phillip Dunnam** and junior college transfer **Louis Moore** add depth on the back end after strong fall camp showings.

 The No. 40 safety nationally by ESPN, Dunnam played on both sides of the ball at North Miami (Fla.) Beach Senior High School and athleticism runs in the family. Cousins E.J. Biggers (cornerback) and Louis Delmas (safety) both played in the NFL and his uncle, Udonis Haslem, is a 19-year veteran in the NBA.

 A two-way player while at Navarro (Texas) College the last two seasons, Moore appeared in 16 games. He caught 48 passes as a wide receiver over two seasons and posted 18 tackles as a sophomore playing safety.

• Moore logged his first career sack and forced a fumble that was recovered in the end zone for a touchdown at Nebraska.



Wt.

225

251

190

245

237

250

Ht.

6-5

6-2

6-3

6-2

6-2

6-2

Yr.

Fr.

So.-R

R-Fr.

Fr.

Fr.-R

Sr.-R+

State

Ind.

Ga.

Ind.

Fla.

Ind.

Texas

BULLS (5)

No. Name

0

10

37

40

45

92

McCullough, Dasan

Thomas Jr., Richard

Jackson, Myles

Schott, Jackson

Turvy, Andrew

Bryant, Alfred \*

0	U	TS	D	Ξ	$\overline{V}$	Ε	3	4	CK	( :	:	S	(	В	U	Π	LS	5

• The highest rated prospect to sign with Indiana, **Dasan McCullough** has already made an impact during his true freshman season on campus after starring as a senior at Bloomington South High School.

 Pro Football Focus has McCullough tied as the national leader among true freshmen in tackles for loss or no gain and defensive stops (solo tackle or sack that leads to an offensive failure). He also ranks No. 2 in sacks (4) and No. 5 in total pressures (11) among true freshmen.

• In his first career game versus Illinois, McCullough chipped in six tackles - a total that led all B1G true freshmen defenders. His first stop came on special teams and he added a combined tackle for loss with **JH Tevis** in the fourth quarter.

• Game two of his career featured five tackles, each of them going for a loss or no gain against Idaho. He posted a solo sack and added two combined sacks to log the top pass rushing grade among true freshman in the FBS during Week Two. His 2.0 sacks were tied for the most in the FBS among true freshmen during the week.

• A consensus four-star recruit, McCullough was rated as the 40th prospect and No. 4 outside linebacker nationally, and the No. 1 prospect in Indiana by ESPN.

• He played his first three prep seasons at Blue Valley High School in Kansas, while his father, Deland, was a part of the Kansas City Chiefs coaching staff.

• After playing in 28 games during his first three seasons on the field, redshirt senior **Alfred Bryant** took over the starting role at the program's hybrid BULL position.

• After starting 15 straight games dating back to 2021, Bryant sits tied for No. 5 on the team with 46 career appearances (**Devon Matthews**).

• A career-high 26 tackles in 2021 is close to being eclipsed just six games into 2022. The Fresno, Texas, native has 21 stops thus far in 2022, including his first career sack at Cincinnati.

• UCLA transfer **Myles Jackson** enrolled in the spring to attend classes and participate in spring practice and add another veteran for the group.

• Jackson made his biggest impact to date versus Western Kentucky with an interception in the end zone in the third quarter and a fourth-quarter fumble recovery in the red zone.

• His nose for the football showed again at Nebraska, as he recovered a fumble in the end zone for a touchdown in the second quarter.

• In eight career games at UCLA, Jackson made seven tackles with two for a loss. He also forced one fumble and came away with his first career sack at Arizona on Oct. 9, 2021.

\* - Varsity letter earned

## **RECORD BREAKDOWN**

2022	Allen at IU
Overall         3-2           Big Ten         1-1	29-35 16-30
Day Games	22-27 7-8
Televised Games         3-2           ABC         0-0           Big Ten Network         1-1           ESPN         0-0           ESPN2/ESPNU         0-1           FOX         0-0           FS1         1-0           CBSSN         0-0	28-34 2-8 16-9 0-4 3-4 0-6 5-4 3-0
vs. Ranked Opponents0-0	3-21
Scoring First	18-11 11-24
Leading at the Half         1-0           Trailing at the Half         2-1           Tied at the Half         0-1	25-4 4-28 0-3
Leading after Three Quarters	26-4 3-30 0-1
In Overtime	3-1

2022	Allen at IU
Games decided by 7 or fewer points	11-13
Scoring less than 20 points         0-0           Scoring 20-29 points         1-2           Scoring 30-39 points         2-0           Scoring 40+ points         0-0	2-17 6-13 16-5 5-0
Allowing 10 points or less         0-0           Allowing 11-20 points         1-0           Allowing 21-30 points         2-0           Allowing 31+ points         0-2	9-0 8-3 7-6 5-26
Rushing for less than 100 yards         1-2           Rushing for 100-199 yards         1-0           Rushing for 200-299 yards         1-0           Rushing for 300+ yards         0-0	3-22 18-11 8-2 0-0
Passing for less than 200 yards         1-0           Passing for 200-299 yards         0-2           Passing for 300-399 yards         2-0           Passing for 400+ yards         0-0	8-11 9-16 11-5 1-3
Totaling less than 300 yards total offense.       0-1         Totaling 300-399 yards total offense.       1-1         Totaling 400-499 yards total offense.       2-0         Totaling 500+ yards of total offense.       0-0	2-13 7-13 14-8 6-1

2022	Allen at IU
Allowing less than 100 yards rushing0-1 Allowing 100+ yards rushing3-1	13-5 16-30
Allowing less than 300 yards total offense0-0 Allowing 300+ yards total offense	12-2 17-33
Having one 100-yard rusher.       1-0         Having two 100-yard rushers.       0-0         Opponent having a 100-yard rusher       2-1	12-4 1-0 8-15
No turnovers         0-0           1-3 turnovers         3-2           4+ turnovers         0-0	8-2 21-29 0-4
No takeaways         1-0           1-2 takeaways         1-2           3+ takeaways         1-0	5-9 14-21 10-5
Winning in turnover margin       2-1         Losing in turnover margin       1-1         Tied in turnover margin       0-0	18-7 7-20 4-8
More than 30:00 of possession0-0 Less than 30:00 of possession3-2	19-11 10-24





## **BIG TEN BRIEFING**

## **B1G STANDINGS**

	B1G	PCT.	H	Α	DIV	STREAK	OVERALL	PCT.	HOME	AWAY	NTRL	STREAK
Michigan	3-0	1.000	1-0	2-0	2-0	W3	6-0	1.000	4-0	2-0		W6
Ohio Štate	3-0	1.000	2-0	1-0	2-0	W3	6-0	1.000	5-0	1-0		W6
Penn State	2-0	1.000	1-0	1-0		W2	5-0	1.000	3-0	2-0		W5
Indiana	1-2	.333	1-1	0-1	0-1	L2	3-3	.500	3-1	0-2		L3
Maryland	1-2	.333	1-1	0-1	1-1	L1	4-2	.667	3-1	1-1		L1
Rutgers	0-3	.000	0-2	0-1	0-1	L3	3-3	.500	1-2	2-1		L3
Michigan State	0-3	.000	0-2	0-1	0-2	L3	2-4	.333	2-2	0-2		L4
WEST DIVI	SION											
	B1G	PCT.	Н	Α	DIV	STREAK	OVERALL	PCT.	HOME	AWAY	NTRL	STREAK
Illinois	2-1	.667	1-0	1-1	2-0	W2	5-1	.833	4-0	1-1		W4
Purdue	2-1	.667	0-1	2-0	1-0	W2	4-2	.667	2-1	2-1		W3
Nebraska	2-1	.667	1-0	1-0	0-1	W2	3-3	.500	2-2	1-0	0-1	W2
Northwestern	1-1	.500		0-1	1-0	L1	1-5	.167	0-4	0-1	1-0	L5
Minnesota	1-1	.500	0-1	1-0	0-1	L1	4-1	.800	3-1	1-0		L1
lowa	1-2	.333	0-1	1-1	0-1	L2	3-3	.500	2-2	1-1		L2
Wisconsin	0-2	.000	0-1	0-1	0-1	L2	3-3	.500	2-2	1-1		W1

## THIS WEEK IN THE B1G

Saturday, Oct. 15		
Penn State at Michigan	Noon	FOX
Minnesota at Illinois	Noon	BTN
Maryland at Indiana	3:30 p.m.	ESPN2
Wisconsin at Michigan State	4 p.m.	FOX
Nebraska at Purdue	7:30 p.m.	BTN

IDLE: Iowa, Northwestern, Ohio State, Rutgers

## All Times ET

## **NCAA/BIG TEN RANKINGS SUMMARY**

TEAM RA	NKING	GS				IND	IVIE	DUAL	RANKINGS				
OFFENSE 3rd Down Conversion Pct 4th Down Conversion Pct Completion Percentage First Downs Offense Passing Offense Passing Offense Passing Yards per Completion Red Zone Offense Sacks Allowed Scoring Offense Tackles for Loss Allowed Team Passing Efficiency Total Offense	NCAA 61 128 120 51 61 88 40 115 109 124 113 98 118 123 97	<b>B1G</b> 9 13 14 6 9 10 5 13 11 13 14 11 14 13 11	<b>TOTAL</b> .404 .182 .525 131 4 6 266.2 10.3 .739 90.8 3.17 24.3 7.33 104.02 357	<ul> <li>OFFENSE All Purpose</li> <li>Completion Percentage Completions Per Game Passing Efficiency Passing Yards Passing Yards Passing Yards Per Game Passing Yards per Completion Receiving Yards Receiving Yards Per Game Receiving Yards Per Game Receptions Per Game</li> </ul>	Josh Henderson D.J. Matthews Jr. Cam Camper Cam Camper Cam Camper Emery Simmons	NCAA 99 190 114 7 117 53 18 24 108 158 158 41 19 11 176	<b>B1G</b> 14 18 14 2 13 5 3 4 13 15 15 5 3 2 21	<b>TTL</b> 91.4 76.17 0.525 25.83 104 9 1,597 266.2 10.3 2 2 457 91.4 7 3.7	<ul> <li>RANKINGS</li> <li>DEFENSE Forced Fumbles Fumbles Recovered</li> <li>Interceptions Per Game Passes Defended Sacks</li> <li>Solo Tackles Tackles For Loss Total Interceptions Tackles Per Game</li> </ul>	NAME Noah Pierre Myles Jackson Cam Jones Noah Pierre Jaylin Williams  Dasan McCullough Noah Pierre Aaron Casey  Cam Jones Aaron Casey Bryant Fitzgerald	86 35  7 97 205	4 5 5 5  6 11 1  1 12 19	<b>TTL</b> 0.33 2 1 1 1 1   0.67 0.5 5.0  10.8 7.5 6.3
DEFENSE 3rd Down Conversion Pct Defense 4th Down Conversion Pct Defense Defensive TDs First Downs Defense Fumbles Recovered Passes Intercepted Passing Yards Allowed	NCAA 100 5 33 95 30 52 118	<b>B1G</b> 12 2 3 11 3 8 13	<b>TOTAL</b> .430 .143 1 131 5 5 282.2	Rush Yards Per Carry Rushing TDs Rushing Yards Rushing Yards Per Game Total Offense Yards per Pass Attempt Yards per Reception	Shaun Shivers Shaun Shivers Shaun Shivers Shaun Shivers Connor Bazelak Connor Bazelak	112 79 80 90 65 117	15 9 11 11 5 14	4.35 4 370 61.7 244.3 5.41		Devon Matthews Bradley Jennings J Tiawan Mullen Jaylin Williams	360 r 382 453 482	31 34 41 47	5.2 5.0 4.7 4.6
Red Zone Defense Rushing Defense Scoring Defense Team Passing Efficiency Defense Team Sacks Team Tackles for Loss Total Defense	26 73 98 115 46 34 108	7 11 14 13 5 3 12	.750 146.3 30.5 155.56 2.33 6.5 428.5	SCORING Points Responsible For Points Responsible For Per Game Scoring Total Points Scored	NAME Connor Bazelak Charles Campbell Connor Bazelak Charles Campbell Charles Campbell	NCAA 85 198 102 119 99	13 25 15 14 13	<b>TTL</b> 56 40 9.3 6.7 40	SPECIAL TEAMS Blocked Kicks Combined Kick Returns Field Goal Percentage Field Goals Per Game Kickoff Return TDs	NAME  Jaylin Lucas Charles Campbell Charles Campbell 	 124 45 20 	 12 3 1	TTL  111 0.818 1.5 
SPECIAL TEAMS Blocked Kicks Blocked Kicks Allowed Blocked Punts Blocked Punts Allowed Kickoff Return Defense Kickoff Returns Net Punting Punt Return Defense Punt Returns	NCAA 12 110  98 51 87 82 109 115	<b>B1G</b> 2 14  11 8 9 13 14 12	<b>TOTAL</b> 2 2 1 18.71 18.7 38.11 11.77 4.5	Total Touchdowns	Shaun Shivers Josh Henderson	77 144	9 15	5 4	Kickoff Returns Punt Return TDs Punt Returns Punting	  James Evans	  21		  44.7
TEAM Fewest Penalties Fewest Penalties Per Game Fewest Penalty Yards Fewest Penalty Yards Per Game Time of Possession Turnover Margin Turnovers Gained Turnovers Gained Turnovers Lost Winning Percentage	NCAA 45 38 63 54 130 65 39 86 61	<b>B1G</b> 8 7 8 7 14 8 4 9 8	<b>TOTAL</b> 33 5.5 325 54.17 24:44 Even 10 10 .500										





ILLINOIS FIGHTING ILLINI 2 1 DIC TEN

(5-1, 2-1 BIG IEN)	
Opponent	Time (ET)/Result
Wyoming	W, 38-6
at Indiana *	L, 20-23
Virginia	W, 24-3
Chattanooga	W, 31-0
at Wisconsin *	W, 34-10
lowa *	W, 9-6
Minnesota *	Noon
at Nebraska *	
Michigan State *	
Purdue *	
at Michigan *	
at Northwestern	
	Opponent Wyoming at Indiana * Virginia Chattanooga at Wisconsin * Iowa * Minnesota * at Nebraska * Michigan State * Purdue * at Michigan *

\*-Big Ten game | West Division game in bold

Ĉ	) CINCINNATI <mark>Bearcats</mark> (5-1, 2-0 AAC)			
Date	Opponent	Time (ET)/Result	Date	
S.3	at No. 19 Arkansas	L, 24-31	A.27	
S.10	Kennesaw State	W, 63-10	S.3	
S.17	vs. Miami (Ohio)	W, 38-17	S.10	
S.24	Indiana	W, 45-24	S.17	
0.1	at Tulsa *	W, 31-21	0.1	
0.8	South Florida *	W, 28-24	0.7	
0.22	at SMU *	Noon	0.15	
0.29	at UFC *		0.29	
N.5	Navy		N.5	
N.11	East Carolina *	8 p.m.	N.12	
N.19	at Temple *		N.19	
N.26	Tulane *		N.25	

\*-American Athletic Conference game

MARYLAND TERRAPINS (4-2, 1-2 BIG TEN)

Opponent	Time (ET)/Result
Buffalo	W, 31-10
at Charlotte	W, 56-21
SMU	W, 34-27
at Michigan *	L, 27-34
Michigan State *	W, 27-13
Purdue *	L, 29-31
at Indiana *	3:30 p.m.
Northwestern *	3:30 p.m.
at Wisconsin *	
at Penn State *	
at Ohio State *	
Rutgers *	
	Buffalo at Charlotte SMU at Michigan * Michigan State * Purdue * at Indiana * Northwestern * at Wisconsin * at Penn State * at Ohio State *

\*-Big Ten game | East Division game in bold

WS)

OHIO

O STATE <b>BUCKEYES</b>	
(6-0, 3-0 BIG TEN)	

Date	Opponent	Time (ET)/Result	Date
S.3	No. 5 Notre Dame	W, 21-10	S.2
S.10	Arkansas State	W, 45-12	S.10
S.17	Toledo	W, 77-21	S.17
S.24	Wisconsin *	W, 52-21	S.24
0.1	Rutgers *	W, 49-10	0.1
0.8	at Michigan State *	W, 49-20	0.8
0.22	lowa *	Noon	0.15
0.29	at Penn State *		0.29
N.5	at Northwestern *		N.5
N.12	at Indiana *		N.12
N.19	at Maryland *		N.19
N.26	Michigan *	Noon	N.26

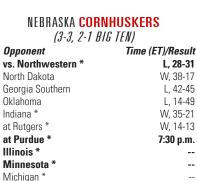
IDAHO VANDALS	
(3-2. 2-0 BIG SKY)	

Opponent	Time (ET)/Result
at Washington State	L, 17-24
at Indiana	L, 22-35
Drake	W, 42-14
at Northern Arizona*	W, 27-10
Northern Colorado *	W, 53-35
at Montana *	2 p.m.
Portland State *	2 p.m.
at Sacramento State *	8 p.m.
Eastern Washington *	2 p.m.
UC Davis*	6 p.m.
at Idaho State *	2 p.m.

\*-Big Sky game

۱ľ

Date S.3 S.10 S.17 S.24 0.1 0.15 0.22 0.29 N.5 N.12 N.19



\*-Big Ten game | West Division game in bold

Wisconsin \*

at lowa \*

R	RUTGERS <b>Scarlet Knights</b> <i>(3-3, 0-3 Big Ten)</i>	
Date	Opponent	Time (ET)/Result
S.3	at Boston College	W, 22-21
S.10	Wagner	W, 66-7
S.17	at Temple	W, 16-14
S.24	lowa *	L, 10-27
0.1	at Ohio State *	L, 10-49
0.7	Nebraska *	L, 13-14
0.22	Indiana *	Noon
0.29	at Minnesota *	
N.5	Michigan *	
N.12	at Michigan State *	
N.19	Penn State *	
N.26	at Maryland *	

\*-Big Ten game | East Division game in bold



MICHIGAN STATE SPARTANS (2-4, 0-3 BIG TEN)

Opponent	Time (ET)/Result
Western Michigan	W, 35-13
Akron	W, 52-0
at Washington	L, 28-39
Minnesota *	L, 7-34
at Maryland *	L, 13-27
at Ohio State *	L, 20-49
Wisconsin *	4 p.m.
at Michigan *	
at Illinois *	
Rutgers *	
Indiana *	
at Penn State *	



## WESTERN KENTUCKY HILLTOPPERS (3-3, 1-1 CONFERENCE USA)

-		
Date	Opponent	Time (ET)/Result
A.27	Austin Peay	W, 38-27
S.3	at Hawaii	W, 49-17
S.17	at Indiana	L, 30-33 (OT)
S.24	FIU*	W, 73-0
0.1	Troy	L, 27-34
0.8	at UTSA *	L, 28-31
0.15	at Middle Tennessee *	3:30 p.m.
0.21	at UAB *	8 p.m.
0.29	North Texas *	3:30 p.m.
N.5	at Charlotte *	Noon
N.12	Rice*	2 p.m.
N.19	at Auburn	
N.26	at Florida Atlantic*	Noon

\*-Conference USA game



---

---

---

4 p.m.

#### MICHIGAN WOLVERINES (G.O. 2. O. RIC TEN)

$\smile$	(D-U, J-U BIG IEN)	
Date	Opponent	Time (ET)/Result
S.3	Colorado State	W, 51-7
S.10	Hawaii	W, 56-10
S.17	Connecticut	W, 59-0
S.24	Maryland *	W, 34-27
0.1	at lowa *	W, 27-14
0.8	at Indiana *	W, 31-10
0.15	Penn State *	Noon
0.29	Michigan State *	
N.5	at Rutgers *	
N.12	Nebraska *	
N.19	Illinois *	
N.26	at Ohio State *	Noon

\*-Big Ten game | East Division game in bold

## PENN STATE NITTANY LIONS (5-0, 2-0 BIG TEN)

Date	Opponent	Time (ET)/Result
S.1	at Purdue *	W, 35-31
S.10	Ohio	W, 46-10
S.17	at Auburn	W, 42-12
S.24	Central Michigan	W, 33-14
0.1	Northwestern *	W, 17-7
0.15	at Michigan *	Noon
0.22	Minnesota *	7:30 p.m.
0.29	at Ohio State *	
N.5	at Indiana *	
N.12	Maryland *	
N.19	at Rutgers *	
N.26	Michigan State *	

\*-Big Ten game | East Division game in bold



## PURDUE BOILERMAKERS (4-2, 2-1 BIG TEN)

	[12,212	
Date	Opponent	Time (ET)/Result
S.1	Penn State *	L, 31-35
S.10	Indiana State	W, 56-0
S.17	at Syracuse	L, 29-32
S.24	FAU	W, 28-26
0.1	at Minnesota *	W, 20-10
0.8	at Maryland *	W, 31-29
0.15	Nebraska *	7:30 p.m.
0.22	at Wisconsin *	3:30 p.m.
N.6	lowa *	
N.12	at Illinois *	
N.19	Northwestern *	
N.26	at Indiana *	

\*-Big Ten game | East Division game in bold

\*-Big Ten game | East Division game in bold

GAME SEVEN 🖊 🔱 🖕 M



## PERSONAL

Born															. Mai	rch 1	4, 1	970
Hometown															New	Cas	tle,	Ind.
Family															\	Vife	- Tra	acy;
				D	)aı	ug	ht	er	s -	۰ŀ	la	nn	al	h (	25) & I	Brittı	ney	(21)
															Son - '	Thon	nas	(23)
<b>High Schoo</b>																New	/ Ca	stle
College							Ν	1a	ra	na	th	na	В	ар	tist Ur	iver	sity,	'92
-																Indi	ana	' <u>0</u> 2

## COACHING EXPERIENCE

Temple Heights High School (Fla.) 1992-94: Head Coach Armwood High School (Fla.) 1995-96: Defensive Coordinator Marion High School (Ind.) 1997: Defensive Coordinator Ben Davis High School (Ind.) 1998-2003: Defensive Coordinator 2004-06: Head Coach Wabash College (11-2) 2007: Special Teams Coordinator/Secondary Lambuth (20-5) 2008-09: Assistant Head Coach/Defensive Coordinator/Linebackers Drake (8-4) 2010: Defensive Coordinator/Linebackers Arkansas State (10-3) 2011: Assistant Head Coach Mississippi (24-15) 2012-14: Linebackers/Special Teams Coordinator South Florida (8-5) 2015: Defensive Coordinator Indiana (29-35 as Head Coach) 2016: Associate Head Coach/Defense 2016-: Head Coach

## **BOWL EXPERIENCE**

2012	GoDaddy.com.
2013	BBVA Compass Mississippi
2013	Music City
2014	Peach Mississippi
2015	Miami Beach South Florida
2016	Foster Farms
2020	Gator Bowl Indiana
2021	Outback Bowl

• The 2020 American Football Coaches Association National Coach of the Year, Tom Allen's 26 wins are tied for the most for an Indiana head football coach over his first six seasons with the program's all-time winningest coach Bill Mallory.

• Named the 2020 Hayes-Schembechler Coach of the Year (Big Ten coaches vote) and the Dave McClain Coach of the Year (Big Ten media vote).

• Joined Mallory (1986, 1987) as the only Hoosier head coaches to earn the honor.

• Received the 2020 Grant Teaff Coach of the Year from the Fellowship of Christian Athletes.

 Became the third IU head coach to be named AFCA National Coach of the Year along with Bo McMillin (1945) and John Pont (1967).

 Allen was also a finalist for the 2020 Paul "Bear" Bryant Coach of the Year Award, the George Munger College Coach of the Year Award, the Dodd Trophy, and the Eddie Robinson Coach of the Year Award

 A 30-year coaching veteran, Allen was named the program's 29th head football coach on Dec. 1. 2016.

• Made his head coaching debut in the 2016 Foster Farms Bowl.

• The New Castle, Ind., native joined Indiana's staff as associate head coach/defense on Jan. 15, 2016, and he promptly went on to become a Broyles Award nominee.

• Allen has strong ties to the Hoosier state as he served as head coach at Ben Davis High School (2004-06), defensive coordinator at Ben Davis (1998-03) and Marion High School (1997), and earned his master's degree from IU (2002).

• Over the past 28 seasons, the teams for which Allen has been a member of the coaching staff have posted a combined record of 251-103 (.713).

## MAKING HISTORY (2020)

 Indiana (6-2, 6-1 B1G) finished the year ranked for a program record 10-consecutive weeks, including a No. 12 final rating from the Associated Press, its highest final ranking since 1967 (No. 4).
 IU played in consecutive January bowl games for the first time

in school history with its invitation to the 2021 Outback Bowl.

• The Hoosiers were ranked in the Top 10 six times, the secondmost in program history behind the 1945 team (9 weeks).

• Indiana collected its first Top-10 ranking in the Nov. 8 AP Poll (No. 10) since Sept. 22, 1969 (No. 10).

 $\bullet$  IU's No. 7 rating (Dec. 13, 20) was its best in the AP Poll since Nov. 27, 1967 (No. 4).

• The Hoosiers three Top-25 victories tied for the third-most in the country and matched the school record (1945).

• Indiana clinched a winning league record in consecutive seasons for the first time since 1987-88 and for the sixth time overall (1967-68, 1944-46, 1936-37).

• IU's six conference wins tied for the most in program history (1967, 1987).

• The Hoosiers 11 Big Ten victories over the 2019-20 seasons tied for the most in a two-year span in school history (1987-88).

 Indiana collected its first win over No. 16 Wisconsin (14-6) since defeating the Badgers in 2001 and 2002, the former coming at Camp Randall Stadium.

• IU recorded its first road victory over a ranked opponent since No. 18 Missouri in 2014, and its first B1G road win over a ranked opponent since No. 22 Michigan State in 2001.

• The Hoosiers matched a program record with five-straight league victories (1967) before losing at No. 3 Ohio State and have won 11 of their last 14, their most successful stretch in conference games in school history.

• Indiana defeated Michigan State, 24-0, to reclaim the Old Brass Spittoon for the first time since 2016 and earn its first win in East Lansing since 2001.

• IU's 38-21 victory over No. 23 Michigan was its first over the Wolverines since 1987.

The Hoosiers 36-35, overtime win against No. 8 Penn State in the season opener was the sixth against a Top-10 opponent in program history, with the last coming at No. 9 Ohio State in 1987.
It marked Indiana's first Top-10 victory at Memorial Stadium since 1967 (No. 3 Purdue).

• IU defeated PSU, U-M, MSU, and UW in the same season for the first time in school history and beat the Wolverines and Spartans in the same year for the first time since 1967.

## BREAKTHROUGH SEASON (2019)

- Guided the Hoosiers to the 2020 TaxSlayer Bowl, the program's first bowl game in the state of Florida.
- Indiana finished with an 8-5 record and a 5-4 Big Ten mark.

• IU reached eight wins for just the eighth time in school history and the first time since 1993, and it finished one win shy of matching the program record set in 1945 and 1967.

The Hoosiers five-conference wins tied for the fourth-most in school history, one off the program record of six (1967, 1987, 2020).
Indiana posted a winning conference mark for the first time since 1993 (5-3) and its first winning season overall since 2007 (7-6).

• On Nov. 10, IU entered the Associated Press Poll (No. 24) for the first time since Sept. 20, 1994, and moved into the Coaches Poll (No. 25) for the first time since Oct. 17, 1994.

## HOOSIER HONORS

 Achieved unparalleled recruiting success. IU's 2022 signing class was the highest rated in program history and finished in the Top 25 nationally, besting the previous top-ranked classes of 2018 and 2019, and included a record eight four-star prospects.

• The 2021 class locked in five of the Top 11 prospects in the state of Indiana.

• Three coaches on Allen's staffs have been candidates for the Broyles Award, including 2020 finalist Kane Wommack and 2019 semifinalist Kalen DeBoer.

• Wommack is currently the South Alabama head coach and DeBoer is the Washington head coach.

 $\bullet\,$  In his four seasons as head coach, 54 Hoosiers have earned All-Big Ten honors.

• Tiawan Mullen became the first cornerback in program history to garner first-team All-America recognition in 2020.

• Wide receiver Ty Fryfogle and linebacker Micah McFadden collected third-team All-America accolades, giving Indiana three All-Americans in the same campaign for the first time since 2007.

• A school record 16 IU standouts received All-Big Ten honors in 2021 and Fryfogle became the first wideout in Indiana history to be named the Big Ten Richter-Howard Receiver of the Year.

• Fryfogle also was one of 11 Biletnikoff Award semifinalists, and Michael Penix Jr. was one of 17 Davey O'Brien Award semifinalists.

• A program record seven Hoosiers, including a school record four first-teamers, earned defensive recognition in 2021.

• Thirteen IU players secured 2017 all-conference honors, including six defenders, which matched 2016's mark.

• Mullen was named a 2019 True Freshman All-American.

 Thirty Hoosiers have been drafted or invited to NFL camps over the last five seasons, including a school-record 11 in 2018.

 Fifteen have worked out over the last four NFL Combines, highlighted by a program-record five in 2018.

• Linebacker Micah McFadden (5th round, New York Giants-2022), safety Jamar Johnson (5th round, Denver-2021), guard Simon Stepaniak (6th round, Green Bay-2020), guard Wes Martin (4th round, Washington-2019), tight end Ian Thomas (4th round, Carolina-2018), and linebacker Chris Covington (6th round, Dallas-2018) have been selected in the NFL Draft.

• Wide receiver Simmie Cobbs Jr., kicker Griffin Oakes, and linebacker Tegray Scales garnered 2017 first-team all-league recognition. Oakes was named the Bakken-Andersen Kicker of the Year.

• Harry Crider became the 10th Hoosier to receive Academic All-America honors in 2021.

• A school-record 39 student-athletes collected Academic All-Big Ten in 2021, and Allen's five-year mark stands at 134.

## PERSONAL

• Tom and his wife, Tracy, have three children, Hannah (25), Thomas (23), and Brittney (21). Thomas was a linebacker for the Hoosiers from 2018-21.

•Earned his bachelor's degree from Maranatha Baptist University (Wis.) in 1992.



## **CRAIG JOHNSON (FIELD)**

Associate Head Coach/Running Backs 1st season at Indiana

• Owns 38 years of coaching experience. including 20 in the collegiate and 18 in the professional ranks

• Mentored five All-Pros, highlighted by 2018 NFL Rookie of the Year Saguon Barkley and three-time Pro-Bowler Chris Johnson. Also tutored 2003 Co-MVP Steve McNair and 2006 Offensive Rookie of the Year Vince Young.

· Worked at three of the current Big Ten institutions: Maryland (1997-98), Northwestern (1992-96) and Rutgers (1986-88). Won back-to-back Big Ten titles while at Northwestern (1995-96).

## **BRANDON SHELBY (FIELD)**

Assistant Head Coach/Cornerbacks 13th season at Indiana

• Brings 17 seasons on the collegiate sideline in 2022, including the last 13 at Indiana.

• In 2020, Tiawan Mullen became the first cornerback in program history to earn first-team All-America honorsand was IU's first first-team All-Big Ten selection since Tracy Porter (2007).

 Jaylin Williams collected second-team all-league recognition in 2020 to mark the first time in program history two cornerbacks received All-B1G honors in the same season.

## WALT BELL (BOOTH)

Offensive Coordinator/Quarterbacks 1st season at Indiana

• Enters 16th season of collegiate coaching in 2022, including three years as a head coach and six more as offensive coordinator.

· In one season as the offensive coordinator at Florida State (2018), the Seminoles ranked No. 2 in the ACC and No. 28 nationally in passing yards per game (270.1).

 In 2012, helped North Carolina win the ACC's Coastal Division and finish No. 14 in the nation in total yards (485.6).

• Spent the last three seasons as the head coach at UMass.

## ADAM HENRY (FIELD)

Co-Offensive Coordinator/Wide Receivers 1st season at Indiana

· Brings 25 years of coaching experience, including 13 in the collegiate and 12 in the professional ranks.

· Coached Pro Bowlers Odell Beckham Jr., Anguan Boldin, Amari Cooper, CeeDee Lamb, Jarvis Landry, and Zach Miller.

• Developed Beckham and Landry at LSU , as the duo became the first pair of receivers in program history to finish with over 1,000 yards in the same year (2013).

 Spent 10 seasons at his alma mater. McNeese State, to begin his coaching career and is a member of the MSU Hall of Fame.

## **ROD CAREY (FIELD)**

Run Game Coordinator/Offensive Line 1st season at Indiana

• A 25-year coaching veteran, with 10 years as a collegiate head coach.

• Reached seven bowl games in 10 seasons

as a head coach, including the 2013 Orange Bowl while at Northern Illinois.

• Won 64 games as a head coach (64-50) at Northern Illinois (2012-18) and Temple (2019-21).

• Tutored seven All-Americans while at NIU, including the first two-time All-American in defensive end Sutton Smith.

## **COACHING STAFF**

**JASON JONES (FIELD)** 

Safeties 3rd season at Indiana

• Enters 20th season on a collegiate sideline.

including 16 seasons with Power 5 programs. · Mentored nine first-team all-conference

honorees and 20 all-league selections, including eight in the SEC and five in the Big 12. Tutored four Jim Thorpe Award semifinalists and one Bronko Nagurksi Award finalist.

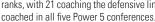
- A member of five conference championship teams and
- coached in 14 bowl games, including two New Year's Six games.
- Two-year starters at Alabama and part of 1999 SEC title team.

## PAUL RANDOLPH (FIELD)

## Defensive Line

1st season at Indiana

 Spent all 24 years in coaching at the college ranks, with 21 coaching the defensive line. Has



· Helped programs to a bowl game on 17 occasions, including nine straight from 2010-2018

• Played 10 seasons in the Canadian Football League (Winnipeg, 1988-95; Montreal, 1996-97). Served two years as a team captain and player-coach in Montreal and won two Grey Cups (1988, 1990) in Winnipeg.

## KASEY TEEGARDIN (FIELD)

Special Teams Coordinator/Outside Linebackers 5th season at Indiana

• Enters 12th season as a collegiate coach.

Kicker Charles Campbell earned 2020 second-

team All-Big Ten honors and punter Haydon Whitehead carded honorable-mention recognition, as Whitehead

was a Ray Guy Award semifinalist.

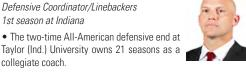
• The Hoosiers finished 2021 tied for first in the country with four blocked punts.

· Hired as the then-youngest defensive coordinator in the NCAA (24 years old) at the University of Charleston in 2010.

## CHAD WILT (FIELD)

collegiate coach.

Defensive Coordinator/Linebackers 1st season at Indiana



• Spent 2020-21 at Big Ten member Minnesota and helped develop a top-10 defense in all four major categories in 2021

• Appeared in 12 bowl games as a coach and posted a 3-0 record versus Navy during his time at Army.

· In two seasons at Maryland, developed three NFL Draft choices on the defensive line, including Yannick Ngakoue and Quinton Jefferson in 2016.

## **KEVIN WRIGHT (FIELD)**

Tight Ends 3rd season at Indiana

• A 20-years coaching veteran with experience in both high school and college. Was a high school head coach for 16 years, along with two seasons as the offensive coordinator at Western Kentucky.

• The 2022 inductee into the Indiana Football Hall of Fame has coached 13 years in the state of Indiana and spent five seasons at IMG Academy in Bradenton, Fla (2015-19).

• Tutored Peyton Hendershot to third-team All-Big Ten honors in 2021, as he left IU as the Hoosiers' tight ends receptions (136) and yardage (1,479) leader, and was No. 2 with 14 touchdowns.

## ATHLETIC PERFORMANCE

## AARON WELLMAN

Senior Assistant AD for Football Performance 3rd season at Indiana

19

 Owns 25 years of experience, including 14 in the Big Ten.

• Led strength and conditioning efforts for 16 years with stints at the Michigan (2011-14), San Diego State (2009-10), and Ball State

(2004-08), in addition to the New York Giants (2016-19).

• Started his career as a graduate assistant at Indiana (1997-98) before being elevated to assistant strength and conditioning coach (1998-2001).

· Earned his degree in exercise science in 1996, added a master's degrees from Indiana in applied sport science (1998) and nutrition science (2009), and his PhD (2018) from Bond University in Queensland, Australia.

• A native of Ligonier, Indiana, was a four-year member of the Manchester (Ind.) University football team.

## **JUSTIN COLLETT**

Athletic Performance Coach 3rd season at Indiana

 Owns five seasons as a college strength and conditioning coach, including stops at two Power 5 programs, Tennessee and Indiana.

- Spent the 2019 campaign as a football strength and conditioning assistant at Tennessee.
- Head strength and conditioning coordinator from 2017-19 at his alma mater, Maryville College.
- · Played offensive line and was a team-captain and allconference pick as a senior.

## JORDAN HICKS

Athletic Performance Coach 2nd season at Indiana

• Owns 13 seasons as a collegiate athletic performance coach, with stops at Kentucky (2009), North Alabama (2010-11), Utah (2012-18) and Utah State (2019-20).

· Served as the director of strength and conditioning at Utah State for the two seasons prior to joining Indiana.

· Assistant director of sports performance at the University of Utah for seven years, where he worked with the football (2012-19) and track and field (2012-14) programs.

• Collegiate defensive end at Southern Illinois (2000-01) and Georgetown (Ky.) College (2002-04). Played for the Tampa Bay Buccaneers and with two NFL Europe franchises.

## **CAMERON JOSSE**

Athletic Performance Coach 3rd season at Indiana

• Owns eight years of experience preparing and managing multiple levels of athletes, including one season at UNC Charlotte where he worked as the associate director of football performance.

• Trained over 40 professional athletes, including NFL, NHL, UFC, and WWE talents.

Played defensive back at Rhode Island (2010-13).

## **DRUE HARRIS**

Athletic Performance Coach

1st season at Indiana

· Enters his third year in the collegiate athletic performance profession, with stops at Grambling, Campbell, Florida State and Hawaii

- · Served as interim director of sports performance at Grambling in the spring of 2022.
- Played football at Army (2015-16) and Colorado State (2017-20).



GAME SEVEN // 🔱 👁 M

6-7

6-6

6-5

6-4

6-4

6-3

6-4

6-6

6-6

6-5

6-6

6-2

6-2

6-1

6-6

6-6

6-5

6-2

6-3

6-4

5-7

5-11

5-9

D.J. Matthews Jr. 5-11 160 Gr.+

305 Sr.+

311 Fr.-R

305 Jr.-R

308 Fr.-R

310 Jr.-R

295 So.-R

295 So.-R

313 Jr.-R

313 So.-R

302 Sr.+

311 Fr.-R

175 Jr.

210 So.

190 Jr

186 Sr.

252 Jr.

251 Fr.-R

246 Fr.-R

202 Jr.

188 So.

224 Jr.-R

212 Sr.-R

186 Sr+

215 Sr.

185 Fr.

OFFENSE

70 Luke Haggard

77 Joshua Sales Jr.

50 Zach Carpenter

53 Vinny Fiacable

62 Cameron Knight

Tim Weaver

67 Kahlil Benson

51 Parker Hanna

10 Andison Coby

18 Javon Swinton

0 Emery Simmons

88 AJ Barner

48 James Bomba

84 Aaron Steinfeldt

19 Malachi Holt-Bennett 6-3

Connor Bazelak

Shaun Shivers

26 Josh Henderson

12 Jaylin Lucas

6 Cam Camper

14 Jack Tuttle

Donaven McCulley 6-5

77 Joshua Sales Jr.

55 Caleb Murphy

56 Mike Katic

LT

LG

C

RG

73

RT

WR

1

WR

7

TE

--0r--

WR

QB

9

RB

2

## **DEPTH CHART**

6-5

6-2

6-5

6-3 315 Sr.+

6-4

6-4

6-2

6-2

6-3

6-2

6-0 199 So.

6-0

6-0

6-2

6-1

6-0

272 Jr.-R

255 So.-R

257 Sr.+

283 Sr.-R

320 Jr.-R

315 Sr.

322 Jr.-R

250 Sr.-R+

230 Fr.

225 Sr.-R

215 Jr.-R

221 Sr.-R+

222 Fr.-R

5-11 176 Sr.-R

185 Sr+

183 So.-R

206 Sr.+

190 Jr.-R

207 Jr.

5-11 202 Gr.+

5-10 181 Sr.

6-1 176 Fr.-R

206 Sr.-R+

DEFENSE DE

DT

DT

BULL

LB

LB

5

CB

7

<u>S</u>

1

S

31

CB

3

9

--0r--

**HUSKY** 

41 Beau Robbins

10 Myles Jackson

6 James Head Jr.

94 Demarcus Elliott

50 Sio Nofoagatoto'a 6-3

51 Patrick Lucas Jr. 6-3

0 Dasan McCullough 6-5

Bradley Jennings Jr. 6-1

91 LeDarrius Cox

92 Alfred Bryant

44 Aaron Casey

8 Jared Casey

43 Matt Hohlt

21 Noah Pierre

16 Jordan Grier

23 Jaylin Williams

24 Bryson Bonds

Christopher Keys

Devon Matthews

Bryant Fitzgerald

17 Jonathan Haynes

Tiawan Mullen

Brylan Lanier

19 Josh Sanguinetti 6-1

47 JH Tevis

SPECIAL TEAMS

80 Chris Freeman

80 Chris Freeman

James Evans

Sean Wracher

Jake Wellmann

James Evans

12 Jaylin Lucas

80 Connor Delp

Omar Cooper Jr.

96 Alejandro Quintero 6-1

7 D.J. Matthews Jr. 5-11 160 Gr.+

Charles Campbell

96 Alejandro Quintero 6-1 195

93 Charles Campbell 5-9 170 Sr.-R

6-2 192 So.-R

5-9 170 Sr.-R

6-1

6-4 207 Sr.

6-1

6-1 218 So.

6-2 192 So.-R

218 So.

So

216 So.-R

195 So.

5-9 185 Fr.

6-1 193 Fr.

5-10 170 Fr.-R

PK

KO

93

Ρ

94

LS

95

97

н

94

KR

3

PR

DDO	CIATI	CIII	
FNU	CIAI	GUI	PE

Connor Bazelak	bays-lack
Kahlil Benson	CUH-lil
Andison Coby	
LeDarrius Cox	luh-dare-E-us
Vinny Fiacable	FEE-uh-cable
Matt Hohlt	Holt
Malachi Holt-Bennett .	Mal-uh-kie
Mike Katic	Kay-dick
Brylan Lanier	BRY-lynn luh-near
•	duh-von
Dasan McCullough	duh-sawn
J'mari Monette	juh-mar-E moe-net
Sio Nofoagatoto'a	. See-oh Nofo-onga-tuh-toe-a
	kwin-tear-0
Josh Sanguinetti	Sane-gwah-net-ee
Shaun Shivers	SHY-vurs
Aaron Steinfeldt	Stine-felt
JH Tevis	teh-viss
	Ratcher

Any extra seasons of eligibility awarded due
to COVID-19 will be recognized following a
player's regular senior season. A "+" will be
added to indicate the extra season.

1	1	1	1	١	
Ŕ	1	1	-	N	
				7	
1	2	K	1	1	



Adam Henry Co-Offensive Coordinator/ Wide Receivers Field

**Tom Allen** 

Defensive Play Caller

Head Coach/

Field



Kasey Teegardin Special Teams Coordinator/ Outside Linebackers Field





Chad Wilt Defensive Coordinator/ Linebackers Field



Jason Jones Safeties



Tight Ends

Field



Offensive Coordinator/ Quarterbacks Booth

Walt Bell



Field



# GAME SEVEN 🖊 🔱 👁 M

**COACHING STAFF** 

No. Name 0

Zaccheo, Liam

Evans, Mitchell

Hole, Connor

Utzinger, Jeff

Stewart, Aaron

Wethington, Brett

Grieser, Nicholas\*

Lozano, Reece

Pearce, Drew

Finley, Patrick

Barnes, Ryan\*\*

Robbins, Beau\*\*

Casey, Aaron\*\*\*

Turvy, Andrew

Walker, Trey\*

Hohlt, Matt\*

Thomas Jr., Richard

Schott, Jackson

McMahon, Declan

Wasserstrom, Jackson

Holloman, David\*

Fitzgerald, Bryant\*\*\*\*

DB

DB

DB

DB

RB

LB

DB

RB

DB

RB

OLB

RB

DB

WR

DB

ΤE

OI B

DL

LB

LB

OLB

TE

6-0

5-11

6-0

5-11

6-0

6-2

5-11

6-0

6-0

6-1

6-3

6-0

5-11

6-1

6-0

6-4

6-2

6-5

6-2

6-2

6-2

6-5

185

190

205

180

205

222

175

216

190

190

190

192

187

175

186

240

245

272

222

228

237

245

So.-R

Fr.

Sr.-R+

So.-R

Fr.-R

Fr.

Fr.

So.-R

Jr.-R

Fr.

R-Fr.

Fr.

Fr.-R

Fr.

So.-R

Sr.-R

Fr.

Jr.-R

Fr.-R

Sr.-R

Fr.-R

Jr.-R

0

1

1 2

2

3 3

4 Δ

5

5

6

6 7

7 8

8

9

9

10

10 12

12

13 13

14 14

15

15

16 16

17 18

19

19

20

21 22

23

24

25

26 27

27

28 29

30

31

33

33

34

35

35

36

36

37

37

38

38

39

39

40

41

43

44

45

45

## **NUMERICAL ROSTER**

e recognized following a pla					xtra seasons of eligibility awarded due to COVID-19 indicate the extra season.	<u>No.</u> 4	Name Baker, Dav
0 0 1	, 0					88	Barner, A.
Name	Pos.	Ht.	Wt.	Yr.	Hometown/Last School	39	Barnes, R
McCullough, Dasan	OLB	6-5	225	Fr.	Bloomington, Ind./Bloomington South	9	Bazelak, C
Simmons, Emery	WR	6-1	188	Sr.	Parkton, N.C./University of North Carolina	76	Bedford, N
Matthews, Devon****	DB	6-2	205	Sr.+	Jacksonville, Fla./Ribault	67	Benson, K
McCulley, Donaven*	WR	6-5	210	So.	Indianapolis, Ind./Lawrence North	48	Bomba, Ja
Monds III, James	DB	5-11	182	Fr.	Fort Pierce, Fla /Vero Beach	24	Bonds, Br
Shivers, Shaun	RB	5-7	188	Sr.+	Fort Lauderdale, Fla./Auburn University	58	Bradberry
Mullen, Tiawan***	DB	5-10	180	Sr.	Fort Lauderdale, Fla./Coconut Creek	92	Bryant, Al
Cooper Jr., Omar	WR	6-1	191	Fr.	Indianapolis, Ind./Lawrence North	93	Campbell,
Jones, Cam****	LB	6-3	228	Sr.+	Memphis, Tenn./Saint Benedict at Auburndale	6	Camper, C
Baker, David*	WR	6-3	202	SoR	Indianapolis, Ind./Scecina Memorial	58	Cannon, A
Jennings Jr., Bradley	LB	6-1	222	SrR+	Jacksonville, Fla./University of Miami (Fla.)	50	Carpenter
Williams II, Dexter	QB	6-1	200	SoR	Macon, Ga./Mount de Sales	44	Casey, Aa
lead Jr., James****	DL	6-5	257	Sr.+	Miami, Fla./Southridge	8	Casey, Ja
Camper, Cam	WR	6-2	200	Jr.	Lancaster, Texas/Trinity Valley C.C.	10	Coby, And
Keys, Christopher**	DB	6-0	183	SoR	Collins, Miss./Collins	3	Cooper Jr.
Matthews Jr., D.J.*	WR/RS	5-11	160	Gr.+	Jacksonville, Fla./Florida State University	91	Cox, LeDa
Casey, Jared	LB	6-3	215	JrR	Louisville, Ky./University of Kentucky	49	Daugstrup
Smith, Jaquez	WR	6-1	200	FrR	Fairburn, Ga./Westlake	60	Davis, Da
anier, Brylan	DB	6-1	182	FrR	Tuscaloosa, Ala./University of Alabama	80	Delp, Con
Bazelak, Connor	QB	6-3	220	JrR	Dayton, Ohio/University of Missouri	15	Dunnam, I
ackson, Myles	OLB	6-2	251	SoR	Jonesboro, Ga./UCLA	94	Elliott, De
Coby, Andison	WR	6-2	175	Jr.	Fort Lauderdale, Fla./University of Tennessee	94	Evans, Ja
Vatley-Neely, Lem*	DB	6-0	180	SoR	Harper Woods, Mich./Harper Woods	30	Evans, Mi
ucas, Jaylin	RB	5-9	170	Fr.	Houma, La./Edna Karr	53	Fiacable, V
Aullen, Trevell	DB	5-11	160	Fr.	Fort Lauderdale, Fla./Coconut Creek	39	Finley, Pat
Perry, Kamryn	WR	5-9	162	Fr.	Marietta, Ga./Marietta	31	Fitzgerald
urner, Kaiden	LB	6-2	223	Fr.	Fayetteville, Ark./Fayetteville	86	Foley, Bro
futtle, Jack***	QB	6-4	210	SrR	San Marcos, Calif./University of Utah	80	Freeman,
Dunnam, Phillip	DB	6-1	180	Fr.	Miami, Fla./North Miami Beach	54	Greer, Jac
Sorsby, Brendan	QB	6-3	221	Fr.	Corinth, Texas/Lake Dallas	16	Gremel, G
Grier, Jordan*	DB	6-0	202	So.	Ellenwood, Ga./Cedar Grove	16	Grier, Jord
Gremel, Grant*	QB	6-3	202	JrR	Noblesville, Ind./Noblesville	36	Grieser, N
Haynes, Jonathan*	DB	5-11	200	Gr.+	Benoit, Miss./Ole Miss	70	Haggard,
Swinton, Javon**	WR	6-2	190	Jr.	Stafford, Va./North Stafford	51	Hanna, Pa
Sanguinetti, Josh***	DB	6-1	190	JrR	Lauderdale Lakes, Fla./University School	82	Harris, Ch
Holt-Bennett, Malachi*	WR	6-3	191	So.	Birmingham, Ala./Fairfield High	17	Haynes, J
Moore, Louis	DB	6-1	190	Jr.	Mesquite, Texas/Navarro (Texas) College	6	Head Jr.,
Pierre, Noah****	DB	5-11	180	SrR	Hialeah, Fla./Champagnat Catholic	26	Henderso
Sharpe, Jamari	DB	6-1	187	Fr.	Miami, Fla./Northwestern	43	Hohlt, Ma
Nilliams, Jaylin****	DB	6-0	188	Sr.+	Memphis, Tenn./Germantown	33	Hole, Con
Bonds, Bryson**	DB	6-1	204	SoR	Crowley, Texas/Crowley	33	Holloman
Iontz, Will*	QB	6-3	220	JrR	Brighton, Mich./Brighton	19	Holt-Benn
Henderson, Josh	RB	5-11	215	Sr.	Pennington, N.J./University of North Carolina	71	Holtz, Ran
Frueblood, Xavier	LB	5-11	215	SoR	Bloomington, Ind./Bloomington North	27	Howland,
lowland, Trent*	RB	6-3	235	FrR	Joliet, III./Joliet West	10	Jackson, I
Spegal, Charlie*	RB	5-10	200	SoR	New Palestine, Ind./New Palestine	99	James, N
		0.0	405	0. 0		200	

## **ALPHABETICAL ROSTER**

	ALPHADEIICAL NUSIEN
<u>No.</u>	Name Pos.
4	Baker, David* WR
88	Barner, AJ**
39	Barnes, Ryan**TE
9	Bazelak, ConnorQB
76 67	Bedford, Matthew***OL Benson, KahlilOL
48	Bomba, JamesTE
24	Bonds, Bryson**DB
58	Bradberry, Chris
92	Brvant, Alfred**** OLB
93	Campbell, Charles***K
6	Camper, Cam
58	Cannon, Aden DL
50	Carpenter, Zach*OL
44 8	Casey, Aaron***LB Casey, JaredLB
0 10	Coby, Andison
3	Cooper Jr., Omar WR
91	Cox, LeDarriusDL
49	Daugstrup, Sam TE
60	Davis, DaltonDL
80	Delp, Connor
15	Dunnam, PhillipDB
94	Elliott, Demarcus***DL
94 30	Evans, James*P Evans, MitchellDB
53	Fiacable, VinnyOL
39	Finley, Patrick
31	Fitzgerald, Bryant****DB
86	Foley, BrodyTE
80	Freeman, Chris**K
54	Greer, Jack OL
16	Gremel, Grant*QB
16 36	Grier, Jordan*DB Grieser, Nicholas*DB
30 70	Haggard, Luke**OL
51	Hanna, Parker
82	Harris, Christian*** WR
17	Haynes, Jonathan*DB
6	Head Jr., James****DL
26	Henderson, Josh
43 33	Hohlt, Matt*
33	Holloman, David*
19	Holt-Bennett, Malachi* WR
71	Holtz, Randy**OL
27	Howland, Trent*
10	Jackson, MylesOLB
99	James, Nick DL
5 83	Jennings Jr., Bradley LB Jochem, Eli WR
4	Jones, Cam****
98	Jones, CooperDL
46	Jones, IsaiahLB
25	Jontz, Will*QB
89	Jordan, Camden
57	Kameristy, Julian DL
56 7	Katic, Mike**
7 62	Keys, Christopher**DB Knight, Cameron*OL
9	Lanier, BrylanDB
36	Lozano, Reece
51	Lucas Jr., Patrick
12	Lucas, Jaylin
74	Lynch, BrayOL
7	Matthews Jr., D.J.*
1	Matthews, Devon****
1 0	McCulley, Donaven*WR McCullough, DasanOLB
0 37	McMahon, Declan
87	Miller, RyanTE



Jensen Beach, Fla./Jensen Beach

Jamestown, Ind./Western Boone

Thorntown, Ind./Western Boone

Bloomington, Ind./Bloomington North

Fort Wayne, Ind./Bishop Dwenger

Greenwood, Ind./Miami (Ohio) University

Fort Lauderdale, Fla./American Heritage

Brooklyn, N.Y./Poly Prep Country Day School

New Castle, Ind./New Castle

Auburn Hills, Mich./Avondale

Indianapolis, Ind./Cathedral

Fort Wayne, Ind./Carroll

Tipton, Ind./Tipton

Carmel, Ind./Carmel

Carmel, Ind./Carmel

Winnetka, III./New Trier

Westfield, Ind./Westfield

Noblesville, Ind./Noblesville

Greenwood, Ind./Center Grove

Douglasville, Ga./Alexander

Greenwood, Ind./Center Grove

Indianapolis, Ind./Avon

		UUIDAL	L .						22
No.	Name	Pos.	Ht.	Wt.	Yr.	Hometown/Last School		Name	Pos.
46	Jones, Isaiah	LB	6-2	220	Fr.	London, Ohio/London	2	Monds III, James	DB
47	Tevis, JH	DL	6-4	282	SrR	Portola Valley, Calif./University of California	90	Monette, J'mari	DL
48	Tallen, Sam	LB	6-2	210	Fr.	Bloomington, III./Midwest Prep	72	Moore, DJ	
48	Bomba, James	TE	6-6	245	FrR	Bloomington, Ind./Miami (Ohio) University	20	Moore, Louis	DB
49	Daugstrup, Sam	TE	6-5	240	SoR	Cleveland, Ohio/Saint Ignatius	3	Mullen, Tiawan***	DB
50	Nofoagatoto'a, Sio***	DL	6-3	315	Sr.	lli'ili, American Samoa/Clearwater Academy	13	Mullen, Trevell	DB
50	Carpenter, Zach*	OL	6-5	300	JrR	Cincinnati, Ohio/University of Michigan	55	Murphy, Caleb*	OL
51	Lucas Jr., Patrick	DL	6-3	317	JrR	Prattville, Ala./Ole Miss	50	Nofoagatoto'a, Sio***	DL
51	Hanna, Parker	OL	6-5	300	Sr.+	Stratford, Texas/West Texas A&M	38	Pearce, Drew	
53	Fiacable, Vinny	OL	6-4	304	FrR	Fort Wayne, Ind./Bishop Dwenger	13	Perry, Kamryn	
54	Greer, Jack	OL	6-3	303	Fr.	Fishers, Ind./Hamilton Southeastern	21	Pierre, Noah****	DR
55	Sneed Jr., Venson	DL	6-4	245	Fr.	Winter Park, Fla./Winter Park	96	Quintero, Alejandro.	
55	Murphy, Caleb*	OL	6-4	245	SoR	Campbellsburg, Ind./West Washington	85	Ray, McCall*	
56	Katic, Mike**	OL	6-4	310	JrR	Gibsonia, Pa./Pine-Richland	41	Robbins, Beau**	
57	Kameristy, Julian	DL	6-2	265	FrR	Chicago, III./IMG Academy	81	Robinson, Kurtis	
58	Cannon, Aden	DL	6-6	243	Fr.	Noblesville, Ind./Guerin Catholic	77	Sales Jr., Joshua*	
58	Bradberry, Chris	OL	6-6	295	SrR+	Rancho Cucamonga, Calif./Riverside C.C.	19	Sanguinetti, Josh***	
60	Davis, Dalton	DL	6-1	282	JrR	Noblesville, Ind./Noblesville	37	Schott, Jackson	
61	Tamis, Ricky	OL	6-3	290	JrR	Miami Beach, Fla./Miami Beach Senior	69	Schulz, Peter	
62	Knight, Cameron*	OL	6-3	295	SoR	Noblesville, Ind./Noblesville	22	Sharpe, Jamari	
64	Stewart, Race	DL	6-3	315	FrR	Bloomington, Ind./Bloomington North	2	Shivers, Shaun	RB
65	Smith, Carter	OL	6-5	293	Fr.	Powell, Ohio/Olentangy Liberty	81	Simmons, Brady	WR
67	Benson, Kahlil	OL	6-6	312	SoR	Southaven, Miss./Southaven	0	Simmons, Emery	WR
69	Schulz, Peter	OL	6-2	245	JrR	Franklin, Mich./Brother Rice	65	Smith, Carter	OL
70	Haggard, Luke**	OL	6-7	305	Sr.+	Petaluma, Calif./Santa Rosa J.C. (Calif.)	8	Smith, Jaquez	
71	Holtz, Randy**	OL	6-7	325	SoR	Fort Wayne, Ind./Snider	55	Sneed Jr., Venson	
72	Moore, DJ	OL	6-5	320	Fr.	Fort Wayne, Ind./Snider	15	Sorsby, Brendan	
73	Weaver, Tim**	OL	6-6	306	JrR	Hellertown, Pa./Saucon Valley	28	Spegal, Charlie*	
74	Lynch, Bray	OL	6-5	290	Fr.	Austin, Texas/Westlake	84	Steinfeldt, Aaron*	
75	Wiginton, Luke	OL	6-5	307	SoR	Fort Wayne, Ind./Bishop Dwenger	35	Steward, Aaron.	
76	Bedford, Matthew***	OL	6-6	307	Sr.	Cordova, Tenn./Cordova	64	Stewart, Race	
	,								
77	Sales Jr., Joshua*	OL	6-6	310	FrR	Brownsburg, Ind./Brownsburg	18	Swinton, Javon**	
79	Williams, Max	OL	6-6	300	Fr.	Lebanon, Indiana/Lebanon	48	Tallen, Sam	
80	Freeman, Chris**	K	6-2	192	SoR	Zionsville, Ind./Zionsville	61	Tamis, Ricky	UL
80	Delp, Connor	WR	5-10	165	R-Fr.	Greenwood, Ind./Center Grove	47	Tevis, JH	
81	Robinson, Kurtis	LS	6-3	185	R-Fr.	Alpharetta, Ga./Johns Creek	40	Thomas Jr., Richard	
81	Simmons, Brady	WR	6-1	165	Fr.	Indianapolis, Ind./Ben Davis	27	Trueblood, Xavier	
82	Harris, Christian***	WR	6-3	185	SrR+	Wheaton, III./College of DuPage (III.)	14	Turner, Kaiden	LB
83	Jochem, Eli	WR	6-1	187	FrR	Gibsonia, Pa./Pine-Richland	45	Turvy, Andrew	
84	Steinfeldt, Aaron*	TE	6-5	245	FrR	Bloomington, Ind./Bloomington North	14	Tuttle, Jack***	QB
85	Ray, McCall*	WR	5-11	190	JrR	Bedford, Ind./Bedford North Lawrence	34	Utzinger, Jeff	LB
86	Foley, Brody	TE	6-6	248	Fr.	Cincinnati, Ohio/Anderson	45	Walker, Trey*	TE
87	Miller, Ryan	TE	6-6	225	Fr.	Chagrin Falls, Ohio/Kenston	38	Wasserstrom, Jackson	
88	Barner, AJ**	TE	6-6	250	Jr.	Aurora, Ohio/Aurora	12	Watley-Neely, Lem*	DB
89	Jordan, Camden	WR	6-0	185	So.	Indianapolis, Ind./San Jacinto College	73	Weaver, Tim**	
90	Monette, J'mari	DL	6-4	280	Fr.	Alexandria, La./Alexandria	97	Wellmann, Jake	
91	Cox, LeDarrius	DL	6-4	312	JrR	Mobile, Ala./Ole Miss	35	Wethington, Brett	
92	Bryant, Alfred****	OLB	6-2	250	SrR+	Fresno, Texas/Manvel	75	Wiginton, Luke	
	Campbell, Charles***								
93		K	5-9	175	SrR	Jackson, Tenn./University School of Jackson	5	Williams II, Dexter	UB
94	Elliott, Demarcus***	DL	6-3	315	Sr.+	Garden City, Kan./Garden City C.C. (Kan.)	23	Williams, Jaylin****	
94	Evans, James*	Р	6-1	218	So.	Auckland, New Zealand/Sacred Heart College	79	Williams, Max	
95	Wracher, Sean***	LS	6-4	208	Sr.	Akron, Ohio/Saint Ignatius	95	Wracher, Sean***	
96	Quintero, Alejandro	K/P	6-1	195	So.	Tyler, Texas/Blinn College (Texas)	29	Zaccheo, Liam	DB
97	Wellmann, Jake	LS	6-1	215	SoR	Indianapolis, Ind./Warren Central			
98	Jones, Cooper	DL	6-6	280	FrR	Valparaiso, Ind./Valparaiso			
99	James, Nick	DL	6-2	290	Fr.	Bradenton, Fla./IMG Academy			

\* - Indicates number of varsity letters earned at Indiana

			COACHING STAFF		
Tom Allen Craig Johnson Brandon Shelby Walt Bell Rod Carey	Head Coach Associate Head Coach/Running Backs Assistant Head Coach/Cornerbacks Offensive Coordinator/Quarterbacks Run Game Coordinator/Offensive Line	Justin Collett Jordan Hicks Cameron Josse Drue Harris Miko Daia	Athletic Performance Coach Athletic Performance Coach Athletic Performance Coach Athletic Performance Coach Director of Featball Operations	Thomas Allen Demarcus Ayer David Reese Kyle Schmidt John Powell	Graduate Assistant - Defense Graduate Assistant - Offense
Adam Henry Jason Jones Paul Randolph Kasey Teegardin Chad Wilt Kevin Wright Aaron Wellman	Co-Offensive Coordinator/Wide Receivers Safeties Defensive Line Special Teams Coordinator/Outside Linebackers Defensive Coordinator/Linebackers Tight Ends Senior Assistant AD for Football Performance	Mike Doig Mike Pechac Jeff McInerney Ryan McInerney Danny Friend	Director of Football Operations Director of Player Development/NFL Liaison & Player Academic Enhancement Quality Control - Defense Quality Control - Special Teams Quality Control - Offense	Lee Wilbanks Ryan Hansen	

## 22



**Defensive Line (15)** 

58

91

60

94

6

99

98

57

51

90

50

41

55

64

47

24

15

30

39

31

16

36

17

33

7

9

1

2

20

3

13

38

21

19

22

35

12

23

29

44

8

43

5

4

46

48

27

14

34

92

10

0

37

4N

45

93

80

96

81

97

95

94

96

Kickers (3)

Punters (2)

Cannon, Aden

Cox, LeDarrius

Davis, Dalton

James, Nick

Jones, Cooper

Kameristy, Julian

Lucas Jr., Patrick

Monette, J'mari

Robbins, Beau

Stewart, Race

**Defensive Backs (26)** 

Bonds, Bryson

Dunnam, Phillip

Evans, Mitchell

Fitzgerald, Bryant

Grieser, Nicholas

Haynes, Jonathan

Keys, Christopher

Matthews, Devon

Monds III, James

Finley, Patrick

Grier, Jordan

Hole, Connor

Lanier, Brylan

Moore, Louis

Mullen, Tiawan

Mullen, Trevell

Pearce, Drew

Pierre, Noah

Sanguinetti, Josh

Sharpe, Jamari

Stewart, Aaron

Williams, Jaylin

Zaccheo, Liam

Casey, Aaron

Casey, Jared

Jennings Jr., Bradlev

Hohlt, Matt

Jones, Cam

Tallen, Sam

Jones, Isaiah

Turner, Kaiden

Utzinger, Jeff

Bryant, Alfred

Jackson, Myles

Schott, Jackson

Turvy, Andrew

Freeman, Chris

Robinson, Kurtis

Wellmann, Jake

Wracher, Sean

Evans, James

Quintero, Alejandro

Long Snappers (3)

McCullough, Dasan

Thomas Jr., Richard

Campbell, Charles

Quintero, Alejandro

Trueblood, Xavier

**Outside Linebackers (6)** 

Linebackers (10)

Watley-Neely, Lem

Tevis, JH

Nofoagatoto'a, Sio

Sneed Jr., Venson

Elliott, Demarcus

Head Jr James

## **BY POSITION**

#### Offensive Line (21) 76 Bedford, Matthew

- 67 Benson, Kahlil
- 58 Bradberry, Chris
- Carpenter, Zach 50 Fiacable, Vinny
- 53 54 Greer, Jack
- 70 Haggard, Luke 51 Hanna, Parker
- 71 Holtz, Randy
- 56 Katic, Mike
- Knight, Cameron 62 74 Lynch, Bray
- 72 Moore, DJ
- 55 77 Murphy, Caleb
- Sales Jr. Joshua
- Schulz, Peter 69
- 65 Smith, Carter
- 61 Tamis, Ricky
- 73 Weaver, Tim
- 75 Wiginton, Luke
- 79 Williams, Max

## Wide Receivers (18)

- 4 Baker, David
- 6 Camper, Cam
- Coby, Andison 10
- 3 Cooper Jr., Omar
- 80 Delp, Connor
- 82
- Harris, Christian Holt-Bennett, Malachi 19
- 83
- Jochem, Eli
- 89 Jordan, Camden
- 7 Matthews Jr., D.J.
- McCulley, Donaven 1 13
- Perry, Kamryn
- 85 Ray, McCall
- 81 Simmons, Brady
- 0 Simmons, Emery
- 8 Smith, Jaquez
- 18 Swinton, Javon
- 38 Wasserstrom, Jackson

## Running Backs (9)

- 26 Henderson, Josh
- 33 Holloman, David
- 27 Howland, Trent 36 Lozano, Reece
- 12 Lucas, Jaylin
- McMahon, Declan 37 2
- Shivers, Shaun 28
- Spegal, Charlie 35 Wethington, Brett

## **Tight Ends (8)**

- 88 Barner, AJ
- 39 Barnes, Ryan
- 48 Bomba, James ДQ Daugstrup, Sam
- 86 Foley, Brody
- 87 Miller, Ryan
- 84 Steinfeldt, Aaron
- 45 Walker, Trey

## Quarterbacks (6)

- Bazelak, Connor 9
- 16 Gremel, Grant
- 25 Jontz, Will
- 15 Sorsby, Brendan
- 14 Tuttle Jack 5
- Williams II, Dexter

## **ROSTER BREAKDOWN BY ELIGIBILITY**

**Redshirt Sophomore (20)** 

Baker, David\*

Benson, Kahlil

Bonds, Bryson\*\*

Daugstrup, Sam

Freeman, Chris\*\*

Finley, Patrick

Hole, Connor

Holtz, Randy\*\*

Jackson, Myles

Keys, Christopher\*\*

Knight, Cameron\*

Murphy, Caleb\*

Spegal, Charlie\*

Trueblood, Xavier

Wellmann, Jake

Wethington, Brett

Williams II, Dexter

Wiginton, Luke

Zaccheo Liam

Evans, James\*

Grier, Jordan\*

Jordan, Camden

**Redshirt Freshman (18)** 

Bomba, James

Fiacable, Vinny

Holloman, David\*

Howland, Trent\*

Delp, Connor

Hohlt, Matt\*

Jochem, Eli

Jones, Cooper

Lanier, Brylan

Pearce. Drew

Kameristy, Julian

Robinson, Kurtis

Schott, Jackson

Smith, Jaquez

Stewart, Race

Turvy, Andrew

Cannon, Aden

Cooper Jr., Omar

Dunnam, Phillip

Evans, Mitchell

Foley, Brody

Greer, Jack

James, Nick

Jones, Isaiah

Lozano, Reece

Lucas, Jaylin

McCullough, Dasan

McMahon, Declan

Monds III, James

Monette, J'mari

Mullen, Trevell

Perry, Kamryn

Smith, Carter

Sharpe, Jamari

Simmons, Brady

Sneed Jr., Venson

Thomas Jr., Richard

Wasserstrom, Jackson

Sorsby, Brendan

Stewart, Aaron

Tallen, Sam

Turner Kaiden

Utzinger, Jeff

Williams, Max

Lynch, Bray

Miller, Ryan

Moore, DJ

True Freshman (31)

Sales Jr., Joshua\*

Steinfeldt, Aaron\*

Holt-Bennett, Malachi\*

McCulley, Donaven\*

Quintero, Alejandro

Sophomore (6)

Watley-Neely, Lem\*

67

24

49

39

80

33

71

10

7

62

55

28

27

12

97

35

75

5

29

94

16

19

89

1

96

48

RΠ

53

43

33

27

83

98

57

9

38

81

77

37

8

84

64

45

58

3

15

30

86

54

qq

46

36

12

74

Ο

37

87

90

72

13

13

22

81

65

55

15

35

48

40

14 34

38

79

GAME SEVEN // 🔱 👁 M

2

23

**BY STATE/COUNTRY** 

Baker, David\*

Barnes, Ryan\*\*

Bomba, James

Cannon, Aden

Davis, Dalton

Delp, Connor

Evans Mitchell

Fiacable, Vinny

Freeman, Chris\*\*

Gremel, Grant\*

Hohlt, Matt\*

Hole, Connor

Holtz, Randy\*\*

Jones, Cooper

Lozano, Reece

Murphy, Caleb\*

Robbins, Beau\*\*

Schott, Jackson

Simmons, Brady

Spegal, Charlie

Stewart, Aaron

Stewart, Race

Turvy, Andrew

Utzinger, Jeff

Trueblood, Xavier

Wellmann, Jake

Wiginton, Luke

Williams, Max

Coby, Andison

James, Nick

Dunnam, Phillip

Head Jr., James\*\*\*\*

Jennings Jr., Bradley

Matthews Jr., D.J.\* Matthews, Devon\*\*\*\*

Monds III, James Mullen, Tiawan\*\*\*

Mullen, Trevell

Pierre, Noah\*\*\*\*

Sharpe, Jamari

Shivers, Shaun

Tamis, Ricky

Zaccheo, Liam

Barner, AJ\*\*

Bazelak, Connor

Carpenter, Zach\*

Daugstrup, Sam

Foley, Brody

Miller, Ryan

Jones, Isaiah

Smith, Carter

Wracher, Sean\*\*\*

Sneed Jr., Venson

Thomas Jr., Richard

Sanguinetti, Josh\*\*\*

Wethington, Brett

Wasserstrom, Jackson

Steinfeldt, Aaron\*

Sales Jr., Joshua\*

Pearce, Drew

Ray, McCall\*

Moore, DJ

Jordan, Camden

Knight, Cameron\*

McCulley, Donaven\*

McCullough, Dasan

Grieser, Nicholas\*

Fitzgerald, Bryant\*\*\*\*

Finley, Patrick

Greer, Jack

Cooper Jr., Omar

Texas (8)

24

92

6

51

74

20

96

15

44

16

10

13

81

8

5

82

27

57

48

45

91

19

9

51

58

70

47

14

33

25

69

12

76

93

4

23

67

17

7

83

56

Georgia (7)

Illinois (5)

Alabama (4)

California (4)

Michigan (4)

Tennessee (4)

Mississippi (3)

Pennsylvania (3)

Jochem, Eli

73 Weaver, Tim\*\*

12 Lucas, Jaylin

90 Monette, J'mari

14 Turner, Kaiden

94 Elliott, Demarcus

Casey, Jared

26 Henderson, Josh

37 McMahon, Declan

Simmons, Emery

18 Swinton, Javon\*\*

American Samoa (1)

50 Nofoagatoto'a, Sio

New Zealand (1)

94 Evans, James

North Carolina (1)

Louisiana (2)

Arkansas (1)

Kansas (1)

Kentucky (1)

New Jersey (1)

New York (1)

Virginia (1)

Ο

Katic, Mike\*\*

Tevis, JH

Bonds, Bryson\*\*

Camper, Cam

Hanna, Parker

Lynch, Bray

Moore, Louis

Bryant, Alfred\*\*\*\*

Quintero, Alejandro

Sorsby, Brendan

Casey, Aaron\*\*\* Grier, Jordan\*

Jackson, Myles

Robinson, Kurtis

Williams II. Dexter

Harris, Christian\*\*\*

Howland, Trent\*

Tallen, Sam

Walker, Trey\*

Cox. LeDarrius

Lanier, Brylan

Lucas Jr., Patrick

Bradberry, Chris

Haggard, Luke\*\*

Tuttle, Jack\*\*\*

Jontz, Will\*

Schulz, Peter

Jones, Cam\*\*

Benson, Kahlil

Holloman, David\*

Watley-Neely, Lem\*

Bedford, Matthew\*\*\*

Campbell, Charles\*\*\*

Williams, Jaylin\*\*\*\*

Haynes, Jonathan\*

Keys, Christopher\*\*

Holt-Bennett, Malachi\*

Kameristy, Julian

Smith, Jaquez

Perry, Kamryn

Indiana (44)

4

39

48

58

3

60

80

30

53

39

31

80

54

16

36

43

33

71

98

89

62

36

1

0

72

55

38

85

41

77

37

81

28

84

35

64

27

45

34

38

97

35

75

79

10

15

6

99

5

7

1

2

3

13

21

19

22

2

55

61

40

29

88

9

50

49

86

46

87

65

95

Ohio (9)

Florida (18)

## Graduate+ (2)

Haynes, Jonathan\* 17 7 Matthews Jr., D.J.\*

## Redshirt-Senior+ (5)

- Bradberry, Chris Bryant, Alfred\*\*\*\* 58 **q**2
- Fitzgerald, Bryant\*\*\*\* 31
- Harris, Christian\*\*\* 82
- 5 Jennings Jr., Bradley

## **Redshirt-Senior (6)**

- 39 Barnes, Ryan\* 93 Campbell, Charles\*\*\*
- Casey, Aaron\*\*\* 44
- Pierre, Noah\*\*\*\* 21
- 47 Tevis, JH
- Tuttle, Jack\*\*\* 14

## Senior+ (8)

- Elliott, Demarcus\*\*\* 94
- 70 Haggard, Luke\*
- 51 Hanna, Parker 6
- Head Jr., James\*\*\*\* Jones, Cam\*\* Δ
- Matthews, Devon\*\*\*\* 1 Shivers, Shaun
- Williams, Jaylin\*\*\*\* 23

## Senior (6)

- Bedford, Matthew\*\*\* 76
- Henderson, Josh 26
- 3 Mullen, Tiawan\*
- Nofoagatoto'a, Sio\*\*\* 50
- Simmons, Emery Wracher, Sean\*\*\* 0 95

## **Redshirt Junior (17)**

- 9 Bazelak, Connor Carpenter, Zach\* 50 8 Casey, Jared 91 Cox, LeDarrius 60 Davis, Dalton 16 Gremel, Grant\* Grieser, Nicholas\* 36 Jontz, Will\* 25 Katic, Mike\*\* 56 51 Lucas Jr., Patrick
- 85 Ray, McCall\*
- Robbins, Beau\*\* 41
- Sanguinetti, Josh\*\*\* 19

Barner, AJ\*\*

Camper, Cam

Coby, Andison

Moore, Louis

Swinton, Javon\*\*

- Schulz, Peter 69
- 61 Tamis, Ricky 45 Walker, Trey\*
- Weaver, Tim\*\* 73

Junior (5)

88

6

10

20

18



## IU UNVEILS GEORGE TALIAFERRO STATUE IN GEORGE TALIAFERRO PLAZA

Former Indiana University President Michael A. McRobbie presided over the dedication of the George Taliaferro Plaza on Friday, Nov. 1, 2019, unveiling a bronze statue of Taliaferro, one of the most important and influential individuals in the history of Indiana University and IU Athletics.

McRobbie led the dedication ceremony, which took place on the newly-dedicated plaza located on the ground level of Memorial Stadium outside of the North End Zone facility. Other speakers at the event included IU Board of Trustee member Quinn Buckner, former Indiana University Vice President and Director of Intercollegiate Athletics Fred Glass, head football coach Tom Allen, Senior Associate Athletic Director Anthony Thompson and fifth-year senior linebacker Reakwon Jones.

"Throughout his life, not only did George Taliaferro excel as an athlete, but he also overcame the real-world struggles of racism and prejudice, of segregation and oppression," McRobbie said. "And in the process, he demonstrated courage, determination and perseverance, and earned a special place in the annals of our state and its flagship public university.

"In George Taliaferro Plaza and its centerpiece statue, every visitor to Indiana Memorial Stadium will be reminded of the enormous contributions George made to IU and to this community, as an outstanding athlete, as a champion of racial equality, as a dedicated educator and administrator, as a tireless community activist, and as a friend and mentor to many."

"It is fitting that during our Bicentennial year, we are dedicating this plaza and statue in honor of one of the most important figures in the history not only of Indiana University Athletics, but of Indiana University as a whole," said Glass. "I am particularly grateful to President McRobbie and Trustee Buckner for their support in permanently and prominently recognizing this Hoosier pioneer at the entryway of IU Football where he will be seen every day by IU players, coaches, and recruits."

Taliaferro, who passed away Oct. 8, 2018, at the age of 91, was a legendary Indiana University football player during the 1940s who shattered racial barriers on campus and in the sport. In doing so, he left an indelible mark on both.

The Gary, Ind., native was a three-time All-American at IU who led the Hoosiers' unbeaten 1945 Big Ten Championship team in rushing. He'd go on to lead the program in rushing twice and passing once, and following the 1948 season he became the first African-American drafted by an NFL team when the Chicago Bears selected him in the 13th round.

Taliaferro would eventually spend seven years in the NFL, earning Pro Bowl honors three times. He totaled 2,255 rushing yards, 1,300 receiving yards, 1,633 passing yards, and accounted for 37 touchdowns while playing for franchises in New York, Dallas, Baltimore, and Philadelphia. He also became the only player in league history to play seven positions – running back, quarterback, wide receiver, cornerback, punter, punt returner, and kickoff returner.

While those feats make him one of the most accomplished players in IU and Big Ten history, his contributions extended well beyond the collegiate and professional playing fields.

During the 1940s, Taliaferro and IU President Herman B Wells played a pivotal role in desegregating the IU campus and the City of Bloomington. During the era, Taliaferro was not allowed to eat at many local restaurants. When Wells found out that Taliaferro had to return home between classes because no nearby restaurants would serve him, Wells arranged for the two to have lunch at a nearby campus establishment. Wells and Taliaferro had lunch, and IU and the Bloomington community took a giant step toward desegregation.

Taliaferro's contributions did not end at the conclusion of his playing career. A 1951 IU graduate who later earned a Master's Degree from Howard University, Taliaferro returned to IU in 1972 and served as special assistant to IU President John Ryan. In that role and other roles on campus during the next two decades, he was a valuable and outspoken voice on social justice issues.

Taliaferro's lifetime of accomplishments are chronicled on the statue, which is the work of Brian Hanlon, owner of Hanlon Studios. Hanlon has produced more than 300 works in both public and private collections, including the five granite monuments commemorating IU Basketball's five national championships.










## TERRY TALLEN INDIANA FOOTBALL COMPLEX

The Terry Tallen Indiana Football Complex officially opened on Aug. 13, 2019. Former Indiana University Vice President and Director of Intercollegiate Athletics Fred Glass announced a major gift by alumnus and former IU Football captain Terry Tallen to the Indiana University Bicentennial Campaign for Athletics on April 20, 2018. This \$2 million commitment helped provide funding for the renovation of the football team area in Memorial Stadium. In recognition of his gift, the area is permanently named the Terry Tallen Indiana Football Complex.

The Terry Tallen Indiana Football Complex fills 25,000+ square feet underneath the west stands of Memorial Stadium. The complex includes the Trent and Julie Green Locker Room (named in 2003), coaches' locker room, team lounge, recruiting area, equipment room and Dr. John M. Miller Training Room (named in 1994).

Tallen graduated from the Indiana University Kelley School of Business in 1982, and while earning his degree, was also a three-year letterman. Terry was elected team co-captain in 1979 and 1980. The 1979 team was nationally ranked and won the Holiday Bowl, the Hoosiers first bowl victory. Terry was named the United Press International's Defensive Player of the Week following Indiana's Homecoming victory over Wisconsin in 1980.

In 2001, Terry founded Tallen Capital Partners, LLC, and remains the company's Chairman and CEO. Tallen Capital Partners, LLC is a privately held, vertically integrated retail and mixed-use real estate investment and development organization with offices in San Diego and San Francisco. Prior to founding Tallen Capital Partners and becoming an entrepreneur, Terry enjoyed a corporate career as a senior executive with some of our country's largest public as well as private companies. He is considered one of the leading shopping center investors and developers in the Western U.S.





GAME SEVEN // 🔱 👁 M

## IN THE BOOTH

Indiana University's football program receives some of the most extensive media coverage in the country. Learfield IMG College holds the exclusive rights as IU's official radio outlet.



#### DON FISCHER

Don Fischer is in his 50th year as the "Radio Voice" of Indiana University football and basketball games. The past 36 years, Fischer has worked as an independent contractor, and is currently serving the IU Radio Network, owned by Learfield. In addition to broadcasting the games, Fischer hosts the focues the football and hearcetball

weekly coaches talk shows for both football and basketball.

Fischer also offers stations a weekly talk show about IU football and basketball that airs in several markets around the state during the school year.

During his years of work in Indiana, Fischer has been named the state's Sportscaster of the Year 31 times by two different organizations. The National Sports Media Association has awarded him 27 times, including the 2019 award, while the Indiana Sportswriters and Sportscasters Association has named him their honoree four times. In June of 2018 at the NSMA Awards program, Fischer was named the first recipient of the Woody Durham Voice of College Sports Award.

Fischer was inducted into the Indiana Sportswriters and Sportscasters Association Hall of Fame in 2004. He was inducted into the Indiana Broadcasters Association Hall of Fame in October 2010. Fischer has won several awards for best play by play, and has been honored by Indiana University with the J.W. Bill Orwig Medal, that goes to non-alumni for distinguished service to the University. In 2020, IU presented Fischer with the Bicentennial Medal in recognition of distinguished and distinctive service in support of the mission of Indiana University. He was also named an Honorary "I" Man in 1991.

Fischer has broadcast over 2,100 Indiana University games that include 12 bowl games, five NCAA basketball Final Fours, including four NCAA Championship games, and two NIT Championship games.

From 1973-87, he worked for ABC Radio, Canada's CBC, and several other major market radio stations, including WIRE in Indianapolis, as their source for reports during the month of May coverage of the Indianapolis 500. During that 14-year period, he also served Indianapolis radio station WIRE and Network Indiana, a statewide news network, as their sports director.

As an independent contractor, Fischer served the Indianapolis Colts as their pre-season television anchor for 23 years from 1995-2017.

In addition, the City of Indianapolis, and the State of Indiana have each honored Fischer with a special "Recognition Day" for his service and abilities as a playby-play broadcaster. A native of Rochelle, Illinois, Fischer has been in the radio business for 56 years with stops in Butte, Montana; Ottawa, Illinois; Springfield, Illinois; and Terre Haute, Indiana

Fischer his wife, Susy, reside in Greenwood, Indiana, and have four sons, 12 grandchildren and one great grandchild.

#### RHETT LEWIS



Former Indiana wide receiver and current NFL Network broadcaster, Rhett Lewis is in his first season as Indiana's football radio analyst.

Lewis played at IU from 2001-05 and graduated with a B.S. in sports broadcasting (2005) and an M.S. in sports administration (2006).

Lewis is a host across several NFL Network programs, including NFL Now, NFL Total Access, and Path to the Draft. He also hosts various SiriusXM shows, including regular appearances on SiriusXM Big Ten Radio.

In 2014, Lewis spent five years as an anchor and reporter at WHDH in Boston, where he began using his middle name of Lewis as his last name professionally. He covered all four major pro championships (Super Bowl, NBA Finals, World Series, Stanley Cup Finals), and five championships total.

Before joining WHDH in May of 2009, Lewis spent eight months at WVUE, the FOX affiliate in his hometown of New Orleans. He also spent two years as the sports director at the CBS affiliate (KLBK) in Lubbock, Texas. Lewis also interned with WISH-TV in Indianapolis.

His father, Dean Kleinschmidt, served as Indiana's head football trainer from 2004-06. Dean was a head trainer in the NFL for 41 seasons – 31 with the New Orleans Saints, two with the Washington Redskins, and eight with the Detroit Lions.

A 1970 IU graduate, Dean is in the National Athletic Trainers Association Hall of Fame and the New Orleans Saints Hall of Fame.

Rhett's wife, Kayna - an honorary Hoosier, is also in television as a national correspondent for ABC News. They have two future Hoosier wide receivers, Conway (4) and Wylder (3).

**2022 RADIO AFFILIATES** 

## JOE SMITH



Joe Smith is celebrating his 40th season with the IU Radio Network. He has handled pregame, halftime, and post-game duties for Indiana football and men's basketball since 1983, and he will host the football post-game, call-in show in 2022. Smith, the sports director of WGCL-AM 1370 in Bloomington, is in his 53rd year of radio broadcasting in Bloomington. He began his broadcasting career in 1969 at WAIK Radio in Galesburg, Illinois. From 1973-89, Smith worked on "RFD-4 Agri-Business Show" on WTTV-4 with the late Bob Cook.

In 1998, Smith was named Indiana Sportscaster of the Year; in April 2003, he was inducted into the Indiana Sportswriters/Sportscasters Hall of Fame; and in Aug. 2021, he was welcomed into the Monroe County Sports Hall of Fame. Smith handled the IU TV Warmup Shows from 1978-82, and he hosted several IU Coaches Shows from 1983-96 and again from 2002-04.

He received the J.W. Bill Orwig Medal that goes to non-IU alumni for distinguished service to the University in June 2004.

In March 2020, Smith was given the IU Bicentennial Medal by President Michael A. McRobbie, awarded to organizations and individuals who, through their personal, professional, artistic or philanthropic efforts, have broadened the reach of Indiana University around the state, nation, and world.

He has two children, both of whom are Indiana University graduates. Jeff, resides in Brownsburg, Indiana, with his wife, Kristen, and their sons, Jayden, Kaleb, and Logan. Joe's daughter, Jamie, and her husband, Eric, reside in Bloomington with their son, Ethan, and two daughters, Emerson and Carolina.

#### JOHN HERRICK



John Herrick enters his first season with the IU Radio Network. He will handle pregame, halftime, and post-game duties.

Herrick is currently a news anchor at 93.1 WIBC and Network Indiana in Indianapolis. A seasoned sportscaster and

news reporter, he has been with

Emmis Communications since 2017.

Herrick broadcasts football, basketball, baseball, volleyball, and softball games for the IHSAA Champions Radio and TV Network, the ISC Sports Network, ESPN+, and Ninestar TV. He has also filled in as the host of Indiana Sports Talk.

Batesville - 103.9 WRBI-FM Bedford - 105.5 WQRK-FM Bloomington - 105.1 WHCC-FM Boonville - 1540 WBNL-AM Columbus - 102.9 WXCH-FM Fort Wayne - 1380 WKJG-AM Fort Wayne - 92.3 WFWI-FM French Lick - 100.1 WFLQ-FM Indianapolis - 1070 WFNI-AM Indianapolis - 107.5 WFNI-FM Indianapolis - 93.1 WIBC-FM Jasper - 104.7 WITZ-FM Jeffersonville - 1450 WXVW-AM Kendallville - 1140 WAWK-AM Kendallville - 95.5 WAWK-FM Kokomo - 1350 WIOU-AM Linton - 93.3 WQTY-FM Loogootee - 94.5 WRZR-FM Louisville - 1450 WXVW-AM Madison - 1270 WXGO-AM Madison - 96.7 WORX-FM Marion - 1400 WBAT-AM Michigan City - 95.9 WEFM-FM Mount Vernon - 106.7 WYFX-FM Portland - 1440 WPGW-AM Portland - 100.9 WPGW-FM Richmond - 95.3 WH0N-AM Salem - 1220 WSLM-AM Salem - 97.9 WSLM-FM Sebree - 97.7 WREF-FM

Seymour - 92.7 WXKU-FM

Tell City - 1230 WTCJ-AM

South Bend - 103.1 WHME-FM

Tell City - 91.5 WTCJ-FM Terre Haute - 105.5 WZJK-FM Vincennes - 1450 WAOV-AM Vincennes - 92.1 WZDM-FM Nationwide - Sirius XM Worldwide - Sidearm Sports Worldwide - Tuneln

**Affiliates Subject To Change** 



THE LAST TIME		
PASSING         An Individual Attempted 40 Passes:         IU:       Michigan, Connor Bazelak (49), 10/8/22         Opp:       at Cincinnati, Ben Bryant (40), 9/24/22	RUSHING         An Individual Attempted 40 Rushes:         IU:       at Penn State, BenJarvus Green-Ellis (42), 11/15/03         Opp:       Michigan State, Javon Ringer (44), 9/27/08	RECEIVING An Individual Caught 10-Or-More Passes: IU: at Cincinnati, Cam Camper (10), 9/24/22 Opp: Michigan, Ronnie Bell (11), 10/8/22
An Individual Attempted 50 Passes: IU: at Cincinnati, Connor Bazelak (66), 9/24/22 Opp: at Virginia, K. Benkert (66), 9/9/17	An Individual Attempted 50 Rushes:           IU:         at Wisconsin, Anthony Thompson (52), 11/11/89           Opp:         Michigan State, Lorenzo White (56), 11/14/87	Two Individuals Caught 10-Or-More Passes: IU: at Maryland, 10/28/17 Whop Philyor (13), Luke Timian (13) & Simmie Cobbs (10)
An Individual Attempted 60 Passes:IU:at Cincinnati, Connor Bazelak (66), 9/24/22Opp:at Virginia, K. Benkert (66), 9/9/17	An Individual Rushed For 100 Yards: IU: Idaho, Shaun Shivers (155), 9/10/22 Opp: Michigan, Blake Corum (124), 10/8/22	Three Individuals Caught 10-Or-More Passes: IU: at Maryland, 10/28/17 Whop Philyor (13), Luke Timian (13) & Simmie Cobbs (10)
An Individual Completed 25 Passes:IU:Michigan, Connor Bazelak (25), 10/8/22Opp:at Cincinnati, Ben Bryant (24), 9/24/22	An Individual Rushed For 150 Yards: IU: Idaho, Shaun Shivers (155), 9/10/22 Opp: Illinois, Chase Brown (199), 9/2/22	An Individual Caught 10-Or-More Passes In Consecutive Games: IU: Whop Philyor, 2019 at Michigan State (14), 9/28/19; vs. Rutgers (10), 10/12/19
An Individual Completed 30 Passes: IU: at Cincinnati, Connor Bazelak (31), 9/24/22 Opp: Western Kentucky, Austin Reed (33), 9/17/22	An Individual Rushed For 200 Yards:           IU:         Virginia, Stevie Scott III (204), 9/8/18           Opp:         Maryland, Anthony McFarland (210), 11/10/18	An Individual Had 100 Yards Receiving In A Game: IU: at Cincinnati , Cam Camper (126), 9/24/22 Opp: Michigan, Ronnie Bell (121), 10/8/22
An Individual Passed For 300 Yards: IU: Western Kentucky, Connor Bazelak (364), 9/17/22 Opp: at Cincinnati, Ben Bryant (354), 9/24/22 An Individual Passed For 400 Yards: IU: at Ohio State, Michael Penix Jr. (491), 11/21/20	An Individual Rushed For 300 Yards: IU: at Rutgers, Tevin Coleman (307), 11/15/14 Opp: Penn State, Larry Johnson (327), 11/16/02 Two Or More Players Had 100 Yards Rushing In Same Game: IU: Rutgers, Morgan Ellison (149) & Cole Gest (104), 11/18/17	Two Individuals Had 100 Yards Receiving In A Game: IU: Illinois, 9/2/22 Cam Camper (156) & D.J. Matthews Jr. (109) Opp: at Maryland, 10/30/21 Carlos Carriere (134) & Rakim Jarrett (102)
Opp: at Maryland, Taulia Tagovailoa (462), 10/30/21 <b>An Individual Passed For 300 Yards In Consecutive Games:</b> IU: Michael Penix Jr., 2020 vs. Michigan (342), 11/7/20; at Michigan State (320), 11/14/20; at Ohio State (491), 11/14/20	Opp:         Ohio State, Dobbins (193) & Teague (106), 9/14/19           A Team Rushed For Over 300 Yards:         Maryland (414), 10/29/16           IU:         Maryland (414), 10/29/16           Opp:         Ohio State (307), 11/21/20	An Individual Had 150 Yards Receiving In A Game:         IU:       Illinois, Cam Camper (156), 9/2/22         Opp:       at Nebraska, Trey Palmer (157), 10/1/22         An Individual Had 200 Yards Receiving In A Game:         IU:       at Ohio State, Ty Fryfogle (218), 11/21/20         Opp:       Illinois, Steve Hull (224), 11/9/13
An Individual Passed For 300 Yards In Three Straight Games: IU: Michael Penix Jr., 2020 vs. Michigan (342), 11/7/20; at Michigan State (320), 11/14/20; at Ohio State (491), 11/14/20	IU:         Maryland (414), 10/29/16           Opp:         at Wisconsin (554), 11/16/13           A Team Rushed For Over 450 Yards:         Iu:           IU:         Indiana State (455), 8/30/14	An Individual Had Back-To-Back 100-Yard Receiving Games: IU: Ty Fryfogle, 2020 vs. Michigan (142), 11/7/20; at Michigan State (200), 11/14/20; at Ohio State (218), 11/21/20
An Individual Threw Four Touchdown Passes: IU: at Ohio State, Michael Penix Jr. (5), 11/21/20 Opp: at Cincinnati, Ben Bryant (4), 9/24/22 An Individual Threw Five Touchdown Passes:	Opp: at Wisconsin (554), 11/16/13 A Team Was Held To Under 50 Yards Rushing: IU: Michigan (19), 10/8/22 Opp: at Cincipacti (00) 9/2/22	An Individual Had Three Straight 100-Yard Receiving Games: IU: Ty Fryfogle, 2020 vs. Michigan (142), 11/7/20; at Michigan State (200), 11/14/20; at Ohio Crete (210), 11/1/20/20
IU:at Ohio State, Michael Penix Jr. (5), 11/21/20Opp:Michigan, Shea Patterson (5), 11/23/19An Individual Threw Six Touchdown Passes:IU:Purdue, Tre Roberson (6), 11/30/13Opp:Iowa, Nate Stanley (6), 10/13/18	Opp:       at Cincinnati (40), 9/24/22         A Team Was Held To Under 100 Yards Rushing:         IU:       Michigan (19), 10/8/22         Opp:       at Cincinnati (40), 9/24/22         An Individual Scored On A Run Of 60 Yards:         IU:       at Maryland, Stephen Carr (66), 10/30/21	at Ohio State (218), 11/21/20 An Individual Had Back-To-Back 200-Yard Receiving Games: IU: Ty Fryfogle, 2020 at Michigan State (200), 11/14/20; at Ohio State (218), 11/21/20 An Individual Scored On A 60-Yard Reception: IU: Idaho, AJ Barner (76), 9/11/21
A Team Had 10 or Fewer Passing Attempts: IU: at Michigan (8), 11/1/14 Opp: Charleston Southern (10), 10/7/17 A Team Had Five Or Fewer Completions:	Opp:       at Maryland, Javon Leake (60), 10/19/19         An Individual Scored On A Run Of 70 Yards:         IU:       Rutgers, Zander Diamont (79), 10/17/15         Opp:       Michigan State, Jalen Nailor (75), 9/22/18	Opp:at Nebraska, Trey Palmer (71), 10/1/22An Individual Scored On A 70-Yard Reception:IU:Idaho, AJ Barner (76), 9/11/21Opp:at Nebraska, Trey Palmer (71), 10/1/22
IU:         at Michigan (5), 11/1/14           Opp:         Rutgers (5), 10/12/19           A Team Had Zero Completions:         Rutgers (5), 10/12/19	An Individual Scored On A Run Of 80 Yards: IU: at Ohio State, Tevin Coleman (90), 11/22/14 Opp: Duke, Wilson (85), 12/26/15	An Individual Scored On An 80-Yard Reception:           IU:         at Wisconsin, James Hardy (83), 10/1/05           Opp:         Michigan State, R.J. Shelton (86), 10/1/16
Opp:     Charleston Southern (0), 10/7/17       A Team Had Zero Yards Passing:     Opp:       Opp:     Charleston Southern (0), 10/7/17	An Individual Ran For Three Touchdowns:           IU:         Maryland, Stevie Scott III (3), 11/28/20           Opp:         Michigan, Karan Higdon (3), 10/14/17	An Individual Caught Two Touchdown Passes:         IU:       at Maryland, Peyton Hendershot (2), 10/30/21         Opp:       Michigan, ornelius Johnson (2), 10/8/22
A Team Had Fewer Than 50 Yards Passing: IU: at Michigan (24), 11/1/14 Opp: Rutgers (1), 10/12/19	An Individual Had Back-To-Back 100-Yard Rushing Games: IU: Stevie Scott III, 2019 Rutgers (164), 10/12/19; at Maryland (108), 10/19/19	An Individual Caught Three Touchdown Passes:         IU:       at Ohio State, Ty Fryfogle (3), 11/21/20         Opp:       at Cincinnati, Tyler Scott (3), 9/24/22
A Team Had Fewer Than 100 Yards Passing: IU: Minnesota (77), 11/20/21 Opp: Rutgers (1), 10/12/19	An Individual Had Back-To-Back 150-Yard Rushing Games: IU: Jordan Howard, 2015 Iowa (174), 11/7/15; Michigan (238), 11/14/15	An Individual Caught Four Touchdown Passes:           IU:         Michigan State, James Hardy (4), 10/28/06           Opp:         Michigan, Jehu Chesson (4), 11/14/15

An Individual Had Back-To-Back 200-Yard Rushing Games: IU: Tevin Coleman, 2014 at Rutgers (307), 11/15/14; at Ohio State (228), 11/22/14



YARDS A Team Gained 500 Total Yards: IU: at Western Kentucky (507), 9/25/21 Opp: Western Kentucky (545), 9/17/22	DEFENSE An Individual Made 10 Tackles: IU: Michigan, Bradley Jennings Jr. (13), 10/8/22 Opp: at Cincinnati, Ivan Pace Jr. (15), 9/24/22	SPECIAL TEAMS           An Individual Scored On A Punt Return:           IU:         Idaho, D.J. Matthews Jr. (81), 9/11/21           Opp:         at Maryland, D. Savage (16, blocked), 10/28/17
Opp:         Western Kentucky (545), 9/17/22           A Team Gained 600 Total Yards:         IU:         Maryland (650), 10/29/16           Opp:         at Ohio State (607), 11/21/20	Opp:at Cincinnati, Ivan Pace Jr. (15), 9/24/22An Individual Made 15 Tackles:IU:Wisconsin, Chase Dutra (15), 11/4/17Opp:at Cincinnati, Ivan Pace Jr. (15), 9/24/22	An Individual Scored On A Kickoff Return: IU: at Northwestern, Tevin Coleman (96), 9/29/12 Opp: Cincinnati, Tre Tucker (99), 9/18/21
IU:         at Michigan (195), 11/6/21           Opp:         Idaho (196), 9/11/21	An Individual Made 20 Tackles:           IU:         at Michigan State, Austin Thomas (22), 10/13/07           Opp:         at Wisconsin, Nick Greisen (20), 10/6/01	An Individual Blocked A Punt:IU:at Maryland, Miles Marshall, 10/30/21Opp:at Nebraska, Chris Kolarevic, 10/1/22
An Individual Gained 400 Total Yards:         IU:       at Ohio State, Michael Penix Jr. (491), 11/21/20         Opp:       at Maryland, Taulia Tagovailoa (462), 10/30/21         SCORING	An Individual Had Three Straight Double-Digit Tackle Games: IU: Cam Jones, 2022 Western Kentucky (13), 9/17/22; at Cincinnati (11), 9/24/22; at Nebraska (11), 10/1/22	An Individual Blocked A Field Goal: IU: Michigan, James Head Jr., 10/8/22 Opp: Michigan, Mike Morris, 10/8/22
An Individual Scored Three Touchdowns: IU: Maryland, Stevie Scott III (3), 11/28/20 Opp: at Cincinnati, Tyler Scott (3), 9/24/22 An Individual Scored Four Touchdowns:	An Individual Had Two Fumble Recoveries:         IU:       Ball State, Jonathan Crawford (2), 9/13/16         An Individual Had Two Forced Fumbles:         IU:       Maryland, Marcus Oliver (2), 10/29/16	An Individual Blocked An Extra Point: IU: Penn State, Brandon Wilson, 10/20/18 A Team Blocked Two Punts in the Same Game: IU: Idaho, 9/11/21
IU:     Michigan State, James Hardy (4), 10/28/06       Opp:     Michigan, Jehu Chesson (4), 11/14/15       An Individual Accounted For Six Touchdowns:       IU:     Purdue, Tre Roberson (6 Passing), 11/30/13	An Individual Had Two Interceptions: IU: at Ohio State, Jamar Johnson (2), 11/21/20 Opp: at Iowa, Riley Moss (2), 9/11/21	A Team Scored on a Punt Return & Blocked Punt Return in Same Game: IU: Idaho, 9/11/21 D.J. Matthews Jr. 81-yard punt return; Javon Swinton 4-yard blocked punt return
An Individual Had Rushing & Receiving Touchdown In Same Game: IU: at Cincinnati, Shaun Shivers, 9/24/22 (1 rush, 1 receiving) Opp: Ohio State, TreVeyon Henderson, 10/23/21	An Individual Had Three Interceptions: IU: at Michigan, Greg Yeldell (3), 10/24/98 Opp: Iowa, Grant Steen (3), 10/19/02 An Individual Recorded 2.0 Sacks	A Team Scored On A Punt & Interception Return In The Same Game: IU: Western Michigan, 9/2/06 Chris Phillips 66-yard interception return; Tracy Porter 86-yard punt return
(2 rush, 1 receiving) An Individual Scored On A Two-Point Conversion: IU: Western Kentucky, 9/17/22 Donaven McCulley pass from Connor Bazelak Opp: Cincinnati, 9/18/21 Leonard Taylor pass from Desmond Ridder A Team Scored A Safety: IU: Idaho, Team, 9/10/22 Opp: Ohio State, Marvin Harrison Jr., 10/23/21 A Team Recorded A Shutout: IU: at Michigan State (24-0), 11/14/20 Opp: at Penn State (24-0), 10/2/21 A Team Scored 28 Points In A Quarter:	IU:       at Nebraska, Noah Pierre (2.0), 10/1/22         Opp:       at Nebraska, Garrett Nelson (2.0), 10/1/22         An Individual Recorded 3.0 Sacks       IU:         IU:       at Penn State, Tegray Scales (3.0), 9/30/17         Opp:       Penn State, Tegray Scales (3.0), 9/30/17         Opp:       Penn State, Shaka Toney (4.0), 10/20/18         An Individual Recorded 4.0 Sacks       IU:         IU:       Central Michigan, Matt Mayberry (4.0), 11/1/08         Opp:       Penn State, Shaka Toney (4.0), 10/20/18         An Individual Scored On An Interception Return:       IU:         IU:       vs. Tennessee, Jamar Johnson (63), 1/2/20         Opp:       Michigan State, Cal Haladay (30), 10/16/21         An Individual Scored On A Fumble Return:       IU:         IU:       Rutgers, Reakwon Jones (17), 10/12/19	A Team Scored On A Punt & Fumble Return In The Same Game: IU: Georgia Southern, 9/23/17 Andre Brown Jr. 22-yard fumble return; J-Shun Harris II 70-yard punt return MISCELLANEOUS Beat a Ranked Opponent: at No. 16 Wisconsin, 12/5/20 Indiana 14, Wisconsin 6 Beat a Ranked Opponent On The Road: at No. 16 Wisconsin, 12/5/20 Indiana 14, Wisconsin 6 Beat a Top 10 Opponent: No. 8 Penn State, 10/24/20 Indiana 36, Penn State 35 (07) Overcame 17-or-more Point Deficit To Win:
IU:         Rutgers (28 - 3rd quarter), 10/17/15           Opp:         at Cincinnati (28 - 2nd quarter), 9/24/22           A Team Scored 30 Points In A Half:         IU:         Idaho (35 - 2nd half), 9/10/22           Opp:         at Cincinnati (38 - 1st half), 9/24/22           A Team Scored 40 Points In A Half:         IU:         Indiana State (45 - 1st half), 8/29/13           Opp:         Ohio State (44 - 1st half), 10/23/21	Opp: at Cincinnati, Dominique Perry (14), 9/24/22 An Individual Had an Interception and Fumble Recovery: IU: Western Kentucky, Myles Jackson, 9/17/22	11/21/15 at Maryland Maryland led 21-3 with 5:32 remaining in the first quarter before Indiana went on a 44-7 run for a 47-28 victory Scored On The Game's First Play: Reakwon Jones 17-yard fumble return
FIELD GOALS         An Individual Kicked Three Field Goals:         IU:       Western Kentucky, Charles Campbell (4), 9/17/22         Opp:       Western Kentucky, Brayden Narveson (3), 9/17/22         An Individual Kicked Four Field Goals:       IU:         IU:       Western Kentucky, Charles Campbell (4), 9/17/22         Opp:       vs. Tennessee, Brent Cimaglia (3), 1/2/20         An Individual Kicked A 50-Yard Field Goal:       IU:         U:       Western Kentucky, Charles Campbell (51), 9/17/22         Opp:       vs. Tennessee, Brent Cimaglia (3), 1/2/20         An Individual Kicked A 50-Yard Field Goal:       IU:         U:       Western Kentucky, Charles Campbell (51), 9/17/22         Opp:       at Michigan State, Matt Coghlin (51), 10/16/21		



SCOF	RING D	RIVES			
Plays	Yds	Time	Result	Qtr.	Scoring Play
ILLINOIS	(5)				
8	39	1:57	FG	1	Campbell 36-yard field goal
1	52	0:08	TD	2	Matthews Jr. 52-yard pass from Bazelak (Campbell kick)
6	50	1:54	FG	2	Campbell 43-yard field goal
12	54	3:37	FG	2	Campbell 43-yard field goal
12	75	1:53	TD	4	Shivers 1-yard run (Campbell kick)
DAHO (6)	)				
8	70	2:46	TD	3	McCulley 4-yard run (Campbell kick)
			S	3	Safety
4	64	1:10	TD	3	Barner 43-yard pass from Bazelak (Campbell kick)
5	72	1:43	TD	3	Matthews Jr. 26-yard pass from Bazelak (Campbell kick)
6	41	2:36	TD	4	Henderson 8-yard run (pass failed)
1	46	0:08	TD	4	Shivers 46-yard run (pass failed)
WESTERI	N KEN	тиску	(7)		
10	49	3:16	FG	1	Campbell 34-yard field goal
6	41	2:22	TD	2	Coby 5-yard pass from Bazelak (Campbell kick)
11	62	2:43	FG	3	Campbell 32-yard field goal
9	90	2:56	TD	4	Henderson 19-yard rush (pass failed)
4	2	1:33	FG	4	Campbell 32-yard field goal
9	75	2:59	TD	4	Camper 4-yard pass from Bazelak (McCulley reception
4	(-8)		FG	OT	Campbell 51-yard field goal
AT CINCI	NNAT	(4)			
16	66	4:45	FG	1	Campbell 27-yard field goal
4	39	1:05	TD	2	Henderson 19-yard pass from Bazelak (Campbell kick
11	51	3:07	TD	3	Shivers 2-yard pass from Bazelak (Campbell kick)
3	58	0:46	TD	4	Shivers 47-yard rush (Campbell kick)
AT NEBR	ASKA	(3)			
			TD	2	Jackson 0-yard fumble return (Campbell kick)
7	75	2:45	TD	2	Simmons 13-yard pass from Bazelak (Campbell kick)
6	70	1:53	TD	2	Shivers 1-yard rush (Campbell kick)
MICHIGA	N (2)				
10	76	2:46	TD	1	Henderson 11-yard pass from Bazelak (Campbell kick
12	52	3:54	FG	2	Campbell 41-yard field goal

## SCORING BREAKDOWN

## **INDIANA DRIVES**

Totals: 27 scoring drives (17 TD, 9 FG, 1 safety) Special Teams/Defense: Safety - Idaho, 9/10. Jackson 0-yard fumble recovery - at Nebraska, 10/1.

## LONGEST SCORING DRIVES BY:

Plays:	16 12, 3x	at Cincinnati (9/24) Last: MICHIGAN (10/8)
Yards:	90 76	WESTERN KENTUCKY (9/17) MICHIGAN (10/8)
Time:	4:45 3:54	at Cincinnati (9/24) MICHIGAN (10/8)

## OPPONENT DRIVES

Totals: 31 scoring drives (23 TD, 8 FG) Special Teams/Defense: Perry 14-yard fumble recovery - at Cincinnati, 9/24. Hartzog 30yard blocked punt return - at Nebraska, 10/1.

## LONGEST SCORING DRIVES BY:

Plays:	13 12, 2x	IDAHO (9/10) Last: at Nebraska (10/1)
Yards:	98, 2x 87	Last: MICHIGAN (10/8) at Nebraska (10/1)
Time:	7:17 6:25	IDAHO (9/10) IDAHO (9/10)



INDIANA GAME-BY-G	AMF											
	2400E											
	ILL	IDAHO	WKU	CIN	NEB	MICH	UMD	RUT	PSU	OSU	MSU	PUR
First Downs	20	21	28	27	14	21						
Rushing	2	10	9	6	2	5						
Passing	15	9	15	16	10	12						
Penalty	3	2	4	5	2	4						
let Yards Rushing	32	239	120	68	67	19						
Rushing Attempts	26	36	35	38	23	25						
Average Per Rush	1.2	6.6	3.4	1.8	2.9	0.8						
Rushing Touchdowns	1	3	1	1	1							
Yards Gained	58	254	150	129	95	84						
Yards Lost	26	15	30	61	28	65						
et Yards Passing	330	197	364	280	223	203						
Completions	28	16	33	31	22	25						
Attempts	52	29	55	66	44	49						
Interceptions	1	1		2	1	1						
Yards Per Attempt	6.3	6.8	6.6	4.2	5.1	4.1						
Yards Per Completion	11.8	12.3	11.0	9.0	10.1	8.1						
Passing Touchdowns	1	2	2	2	1	1						
al Offensive Yards	362	436	484	348	290	222						
Plays	78	65	90	104	67	74						
Yards Per Play	4.6	6.7	5.4	3.3	4.3	3.0						
nbles-Lost	1-1	1-1	1-1	2-1								
nalties-Yards	3-35	3-25	6-65	6-58	11-92	4-50						
its-Yards	6-283	2-104	4-176	7-315	11-442	6-289						
Yards Per Punt	39.7	52.0	44.0	45.0	40.3	48.2						
Net Yards Per Punt	35.2	38.5	41.5	42.7	36.9	43.8						
Inside 20	2	1	2	2	3	2						
50+ Yard Kicks	1	2	1	3	4	2						
Touchbacks	1			1								
Fair Catch	3			2	4							
koffs-Yards	6-373	6-365	7-446	5-321	4	3-182						
Yards Per Kickoff	62.2	60.8	63.7	64.2	260	60.7						
Net Yards Per Kickoff	42.8	40.0	36.7	40	65.0	41.3						
Touchbacks	4	5	3	40	4							
t Returns			1	3	1	1						
Yards			4	15		8						
Touchdowns												
Yards Per Return			4.0	5.0		8.0						
koff Returns	1	2	4.0 3	<u> </u>		0.U 1						
	21	51	47	27	<b>1</b> 21	20						
Yards												
Touchdowns												
Yards Per Return		25.5	15.7	13.5	21.0	20.0						
erceptions	1		1	1	1	1						
Yards			10									
Touchdowns												
ble Recoveries	3		1		1							
Returns-Yards	8											
Touchdowns					1							
scellaneous Yards			54									
session Times	23:27	22:02	27:39	29:01	25:09	22:07						
1st Quarter	4:21	5:34	6:26	8:29	5:08	5:43						
2nd Quarter	6:23	2:08	7:17	5:22	8:04	7:55						
3rd Quarter	7:55	8:15	6:55	9:34	8:03	5:35						
4th Quarter	4:48	6:05	7:01	5:36	3:54	2:54						
-Down Conversions	10-of-19	7-of-13	6-of-17	12-of-25	2-of-15	5-of-15						
-Down Conversions		1-of-2	1-of-3	0-of-4	0-of-1	0-of-1						
Zone Scoring	2-of-2	2-of-5	6-of-7	3-of-4	2-of-2	2-of-3						
Touchdowns	1	2	3	2	2	1						
Field Goals	1		3	1		1						
ks By-Yards	3-22	3-15	2-15	2-15	4-48							
Kicks	2-2	3-3	1-1	3-3	3-3	1-1						
d Goals	3-3	0-1	4-4	1-1		1-2						
al Points	23	35	33	24	21	10						
Touchdowns Rushing	1	3	1	1	1							
Touchdowns Passing	1	2	2	2	1	1						
Touchdown Returns												
Other Touchdowns					1							
Safeties		1										
Kick PAT-Attempts	2-2	3-3	1-1	3-3	3-3	1-1						
2pt PAT-Attempts	Z-Z	0-2	1-1	3-3	3-3							
Field Goals-Attempts	3-3	0-1	4-4	1-1		1-2						
oints Off Turnovers			9	7	7							

OPPONENT GAME-BY	-GAME											
		IDAUO	14/1/11	CIN.	NED	MICH	LINAD	דווק	Dell	001	MOU	DUP
First Downs	1LL 29	IDAHO 14	25	CIN 15	NEB 22	MICH 26	UMD	RUT	PSU	OSU	MSU	PUR
Rushing	<b>29</b> 16	7	<b>25</b> 9	15	7	<b>20</b> 11						
Passing	10	6	13	13	12	13						
Penalty	2	1	3	1	3	2						
Net Yards Rushing	216	126	216	40	115	165						
Rushing Attempts	54	44	36	30	51	40						
Average Per Rush	4.0	2.9	6.0	1.3	2.3	4.1						
Rushing Touchdowns			1	1	2	1						
Yards Gained	262	157	238	59	172	181						
Yards Lost	46	31	22	19	57	16						
Net Yards Passing	232	204	329	354	270	304						
Completions	21	13	33	24	18	28						
Attempts	36	23	45	40	27	36						
Interceptions	1		1	1	1	1						
Yards Per Attempt	6.4	8.9	7.3	8.8	10.0	8.4						
Yards Per Completion	11.0	15.7	10.0	14.8	15.0	10.9						
Passing Touchdowns	2	3	2	4	2	3						
Total Offensive Yards	448	330	545	394	385	469						
Plays	90	67	81	70	78	76						
Yards Per Play	5.0	4.9	6.7	5.6	4.9	6.2						
Fumbles-Lost	4-3	1-0	2-1	0-0	2-1	1-0						
Penalties-Yards	8-81	7-51	8-83	8-77	12-111	10-85						
Punts-Yards	4-114	5-175	3-134	8-373	8-313	3-145						
Yards Per Punt	28.5	35.0	44.7	46.6	39.1	48.3						
Net Yards Per Punt	28.5	31.0	43.3	46.0	40.4	45.7						
Inside 20	1		1	3	3	1						
50+ Yard Kicks			1	3	1	1						
Touchbacks		1										
Fair Catch	2	1	1	3	1							
Kickoffs-Yards	5-325	6-249	7-441	8-512	6-387	6-375						
Yards Per Kickoff	65.0	41.5	63.0	64.0	64.5	62.5						
Net Yards Per Kickoff	40.8	33.0	42.9	42.9	40.2	40.7						
Touchbacks	4		4	6	5	3						
Punt Returns	1	2	2	1	4	4						
Yards	7	27	10	6	78	36						
Touchdowns					1							
Yards Per Return	7.0	13.5	5.0	6.0	19.5	9.0						
Kickoff Returns	2		1	1		3						
Yards	26		26	21		58						
Touchdowns												
Yards Per Return	13.0		26.0	21.0		19.3						
nterceptions	1	1		2	1	1						
Yards	22			32								
Touchdowns												
Fumble Recoveries	1	1	1	1								
Returns-Yards				14								
Touchdowns				1								
Miscellaneous Yards												
Possession Times 1st Quarter	<b>36:33</b> 10:39	<b>37:58</b> 9:26	32:21 8:34	<b>29:59</b> 5:31	<b>34:51</b> 9:52	<b>37:53</b> 9:17						
2nd Quarter	8:37	9:26	7:43	9:38	9:52 6:56	7:05						
3rd Quarter	7:05	6:45	8:05	9:38 5:26	6:55	9:25						
4th Quarter	10:12	8:55	7:59	9:24	11:06	12:06						
3rd-Down Conversions	9-of-17	7-of-16	5-of-14	5-of-16	7-of-16	7-of-14						
Ath-Down Conversions	0-of-2	1-of-2	0-of-1	0-of-1		0-of-1						
Red Zone Scoring	3-5	3-3	4-of-5	3-of-3	2-of-3	3-of-5						
Touchdowns	2	3	1	2	2-01-3	3						
Field Goals	1	1	3	1								
Sacks By-Yards	1-14		3-15	5-49	3-26	7-61						
PAT Kicks	2-2	1-1	3-13	6-6	5-5	4-4						
ield Goals	2-2	1-1	3-5	1-1		1-2						
	~ ~ ~		55			12						
Fotal Points	20	22	30	45	35	31						
Touchdowns Rushing			1	1	2	1						
Touchdowns Passing	2	3	2	4	2	3						
Touchdown Returns					1							
Other Touchdowns				1								
Safeties												
Kick PAT-Attempts	2-2	1-1	3-3	6-6	5-5	4-4						
		0-2	3-3		0	4-4						
2nt PAT_Attomate	-											
2pt PAT-Attempts												
Field Goals-Attempts	2-2	1-1	3-5	1-1		1-2						



## INDIVIDUAL GAME-BY-GAME

RUSHING													
(ATT-YDS-TD)	ILL	IDAHO	WKU	CIN	NEB	MICH	UMD	RUT	PSU	OSU	MSU	PUR	
Bazelak, Connor	5(-3)-0	1-(-4)-0	8-(-3)-0	6-(-41)-0	7(-19)-0	7-(-61)-0							
Henderson, Josh	6-7-0	7-58-1	11-65-1	12-29-0	5-22-0	6-10-0							
Howland, Trent	DNP	2-12-0	DNP										
Lucas, Jaylin	DNP	4-16-0			3-39-0	4-45-0							
Matthews Jr., D.J.			1-0-0		DNP	DNP							
McCulley, Donaven		1-4-1		1-1-0	1-0-0	1-0-0							
Shivers, Shaun	15-28-1	20-155-1	15-58-0	19-79-1	9-25-1	7-25-0							
TEAM		1-(-2)-0											

## RECEIVING

(REC-YDS-TD)	ILL	IDAHO	WKU	CIN	NEB	MICH	UMD	RUT	PSU	OSU	MSU	PUR	
Barner, AJ	4-25-0	3-57-1	2-4-0	1-12-0	3-23-0	DNP							
Bomba, James			1-5-0	DNP	DNP	DNP							
Camper, Cam	11-156-0	4-43-0	8-93-1	10-126-0	DNP	2-39-0							
Coby, Andison			1-5-1	3-38-0	5-54-0	2-18-0							
Henderson, Josh		2-15-0	1-32-0	3-29-1	3-44-0	4-34-1							
Holt-Bennett, Malachi				1-5-0	1-7-0								
Lucas, Jaylin	DNP		1-7-0	1-1-0		3-20-0							
Matthews Jr., D.J.	7-109-1	3-51-1	5-41-0	2-(-3)-0	DNP	DNP							
McCulley, Donaven	1-1-0	1-15-0	2-53-0	2-16-0		3-18-0							
Shivers, Shaun	1-9-0	1-3-0	4-31-0	5-22-1	2-5-0	4-17-0							
Simmons, Emery	2-22-0	2-13-0	4-51-0	1-6-0	6-57-1	7-57-0							
Steinfeldt, Aaron			1-14-0	2-28-0									
Swinton, Javon	2-8-0		3-28-0		2-33-0	DNP							-

## PASSING

## Bazlak, Connor

	C-A-I	Pct.	Yards	TD	Long	Sack-Yards	Efficiency
ILLINOIS	28-52-1	53.8	330	1	52	1-14	109.7
IDAHO	16-29-1	55.2	197	2	43		128.1
WESTERN KY.	33-55-0	60.0	364	2	48	3-15	127.59
at Cincinnati	31-66-2	47.0	280	2	20	5-46	86.55
at Nebraska	22-44-1	50.0	223	1	28	3-26	95.53
MICHIGAN	25-49-1	51.0	203	1	33	7-61	88.47
MARYLAND							
at Rutgers							
PENN STATE							
at Ohio State							
at Michigan Stat	te						
PURDUE							

## KICKING & PUNTING

KICKUFFS		Total	Kick				Rtn.	Yds./
Season	КО	Yards	Avg.	TB	0B	Returns	Yds.	Rtn.
Freeman, Chris	24	1474	61.4	15	2			
Campbell, Charles	6	387	64.5	4				
Quintero, Alejandro	1	65	65.0	1				
						7	131	18.7

		Total			Kick		Rtn.	Yds./
Season	КО	Yards	TB	0B	Avg.	Returns	Yds.	Rtn.
ILLINOIS	6	373	4		62.2	2	26	13.0
IDAHO	6	365	5		60.8			
WESTERN KY.	7	446	3	2	63.7	1	26	26.0
at Cincinnati	5	321	4		64.2	1	21	21.0
at Nebraska	4	260	4		65.0			
MICHIGAN	3	182			60.7	3	58	19.3
MARYLAND								
at Rutgers								
PENN STATE								
at Ohio State								
at Michigan State								
PURDUE								

## PUNTING

		Total							
Season	No.	Yds	Avg.	Long	TB	FC	120	50+	Blk
Evans, James	35	1,565	44.7	61	2	9	12	13	
TEAM	1								1

		Total							
Game	No.	Yds	Avg.	Long	TB	FC	120	50+	Blk
ILLINOIS	6	238	39.7	51	1	3	2	1	
IDAHO	2	104	52.0	52				2	
WESTERN KY.	4	176	44.0	50			2	1	
at Cincinnati	7	315	45.0	53	1	2	2	3	
at Nebraska	11	443	40.3	61		4	4	3	1
MICHIGAN	6	289	48.2	52			2	2	
MARYLAND									
at Rutgers									
PENN STATE									
at Ohio State									-
at Michigan State									
PURDUE									-





## INDIVIDUAL GAME-BY-GAME

TACKLES														
(UT-AT)	UT-AT	Total	ILL	<b>IDAHO</b>	WKU	CIN	NEB	MICH	UMD	RUT	PSU	OSU	MSU	PUR
Barner, AJ	0-1	1	0-1	-	-	-	-	DNP						
Bonds, Bryson	2-2	4	-	1-2	-	-	1-0	-						
Bryant, Alfred	10-11	21	2-4	1-4	1-0	1-2	1-1	4-0						
Casey, Aaron	30-16	46	5-3	2-4	6-2	6-4	6-1	5-2						
Casey, Jared	6-4	10	2-2	2-2	2-0	-	DNP	DNP						
Cox, LeDarrius	2-1	3	0-1	1-0	-	1-0	-	-						
Elliott, Demarcus	4-7	11	1-0	0-3	-	1-4	1-0	1-0						
Fitzgerald, Bradley	27-12	39	3-2	2-2	6-4	4-1	7-1	5-2						
Grier, Jordan	2-3	5	1-0	-	-	0-1	0-1	1-1						
Harris, Christian	2-0	2	-	1-0	1-0	-	-	-						
Haynes, Jonathan	6-2	8	1-0	DNP	DNP	1-1	3-0	1-1						
Head Jr., James	2-1	3	DNP	DNP	-	1-1	1-0	-						
Hohlt, Matt	5-3	8	-	0-1	1-0	2-1	0-1	2-0						
Holt-Bennett, Malac	hi 1-0	1	-	-	-	1-0	-	-						
Jackson, Myles	1-5	6	1-0	-	0-2	0-1	-	0-2						
James, Nick	1-2	3	0-2	-	-	DNP	DNP	1-0						
Jennings Jr., Bradley	11-19	30	1-5	0-3	0-1	1-1	3-2	6-7						
Jones, Cam	24-30	54	6-6	2-5	7-6	3-8	6-5	DNP						
Keys, Christopher	5-4	9	DNP	1-1	1-1	-	2-0	1-2						
Lanier, Brylan	3-2	5	3-1	-	DNP	-	-	0-1						
Lucas Jr., Patrick	5-1	6	1-1	1-0	-	-	1-0	2-0						
Matthews, Devon	19-12	31	3-3	3-1	2-4	1-2	2-1	8-1						
Matthews Jr., D.J.	0-1	1	0-1	-	-	-	DNP	DNP						
McCullough, Dasan	15-10	25	2-4	3-2	3-0	-	4-1	3-3						
Moore, Louis	5-2	7	-	0-1	-	-	2-0	3-1						
Mullen, Tiawan	20-8	28	1-3	1-1	7-0	5-1	3-2	3-1						
Murphy, Caleb	1-1	2	-	0-1	-	-	-	1-0						
Nofoagatoto'a, Sio	4-6	10	0-1	1-0	1-1	1-3	-	1-1						
Pierre, Noah	15-8	23	6-1	0-1	5-4	-	3-1	1-1						
Robbins, Beau	3-6	9	2-0	0-2	0-1	0-1	0-1	1-1						
Sanguinetti, Josh	10-8	18	3-5	2-0	2-2	2-1	1-0	-						
Tevis, JH	2-11	13	0-4	0-4	1-0	-	1-2	0-1						
Watley-Neely, Lem	2-0	2	-	-	1-0	1-0	-	-						
Williams, Jaylin	16-7	23	4-2	6-2	3-2	2-1	1-0	DNP						

## INDIVIDUAL GAME-BY-GAME

## TFL & SACKS

TFL (Sacks)	ILL	IDAHO	WKU	CIN	NEB	MICH	UMD	RUT	PSU	OSU	MSU	PUR	
Bryant, Alfred	0.5 ()			1.5 (1.0)									
Casey, Aaron	1.5 ()	1.5 (0.5)	3.0 ()		1.0 ()								
Casey, Jared	0.5 ()					DNP							
Elliott, Demarcus				0.5 (0.5)									
Fitzgerald, Bryant		0.5 (0.5)											
Hohlt, Matt				1.0 ()									
Jackson, Myles				0.5 (0.5)		0.5 ()							
Jennings Jr., Bradley	1.5 (1.0)				1.0 ()	1.0 ()							
Jones, Cam	1.0 (1.0)		1.0 ()		1.0 ()	DNP							
Matthews, Devon				1.0 ()		1.0 ()							
McCullough, Dasan	0.5 ()	2.0 (2.0)	1.0 (1.0)		1.0 (1.0)	0.5 ()							
Moore, Louis					1.0 (1.0)								
Mullen, Tiawan						1.0 ()							
Nofoagatoto'a, Sio				0.5 ()		1.0 ()							
Pierre, Noah	1.0 ()		1.0 (1.0)		2.0 (2.0)								
Robbins, Beau	1.0 (1.0)												
Tevis, JH	2.0 ()												
Williams, Jaylin	0.5 ()		1.0 ()		1.0 ()	DNP							

## TACKLE BREAKDOWN

RUSHING TACKLES	
Jones, Cam	45
Casey, Aaron	30
Jennings, Jr., Bradley	24
Fitzgerald, Bryant	21
Bryant, Alfred	18
Matthews, Devon	15
McCullough, Dasan	14
Sanguinetti, Josh	13
Tevis, JH	12
Elliott, Demarcus	10
Mullen, Tiawan	9
Nofoagatoto'a, Sio	8
Pierre, Noah	8
Williams, Jaylin	8
Robbins, Beau	8
Casey, Jared	7
Hohlt, Matt	7
Lucas Jr., Patrick	6
Haynes, Jonathan	6
Jackson, Myles	5
Keys, Christopher	4
Bonds, Bryson	3
Head Jr., James	3
Cox, LeDarrius	3
James, Nick	2
Grier, Jordan	1
James,Nick	1
Lanier, Brylan	1
TOTALS	292

PASSING TACKLES	
Mullen, Tiawan	17
Matthews, Devon	16
Fitzgerald, Bryant	15
Williams, Jaylin	14
Casey, Aaron	12
Pierre, Noah	9
Jones, Cam	7
Jennings, Jr., Bradley	5
Keys, Christopher	5
McCullough, Dasan	4
Lanier, Brylan	4
Sanguinetti, Josh	4
Grier, Jordan	3
Casey, Jared	3
Nofoagatoto'a, Sio	2
Watley-Neely, Lem	2
Moore, Louis	1
Haynes, Jonathan	1
Bryant, Alfred	1
Bonds, Bryson	1
Tevis, JH	1
TOTALS	127

SPECIAL TEAMS TACKLES	Total	КО	Punt
Moore, Louis	4	2	2
Casey, Aaron	3	1	2
Murphy, Caleb	2		2
Harris, Christian	2		2
McCullough, Dasan	2	2	
Pierre, Noah	2		2
Sanguinetti, Josh	1	1	
Grier, Jordan	1	1	
Hohlt, Matt	1	1	
Williams, Jaylin	1		1
Fitzgerald, Bryant	1		1
Mullen, Tiawan	1		1
TOTALS	21	8	13

## INDIVIDUAL GAME-BY-GAME

## ALL-PURPOSE YARDS

	Total	ILL	IDAHO	WKU	CIN	NEB	MICH	UMD	RUT	PSU	OSU	MSU	PUR
Barner, AJ	121	25	57	4	12	23	DNP						
Bazelak, Connor	(-131)	(-3)	(-4)	(-3)	(-41)	(-19)	(-61)						
Bomba, James	5			5	DNP	DNP	DNP						
Camper, Cam	457	156	43	93	126	DNP	39						
Coby, Andison	115			5	38	54	18						
Cooper Jr., Omar	63	21		27	15	DNP	DNP						
Delp,Connor	13	DNP	DNP		5		8						
Henderson, Josh	345	7	73	97	58	66	44						
Holt-Bennett, Malachi	12				5	7							
Howland, Trent	12	DNP	12	DNP									
Jackson, Myles	10			10									
Lucas, Jaylin	239	DNP	54	27	13	60	85						
Matthews Jr., D.J.	225	109	64	45	7	DNP	DNP						
McCulley, Donaven	108	1	19	53	17		18						
Shivers, Shaun	457	37	158	89	101	30	42						
Simmons, Emery	206	22	13	51	6	57	57						
Steinfeldt, Aaron	42			14	28								
Swinton, Javon	69	8		28		33	DNP						
TEAM	(-2)		(-2)										

## **RED ZONE RECAP**

		INDIANA				OPPONENT	
Opponent S	Scores/Chanc	ces Result	Pct.	Opponent	Scores/Chan	ces Result	Pct.
ILLINOIS	2/2	1 TD, 1 FG	100%	ILLINOIS	3/5	2 TD, 1 FG, 1 Downa, 1 Fumble	60%
IDAHO	2/5 2	2 TD, 1 Missed FG, 1 Downs, End of Game	40%	IDAHO	3/3	2 TD, 1 FG	100%
WESTERN KY.	6/7	3 TD, 3 FG, 1 Fumble	86%	WESTERN KY.	4/5	1 TD, 3 FG, 1 Interception	80%
at Cincinnati	3/4	2 TD, 1 FG, 1 Downs	75%	at Cincinnati	3/3	2 TD, 1 FG	100%
at Nebraska	2/2	2 TD	100%	at Nebraska	2/3	2 TD, End of Game	67%
MICHIGAN	2/3	1 TD, 1 FG, 1 Missed FG	67%	MICHIGAN	3/5	3 TD, 1 Interception, 1 Missed FG	60%
MARYLAND				MARYLAND		·	
at Rutgers				at Rutgers			
PENN STATE				PENN STATE			
at Ohio State				at Ohio State			
at Michigan Sta	te			at Michigan St	ate		
PURDUE				PURDUE			
TOTAL	17/23	11 TD, 6 FG	74%	TOTAL	18/24	12 TD, 6 FG,	79%
		2 Downs, 2 Missed FG, 1 Fumble,			:	2 Interceptions, 1 Downs, 1 Fumble,	

1 End of Game

## 1 Missed FG, 1 End of Game

## GAME LEADERS

Opponent	Rushing Attempts	Rushing Yards	Receptions	Receiving Yards	All-Purpose Yards	Tackles
ILLINOIS	Shivers, Shaun - 15	Shivers, Shaun - 28	Camper, Cam - 11	Camper, Cam - 156	Camper, Cam - 156	Jones, Cam - 12
IDAHO	Shivers, Shaun - 20	Shivers, Shaun - 155	Camper, Cam - 4	Barner, AJ - 57	Shivers, Shaun - 158	Williams, Jaylin - 8
WESTERN KY.	Shivers, Shaun - 15	Henderson, Josh - 65	Camper, Cam - 8	Camper, Cam - 93	Henderson, Josh - 97	Jones, Cam - 13
at Cincinnati	Shivers, Shaun - 19	Shivers, Shaun - 79	Camper, Cam - 10	Camper, Cam - 126	Camper, Cam - 126	Jones, Cam - 11
at Nebraska	Shivers, Shaun - 9	Lucas, Jaylin - 39	Simmons, Emery - 6	Simmons, Emery - 57	Henderson, Josh - 66	Jones, Cam - 11
MICHIGAN	Shivers, Shaun - 7	Lucas, Jaylin - 45	Simmons, Emery - 7	Simmons, Emery - 57	Lucas, Jaylin - 85	Jennings Jr., Bradley - 13
MARYLAND						
at Rutgers						
PENN STATE						
at Ohio State						
at Michigan State						
PURDUE						



## **TURNOVERS BY GAME**

## INDIANA **(10)**

ТҮРЕ	QTR	PLAYER	PLAYS/ YDS	1st DOWNS	RESULT
ILLINOIS (2)					
Interception	3	Smith of Bazelak	5/41	2	TD
Fumble	4	Darkangelo by Camper	7/15	1	Punt

## IDAHO (2)

Fumble	2	Kenion III by Henderson	6/11	1	Punt
Interception	2	McCormick of Bazelak	5/18	1	End of Half

WESTERN KE	NTUCK	(Y (1)			
Fumble	2	Wagner by Bazelak	4/20	1	Punt

## AT CINCINNATI (3)

Interception	<b>ATI (3)</b> 1	Threats of Bazelak	4/	Field Go
Fumble	2	Perry by Bazelak	/	Touchdov
Interception	4	Ward of Bazelak	1/(-1)	End of Gan
AT NEBRASK	A (1)			
	3	Reimer of Bazelak	1/	Interception

## MICHIGAN (1)

Interception 2 IVIOORE OF BAZEIAK 8/34 2	Missed FG	2	Moore of Bazelak	2	Interception
--	-----------	---	------------------	---	--------------

	'		PLAYS/	1st	
ТҮРЕ	QTR	PLAYER	YDS	DOWNS	S RESULT
ILLINOIS (4)					
Fumble	1	Jones by Ford	3/(-1)		Punt
Fumble	3	Pierre by DeVito	6/1	1	Punt
Interception	4	Sanguinetti by DeVito	5/37	1	Fumble
Fumble	4	Williams, J. by Hightower		E	ind of Game
IDAHO ()					

Interception	3	Jackson of Reed	9/90	4	Touchdown	
Fumble	4	Jackson by Simon	4/2		Field Goal	

## AT CINCINNATI (1)

Interception 3 Mullen, Tiawan of Bryant 11/51 4 Touchdown
---

## AT NEBRASKA (2)

Fumble	2	Jackson of Purdy	/	 Touchdown
Interception	3	Fitzgerald of Thompson	3/	 Punt

## MICHIGAN (1)

Interception	3	Matthews, De. of McCarthy	6/23	2	Punt

### TURNOVERS BY PLAYER

FUMBLES													
(#-Lost)	ILL	<b>IDAHO</b>	WKU	CIN	NEB	MICH	UMD	RUT	PSU	OSU	MSU	PUR	
Bazelak, Connor			1-1	1-1									
Camper, Cam	1-1				DNP								
Henderson, Josh		1-1											
TEAM				1-0									

### FORCED FUMBLES

	ILL	<b>IDAHO</b>	WKU	CIN	NEB	MICH	UMD	RUT	PSU	OSU	MSU	PUR	
Bryant, Alfred	1												
Fitzgerald, Bryant					1								
Haynes, Jonathan		DNP	DNP			1							
Jones, Cam			1			DNP							
Moore, Louis					1								
Mullen, Tiawan	1												
Pierre, Noah	1		1										

### FUMBLES RECOVERED

	ILL	<b>IDAHO</b>	WKU	CIN	NEB	MICH	UMD	RUT	PSU	OSU	MSU	PUR	
Jackson, Myles			1		1								
Jones, Cam	1					DNP							
Pierre, Noah	1												
Williams, Jaylin	1					DNP							

INTERCEPTIONS										
(#-Yards)	ILL	<b>IDAHO</b>	WKU	CIN	NEB	MICH	UMD	RUT	PSU	OSU
Fitzgerald, Bryant					1-0					
Jackson, Myles			1-10							
Matthews, Devon						1-0				
Mullen, Tiawan				1-0						
Sanguinetti, Josh	1-0									

MSU

PUR

### LONG PLAY BREAKDOWN

### BY **YARDAGE**

### **OFFENSE (23)**

Yards	Туре	Player(s)	Opponent
*52	Pass	Matthews Jr., D.J. from Bazelak, Connor	Illinois
48	Pass	McCulley, Donaven from Bazelak, Connor	Western Kentucky
*47	Rush	Shivers, Shaun	at Cincinnati
*46	Rush	Shivers, Shaun	Idaho
*43	Pass	Barner, AJ from Bazelak, Connor	Idaho
40	Pass	Camper, Cam from Bazelak, Connor	Illinois
39	Rush	Lucas, Jaylin	Michigan
39	Pass	Camper, Cam from Bazelak, Connor	Illinois
34	Rush	Lucas, Jaylin	at Nebraska
33	Pass	Camper, Cam from Bazelak, Connor	Michigan
32	Rush	Shivers, Shaun	Western Kentucky
32	Pass	Henderson, Josh from Bazelak, Connor	Western Kentucky
31	Rush	Shivers, Shaun	Idaho
30	Pass	Simmons, Emery from Bazelak, Connor	Western Kentucky
28	Pass	Swinton, Javon from Bazelak, Connor	at Nebraska
26	Pass	Camper, Cam from Bazelak, Connor	Western Kentucky
*26	Pass	Matthews Jr., D.J. from Bazelak, Connor	Idaho
24	Pass	Henderson, Josh from Bazelak, Connor	at Nebraska
24	Pass	Simmons, Emery from Bazelak, Connor	Illinois
23	Rush	Shivers, Shaun	Idaho
21	Pass	Coby, Andison from Bazelak, Connor	at Nebraska
21	Rush	Shivers, Shaun	at Cincinnati
20	Pass	Camper, Cam from Bazelak, Connor	at Cincinnati

### DEFENSE (--)

---

Yards	Туре	Player(s)	

### **SPECIAL TEAMS (7)**

Yards	Туре	Player(s)	Opponent
54	FGR	Fitzgerald, Bryant	Western Ky.
38	KR	Lucas, Jaylin	Idaho
21	KR	Lucas, Jaylin	at Nebraska
21	KR	Cooper Jr., Omar	Illinois
20	KR	Lucas, Jaylin	Michigan
20	KR	Lucas, Jaylin	Western Ky.
20	KR	Cooper Jr., Omar	Western Ky.

\* - touchdown scored on play

Opponent

### LONG PLAY BREAKDOWN

#### LONG PLAYS BY THE NUMBERS

<b>BY YARE</b>	DAGE		<b>ΒΥ ΤΥΡΕ</b>		
Yards	No.	TD	Туре	No.	TD
100+			Rushing	8	2
90-99			Passing	15	3
80-89			Punt returns		
70-79			Kick returns	6	
60-69			Interceptions		
50-59	2	1	Fumble returns		
40-49	5	3	Other	1	
30-39	9		TOTAL	30	5
20-29	14	1			

#### 20+ YARD PLAYS BY PLAYER

Player	No.	TD	Rush	Rec.	KR	PR	IR	FR
Lucas, Jaylin	6		2		4			
Shivers, Shaun	6	2	6					
Camper, Cam	5			5				
Matthews Jr., D.J.	2	2		2				
Henderson, Josh	2			2				
Simmons, Emery	2			2				
Cooper Jr., Omar	2				2			
Barner, AJ	1	1		1				
McCulley, Donaver	า 1			1				
Coby, Andison	1			1				
Fitzgerald, Bryant	1							1
Swinton, Javon	1			1				
TOTAL	30	5	8	15	6			1

### LONGEST PLAYS OF THE YEAR

Rushing		
47*	Shivers, Shaun	at Cincinnati (9/24)
<b>Rushing Touch</b>	down	
47* <b>3</b>	Shivers, Shaun	at Cincinnati (9/24)
Passing		
52*	Matthews Jr., D.J. from Bazelak, Conno	r Illinois (9/2)
Passing Toucho	lown	
52*	Matthews Jr., D.J. from Bazelak, Conno	r Illinois (9/2)
Punt Return		
10	Matthews Jr., D.J.	at Cincinnati (9/24)
Kick Return		
38	Lucas, Jaylin	ldaho (9/10)
Interception Re	eturn	
Fumble Return		
8	Pierre, Noah	Illinois (9/2)
Field Goal Retu	rn	
54	Fitzgerald, Bryant	Western Kentucky (9/17)
Punt		
61	Evans, James	at Nebraska (10/1)
Field Goal		
51	Campbell, Charles	Western Kentucky (9/17)

INDIANA (30 P	LAYS)			
Play	#	Long	Play	Opponent
Passing	15	52*	Matthews Jr., D.J. from Bazelak, Conno	or Illinois
Rushing	8	47*	Shivers, Shaun	at Cincinnati
KR	6	38	Lucas, Jaylin	Idaho
FGR	1	54	Fitzgerald, Bryant	Nestern Kentucky
Opp.	#	Long	Play	Туре
ILLINOIS	5	52*	Matthews Jr., D.J. from Bazelak, Conno	or Pass
IDAHO	6	46*	Shivers, Shaun	Rush
WESTERN KY.	8	54	Fitzgerald, Bryant	Field Goal Return
at Cincinnati	3	47*	Shivers, Shaun	Rush
at Nebraska	5	34	Lucas, Jaylin	Rush
MICHIGAN	3	51	Lucas, Jaylin	Rush
MARYLAND				
at Rutgers				
PENN STATE				
at Ohio State				
at Michigan Sta	ate			
PURDUE				

#### **OPPONENTS (39 PLAYS)** Play # Long Play Opponent 22 75\* Scott, Tyler from Bryant, Ben at Cincinnati Passing Rushing 9 59 Robichaux, Kye Western Kentucky INT 2 28 Threats, Bryon at Cincinnati Mathison, Michael Western Kentucky KR 3 26 PR 3 35 Henning, A.J. Michigan # Play Туре Opp. Long ILLINOIS 6 32 Brown, Chase Rush Graves, Michael from McCoy, Gevani IDAHO 4 71\* Pass WESTERN KY. 10 59 Robichaux,Kye Rush at Cincinnati 8 75\* Scott, Tyler from Bryant, Ben Pass 71\* Pass at Nebraska 5 Palmer, Trey from Thompson, Casey MICHIGAN Corum, Blake 6 50 Rush MARYLAND at Rutgers

at Ohio State at Michigan State PURDUE

PENN STATE

\* - touchdown scored on play

### CAREER OFFENSIVE LONG PLAYS (20+ YARDS)

### #0 EMERY SIMMONS • WR

Receiving

- 30-yard pass from Bazelak; Western Kentucky, 2022 - 24-yard pass from Bazelak; Illinois, 2022

YEAR	RUSH	REC	PASS	TOTAL	
2022		2 ()		2 ()	
IU		2 ()		2 ()	

#### #1 DONAVEN McCULLEY - QB

Receiving - 48-yard pass from Bazelak; Western Kentucky, 2022

#### Passing

- 52-yard pass to Fryfogle; at Maryland, 2021
- 46-yard pass to Fryfogle; Rutgers, 2021
- 41-yard pass to Marshall; at Maryland, 2021
- 31-yard pass to Hendershot; at Maryland, 2021
- 31-yard pass to Hendershot; at Maryland, 2021
- 30-yard pass to Fryfogle; Ohio State, 2021
- 20-yard pass to Hendershot; at Michigan, 2021

#### Rushing

- 24-yard rush; at Michigan, 2021

YEAR	RUSH	REC	PASS	TOTAL
2021	1 ()		7 ()	8 ()
2022		1 ()		1 ()
Career	1 ()	1 ()	7 ()	9 ()

#### #2 SHAUN SHIVERS - RB

#### Rushing

- 47-yard rush; at Cincinnati
- 46-yard rush; Idaho, 2022
- 32-yard rush; Western Kentucky
- 31-yard rush; Idaho, 2022
- 23-yard rush; Idaho, 2022

- 21-yard rush; at Cincinnati

YEAR	RUSH	REC	PASS	TOTAL
2022	6 (2)			6 (2)
Career	6 (2)			6 (2)

#### #6 CAM CAMPER • WR Receiving

- 40-yard pass from Bazelak; Illinois, 2022
- 39-yard pass from Bazelak; Illinois, 2022
- 33-yard pass from Bazelak; Michigan, 2022
- 26-yard pass from Bazelak; Western Kentucky, 2022
- 20-yard pass from Bazelak; at Cincinnati, 2022

YEAR	RUSH	REC	PASS	TOTAL
2022		5 ()		5 ()
Career		5 ()		5 ()

#### <u>#7 D.J. MATTHEWS JR. • WR</u>

#### Receiving

- 52-yard pass from Bazelak; Illinois, 2022
- 44-yard pass from Penix Jr.; Cincinnati, 2021
- 29-yard pass from Penix Jr.; Cincinnati, 2021
- 28-yard pass from Penix Jr.; Cincinnati, 2021
- 26-yard pass from Bazelak; Idaho, 2022

YEAR	RUSH	REC	PASS	TOTAL	
2021		3 ()		3 ()	
2022		2 (2)		2 (2)	
IU		5 (2)		5 (2)	

#### <u>#9 CONNOR BAZELAK - QB</u> Passing

- 52-ya	ard pas	ss to Ma	atthev	/s Jr.; II	linois,	2022

- 48-yard pass to McCulley; Western Kentucky, 2022
   40-yard pass to Camper; Illinois, 2022
- 38-yard pass to Camper; Illinois, 2022
- 33-yard pass to Camper; Michigan, 2022
- 32-yard pass to Henderson; Western Kentucky, 2022
- 30-yard pass to Simmons; Western Kentucky, 2022
- 28-yard pass to Swinton; at Nebraska, 2022
- 26-yard pass to Camper; Western Kentucky, 2022
- 24-yard pass to Henderson; at Nebraska, 2022 - 24-yard pass to Simmons; Illinois, 2022
- 21-yard pass to Coby; at Nebraska, 2022
- 20-yard pass to Comper, at Cincinnati, 2022
- YEAR
   RUSH
   REC
   PASS
   TOTAL

   2022
   - 13 (1)
   13 (1)

2022	 	13 (1)	13 (1)
IU	 	13 (1)	13 (1)

#### <u>#12 JAYLIN LUCAS • RB</u>

#### Rushing

- 39-yard rush; Michigan, 2022- 34-yard rush; at Nebraska, 2022

YEAR	RUSH	REC	PASS	TOTAL
2022	2 ()			2 ()
IU	2 ()			2 ()

#### <u>#14 JACK TUTTLE - QB</u>

- Passing
- 76-yard pass to Barner; Idaho, 2021
- 35-yard pass to Fryfogle; at Wisconsin, 2020
- 27-yard pass to Fryfogle; at Penn State, 2021
- 24-yard pass to Hendershot; at Penn State, 2021
- 22-yard pass to Hendershot; Michigan State, 2021
- 22-yard pass to Hendershot; Maryland, 2020
- 20-yard pass to Fryfogle; Ole Miss, 2020
- 20-yard pass to Scott III; vs. Ole Miss, 2020 - 20-yard pass to Marshall; vs. Ole Miss, 2020

YEAR	RUSH	REC	PASS	TOTAL
2019				
2020			5 ()	5 ()
2021			4 (1)	4(1)
2022				
Career			9 (1)	9 (1)

#### #16 GRANT GREMEL- QB

#### Passing

### 29-yard pass to Holt-Bennett; Minnesota, 2021

24-yard pass to Barner; Minnesota, 2021

YEAR	RUSH	REC	PASS	TOTAL	
2021			2 (1)	2(1)	
2022					
Career			2(1)	2(1)	

#### **#18 JAVON SWINTON • WR**

Receiving

- 28-yard pass from Bazelak; at Nebraska, 2022

YEAR	RUSH	REC	PASS	TOTAL
2020				
2021				
2022		1 ()		1 ()
Career	-	1 ()	-	1 ()

#### #19 MALACHI HOLT-BENNETT • WR Receiving

- 29-yard pass from Gremel; Minnesota, 2021

YEAR	RUSH	REC	PASS	TOTAL	
2021		1 (1)		1 (1)	
2022					
Career	-	1 (1)	-	1 (1)	

#### #26 JOSH HENDERSON • RB Receiving

- 32-yard pass from Bazelak; Western Kentucky, 2022

- 24-yard pass from Bazelak; at Nebraska, 2022

YEAR	RUSH	REC	PASS	TOTAL	
2022		2 ()		2 ()	
Career	-	2 ()	-	2 ()	

#### #31 BRYANT FITZGERALD • DB

Rushing

- 25-yard rush; at Maryland, 2021

YEAR	RUSH	REC	PASS	TOTAL	
2018					
2019					
2020					
2021	1 ()			1 ()	
2022					_
Career	1 ()			1 ()	

#### #88 AJ BARNER • TE

#### Receiving

- 76-yard pass from Tuttle; Idaho, 2021

- 43-yard pass from Bazelak; Idaho, 2022

- 24-yard pass from Gremel; Minnesota, 2021

YEAR	RUSH	REC	PASS	TOTAL	
2021		2(1)		2 (1)	
2022		1(1)		1 (1)	
Career	-	3 (2)	-	2 (2)	

### SEASON SUPERLATIVES

### INDIANA INDIVIDUAL

Rushes	20	Shivers, Shaun; Idaho (9/10)
Yards Rushing	155	Shivers, Shaun; Idaho (9/10)
TD Rushes	1 (7x)	Last: Shivers, Shaun; at Nebraska (10/1)
Long Rush	47	Shivers, Shaun; at Cincinnati (9/24)
Pass Attempts	66	Bazelak, Connor; at Cincinnati (9/24)
Pass Completions	33	Bazelak, Connor; Western Kentucky (9/17)
Yards Passing	364	Bazelak, Connor; Western Kentucky (9/17)
TD Passes	2 (3x)	Last: Bazelak, Connor; at Cincinnati (9/24)
Long Pass	52	Bazelak, Connor; Illinois (9/2)
Receptions	11	Camper, Cam; Illinois (9/2)
Yards Receiving	156	Camper, Cam; Illinois (9/2)
TD Receptions	1 (9x)	Last: Henderson, Josh; Michigan (10/8)
Long Reception	52	Matthews Jr., D.J.; Illinois (9/2)
Field Goals	4	Campbell, Charles; Western Kentucky (9/17)
Long Field Goal	51	Campbell, Charles; Western Kentucky (9/17)
Punts	10	Evans, James; at Nebraska (10/1)
Punting Avg	52.0	Evans, James; Idaho (9/10)
Long Punt	61	Evans, James; at Nebraska (10/1)
Punts Inside 20	3	Evans, James; at Nebraska (10/1)
Long Punt Return	10	Matthews Jr., D.J.; at Cincinnati (9/24)
Long Kickoff Return	38	Lucas, Jaylin; Idaho (9/10)
Tackles	13 (2x)	Last: Jennings Jr., Bradley; Michigan (10/8)
Sacks	2.0 (2x)	Last: Pierre, Noah; at Nebraska (10/1)
Tackles For Loss	3.0	Casey, Aaron; Western Kentucky (9/17)
Interceptions	1 (5x)	Last: Matthews, Devon; Michigan (10/8)

### OPPONENT INDIVIDUAL

36	Brown,Chase; Illinois (9/2)
199	Brown, Chase; Illinois (9/2)
1 (5x)	Last: Corum, Blake; Michigan (10/8)
59	Robichaux, Kye; Western Kentucky (9/17)
43	Reed, Austin; Western Kentucky (9/17)
33	Reed, Austin; Western Kentucky (9/17)
354	Bryant, Ben; at Cincinnati (9/24)
4	Bryant, Ben; at Cincinnati (9/24)
75	Bryant, Ben; at Cincinnati (9/24)
11	Bell, Ronnie; Michigan (10/8)
185	Scott, Tyler; at Cincinnati (9/24)
3	Scott, Tyler; at Cincinnati (9/24)
75	Scott, Tyler; at Cincinnati (9/24)
3	Narveson, Brayden; Western Kentucky (9/17)
48	Griffin,Caleb; Illinois (9/2)
8 (2x)	Last: Buschini, Brian; at Nebraska (10/1)
48.3	Robbins, Brad; Michigan (10/8)
60	Ellard, Tom; Western Kentucky (9/17)
3 (2x)	Last: Buschini, Brian; at Nebraska (10/1)
35	Herring, A.J.; Michigan (10/8)
26	Mathison, Michael; Western Kentucky (9/17)
15	Pace Jr., Ivan; at Cincinnati (9/24)
2.5	Pace Jr., Ivan; at Cincinnati (9/24)
4.5	Pace, Jr., Ivan; at Cincinnati (9/24)
1 (6x)	Last: Moore, Rod; Michigan (10/8)
	199           1 (5x)           59           43           33           354           4           75           11           185           3           75           3           48           8 (2x)           48.3           60           3 (2x)           35           26           15           2.5           4.5

### INDIANA TEAM

Highs	Lows
36, Idaho (9/10)	23, at Nebraska (10/1)
239, Idaho (9/10)	19, Michigan (10/8)
6.6, Idaho (9/10)	0.8, Michigan (10/8)
3, Idaho (9/10)	0, Michigan (10/8)
66, at Cincinnati (9/24)	29, Idaho (9/10)
33, Western Kentucky (9/17)	16, Idaho (9/10)
364, Western Kentucky (9/17)	197, Idaho (9/10)
6.7, Idaho (9/10)	4.1, Michigan (10/8)
2 (3x), Last: at Cincinnati (9/24)	1 (3x), Last: Michigan (10/8)
104, at Cincinnati (9/24)	65, Idaho (9/10)
484, Western Kentucky (9/17)	222, Michigan (10/8)
6.7, Idaho (9/10)	3.0, Michigan (10/8)
35, Idaho (9/10)	10, Michigan (10/8)
4, at Nebraska (10/1)	0, Michigan (10/8)
28, Western Kentucky (9/17)	14, at Nebraska (10/1)
11, at Nebraska (10/1)	3 (2x), Last: Idaho (9/10)
92, at Nebraska (10/1)	25, Idaho (9/10)
3, at Cincinnati (9/24)	1 (3x), Last: Michigan (10/8)
1 (5x), Last: Michigan (10/8)	0 (2x), Last: Western Kentucky (9/17)
11, at Nebraska (10/1)	2, Idaho (9/10)
52.0, Idaho (9/10)	39.7, Illinois (9/2)
61, at Nebraska (10/1)	
3, at Nebraska (10/1)	1, Idaho (9/10)
10, at Cincinnati (9/24)	
	36, Idaho (9/10)         239, Idaho (9/10)         6.6, Idaho (9/10)         3, Idaho (9/10)         66, at Cincinnati (9/24)         33, Western Kentucky (9/17)         364, Western Kentucky (9/17)         67, Idaho (9/10)         2 (3x), Last: at Cincinnati (9/24)         104, at Cincinnati (9/24)         484, Western Kentucky (9/17)         6.7, Idaho (9/10)         35, Idaho (9/10)         35, Idaho (9/10)         484, Western Kentucky (9/17)         1.1, at Nebraska (10/1)         28, Western Kentucky (9/17)         11, at Nebraska (10/1)         3, at Cincinnati (9/24)         1 (5x), Last: Michigan (10/8)         11, at Nebraska (10/1)         52.0, Idaho (9/10)         61, at Nebraska (10/1)         3, at Nebraska (10/1)

### **OPPONENT TEAM**

	Highs	Lows
Rushes	54, Illinois (9/2)	30, at Cincinnati (9/24)
Yards Rushing	216, Illinois (9/2)	40, at Cincinnati (9/24)
Yards Per Rush	4.1, Michigan (10/8)	1.3, at Cincinnati (9/24)
TD Rushes	2, at Nebraska (10/1)	0 (2x), Idaho (9/10)
Pass Attempts	55, Western Kentucky (9/17)	23, Idaho (9/10)
Pass Completions	33, Western Kentucky (9/17)	13, Idaho (9/10)
Yards Passing	364, Western Kentucky (9/17)	204, Idaho (9/10)
Yards Per Attempt	10.0, at Nebraska (10/1)	6.4, Illinois (9/2)
TD Passes	4, at Cincinnati (9/24)	2 (2x), Last: at Nebraska (10/1)
Total Plays	90, Illinois (9/2)	67, Idaho (9/10)
Total Offense	545, Western Kentucky (9/17)	330, Idaho (9/10)
Yards Per Play	6.7, Western Kentucky (9/17)	4.0, Idaho (9/10)
Points	45, at Cincinnati (9/24)	20, Illinois (9/2)
Sacks By	7, Michigan (10/8)	0, Idaho (9/10)
First Downs	31, Illinois (9/2)	14, Idaho (9/10)
Penalties	12, at Nebraska (10/1)	8 (4x), Last: at Cincinnati (9/24)
Penalty Yards	111, Western Kentucky (9/17)	56, Idaho (9/10)
Turnovers	4, Illinois (9/2)	0, Idaho (9/10)
Interceptions By	2; at Cincinnati (9/24)	0, Western Kentucky (9/17)
Punts	8 (2x), Last: at Nebraska (10/1)	4, Illinois (9/2)
Punting Avg	48.3, Michigan (10/8)	28.5, Illinois (9/2)
Long Punt	60, Western Kentucky (9/17)	
Punts Inside 20	3, at Nebraska (10/1)	0, Idaho (9/10)
Long Punt Return	35, Michigan (10/8)	

### STARTERS

### OFFENSE

OPPONENT	LT	LG	C	RG	RT	QB	RB	WR	WR	WR	TE
ILLINOIS	Haggard	Katic	Carpenter	Weaver	Bedford	Bazelak	Shivers	Swinton	Matthews Jr.	Camper	Barner
DAHO	Haggard	Katic	Carpenter	Weaver	Hanna	Bazelak	Shivers	Coby	Matthews Jr.	Camper	Barner
WESTERN KY.	Haggard	Katic	Murphy	Weaver	Hanna	Bazelak	Shivers	Coby	Matthews Jr.	Camper	Barner
at Cincinnati	Haggard	Katic	Murphy	Weaver	Hanna	Bazelak	Shivers	Coby	Matthews Jr.	Camper	Barner
it Nebraska	Haggard	Carpenter	Katic	Weaver	Hanna	Bazelak	Shivers	Coby	Holt-Bennett	Simmons	Barner
ЛICHIGAN	Haggard	Carpenter	Katic	Weaver	Hanna	Bazelak	Shivers	Coby	Simmons	Camper	Steinfeldt
/IARYLAND											
t Rutgers											
ENN STATE											
t Ohio State											
t Michigan State											
URDUE											

### DEFENSE

% - Started three Linebackers | ^ - Started two BULLs

OPPONENT	DE	DT	DT	BULL	LB	LB	CB	S	Husky	S	CB
ILLINOIS	Jackson	Elliott	Nofoagatoto'a	Bryant	Jones, C.	Casey, A.	Mullen	Matthews, De.	Pierre	Fitzgerald	Williams, J.
IDAHO	Robbins	Elliott	Nofoagatoto'a	Bryant	Jones, C.	Casey, A.	Mullen	Matthews, De.	McCullough <sup>^</sup>	Fitzgerald	Williams, J.
WESTERN KY.	Robbins	Elliott	Nofoagatoto'a	Bryant	Jones, C.	Casey, A.	Mullen	Matthews, De.	Pierre	Fitzgerald	Williams, J.
at Cincinnati	Robbins	Elliott	Nofoagatoto'a	Bryant	Jones, C.	Casey, A.	Mullen	Matthews, De.	Hohlt %	Fitzgerald	Williams, J.
at Nebraska	Head Jr.	Elliott	Nofoagatoto'a	Bryant	Jones, C.	Casey, A.	Mullen	Matthews, De.	Pierre	Fitzgerald	Williams, J.
MICHIGAN	Head Jr.	Elliott	Nofoagatoto'a	Bryant	Jennings Jr.	Casey, A.	Mullen	Matthews, De.	Pierre	Fitzgerald	Keys
MARYLAND											
at Rutgers											
PENN STATE											
at Ohio State											
at Michigan State											
PURDUE											

DADTICIDATIO													
PARTICIPATIO	N CHARI												
	GP/GS	ILL	IDAHO	WKU	CIN	NEB	МІСН	UMD	RUT	PSU	OSU	MSU	PUR
Barner, AJ	5/5	ST	ST	ST	ST	ST							
Barnes, Ryan	6/-	Р	Р	Р	Р	Р	Р						
azelak, Connor	6/6	ST	ST	ST	ST	ST	ST						
edford, Matthew	1/1	ST P	 P	 P	 P	 P	 P						
enson, Kahlil omba, James	6/- 3/-	Р Р	Р	<u>Р</u>		P	P						
inds, Bryson	6/-	Р	Р	P	 P	 P	 P						
yant, Alfred	6/6	ST	ST	ST	ST	ST	ST						
ampbell, Charles	6/-	P	P	P	P	P	P						
amper, Cam	5/5	ST	ST	ST	ST		ST						
rpenter, Zach	4/4	ST	ST			ST	ST						
isey, Aaron	6/6	ST	ST	ST	ST	ST	ST						
asey, Jared	4/-	Р	Р	Р	Р								
ıby, Andison	6/5	Р	ST	ST	ST	ST	ST						
oper Jr., Omar	4/-	Р	Р	Р	Р								
x, LeDarrius	6/- 1/-	Р	P P	Р	Р	Р	Р						
augstrup, Sam elp, Connor				 P	 P	 P	 P						
innam, Phillip	4/- 6/-	 P	 P	P P	Р	Р	Р						
iott, Demarcus	6/6	ST	ST	ST	ST	ST	ST						
ins, James	6/-	P	P	P	P	P	P						
icable, Vinny	1/-		P										
ley, Patrick	2/-		P				Р						
zgerald, Bryant	6/6	ST	ST	ST	ST	ST	ST						
eman, Chris	6/-	Р	Р	Р	Р	Р	Р						
er, Jordan	6/-	Р	Р	Р	Р	Р	Р						
eser, Nicholas	3/-		Р	Р			Р						
ggard, Luke	6/6	ST	ST	ST	ST	ST	ST						
nna, Parker	6/5	Р	ST	ST	ST	ST	ST						
rris, Christian ynes, Jonathan	6/- 4/-	P P	P 	P 	P P	P P	P P						
ad Jr., James	4/- 4/2	۲ 		 P	P	ST	ST						
nderson, Josh	6/-	P	P	P	P	P	P						
nlt, Matt	6/1	P	P	P	ST	P	P						
e, Connor	1/-		Р										
-Bennett, Malachi	6/1	Р	P	Р	Р	ST	Р						
vland, Trent	4/-		Р		Р	Р	Р						
kson, Myles	6/1	ST	Р	Р	Р	Р	Р						
nes, Nick	4/-	Р	Р	Р			Р						
nnings Jr., Bradley	6/1	Р	Р	Р	Р	Р	ST						
nes, Cam	5/5	ST	ST	ST	ST	ST							
nes,Cooper	4/-			Р	Р	P	Р						
tic, Mike	6/6	ST	ST P	ST P	ST P	ST	ST ST						
ys, Christopher ght, Cameron	5/1 1/-		Р			P							
ier, Brylan	5/-	 P	Р		 P	 P	 P						
as, Jaylin	5/-		P	P	P	P	P						
cas Jr., Patrick	6/-	P	P	P	P	P	P						
ich, Bray	1/-		P										
tthews, Devon	6/6	ST	ST	ST	ST	ST	ST						
tthews Jr., D.J.	4/4	ST	ST	ST	ST								
Call, Ray	3/-				Р	Р	Р						
Culley, Donaven	6/-	Р	Р	Р	Р	Р	Р						
Cullough, Dasan	6/1	Р	ST	Р	Р	Р	Р						
onds III, James	1/-						P						
oore, Louis	6/-	Р	P	P	P	P	P						
Illen, Tiawan	6/6	ST	ST P	ST ST	ST	ST P	ST P						
rphy, Caleb foagatoto'a, Sio	6/2 6/6	P ST	ST P	ST	ST ST	ST	ST ST						
rre, Noah	6/4	ST		ST		ST	ST						
intero, Alejandro	1/-		P										
bins, Beau	6/3	P	ST	ST	ST	P	P						
es Jr., Joshua	5/-		P	P	P	P	P						
guinetti, Josh	6/-	Р	P	P	P	P	P						
rpe, Jamari	3/-	Р	Р	Р									
vers, Shaun	6/6	ST	ST	ST	ST	ST	ST						
mons, Emery	6/2	Р	Р	Р	Р	ST	ST						
gal, Charlie	4/-		P	Р		Р	P						
einfeldt, Aaron	6/1	Р	P	P	Р	Р	ST						
vinton, Javon	5/1	ST	P	Р	Р	Р							
nis,Ricky /is, JH	1/- 6/-	 P	P P	 P	 P	 P	 P						
vis, JH rvy, Andrew	b/- 1/-		Р										
alker, Trey	4/-	 P	Р	 P	 P								
atley-Neely, Lem	6/-	P	P	P	P	P	P						
eaver, Tim	6/6	ST	ST	ST	ST	ST	ST						
illiams, Jaylin	5/5	ST	ST	ST	ST	ST							
acher, Sean	6/-	Р	Р	Р	Р	Р	Р						
		58	71	62	61	58	59						
		JÖ	/1	D∠	01	วช	วษ						

KEY: ST - Starter | P - Participated



<b>CAREER PARTICIPA</b>	TION												
Games/Starts	'18	'19	'20	'21	'22	Career	Games/Starts	'18	'19	'20	'21	'22	Career
Baker, David			1/-			1/0	McMahon, Declan						-
Barner, AJ			8/-	12/1	5/5	25/6	Miller, Ryan						-
Barnes, Ryan		5/-	2/-		6/-	13/-	Monds III, James					1/-	1/
Bazelak, Connor ^		3/1	10/8	11/11	6/6	30/26	Monette, J'mari						
Bedford, Matthew		9/8	7/7	12/12	1/1	29/28	Moore, DJ						
Benson, Kahlil					6/-	6/-	Moore, Louis					6/-	6,
Bomba, James					3/-	3/-	Mullen, Tiawan		13/8	8/8	7/4	6/6	34/2
Bonds, Bryson			8/-	3/-	6/-	17/-	Mullen, Trevell						
Bradberry, Chris							Murphy, Caleb				11/-	6/2	17/
Bryant, Alfred	10/-	13/3	5/3	12/12	6/6	46/24	Nofoagatoto'a, Sio		10/-	8/2	12/-	6/6	36/
Campbell, Charles		2/-	8/8	12/12	6/6	28/26	Pearce, Drew						00,
Camper, Cam					5/5	5/5	Perry, Kamryn						
Cannon, Aden							Pierre, Noah	1/-	10/-	8/-	12/6	6/4	37/1
Carpenter, Zach			5/2	5/3	4/4	14/9	Quintero, Alejandro					1/-	1,
			,		,							,	
Casey, Aaron		13/-	8/-	12/1	6/6	39/7	Ray, McCall				5/-	3/-	8/
Casey, Jared ^		3/-	11/-	13/-	4/-	31/-	Robbins, Beau		2/-		12/-	6/3	20/
oby, Andison ^				5/-	6/5	11/5	Robinson, Kurtis						
ooper Jr., Omar					4/-	4/-	Sales Jr., Joshua				1/-	5/-	6/
ox, LeDarrius ^		3/-	10/-		6/-	19/-	Sanguinetti, Josh		2/-	6/-	8/2	6/-	22/
augstrup, Sam					1/-	1/-	Schott, Jackson						
lavis, Dalton							Schulz, Peter						-
elp, Connor					4/-	4/-	Sharpe, Jamari					3/-	3/
Junnam, Phillip					6/-	6/-	Shivers, Shaun ^	13/1	12/3	8/6	10/-	6/6	49/1
lliott, Demarcus		13/12	7/6	12/12	6/6	38/36	Simmons, Brady						-,
vans, James				12/12	6/6	18/18	Simmons, Emery ^		11/-	11/8	8/6	6/2	36/1
vans, Mitchell							Smith, Carter						
iacable, Vinny					1/-	1/-	Smith, Jaquez						
inley, Patrick					2/-	2/-	Sneed Jr., Venson						
itzgerald, Bryant	12/4	13/5	8/8	12/6	6/6	51/29	Sorsby, Brendan						
<b>0</b> . ,		-	-		,								
oley, Brody							Spegal, Charlie				4/-	4/-	8/
reeman, Chris			1/-	3/-	6/-	10/-	Steinfeldt, Aaron				1/-	6/1	7/
reer, Jack							Stewart, Race						
remel, Grant				5/1		5/1	Swinton, Javon			8/1	11/11	5/1	24/1
rier, Jordan				6/-	6/-	12/-	Tallen, Sam						
irieser, Nicholas				1/-	3/-	4/-	Tamis, Ricky					1/-	1,
laggard, Luke			6/4	11/11	6/6	23/21	Tevis, JH ^		4/-	4/3	12/12	6/-	26/1
lanna, Parker	11/11	9/9	5/5	9/7	6/5	40/37	Thomas Jr., Richard						
larris, Christian		3/-	5/-	10/-	6/-	24/-	Trueblood, Xavier						-
aynes, Jonathan ^		11/10	10/7	4/-	4/-	29/17	Turner, Kaiden						-
lead Jr., James	11/-	13/13	8/7	7/-	4/2	43/22	Turvy, Andrew					1/-	1/
enderson, Josh ^		8/-	12/-	3/-	6/-	29/-	Tuttle, Jack		5/-	3/2	6/2		14/
ohlt, Matt				2/-	6/1	8/1	Utzinger, Jeff						
lole, Connor					1/-	1/0	Walker, Trey				2/-	4/-	6/
lolloman, David				4/-		4/-	Watley-Neely, Lem			2/-	Z/- 	6/-	8/
				4/- 8/-			1 1			-			,
olt-Bennett, Malachi					6/1	14/1	Weaver, Tim			5/-	12/1	6/6	23/
oltz, Randy			3/-	11/-		14/-	Wellmann, Jake						-
owland, Trent				3/-	4/-	7/-	Wethington, Brett						-
ackson, Myles ^			1/-	7/-	6/1	14/1	Wiginton, Luke						
ames, Nick					4/-	4/-	Williams II, Dexter						
ennings Jr., Bradley ^	4/-		11/11	8/-	6/1	41/12	Williams, Jaylin	12/-	13/7	8/5	11/9	5/5	49/2
ochem, Eli							Williams, Max						
ones, Cam	11/-	12/-	8/7	11/11	5/5	47/23	Wracher, Sean		13/13	8/8	12/12	6/6	39/3
ones, Cooper					4/-	4/-	Zaccheo, Liam						
ones, Isaiah													
ontz, Will				1/-		1/-	* - Includes games from 2	2018   ^ inc	ludes prior :	school			
ameristy, Julian													
atic, Mike			6/4	9/9	6/6	21/19							
eys, Christopher			3/-	2/-	5/1	10/1							
night, Cameron				1/-	1/-	2/-							
<b>a</b>					5/-	5/-							
anier, Brylan					,								
ozano, Reece													
ucas, Jaylin					5/-	5/-							
ucas Jr., Patrick ^		4/-	7/-		6/-	17/-							
ynch, Bray					1/-	1/-							
Aatthews, Devon	10/-	13/6	8/8	9/9	6/6	46/29							
/latthews Jr., D.J. ^	12/6	12/9		4/4	4/4	43/23							
AcCulley, Donaven				7/4	6/-	13/4							



---

7/4

---

6/-

6/1

13/4

6/1

---

---

---

McCulley, Donaven

McCullough, Dasan

### 2022 RESULTS & STATISTICS

Date	IU Rank	Opponent (Rank)	Score	Attendance	B1G	Overall
Sept. 02		ILLINOIS	W, 23-20	44,357	1-0	1-0
Sept. 10		IDAHO	W, 35-22	46,785		2-0
Sept. 17		WESTERN KENTUCKY	W, 33-30 (OT)	48,925		3-0
Sept. 24		at Cincinnati (RV/RV)	L, 24-45	38,464		3-1
Oct. 1		at Nebraska	L, 21-35	86,804	1-1	3-2
Oct. 8		MICHIGAN (4/4)	L, 10-31	50,805	1-2	3-3
Oct. 15		MARYLAND (RV/RV)				
Oct. 22		at Rutgers				
Nov. 5		PENN STATE				
Nov. 12		at Ohio State				
Nov. 19		at Michigan State				
Nov. 26		PURDUE				
* Die Tee ee		AB/Casabaa				

\* - Big Ten game; Rankings - AP/Coaches.

TEAM STATISTICS					Indiana		Opponent	
SCORING					146		177	
Points Per Game					24.3		29.5	
Points Off Turnovers					23		13	
FIRST DOWNS					131		135	
Rushing					34		53	
Passing					77		68	
Penalty					20		14	
RUSHING YARDAGE					557		892	
Yards Gained Rushing					782		1083	
Yards Lost Rushing					225		191	
Rushing Attempts					183		255	
Average Per Rush					3.0		3.5	
Average Per Game					92.8		148.7	
TDs Rushing					7		5	
PASSING YARDAGE					1,597		1,693	
Comp-Att-Int					155-295-6		137-207-5	
Average Per Pass					5.4		8.2	
Average Per Catch					10.3		12.4	
Average Per Game					266.2		282.2	
TDs Passing					9		16	
TOTAL OFFENSE					2,154		2,585	
Total Plays					478		462	
Average Per Play					4.5		5.6	
Average Per Game					359.0		430.8	
KICK RETURNS: #-YARDS					10-187		7-131	
PUNT RETURNS: #-YARDS					7-27		13-164	
INT RETURNS: #-YARDS					5-10		6-54	
KICK RETURN AVERAGE					18.7		18.7	
PUNT RETURN AVERAGE					3.9		12.6	
INT RETURN AVERAGE					2.0		9.0	
FUMBLES-LOST					5-4		10-5	
PENALTIES-YARDS					33-325		53-488	
Average Per Game					54.2		81.3	
PUNTS-YARDS					36-1,565		31-1,254	
Average Per Punt					43.5		40.5	
Net Punt Average					37.8		38.9	
KICKOFFS-YARDS					31-1,926		38-2,253	
Average Per Kick					62.1		59.3	
Net Kick Average					41.8		39.9	
TIME OF POSSESSION/GAM	E				27:23		34:59	
3RD-DOWN CONVERSIONS					42/104		39/92	
3rd-Down Pct					40%		42%	
4TH-DOWN CONVERSIONS					2/11		1/7	
4th-Down Pct					18%		14%	
SACKS BY-YARDS					14-115		19-162	
MISC YARDS					48			
TOUCHDOWNS SCORED					17		22	
FIELD GOALS-ATTEMPTS					9-11		8-11	
ON-SIDE KICKS								
RED-ZONE SCORES					(17-23) 74%		(18-24) 75%	
RED-ZONE TOUCHDOWNS					(11-23) 48%		(12-24) 50%	
PAT-ATTEMPTS				(1	3-13) 100%		(21-21) 100%	
ATTENDANCE (GAMES/AVG)					4/47,725		2/62,634	
SCORE BY QUARTERS	1	2	3	4	OT	Total	Δυσ	
						Total	Avg.	
Indiana	16	51	33	43	3	146	24.3	
Opponent	41	59	41	56		177	29.5	

PASSING	G-GS	Rating	C-A-	Pct.	Yards	TD	LG	Avg./0	)
Bazelak, Connor	6-6	104.0	155-295-6	52.5	1,597	9	52	266.2	2
Indiana	6	104.0	155-295-6	52.5	1,597	9	52	266.2	2
Opponent	6	155.6	137-207-5	66.2	1,693	16	75	282.2	2
Statistician's Note									
Passing rating formula	:[(8.4 x yar	ds) + (330 x	touchdowns)	— (200 x	interceptio	ons) + (100 x	completion:	s)]/attemp	ts.
RUSHING	G-GS	Att.	Gain	Loss	Net	Avg./Att.	TD	LG	Avg./0
Shivers, Shaun	6-6	85	402	32	370	4.4	4	47	61.
Henderson, Josh	6-0	47	202	11	191	4.1	2	19	31.
Lucas, Jaylin	5-0	11	112		112	10.2		39	22.
Howland, Trent	4-0	2	12		12	6.0		9	3.
McCulley, Donaven	6-0	4	5		5	1.2	1	4	0.
Matthews Jr., D.J.	4-4	1							
TEAM	5-0	1		2	(-2)	(-2.0)			(-0.4
Bazelak, Connor	6-6	32	49	180	-131)	(-4.1)		12	(-21.8
Indiana	6	183	782	225	557	3.0	7	51	92.
Opponent	6	255	1,083	191	892	3.5	5	59	148.
DECEIVING	G-GS	No	Vord	a A.		тп	10	A	
		No.			g./Rec.		LG	Avg./0	
Camper, Cam	5-5	35			13.1	1	40	91.4	
Simmons, Emery	6-2	22			9.4	1	30	34.3	
Matthews Jr., D.J. Shivers, Shaun	4-4	17			11.6	2	52	49.	
	6-6			7	5.1		15	14.	
Henderson, Josh	6-0	13			11.8	2	32	25.	
Barner, AJ Coby, Andison	5-5	13			9.3		43	24.2	
McCulley, Donaven	6-5 6-0	11 9			10.5 11.4		21 48	19.2 17.2	
Swinton, Javon	5-1	7		13	9.9		28	17.4	
Lucas, Jaylin	5-0	5		19	5.6		7		
Steinfeldt, Aaron	6-1	3		.0	14.0		17	5.6	
Holt-Bennett, Mala		2		2	6.0		7	2.0	
Bomba, James	3-0	1		5	5.0		5	1.	
Indiana	6	155		-	10.3	9	52	266.2	
Opponent	6	137			12.4	16	75	282.2	
TOTAL OFFENSE			-	ishing	Pass	-	Total	Avg./0	
Bazelak, Connor			327	(-131)	1,	597	1,466	244.3	
Shivers, Shaun		6	85	370			370	61.	
Henderson, Josh		6	47	191			191	31.8	
Lucas, Jaylin		5	11	112			112	22.4	
Howland, Trent		4	2	12			12	3.0	
McCulley, Donaven		6	4	5			5	0.8	
TEAM		5	1	(-2)			(-2)	(-0.4	
Indiana			478 462	557		597	2,154	359.0	
Opponent		6	402	892	1,	693	2,585	430.8	5
KICK RETURNS		I	No.	Yards	Avg.	/Ret.	TD	LC	ì
Lucas, Jaylin			5	111		22.2		38	
Cooper Jr., Omar			4	63		15.8		2	
Matthews Jr., D.J.			1	13		13.0		1:	
Total			10	187		18.7		3	3
Opponent			7	131		18.7		20	<b>i</b>
PUNT RETURNS				Yards	Avg./	Rot	TD	LO	
Delp, Connor					Avy./				
			5	13		2.6			3
				4.4		7.0			
Matthews Jr., D.J.			2	14		7.0		1(	-
				14 27 164		7.0 3.9 12.6		10 10 3!	)





ALL-PURPOSE YARDAGE	G	Rushing	Receiving	Punt Returns	KO Returns	Int. Returns	Total	Avg./G
Camper, Cam	5		457				457	91.4
Shivers, Shaun	6	370	87				457	76.2
Henderson, Josh	6	191	154				345	57.5
Lucas, Jaylin	5	100	28		111		239	47.8
Matthews Jr., D.J.	4		198	14	13		225	56.2
Simmons, Emery	6		206				206	34.3
Barner, AJ	5		121				121	24.2
Coby, Andison	6		115				115	19.2
McCulley, Donaven	6	5	103				108	18.0
Swinton, Javon	5		69				69	13.8
Cooper Jr., Omar	4				63		63	15.8
Steinfeldt, Aaron	6		42				42	7.0
Delp, Connor	4			13			13	3.2
Howland, Trent	4	12					12	3.0
Holt-Bennett, Malachi	6		12				12	2.0
Jackson, Myles	6					10	10	1.7
Bomba, James	3		5				5	1.7
TEAM	5	(-2)					(-2)	(-0.4)
Bazelak, Connor	6	(-131)					(-131)	(-21.8)
Indiana	6	557	1,597	27	187	10	2,378	396.3
Opponent	6	892	1,693	164	131	54	2,934	489.0

		Points After Touchdown										
SCORING	TD	FG	Kick	Rush	Rec.	Pass	DXP	Saf	Points			
Campbell, Charles		9-11	13-13						40			
Shivers, Shaun	5								30			
Henderson, Josh	4								24			
Matthews Jr., D.J.	2								12			
McCulley, Donaven	1				1				8			
Jackson, Myles	1								6			
Barner, AJ	1								6			
Camper, Cam	1								6			
Simmons, Emery	1								6			
Coby, Andison	1								6			
TEAM								1	2			
Bazelak, Connor						1-4						
Indiana	17	9-11	13-13		1	1-4		1	146			
Opponent	22	8-11	21-21			0-2			177			

PUNTING	No.	Yards	Average	LG	ТВ	FC	I-20	50+	Blk.
Evans, James	35	1,565	44.7	61	2	9	12	13	
TEAM	1								1
Indiana	36	1,565	43.5	61	2	9	12	13	1
Opponent	31	1,254	40.5	60	1	8	9	6	

FIELD GOALS	FG	Pct.	1-19	20-29	30-39	40-49	50+	LG	Blk.
Campbell, Charles	9-11	81.8		1-2	4-5	3-3	1-1	51	1

Progression [Makes in (##), b - blocked]: (39), (43), (43) | 32 | (34), (32), (32), (51) | (27) | -- | (41), 24b

KICKOFFS	No.	Yards	Average	TB	OB	
Freeman, Chris	24	1,474	61.4	15	2	
Campbell, Charles	6	387	64.5	4		
Quintero, Alejandro	1	65	65.0	1		
Indiana	31	1,926	62.1	20	2	
Opponent	38	2,253	59.3	22	3	

		Average		LG	F
1					P
1					J
1					
1	10	10.0		10	
1					
5	10	2.0		10	
6	54	9.0		28	
	-	1 1 1 10 1 5 10	1             1             1         10         10.0           1             5         10         2.0	1          1          1     10     10.0        1          5     10     2.0	1               1                1         10         10.0          10           1            10           1            10           5         10         2.0          10

FUMBLE RETURNS	No	Yards	Average	TD	LG
Pierre, Noah	1	8	8.0		8
Jackson, Myles				1	
Indiana	1	8	8.0	1	8
Opponents	1	14	14.0	1	14

DEFENSE	G-GS	Solo	Assist	Total	TFL-Yards	Sacks-Yards	Int-Yards	PBU	PD	QBH	FR-Yards	FF	Blk	Safety
Jones, Cam	5-5	24	30	54	3.0-12	1.0-7		1	1	2	1-0	1		
Casey, Aaron	6-6	30	16	46	7.0-15	0.5-3		1	1	1				
Fitzgerald, Bryant	6-6	27	12	39	0.5-1	0.5-1	1-0		1			1		
Matthews, Devon	6-6	19	12	31	2.0-3		1-0	1	2					
Jennings, Jr., Bradley	6-1	11	19	30	3.5-15	1.0-7		2	2	1				
Mullen, Tiawan	6-6	20	8	28	1.0-5		1-0	2	3			1		
McCullough, Dasan	6-1	15	10	25	5.0-36	4.0-33				2				
Pierre, Noah	6-4	15	8	23	4.0-38	3.0-31		1	1	1	1-8	2		
Williams, Jaylin	5-5	16	7	23	2.5-8			4	4		1-0		1	
Bryant, Alfred	6-6	10	11	21	2.0-9	1.0-8		1	1	1		1		
Sanguinetti, Josh	6-0	10	8	18			1-0	1	2					
Tevis, JH	6-0	2	11	13	2.0-4			1	1					
Elliott, Demarcus	6-6	4	7	11	0.5-4	0.5-4								
Nofoagatoto'a, Sio	6-6	4	6	10	1.5-2									
Casey, Jared	4-0	6	4	10	0.5-0									
Robbins, Beau	6-3	3	6	9	1.0-8	1.0-8				1				
Keys, Christopher	5-1	5	4	9				1	1					
Hohlt, Matt	6-1	5	3	8	1.0-2									
Haynes, Jonathan	4-0	6	2	8								1		
Moore, Louis	6-0	5	2	7	1.0-10	1.0-10						1		
Jackson, Myles	6-1	1	5	6	1.0-4	0.5-3	1-10		1		2-0			
Lucas Jr., Patrick	6-0	5	1	6										
Grier, Jordan	6-0	2	3	5										
Lanier, Brylan	5-0	3	2	5										
Bonds, Bryson	6-0	2	2	4										
Head Jr., James	4-2	2	1	3						1			1	
James, Nick	4-0	1	2	3										
Cox, LeDarrius	6-0	2	1	3										
Murphy, Caleb	6-2	1	1	2										
Harris, Christian	6-0	2		2										
Watley-Neely, Lem	6-0	2		2										
Matthews Jr., D.J.	4-4		1	1										
Holt-Bennett, Malachi	6-1	1		1										
Barner, AJ	5-5		1	1										
Dunnam, Phillip	6-0							1	1					
TEAM	5-0													1
Indiana	6-0	261	206	467	39-176	14-115	5-10	17	22	10	5-8	8	2	1
Opponent	6-0	232	190	422	44-223	19-162	6-54	33	39	30	4-0	3	2	

### **MISCELLANEOUS STATISTICS**

### **OPENING POSSESSIONS**

FIRS	IRST HALF Indiana										
Date	<u>Opponent</u>	<b>Plays</b>	<u>Yds.</u>	<u>T0P</u>	FD	Result	Plays 1	Yds.	<u>T0P</u>	FD	<u>Result</u>
9/2	ILLINOIS	8	39	1:57	2	Field Goal	6	23	3:00	2	Punt
9/10	IDAHO	3	7	1:02		Punt	3	1	2:42		Punt
9/17	WESTERN KENTUCKY	10	49	3:16	3	Field Goal	6	9	3:08	1	Punt
9/24	at Cincinnati	8	33	3:06	2	Punt	6	29	3:16	1	Punt
10/1	at Nebraska	3	1	0:56		Punt	3	72	0:47	1	Touchdown
10/8	MICHIGAN	6	3	1:55	1	Punt	5	77	2:23	2	Touchdown
10/15	MARYLAND										
10/22	at Rutgers										
11/5	PENN STATE										
11/12	at Ohio State										
11/19	at Michigan State										
11/26	PURDUE										

SECO	ND HALF		1	ndiana				Oppo	onent		
<b>Date</b>	Opponent	<u>Plays</u>	<u>Yds.</u>	TOP	FD	<b>Result</b>	<u>Plays</u>	Yds.	<u>T0P</u>	<u>FD</u>	<b>Result</b>
9/2	ILLINOIS	2	4	0:31		Interception	5	41	1:30	2	Touchdown
9/10	IDAHO	8	70	2:46	4	Touchdown	3		1:43		Punt
9/17	WESTERN KENTUCKY	11	62	2:43	3	Field Goal	9	72	4:36	4	Touchdown
9/24	at Cincinnati	11	51	3:07	4	Touchdown	4	16	1:30	1	Interception
10/1	at Nebraska	5	19	2:01	1	Interception	6	19	1	1	Punt
10/8	MICHIGAN	7	26	2:44	2	Punt	11	98	4:37	4	Touchdown
10/15	MARYLAND										
10/22	at Rutgers										
11/5	PENN STATE										
11/12	at Ohio State										
11/19	at Michigan State										

11/26 PURDUE

EFFICIENCY CHARTS

Date (	0		Third Down and												
	<u>Opponent</u>	<u>1</u>	<u>2</u>	<u>3</u>	4	<u>5</u>	<u>6</u>	7	<u>8</u>	<u>9</u>	<u>10+</u>	<u>Total</u>	<u>4th Down</u>	Red Zone	
9/2 I	ILLINOIS	2-2	1-1		2-3	1-2	0-2	0-1		1-2	3-6	10-19		2-2	
9/10 l	IDAHO	1-1	2-3	0-1	2-2	1-2		1-1	0-1		0-2	7-13	1-2	2-5	
9/17 N	WESTERN KENTUCKY	1-1		1-1	2-3		1-2	2-2		0-2	0-6	7-17	1-3	6-7	
9/24 a	at Cincinnati	2-3	1-1	2-2		2-4		0-1	0-2	1-1	4-11	12-25	0-4	3-4	
10/1 a	at Nebraska		0-1	0-1	0-2	0-1	1-3		1-1	0-3	0-3	2-15	0-1	2-2	
10/8 M	MICHIGAN				2-4	1-2	0-1	1-3	0-1	0-1	1-3	5-15	0-1	2-3	
10/15 M	MARYLAND														
10/22 a	at Rutgers														
11/5 F	PENN STATE														
11/12 a	at Ohio State														
11/19 a	at Michigan State														
	PURDUE														
ŗ	TOTALS														
			- 13-18 -	/	/	19	-41	/	<i> </i>	11-45 -	/	43-104	2-11	17/23	
		3rd-aı	nd-Short	- 72%	3rt	d-and-M	edium: 4	6%	3rd-a	nd-Long	: 24%	<b>41%</b>	<b>18</b> %	74%	
TIME (	OF POSSESSION														

Date	<u>Opponent</u>	<u>Score</u>	<u>1st Qtr</u>	2nd Qtr	<u>3rd Qtr</u>	<u>4th Qtr</u>	<u>1st Half</u>	2nd Half	<u>Overall</u>
9/2	ILLÍNOIS	23-30	4:21	6:23	7:55	4:48	10:44	12:43	23:27
9/10	IDAHO	35-22	5:34	2:08	8:15	6:05	7:42	14:20	22:02
9/17	WESTERN KENTUCKY	33-30	6:26	7:17	6:55	7:01	13:43	13:56	27:39
9/24	at Cincinnati	24-39	8:29	5:22	9:34	5:36	13:51	15:10	29:01
10/1	at Nebraska	21-35	5:08	8:04	8:03	3:54	13:12	11:57	25:09
10/8	MICHIGAN	10-31	5:43	7:55	5:35	2:54	13:38	8:29	22:07
10/15	MARYLAND								
10/22	at Rutgers								
11/5	PENN STATE								
11/12	at Ohio State								

11/19 at Michigan State 11/26 PURDUE



### INDIANA GAME-BY-GAME

#### OFFENSE

			-RUSH	ING-		R	ECEIV	NG-		PA	SSING				-KICK	RET			PUNT	RET		tot
Date	Opponent	No.	Yds	TD	Ĺg	Ňo.	Yds	TD	Ĺg	Cmp-Att-Int	Yds	TD	Ĺġ	No	Yds	TD	Ĺġ	No	Yds	TD	Ĺġ	off
9/2	ILLINOIS	26	32	1	12	28	330	1	52	28-52-1	330	1	52	1	21		21					362
9/10	IDAHO	36	239	3	46	16	197	2	43	16-29-1	197	2	43	2	51		38					436
9/17	WESTERN KENTUCKY	35	120	1	32	33	364	2	48	33-55-0	364	2	48	3	47		20	1	4		4	484
9/24	at Cincinnati	38	68	1	47	31	280	2	20	31-66-2	280	2	20	2	27		15	4	15		10	348
10/1	at Nebraska	23	67	1	34	22	223	1	28	22-44-1	223	1	28	1	21		21	1				290
10/8	MICHIGAN	25	31		51	25	203	1	33	25-49-1	203	1	33	1	20		20	1	8		8	234
10/15	MARYLAND																					
10/22	at Rutgers																					
11/5	PENN STATE																					
11/12	at Ohio State																					
11/19	at Michigan State																					
11/26	PURDUE																					
INDIA	NA	183	557	7	51	155	1,597	9	52	155-295-6	1,59	979	52	10	187		38	7	27		10	2,154
0PP0	NENT	255	892	5	59	137	1,693	16	75	137-207-5	1,69	93 16	75	7	131		26	13	164	1	35	2,585

#### DEFENSE

			TA	CKLES-							Pass	Blkd	-FG-	X	(PTS			Off	
Date	Opponent	Solo	Ast	Total	TFL-Yds	Sacks-Yds	FF	FR-Yds	Int-Yds	qbh	brup	kick	M-Att	M-Att	rush	rcv	saf	<b>TO</b>	Pts
9/2	ILLINOIS	48	52	100	10.0-44	3.0-22	3	3-8	1-0	1	2		2-2	2-2					23
9/10	IDAHO	30	42	72	4.0-16	3.0-15				2	2		0-1	3-3			1		35
9/17	WESTERN KENTUCKY	50	30	80	7.0-30	2.0-15	2	1-0	1-10	1	5	1	4-4	1-1		1		9	33
9/24	at Cincinnati	34	34	68	5.0-19	2.0-15			1-0	3	2		1-1	3-3				7	24
10/1	at Nebraska	49	20	69	8.0-54	4.0-48	2	1-0	1-0	3	3			3-3				7	21
10/8	MICHIGAN	50	28	78	5.0-13		1		1-0		3	1	1-2	1-1					10
10/15	MARYLAND																		
10/22	at Rutgers																		
11/5	PENN STATE																		
11/12	at Ohio State																		
11/19	at Michigan State																		
11/26	PURDUE																		
INDIA	NA	261	206	467	39.0-176	14.0-115	8	5-8	5-10	10	17	2	9-11	13-13		1	1	23	146
OPPO	NENT	232	190	422	44.0-223	19.0-162	3	4-0	6-54	30	33	2	8-11	21-21				13	177

10/10/20 11/28/20

### INDIVIDUAL SUPERLATIVES (\* - at Previous School)

9/2/22 9/24/22

11/3/18

9/18/21

9/2/22

9/25/21

9/2/22

9/24/22

11/3/18

#### **100-YARD RECEIVING GAMES**

156	<b>amper (2)</b> Illinois at Cincinnati
*133	<b>atthews Jr. (3)</b> at N.C. State Cincinnati Illinois
	<b>Simmons (1)</b> Georgia Tech
10+ RI	CEPTION GAMES
<b>Cam C</b> 11 10	<b>amper (2)</b> Illinois at Cincinnati
	<b>atthews Jr. (1)</b> at N.C. State

### **MULTI-TD RECEIVING GAMES**

#### **100-YARD RUSHING GAMES**

Shaun	Shivers (3)	1
*117	Algorn Ctat	_

*117	Alcorn State	9/8/18
*102	Kent State	9/14/19
155	Idaho	9/10/22

#### **300-YARD PASSING GAMES** Connor Bazelak (8) \*406 LSU \*318 Vanderbilt Arkonoo

318	vanderbilt	11/28/20
*380	Arkansas	12/5/20
*346	Southeast Missouri State	9/18/21
*303	at Boston College	9/25/21
*322	Tennessee	10/2/21
330	Illinois	9/2/22
364	Western Kentucky	9/17/22
MIIITI-	TD PASSING GAMES	
MOLIT		

#### Connor Bazelak (10)

oonno	1 Dazolak (10)	
*4	LSU	10/10/20
*2	at Mississippi State	12/19/20
*2	Central Michigan	9/4/21
*4	at Kentucky	9/11/21
*3	Southeast Missouri State	9/18/21
*2	North Texas	10/9/21
*2	South Carolina	11/13/21
2	Idaho	9/10/22
2	Western Kentucky	9/17/22
2	at Cincinnati	9/24/22
Dona	ven McCulley (1)	
2	at Maryland	10/30/21
Jack	Tuttle (1)	
2	at Wisconsin	12/5/20

### 10+ TACKLE GAMES

Aaro	n Casey (1)		James Head Jr. (1)
10	at Cincinnati	9/24/22	1.5Eastern Illinois9/7/19
<b>Brya</b> 10	nt Fitzgerald (1) Western Kentucky	9/17/22	Cam Jones (1)           2.0         Rutgers         10/12/19
<b>Brad</b> 13	ley Jennings Jr. (1) Michigan	10/8/22	Dasan McCullough (1)           2.0         Idaho         9/10/22
<b>Cam</b> 12	Jones (2) Illinois	9/2/22	Tiawan Mullen (1)           2.5         at Rutgers         10/31/20
13 11	Western Kentucky at Cincinnati	9/17/22 9/24/22	Noah Pierre (1)2.0at Nebraska10/1/22
11 Devo	at Nebraska n Matthews (1)	10/1/22	JH Tevis (1)           *2.0         Stanford         11/27/20
12	at Maryland	10/30/21	MULTI-TAKEAWAY GAMES
<b>JH 16</b> *10	evis (1) at UCLA	11/15/20	Alfred Bryant (1) 2 Maryland (FF, FR) 11/10/18
			Bryant Fitzgerald (1)2at Minnesota (FF, INT)10/26/18
			Myles Jackson (1)2Western Kentucky (FR, INT)9/17/22

MULTI-SACK GAMES

L 2		0/11/22
Can	n Jones (2)	
2	Michigan State (FF, INT)	9/22/18
2	at Iowa (1 FF, 1 FR)	9/4/21
Tiav	wan Mullen (3)	
<b>Tia</b> v 2	wan Mullen (3) Northwestern (FF, FR)	11/2/19
-	(-)	11/2/19 11/30/19
2	Northwestern (FF, FR)	, , =



### **CAREER HIGHS - OFFENSE/SPECIAL TEAMS**

#0 EMERY SIMMONS, WR Receptions	R/22
Receiving Yards	
Receiving TDs	
Long Reception	ZI
#1 DONAVEN McCULLEY, QB Carries	0/21
Rushing Yards	0/21
Rushing TDs         1 (3x); Idaho, 9/10           Long Rush         24; at Michigan, 11/6	
Receptions	
Receiving Yards	<i>s, 22</i> 7/22
Long Reception	
Completions	
Pass Attempts	
Passings TDs	0/21
Long Completion	
Total Offense	lass
All-Purpose Yards	
#2 SHAUN SHIVERS, RB Carries	1/22
Rushing Yards	0/22
Rushing TDs	
Long Rush	
Receptions         6; at Texas A&M, 11/6,           Receiving Yards         40; at Texas A&M, 11/6,	
<b>Receiving TDs</b> 1 (2x); Last: at Cincinnati, 9/24	
Long Reception	
All-Purpose Yards	)/22
#3 OMAR COOPER JR., WR Kickoff Returns	7/00
Kickoff Return Yards	1/22 7/22
Long Kickoff Return	
#6 CAM CAMPER, WR	
Receptions         11; Illinois, 9/2           Receiving Yards         156; Illinois, 9/2	
Receiving TDs1; Western Kentucky, 9/12	7/22
Long Reception	2/22
#7 D.J. MATTHEWS JR., WR Receptions	/18*
Receiving Yards	/18*
Receiving TDs	
Long Reception         60; at Boston College, 11/9,           Carries         2 (2x); Last: Cincinnati,9/18	
Rushing Yards	
Rushing TD	
Long Rush	
Completions	
Passing Yards	
Punt Returns 5 (2x); Last: at Miami (Fla.), 10/6/	
Punt Return Yards	
Long Punt Return	
All-Purpose Yards	/18*
#9 CONNOR BAZELAK, QB	
Carries	
<b>Rushing TD</b>	
Long Rush	/20*
Completions	
Pass Attempts         66; at Cincinnati, 9/24           Passing Yards         406, at LSU, 10/10/	
Passing TDs	
Long Completion	/20*
Total Offense	
(6 rush, 406 p All-Purpose Yards	

#10 ANDISON CODY, WR
Receptions
Receiving Yards
Receiving TDs         1; Western Kentucky, 9/17/22           Long Reception         21; at Nebraska, 10/1/22
#12 JAYLIN LUCAS, RB Carries
Rushing Yards         4[2x], Last Michigan, 10/0/22
Long Rush
Receptions
Receiving Yards
Long Reception
Punt Returns
Punt Return Yards         38; Idaho, 9/10/22
Long Punt Return
<b>Kickoff Returns</b>
Kickoff Return Yards
All-Purpose Yards
#14 JACK TUTTLE, QB
Carries
Long Rush
<b>Completions</b>
Pass Attempts         52; Michigan State, 10/16/21
Passing Yards
Passing TDs
Long Completion
Total Offense
All-Purpose Yards
#16 GRANT GREMEL, QB
Carries
Rushing Yards
Long Rush
<b>Completions</b>
Pass Attempts
Passing Yards
Long Completion
<b>Total Offense</b>
(minus-48 rush, 147 pass)
All-Purpose Yards
#18 JAVON SWINTON, WR
Receptions
<b>Receiving Yards</b>
Long Reception
#19 MALACHI HOLT-BENNETT, WR
Pass Attempts1; at Michigan, 11/6/21
<b>Receptions</b>
Receiving Yards
Receiving TDs
Long Reception
#26 JOSH HENDERSON, RB Carries
Rushing Yards
Rushing TDs
Long Rush
<b>Receptions</b>
Receiving Yards
Receiving TDs         1 (2x); Last: Michigan, 10/8/22           Long Reception         32; Western Kentucky, 9/17/22
All-Purpose Yards
<b>#27 TRENT HOWLAND, RB</b> Carries
Carries         5; Unio State, 10/23/21           Rushing Yards         17; Ohio State, 10/23/21
Long Rush

#28 CHARLIE SPEGAL, RB
Carries         9; at Purdue, 11/27/21           Rushing Yards         37; at Purdue, 11/27/21           Long Rush         10; Rutgers, 11/13/21
#33 DAVID HOLLOMAN, RB           Carries         5; Idaho, 9/11/21           Rushing Yards         14; at Purdue, 11/27/21           Long Rush         13; at Purdue, 11/27/21
Kick Returns         2; Rutgers, 11/13/21           Kick Return Yards         47; Rutgers, 11/13/21           Long Kick Return         32; Rutgers, 11/13/21
<b>All-Purpose Yards</b>
#48 JAMES BOMBA, TE           Receptions         1; Western Kentucky, 9/17/22           Receiving Yards         5; Western Kentucky, 9/17/22           Long Reception         5; Western Kentucky, 9/17/22
#80 CONNOR DELP, WR           Punt Returns         2; at Cincinnati, 9/24/22           Punt Return Yards         8; Michigan, 10/8/22           Long Punt Return         8; Michigan, 10/8/22
#80 CHRIS FREEMAN, K PATs Made
Points Scored
#84 AARON STEINFELDT, TE           Receptions         2; at Cincinnati, 9/24/22           Receiving Yards         28; at Cincinnati, 9/24/22           Long Reception         17; at Cincinnati, 9/24/22
#88 AJ BARNER, TE           Receptions         4 (2x); Last: Illinois, 9/2/22           Receiving Yards         76; Idaho, 9/11/21           Receiving TDs         1 (2x); Idaho, 9/10/22           Long Reception         76; Idaho, 9/11/21
Blocked Punts
#93 CHARLES CAMPBELL, K Field Goals Made4 (2x); Last: Western Kentucky, 9/17/22 Field Goal Attempts4 (3x); Last: Western Kentucky, 9/17/22 Long Field Goal Made
<b>PATs Made</b>
Points Scored
Tackles
#94 JAMES EVANS, P           Punts         10; at Nebraska, 10/1/22           Punt Yards         443; at Nebraska, 10/1/22           Punting Average         52.0; Idaho, 9/10/22           Long Punt         62; Ohio State, 10/23/21           Inside 20         3; at Nebraska, 10/1/22           Inside 10         2; Michigan, 10/8/22           50+ yard punts         4; at Nebraska, 10/1/22



#### **CAREER HIGHS - DEFENSE**

# #0 DASAN McCULLOUGH, OLB Tackles 6 (2x); Last: Michigan, 10/8/22 Solo Tackles 4; at Nebraska, 10/1/22

Tackles for Loss	
Sacks	
<b>#1 DEVON MATTHEWS</b> ,	DB
Tackles	
Tackles for Loss	1.0 (9x); Last: Michigan, 10/8/22
Sacks	1.0 (2x); Last: Rutgers, 11/13/21
Interceptions	
Long INT Return	

#3 TIAW<u>AN MULLEN, DB</u> 
 Tackles
 9; Idaho, 9/11/21

 Solo Tackles
 7 (2x); Last: Western Kentucky, 9/17/22
 Tackles for Loss. . . . . . . 2.5 (2x); Last: at Rutgers, 10/31/20 
 Sacks
 2.5; at Rutgers, 10/31/20

 Interceptions
 2; at Michigan State, 11/14/20

 Pass Breakups
 4 (2x); at Purdue, 11/30/19

 Forced Fumbles
 1 (4x); Last: Illinois, 9/2/22

 Fumble Recoveries
 1 (2x); Last: at Purdue, 11/30/19
 #4 CAM J<u>ones, LB</u> Forced Fumbles . . . . . . 1 (5x); Last: Western Kentucky, 9/17/22 Pass Breakups . . . . . . . . . . . 1 (9x); Last: Idaho, 9/10/22 #5 BRADLEY JENNINGS JR., LB

Tackles	
Solo Tackles	6; Michigan, 10/8/22
Tackles for Loss	2.0; UAB, 9/10/20*
Sacks	1.0 (4x): Last: Illinois, 9/2/22
Pass Breakups	. 1 (3x); Last: Michigan, 10/8/22
Fumble Recoveries	1; Savannah State, 9/8/18*

#### #6 JAMES HEAD JR., DL

5; Penn State, 10/24/20
3 (3x); Last: Penn State, 10/24/20
1.5; Eastern Illinois, 9/7/19
1.5; Eastern Illinois, 9/7/19
1 (4x); Last: Maryland, 11/28/20
1; at Penn State, 11/16/19
1; at Michigan State, 11/14/20
1; Michigan, 10/8/22
l
2; at Nebraska, 10/1/22
1; Michigan, 10/8/22
6; Mississippi State, 10/10/20*
3; Mississippi State, 10/10/20*
1.0; at Alabama, 11/21/20*
3; at Arizona, 10/9/21*

I GUNICO	
Solo Tackles	
Tackles for Loss	
Sacks	
Interceptions	1; Western Kentucky, 9/17/22
Fumble Recoveries	. 1 (3x); Last: at Nebraska, 10/1/22

⊥ #12 I FM

#12 LEM WATLEY-NEELY, DB #15 PHILLIP <u>DUNNAM, DB</u> #16 JORDAN GRIER, DB 
 Tackles
 2; Michigan, 10/8/22

 Solo Tackles
 1 (3x); Last: Michigan, 10/8/22
 #17 JONATHAN HAYNES, DB Interceptions ......1; at Arkansas, 10/17/20\* Pass Breakups . . . . . . . . . . . . 1 (3x); vs. Indiana, 1/2/21\* #19 JOSH SANGUINETTI, DB 
 Fumble Recoveries
 1; at lowa, 9/4/21

 Interceptions
 1; Michigan State, 10/16/21
 Pass Breakups . . . . . . . . . . . . 1 (6x); Last: Illinois, 9/2/22 #20 LOUIS MOORE, DB 
 Solo Tackles
 3; Michigan, 10/8/22

 Tackles for Loss
 1.0; at Nebraska, 10/1/22
 #21 NOAH PIERRE, DB Tackles for Loss. . . . . . . . . . 2.0; at Nebraska, 10/1/22 Sacks ...... 2.0; at Nebraska, 10/1/22 Interceptions ..... 1; Michigan State, 10/16/21 Forced Fumbles ...... 1 (2x); Last: Western Kentucky, 9/17/22 Solo Tackles. . . . . . . . . . . . . . . . . . 6 (3x); Last: Idaho, 9/10/22 Tackles for Loss. . . . . . . 1.0 (6x); Last: at Nebraska, 10/1/22 Blocked Field Goals ......1; Western Kentucky, 9/17/22 <u>#31 BRYANT FITZGE</u>RALD, DB Tackles for Loss..... 2.0; at Maryland, 10/30/21 #41 BEAU ROBBINS, DL 
 Tackles
 2 (3x); Last: Michigan, 10/8/22
 

#43 MATT HOHLT, LB 
 Tackles
 3; at Cincinnati, 9/24/22
 Solo Tackles. . . . . . . . . . . . . . . . 2; at Cincinnati, 9/24/22 
 #44 AARON CASEY, LB

 Tackles
 10; at Cincinnati, 9/24/22

 Solo Tackles
 6 (3x); Last: at Nebraska, 10/1/22
 Pass Breakups . . . . . . . . . . . . . . . 1; Michigan, 10/8/22 #4<u>7 JH</u> TEVIS, DL 
 Tackles
 10; at UCLA, 11/15/20

 Tackles for Loss
 2.5; Nevada, 9/4/21
 Pass Breakups . . . . . . 1 (4x); Last: Western Kentucky, 9/17/22 #50 SIO NOFOAGATOTO'A, DL Tackles for Loss. . . . . . . . . . . 1.0 (2x); Michigan, 10/8/22 #51 PATRICK LUCAS JR., DL #92 ALFRED BRYANT, DL Solo Tackles. . . . . . . . . . . . . . . . . . 4; Michigan, 10/8/22 Tackles for Loss......2.0 (2x); Eastern Illinois, 9/7/19 Pass Breakups . . . . . . . . 1 (3x); Last: at Nebraska, 10/1/22 #94 DEMARCUS ELLIOTT, DL Solo Tackles. . . . . . . . 4 (3x); Last: at Michigan State, 9/28/19 Sacks . . . . . . . . . . . . . . 1.0 (3x); Last: Rutgers, 10/12/19 Forced Fumbles ...... 1; Rutgers, 10/12/19 #95 SEAN <u>WRACHER, LS</u> 





#### 2022 SEASON

Season: Started five games ... selected as a team captain.

Illinois (9/2): Caught four passes for 25 yards. Idaho (9/10): Had three catches for 57 yards and one touchdown ... hauled in a 43-yard touchdown reception, with 25 yards coming after the catch. Western Kentucky (9/17): Caught two passes for four yards. at Cincinnati (9/24): Made one catch for 12 yards. at Nebraska (10/1): Caught three balls for 23 yards.

#### **BARNER'S CAREER STATS - RECEIVING**

	GP/GS	Rec	Yds	YPR	YPG	TD	Long	High
2020	8/-	-	-	-	-	-	-	-
2021	12/1	14	162	11.6	13.5	1	76-IDA	76-IDA
2022	5/5	13	121	9.3	24.2	1	43-IDA	43-IDA
Totals	25/6	27	283	10.5	11.3	2	76-IDA	76-IDA

**NOTES:** Owns nine career tackles, with six coming on special teams ... has one career blocked punt (Idaho, 2021), which is credited as a 13-yard punt return.

#### **BARNER'S CAREER GAME-BY-GAME**

DAIMEN O VANEEN GAME					
2022	F	Recei	ving		
Opponent	No.	Yds	TD	Lg	
Illinois	4	25	-	8	
Idaho	3	57	1	43	
Western Kentucky	2	4	-	3	
at Cincinnati	1	12	-	12	
at Nebraska	3	23	-	15	
Michigan	-D	NP (Ir	njury	)-	
Totals	13	121	1	43	
2021	F	Recei	ving		
Opponent	No.	Yds	TD	Lq	
at lowa	1	2	-	2	 
Idaho	1	76	1	76	
Cincinnati	-	-	-	-	
at Wesktern Ky.	1	5	-	5	
at Penn State	-	-	-	-	
Michigan State	-	-	-	-	
Ohio State	-	-	-	-	
at Maryland	-	-	-	-	
at Michigan	1	4	-	4	
Rutgers	3	15	-	6	
Minnesota	3	31	-	24	
at Purdue	4	29	-	13	
Totals	14	162	1	76	
2020	F	Recei	ving		
Opponent	No.	Yds	TD	Lg	
Penn State	-	-	-	-	
at Rutgers	-	-	-	-	
Michigan	-	-	-	-	
at Michigan St.	-	-	-	-	
at Ohio State	-	-	-	-	
Maryland	-	-	-	-	
at Wisconsin	-	-	-	-	
vs. Ole Miss	-	-	-	-	
Totals	-	-	-	-	



#### 2022 SEASON

Season: Appeared in all six games ... played on special teams in each game.

#### BARNES' CAREER STATS- RECEIVING

	GP/GS	Rec	Yds	Avg/C	Avg/G	TD	Lg	High	
2019	5/-	-	-	-	-	-	-	-	
2020	2/-	-	-	-	-	-	-	-	
2021	-/-	-	-	-	-	-	-	-	
2022	6/-	-	-	-	-	-	-	-	
Totals	13/-	-	-	-	-	-	-	-	

NOTE: Owns four career tackles, all coming on special teams.



#### **CAREER NOTES & RECORDS**

Joined the program as a transfer from the University of Missouri on Jan. 7, 2022 ... enrolled in spring classes and participated in practice. *Game:* Set an IU record with 66 pass attempts at Cincinnati (9/24/22) ... Ranks tied for No. 8 on the single-game completions charts (33; Western Kentucky, 9/17/22).

#### 2022 SEASON

Awards: Named to Johnny Unitas Golden Arm Award preseason watch list.

Season: Started all six games ... first IU quarterback to pass for 300 yards in a debut since *Antwaan Randle EI* (385 yards) against Western Michigan in the 1998 season opener ... one of 16 transfer student-athletes to make IU debut in 2022.

Illinois (9/2): Threw for 330 yards and one touchdown ... led game-winning drive in first-career start ... Completed 7-of-9 passes for 70 yards on the final drive of the game and added a 4-yard rush. Idaho (9/10): Completed 16-of-29 passes for 197 ... posted his eighth career multi-passing touchdown game and first as a Hoosier. Western Kentucky (9/17): Completed 33-of-55 passes for 364 yards and two touchdowns led game-tying drive in the fourth quarter that resulted in a touchdown pass to Cam Camper and a two-point conversion pass to Donaven McCulley ... posted ninth career game with multiple touchdown passes and eighth 300-yard passing game. at Cincinnati (9/24): Completed 31-of-66 passes for 280 yards and two touchdowns ... threw touchdowns to Josh Henderson and Shaun Shivers ... third consecutive game with multiple touchdown passes ... 66 passing attempts set a school single-game record, besting Richard Lagow's 65 attempts against Ohio State in 2017. at Nebraska (10/1): Completed 22-of-44 passes for 223 yards ... threw a 13-yard touchdown to Emery Simmons in the second quarter. Michigan (10/8): Completed 25-of-49 passes for 203 yards ... threw an 11-yard touchdown pass to Josh Henderson in the second quarter ... completed passes to seven different receivers.

#### BAZELAK'S CAREER STATS - PASSING (\* - at Missouri)

	GP/GS	Comp	Att	TD	INT	Yds	YPG	Long	High
2019*	3/1	7	9	-	-	144	48.0	17-ARK	80-ARK
2020*	10/8	218	324	7	6	2,366	236.6	69-LSU	406-LSU
2021*	11/11	246	377	16	11	2,548	231.6	63-CMU	346-SEMO
2022	6/6	155	295	9	6	1,597	266.2	52-ILL	364-WKU
IU	6/6	155	295	9	6	1,597	266.2	52-ILL	364-WKU
Totals	30/26	634	1017	32	23	6,655	221.8	69-LSU	406-LSU

#### BAZELAK'S CAREER STATS - RUSHING (\* - at Missouri)

	-	-	-	-			
	GP/GS	Car	Yds	YPC	YPG	TD	Long High
2019*	3/1	7	2	0.3	0.6	-	7-ARK 1-SEMO
2020*	10/8	44	20	0.4	2.0	2	14-SC 40-UK
2021*	11/11	33	(-23)	(-0.7)	-	-	12-UK 28-UK
2022	6/6	32	(-131)	(-4.1)	(-21.8)	-	12-ILL (-3)-ILL
IU	6/6	32	(-131)	(-4.1)	(-21.8)	-	12-ILL (-3)-ILL
Totals	30/26	116	(-132)	(-1.1)	(-4.4)	2	14-SC 40-UK

#### BAZELAK'S GAME-BY-GAME - PASSING (\* - at Missouri)

			_				/	
2022								
Opponent	Comp	Att	TD	INT	Pct.	Yds	Lg	
Illinois	28	52	1	1	.538	330	52	
Idaho	16	29	2	1	.552	197	43	
Western Ky.	33	55	2	-	.600	364	48	
at Cincinnati	31	66	2	2	.470	280	20	
at Nebraska	22	44	1	1	.500	223	28	
Michigan	25	49	1	1	.510	203	33	
Totals	155	295	9	6	.525	1,597	52	
2021*								
Opponent	Comp	Att	TD	INT	Pct.	Yds	Lg	
Central Michig	an 21	32	2	-	.656	257	63	
at Kentucky	34	51	4	1	.667	294	24	
SEMO	21	30	3	-	.700	346	52	
at Boston Colle	ge 30	41	1	2	.732	303	40	
Tennessee	27	44	-	2	.614	322	56	
North Texas	22	33	2	-	.667	168	41	
Texas A&M	29	43	-	2	.674	230	34	
at Vanderbilt	22	28	1	1	.786	218	45	
Georgia				-DNP-				
South Carolina	a 15	23	2	2	.652	180	60	
Florida	15	26	1	-	.577	165	50	
at Arkansas	10	26	-	1	.385	65	26	
Army				-DNP-				
Totals	246	377	16	11	65.3%	2,548	63	





2020*								
Opponent	Comp	Att	TD	INT	Pct.	Yds	Lg	
Alabama	7	14	-	-	.500	68	22	
at Tennessee	13	21	-	-	.619	218	37	
at LSU	29	34	4	1	.853	406	69	
Kentucky	21	30	-	-	.700	201	27	
at Florida	26	40	-	-	.650	208	19	
at South Carolir	na 21	33	1	1	.636	203	28	
Vanderbilt	30	37	-	-	.811	318	27	
Arkansas	32	49	-	-	.653	380	32	
Georgia	17	28	-	1	.607	139	33	
at Mississippi S	St. 22	38	2	3	.579	225	29	
Totals	218	324	7	6	.672	2,366	69	
2019*								
Opponent	Comp	Att	TD	INT	Pct.	Yds	Lg	
at Wyoming	Comp	Att	TD	-DNP-	Pct.	Yds	Lg	
at Wyoming West Virginia	Comp	Att	TD		Pct.	Yds	Lg	
at Wyoming	<u>Comp</u>	<u>Att</u>	TD -	-DNP- -DNP- -	Pct.	Yds	Lg -	
at Wyoming West Virginia	-	<u>Att</u>	<u>TD</u>	-DNP-	Pct.	Yds -	Lg -	
at Wyoming West Virginia SEMO South Carolina Troy	-	<u>Att</u>	<u>TD</u>	-DNP- -DNP- - -DNP- -DNP-	Pct.	Yds		
at Wyoming West Virginia SEMO South Carolina	-	<u>Att</u>	<u>TD</u>	-DNP- -DNP- - -DNP-	<u>Pct.</u>	Yds -		
at Wyoming West Virginia SEMO South Carolina Troy	-	<u>Att</u>	<u>TD</u>	-DNP- -DNP- - -DNP- -DNP-	- Pct.	Yds -	<u>Lg</u>	
at Wyoming West Virginia SEMO South Carolina Troy Ole Miss	-	<u>Att</u>	<u>-</u>	-DNP- -DNP- - -DNP- -DNP- -DNP-	- Pct.	Yds -		
at Wyoming West Virginia SEMO South Carolina Troy Ole Miss at Vanderbilt	-	- - 12	<u>TD</u> -	-DNP- -DNP- - -DNP- -DNP- -DNP- -DNP-	<b>Pct</b> . - .667	Yds - 64	<b>Lg</b> - 15	
at Wyoming West Virginia SEMO South Carolina Troy Ole Miss at Vanderbilt at Kentucky	-	-	<u>TD</u> -	-DNP- -DNP- - -DNP- -DNP- -DNP- -DNP-	-	-	-	
at Wyoming West Virginia SEMO South Carolina Troy Ole Miss at Vanderbilt at Kentucky at Georgia	-	-	<u>-</u>	-DNP- -DNP- -DNP- -DNP- -DNP- -DNP- -DNP- -DNP- -DNP-	-	-	-	
at Wyoming West Virginia SEMO South Carolina Troy Ole Miss at Vanderbilt at Kentucky at Georgia Florida	-	-	<u>TD</u> - -	-DNP- -DNP- -DNP- -DNP- -DNP- -DNP- -DNP- - -DNP- -	-	-	-	

#### BAZELAK'S GAME-BY-GAME - RUSHING (\* - at Missouri)

2022

2022			-	
Opponent		Yds	D	Lg
Illinois	5	(-3)	-	12
Idaho	1	(-4)	-	-
Western Ky.	8	(-3)	-	10
at Cincinnati	6	(-41)	-	8
at Nebraska	5	(-19)	-	5
Michigan	7	(-61)	-	-
Totals		(-131)	) -	12
2021*		Rush		
	No	Yds		١٣
Opponent				Lg
Central Michigan		(-21)		
at Kentucky	6	28	-	12
SEMO	-	-	-	-
at Boston Colleg	-	15	-	8
Tennessee	1	(-7)	-	-
North Texas	2	(-8)	-	-
Texas A&M	3	(-13)	-	5
at Vanderbilt	4	2	-	7
Georgia		-DNP		
South Carolina	1	(-8)		-
Florida	7	(-19)	-	9
	3			
at Arkansas	-	8	-	5
Army		-DNP		40
Totals	33	(-23)	-	12
2020*		Rush	ing	
Opponent	No.	Yds		Lg
Alabama	3	12	1	9
at Tennessee	8	11	-	4
at LSU	6	3	_	6
Kentucky	10	40	-	13
'				
at Florida	4	(-16)	-	-
at South Carolina		12	-	14
Vanderbilt	2	(-23)	-	-
Arkansas	3	(-14)	-	2
Georgia	3	8	1	5
at Mississippi St.	2	(-13)	-	_
Totals	44	20	2	14
				• • •
2019*		Rush		
Opponent	No.	. Yds		-
at Wyoming			DNF	
West Virginia		-	DNF	-
SEMO	1	1	-	1
South Carolina			DNF	
Troy				
Ole Miss				
at Vanderbilt			DNF	
at Kentucky		-	DNF	-
at Georgia	-	-	-	
Florida		-	DNF	-
Tennessee		-	DNF	-
at Arkansas	6	1	-	7
Totals	7	2	-	8
	-	-		-



#### **CAREER NOTES & RECORDS**

Appeared in 29 career games with 28 starts ... started games at four of the five offensive line positions, excluding center ... owns starts at right tackle (9), left tackle (8), right guard (8) and left guard (3) in his career ... moved into the starting rotation in his fourth collegiate game as a true freshman in 2019.

#### 2022 SEASON

 $\label{eq:season: Lone appearance was a start at right tackle \dots will miss the remainder of the season with an injury (knee) that occurred against Illinois (9/2).$ 

**Illinois (9/2):** Started at right tackle ... left the game with a season-ending injury in the second quarter ... protected Connor Bazelak to the tune of 330 yards passing.



#### 2022 SEASON

**Season:** Appeared in all six games ... made collegiate debut on special teams against Illinois (9/2) ... one of 22 student-athletes to make collegiate debut in 2022.

Illinois (9/2): Saw time on special teams. Idaho (9/10): Played on special teams and in the fourth quarter on offense. Western Kentucky (9/17): Rotated at right guard with Tim Weaver ... also played on special teams ... protected quarterback Connor Bazelak as he threw for 364 yards and two touchdowns ... helped the offense gain 484 yards of total offense. at Cincinnati (9/24): Rotated snaps at right guard with Tim Weaver. at Nebraska (10/1): Played snaps on offense and special teams. Michigan (10/8): Appeared at right guard and on special teams.



#### **CAREER NOTES & RECORDS**

Received scholarship prior to the 2022 season ... becomes the third generation of his family to earn a football scholarship to Indiana ... Father, Matt (1990-92), was a walk-on that earned a scholarship, while both grandfathers, Brad (1954-56) and Bob Van Pelt (1964-66), were on scholarship at IU.

#### 2022 SEASON

Season: Appeared in three games ... seen snaps on offense and special teams ... made collegiate debut versus Illinois (9/2) ... one of 22 student-athletes to make collegiate debut in 2022.

Illinois (9/2): Targeted twice in collegiate debut. Western Kentucky (9/17): Hauled in first career reception on 5-yard catch.

#### **BOMBA'S CAREER STATS - RECEIVING**

	GP/GS	Rec	Yds	YPR	YPG	TD	Long	High
2022	3/-	1	5	5.0	0.3	-	5-WKU	5-WKU
Totals	3/-	1	5	5.0	0.3	-	5-WKU	5-WKU

#### BOMBA'S CAREER GAME-BY-GAME

Receiving No. Yds TD Lg
15-5
-DNP (Injury)-
-DNP (Injury)-
-DNP (Injury)-
15-5





#### **2022 SEASON**

Season: Appeared in all six games.

Idaho (9/10): Made three stops. at Nebraska (10/1): Had one tackle.

#### **BONDS' CAREER STATS**

	GP/GS	Solo	Ast	Ttl	TFL	Sacks	FF	FR-Yds	nt-Yds	OBH	PBU
2020	7/-	1	1	2	-	-	-	-	-	-	-
2021	4/-	-	1	1	-	-	-	-	-	-	-
2022	6/-	2	2	4	-	-	-	-	-	-	-
Totals	17/-	3	4	7	-	-	-	-	-	-	-

#### BONDS' CAREER GAME-BY-GAME

2022										
Opponent	Solo	Ast	Total	TFL	Sacks	FF	FR-Yds	Int-Yds	QBH	PBU
Illinois	-	-	-	-	-	-	-	-	-	-
Idaho	1	2	3	-	-	-	-	-	-	-
Western Ky.	-	-	-	-	-	-	-	-	-	-
at Cincinnati	-	-	-	-	-	-	-	-	-	-
at Nebraska	1	-	1	-	-	-	-	-	-	-
Michigan	-	-	-	-	-	-	-	-	-	-
Totals	2	2	4	-	-	-	-	-	-	-
2021										
	~ .				<u> </u>		<b>FD</b> V 1		0.011	
Opponent	5010		Total	TFL	Sacks		FR-Yds	Int-Yds	QBH	PBU
at lowa	-	1	1	-	-	-	-	-	-	-
Idaho	-	-	-	-	-	-	-	-	-	-
Cincinnati	-	-	-	-	-	-	-	-	-	-
at Western Ky				-D	NP (Inju	ry)-				
at Penn State				-D	NP (Inju	ry)-				
Michigan State	Э			-D	NP (Inju	ry)-				
Ohio State				-D	NP (Inju	ry)-				
at Maryland					NP (Inju					
at Michigan					NP (Inju					
Rutgers					NP (Inju					
Minnesota					NP (Inju					
at Purdue					NP (Inju					
Totals		1	1	-0	INF (IIIJU	y/-				
	-			-	-	-	-	-	-	-
2020										
Opponent	Solo	Ast	Total	TFL-Yds	Sacks	FF	FR-Yds	Int-Yds	QBH	PBU
Penn State	-	1	1	-	-	-	-	-	-	-
at Rutgers	1	-	1	-	-	-	-	-	-	-
N 4' 1 '										
Ivlichigan	-	-	-	-	-	-	-	-	-	-
Michigan at Michigan St		-	-	-	-	-	-	-	-	-
at Michigan St		-	-	-	-	-	-	-	-	-
at Michigan St at Ohio State		-	-	-	-	-	- -	- - -	-	- -
at Michigan St at Ohio State Maryland		-	-	-	-	-			-	
at Michigan St at Ohio State Maryland at Wisconsin	: - -	- - -	- - -				- - -	- - -		- - -
at Michigan St at Ohio State Maryland at Wisconsin <u>vs. Ole Miss</u>	: - - -		- - - - -			-			-	
at Michigan St at Ohio State Maryland at Wisconsin	: - -	- - - - - 1	- - - - - 2							-
at Michigan St at Ohio State Maryland at Wisconsin <u>vs. Ole Miss</u>	: - - -	- - - - 1	- - - - 2	-					-	
at Michigan St at Ohio State Maryland at Wisconsin <u>vs. Ole Miss</u> Totals	: - - - - 1	-	- - - - - 2 Total	- - - - - -	- - - - - - - - - - - - - - - - - -	-	- - - - - - - - - -	- - - - - - - - - -	- - - - - - - - -	- - - - - - - - -
at Michigan St at Ohio State Maryland at Wisconsin <u>vs. Ole Miss</u> Totals 2019	: - - - - 1	-	-	- - - - - - - TFL	- - - - - - - - - - - - - - - - - - -	-	- - - - - - - - - - - - - - - - - - -	- - - - - - - Int-Yds	- - - - - - - - - - - - - - - - - - -	- - - - - - - - - - - - - - - - - - -
at Michigan St at Ohio State Maryland at Wisconsin vs. Ole Miss <b>Totals</b> 2019 Opponent vs. Ball State	- - - 1 Solo	-	Total	- - - - - - - - TFL -	- - - - - - Sacks	-	- - - - - - - FR-Yds -	- - - - - - - Int-Yds - -	- - - - - - - - - - - - - - - - - - -	- - - - - - - - - - - - - - -
at Michigan St at Ohio State Maryland at Wisconsin vs. Ole Miss <b>Totals</b> 2019 Opponent vs. Ball State Eastern Illinois	- - - 1 Solo	-	-	- - - - - - - - - - - - - - - -	- - - - - - - - - - - - - - - -	-	- - - - - - - - - - - - - - - - - - -	- - - - - - - - Int-Yds - -	- - - - - - - - - - - - - - - - - - -	- - - - - - - - - - -
at Michigan St at Ohio State Maryland at Wisconsin vs. Ole Miss <b>Totals</b> <b>2019</b> <b>Opponent</b> vs. Ball State Eastern Illinois Ohio State	- - - 1 Solo	-	Total	- - - - - - - TFL - - - -	- - - - - - - - - - - -	-	- - - - - - - - - - - - -	- - - - - - - - - - - - -	- - - - - - - - - - - - - - - - - - -	- - - - - - - - - - - -
at Michigan St at Ohio State Maryland at Wisconsin vs. Ole Miss Totals 2019 Opponent vs. Ball State Eastern Illinois Ohio State Connecticut		-	Total	- - - - - - - - - - - - - - -	- - - - - - - - - - - - - - -	-	- - - - - - - - - - - - - - - - - -	- - - - - - - - - - - - - - - -	- - - - - - - - - - - - - - - - - -	- - - - - - - - - - - - - -
at Michigan St at Ohio State Maryland at Wisconsin vs. Ole Miss Totals 2019 Opponent vs. Ball State Eastern Illinois Ohio State Connecticut at Michigan St		-	Total	- - - - - - - - - - - - - - - - - - -	- - - - - - - - - - - - - - - - - - -	-	- - - - - - - - - - - - - - - - - - -	- - - - - - - - - - - - - - - -	- - - - - - - - - - - - - - - -	- - - - - - - - - - - - - - -
at Michigan St at Ohio State Maryland at Wisconsin vs. Ole Miss <b>Totals</b> <b>2019</b> <b>Opponent</b> vs. Ball State Eastern Illinois Ohio State Connecticut at Michigan St Rutgers		-	Total	- - - - - - - - - - - - - - - - - - -	- - - - - - - - - - - - - - - - - - -	-	- - - - - - - - - - - - - - - - - - -	- - - - - - - - - - - - - - - - - - -	- - - - - - - - - - - - - - - - - -	- - - - - - - - - - - - - - - - - - -
at Michigan St at Ohio State Maryland at Wisconsin vs. Ole Miss Totals 2019 Opponent vs. Ball State Eastern Illinois Ohio State Connecticut at Michigan St Rutgers at Maryland		-	Total	- - - - - - - - - - - - - - - - - - -		-	- - - - - - - - - - - - - - - - - - -	- - - - - - - - - - - - - - - - - - -	- - - - - - - - - - - - - - - - - - -	- - - - - - - - - - - - - - - - - - -
at Michigan St at Ohio State Maryland at Wisconsin vs. Ole Miss <b>Totals</b> <b>2019</b> <b>Opponent</b> vs. Ball State Eastern Illinois Ohio State Connecticut at Michigan St Rutgers at Maryland at Nebraska		-	Total	- - - - - - - - - - - - - - - - - - -		-	- - - - - - - - - - - - - - - - - - -	- - - - - - - - - - - - - - - - - - -	- - - - - - - - - - - - - - - - - - -	- - - - - - - - - - - - - - - - - - -
at Michigan St at Ohio State Maryland at Wisconsin vs. Ole Miss <b>Totals</b> <b>2019</b> <b>Opponent</b> vs. Ball State Eastern Illinois Ohio State Connecticut at Michigan St Rutgers at Maryland at Nebraska Northwestern		-	Total	- - - - - - - - - - - - - - - - - - -	- - - - - - - - - - DNP-	-	- - - - - - - - - - - - - - - - - - -	- - - - - - - - - - - - - - - - - - -	- - - - - - - - - - - - - - - - - - -	- - - - - - - - - - - - - - - - - - -
at Michigan St at Ohio State Maryland at Wisconsin vs. Ole Miss <b>Totals</b> <b>2019</b> <b>Opponent</b> vs. Ball State Eastern Illinois Ohio State Connecticut at Michigan St Rutgers at Maryland at Nebraska		-	Total	- - - - - - - - - - - - - - - - - - -		-	- - - - - - - - - - - - - - - - - - -	- - - - - - - - - - - - - - - - - - -	- - - - - - - - - - - - - - - - - - -	- - - - - - - - - - - - - - - - - - -
at Michigan St at Ohio State Maryland at Wisconsin vs. Ole Miss <b>Totals</b> <b>2019</b> <b>Opponent</b> vs. Ball State Eastern Illinois Ohio State Connecticut at Michigan St Rutgers at Maryland at Nebraska Northwestern		-	Total	- - - - - - - - - - - - - - - - - - -	- - - - - - - - - - DNP-	-	- - - - - - - - - - - - - - - - - - -	- - - - - - - - - - - - - - - - - - -	- - - - - - - - - - - - - - - - - - -	- - - - - - - - - - - - - - - - -
at Michigan St at Ohio State Maryland at Wisconsin vs. Ole Miss <b>Zotl9</b> <b>Opponent</b> vs. Ball State Eastern Illinois Ohio State Connecticut at Michigan St Rutgers at Maryland at Nebraska Northwestern at Penn State		-	Total	- - - - - - - - - - - - - - - - - - -	- - - - - - - DNP- -DNP-	-	- - - - - - - - - - - - - - - - - - -	- - - - - - - - - - - - - - - - - - -	- - - - - - - - - - - - - - - - - - -	- - - - - - - - - - - - - - - - - - -
at Michigan St at Ohio State Maryland at Wisconsin vs. Ole Miss <b>Totals</b> <b>2019</b> <b>Opponent</b> vs. Ball State Eastern Illinois Ohio State Connecticut at Michigan St Rutgers at Maryland at Nebraska Northwestern at Penn State Michigan	s	-	Total	- - - - - - - - - - - - - - - - - - -	- - - - - - - DNP- -DNP-	-	- - - - - - - - - - - - - - - - - - -	- - - - - - - - - - - - - - - - - - -	- - - - - - - - - - - - - - - - - - -	- - - - - - - - - - - - - - - - - - -
at Michigan St at Ohio State Maryland at Wisconsin vs. Ole Miss <b>Totals</b> <b>2019</b> <b>Opponent</b> vs. Ball State Eastern Illinois Ohio State Connecticut at Michigan St Rutgers at Maryland at Nebraska Northwestern at Penn State Michigan at Purdue	s	-	Total	- - - - - - - - - - - - - - - - - - -	- - - - - - - DNP- -DNP-	-	- - - - - - - - - - - - - - - - - - -	- - - - - - - - - - - - - - - - - - -	- - - - - - - - - - - - - - - - - - -	- - - - - - - - - - - - - - - - - - -



#### **CAREER NOTES & RECORDS**

Earned liberal studies degree in December 2021 ... tied for No. 5 on the team with 46 career games played.

#### **2022 SEASON**

Season: Started all six games.

Illinois (9/2): Made six tackles with 0.5 tackle for loss ... forced third-career fumble in the first quarter  $\ldots$  combined with JH Tevis on a third-quarter tackle behind the line ... teamed with Cam Jones on a second-down stop on the fourth-quarter goal line stand. Idaho (9/10): Tallied five tackles. Western Kentucky (9/17): Made one stop. at Cincinnati (9/24): Recorded three tackles ... registered 1.5 tackles for loss ... logged first career sack with a solo takedown of Ben Bryant in the second quarter ... combined with Sio Nofoagatoto'a on a second quarter tackles for loss. at Nebraska (10/1): Made two stops. Michigan (10/8): Recorded four tackles.

#### **BRYANT'S CAREER STATS**

	GP/GS	Solo	Ast	Ttl	TFL	Sacks	FF	FR-Yds	Int-Yds	QBH	PBU
2018	10/-	5	5	10	2.0-2	-	1	1-0	-	-	-
2019	13/3	14	11	25	4.0-6	-	1	1-5	-	-	-
2020	5/3	5	2	7	-	-	-	-	-	-	2
2021	12/12	17	9	26	1.5-4	-	-	-	-	4	-
2022	6/6	10	11	21	2.0-9	1.0-8	1	-	-	1	1
Totals	46/24	52	37	89	9.5-21	1.0-8	3	2-5	-	5	3

#### **BRYANT'S CAREER GAME-BY-GAME**

2022										
2022	0.1.	A . 4	T . 4 . 1	TEI	0			Let Vele	0.011	DDU
			Total	TFL	Sacks			Int-Yds	UBH	PBU
Illinois	2	4	6	0.5-1	-	1	-	-	-	-
Idaho	1	4	5	-	-	-	-	-	-	-
Western Ky.	1	-	1	-	-	-	-	-	-	-
at Cincinnati	1	2	3	1.5-8	1.0-8	-	-	-	1	-
at Nebraska	1	1	2	-	-	-	-	-	-	1
Michigan	4	-	4	-	-	-	-	-	-	-
Totals	10	11	21	2.0-9	1.0-8	1	-	-	1	1
2021										
Opponent	Solo	Ast	Total	TFL	Sacks	FF	FR-Yds	Int-Yds	QBH	PBU
at lowa	2	2	4	-	-	-	-	-	-	-
Idaho	1	-	1	1.0-3	-	-	-	-	-	-
Cincinnati	2	2	4	0.5-1	-	-	-	-	-	-
at Western Ky.	1	-	1	_	-	_	_	_	-	-
at Penn State	1	_	1	_	-	_	_	_	-	-
Michigan State	•	2	2	_	_	_	_	_	1	_
Ohio State	; - 1	2	2	_	-	-	_	_	-	-
	3	-	3	-	-	-	-	-	-	-
at Maryland	-		-	-	-	-	-	-		-
at Michigan	-	-	-	-	-	-	-	-	2	-
Rutgers	1	2	3	-	-	-	-	-	1	-
Minnesota	3	-	3	-	-	-	-	-	-	-
at Purdue	2	1	3	-	-	-	-	-	-	-
Totals	17	9	26	1.5-4	-	-	-	-	4	-
2020										
Opponent	Solo	Ast	Total	TFL	Sacks	FF	FR-Yds	Int-Yds	QBH	PBU
Penn State	2	-	2	-	-	-	-	-	-	-
at Rutgers	2	-	2	-	-	-	-	-	-	-
Michigan	-	-	-	_	-	_	_	_	-	-
at Michigan St	_	_	_	_	_	_	_	_	_	1
at Ohio State		-	-	-	-DNP-	-	-	-	-	1
Maryland					-DNF-					
,										
at Wisconsin		~	0		-DNP-					
vs. Ole Miss	1	2	3	-	-	-	-	-	-	1
Totals	5	2	7	-	-	-	-	-	-	2
2019										
Opponent	Solo	Ast	Total	TFL	Sacks	FF	FR-Yds	Int-Yds	QBH	PBU
vs. Ball State	1	-	1	-	-	-	-	-	-	-
Eastern Illinois	3	-	3	2.0-4	-	-	-	-	-	-
Ohio State	1	-	1	-	-	-	-	-	-	-
Connecticut	-	-	-	-	-	-	-	-	-	-
at Michigan St	-	2	2	_	-	_	_	_	-	-
Rutgers		1	1	_	_	_	_	_	_	_
at Maryland	-	1	2	-	-	-	-	-	-	-
at Nebraska	3	3	6	-	-	-	-	-	-	-
				1.0-1	-	1	-	-	-	-
Northwestern	-	-	-	-	-	-	1-5	-	-	-
at Penn State	1	2	3	-	-	-	-	-	-	-
Michigan	2	-	2	-	-	-	-	-	-	-
at Purdue	-	-	-	-	-	-	-	-	-	-
T	0	0	4	4 0 4						
vs. Tennessee Totals	2 14	2 11	4 25	1.0-1 4.0-6	-	- 1	- 1-5	-	-	-





2018										
Opponent	Solo	Ast	Total	TFL	Sacks	FF	FR-Yds	Int-Yds	QBH	PBU
at FIU	-	1	1	-	-	-	-	-	-	
Virginia	2	1	3	-	-	-	-	-	-	-
Ball State	-	-	-	-	-	-	-	-	-	-
Michigan State	э -	-	-	-	-	-	-	-	-	-
at Rutgers	-	-	-	-	-	-	-	-	-	-
at Ohio State	-	-	-	-	-	-	-	-	-	-
lowa					-DNP-					
Penn State	1	-	1	-	-	-	-	-	-	-
at Minnesota	-	2	2	-	-	-	-	-	-	-
Maryland	2	-	2	2.0-2	-	1	1-0	-	-	-
at Michigan	-	1	-	-	-	-	-	-	-	-
Purdue					-DNP-					
Totals	5	5	10	2.0-2	-	1	1-0	-	-	-



#### **CAREER NOTES & RECORDS**

Primary placement kicker each of the last three seasons ... ranks No. 8 in Indiana history in career field goals made (34) ... sits No. 18 in IU history with 161 career points ... owns five career 50-yard field goals to rank No. 2 in program history behind only *Pete Stoyanovich* (6; 1985-88) ... second Hoosier in program history to record three 50-yard field goals in one season (Stoyanovich; 1988) ... joined *Chris Gartner* (at Kentucky; 9/30/1972) as only IU kickers with multiple 50-yard field goals in a single game in the Outback Bowl vs. Ole Miss (50 & 53 yards) ... 53-yard field goals et the Indiana bowl and Outback Bowl record ... U.S. Army All-American invited to the 2018 U.S. Army All-American Bowl ... owned the longest field goal in the Big Ten in 2020 (53 yards; vs. Ole Miss) and 2021 (55 yards; at Maryland) ... twice tied the program single game record for field goals in a game (4; Western Kentucky; 2021 & 2022).

#### 2022 SEASON

Awards: Lou Groza Award Star of the Week (9/6) following win over Illinois ... Big Ten Special Teams Player of the Week and Lou Groza Award Star of the Week (9/19) after four field goal effort against Western Kentucky.

Season: Started all six games at place kicker ... hit walk-off 51-yard field goal versus Western Kentucky for IU's first game-winning field goal since Griffin Oakes in 2016 (Michigan State) ... only FBS kicker in the last 25 years with 4-plus field goals in multiple games against the same non-conference opponent (Western Kentucky; 4-for-4 in 2021 & 2022) ... one of 14 kickers nationally with a 4-plus field goal game ... one of 20 kickers nationally and 10 in the Power 5 with a 51-plus yard field goal make.

**Illinois (9/2):** Converted all five kicks (3 FG, 2 PAT) ... produced fourth career game with three-or-more field goals ... connected from 39, 43 and 43 yards in the contest ... finished with 11 points for his third career double-digit point game. **Idaho (9/10):** Made all three PAT attempts ... recorded one kickoff. **Western Kenucky (9/17):** Produced second career game with four field goals with makes from 34, 32, 32 and 51 yards ... hit game-winning field goal in overtime ... finished the game with 13 points. **at Cincinnati (9/24):** Converted a 27-yard field goal in the first quarter ... perfect 3-for-3 on extra points ... had two kickoffs, both resulting in touchbacks. **at Nebraska (10/1):** Converted on all three extra points. **Michigan (10/8):** Converted on a 41-yard field goal in the second quarter ... had one kickoff for 64 yards.

#### **CAMPBELL'S CAREER STATS**

	GP	FG	PCT	PAT	PTS	0-29	30-39	40-49	50+	LG
2019	2	2-2	1.000	1-1	7	-	-	2-2	-	48-EIU
2020	8	10-11	.909	25-25	55	2-2	3-3	2-3	3-3	53-OM
2021	12	13-18	.722	20-20	59	4-4	2-4	6-8	1-2	55-UMD
2022	6	9-11	.818	13-13	40	1-2	4-5	3-3	1-1	51-WKU
Totals	28	34-42	.810	59-59	161	7-8	9-12	13-16	5-6	55-UMD

NOTES: Owns one career tackle ... has two career kickoffs for 121 yards.

### CAMPBELL'S CAREER GAME-BY-GAME

2022									
Opponent	FG	PCT	PAT	PTS	0-29	30-39	40-49	50+	LG
Illinois	3-3	1.000	2-2	11	-	1-1	2-2	-	43
Idaho	0-1	.000	3-3	3	-	0-1	-	-	-
Western Ky.	4-4	1.000	1-1	13	-	3-3	-	1-1	51
at Cincinnati	1-1	1.000	3-3	6	1-1	-	-	-	27
at Nebraska	-	-	3-3	3	-	-	-	-	-
Michigan	1-2	.500	1-1	4	0-1	-	1-1	-	41
Totals	9-11	0.818	13-13	40	1-2	4-5	3-3	1-1	51

Opponent at lowa Idaho Cincinnati at Western Ky. at Penn State Michigan State Ohio State at Maryland at Michigan	FG 2-2 1-1 4-4 0-1 3-4 -	PCT 1.000 1.000 1.000 - .750	<b>PAT</b> - 6-6 3-3 3-3 -	<b>PTS</b> 6 6 15	0-29 - - 1-1	<b>30-39</b> 1-1 - - 1-1	<b>40-49</b> 1-1 - 1-1 2-2	<u>50+</u> - - -	LG 41 - 49
Idaho Cincinnati at Western Ky. at Penn State Michigan State Ohio State at Maryland at Michigan	- 1-1 4-4 0-1 3-4	1.000 1.000 -	6-6 3-3 3-3	6 6	-	-	- 1-1	-	- 49
Cincinnati at Western Ky. at Penn State Michigan State Ohio State at Maryland at Michigan	1-1 4-4 0-1 3-4	1.000 1.000 -	3-3 3-3	6	-	-	1-1	-	
at Western Ky. at Penn State Michigan State Ohio State at Maryland at Michigan	4-4 0-1 3-4	1.000	3-3					-	
at Penn State Michigan State Ohio State at Maryland at Michigan	0-1 3-4	-		15	1-1	1_1			
Michigan State Ohio State at Maryland at Michigan	3-4		-					-	48
Ohio State at Maryland at Michigan		750		-	-	0-1	-	-	-
at Maryland at Michigan	-	.750	-	9	2-2	-	1-1	0-1	44
at Michigan		-	1-1	1	-	-	-	-	-
0	2-3	.667	3-3	9	1-1	-	0-1	1-1	55
	-	-	1-1	1	-	-	-	-	-
Rutgers	1-2	.500	-	3	-	0-1	1-1	-	47
Minnesota	-	-	2-2	2	-	-	-	-	-
at Purdue	0-1	-	1-1	1	-	-	0-1	-	-
Totals	13-18	.722	20-20	59	4-4	2-4	6-8	1-2	55
2020									
Opponent	FG	PCT	PAT	PTS	0-29	30-39	40-49	50+	LG
Penn State	2-2	1.000	2-2	8	-	1-1	1-1	-	48
at Rutgers	3-3	1.000	4-4	13	1-1	1-1	1-1	-	42
vs. Michigan	1-1	1.000	5-5	8	-	-	-	1-1	52
at Michigan St.	1-2	.500	3-3	6	1-1	-	0-1	-	21
at Ohio State	-	-	5-5	5	-	-	-	-	-
vs. Maryland	1-1	1.000	2-2	5	-	1-1	-	-	33
at Wisconsin	-	-	2-2	2	-	-	-	-	-
vs. Ole Miss	2-2	1.000	2-2	8	-	-	-	2-2	53
Totals	10-11	.909	25-25	55	2-2	3-3	2-3	3-3	53
2019									
Opponent	FG	PCT	PAT	PTS	0-29	30-39	40-49	50+	LG
vs. Ball State				-DNP-					
Eastern Illinois	1-1	1.000	1-1	4	-	-	1-1	-	48
Ohio State				-DNP-					
Connecticut				-DNP-					
at Michigan St.				-DNP-					
Rutgers				-DNP-					
at Maryland			-	-DNP-					
at Nebraska			-	-DNP-					
Northwestern			-	-DNP-					
				-DNP-					
at Penn State									
at Penn State Michigan				-DNP-					
	1-1	1.000		-DNP- 3	-	-	1-1	-	41
Michigan	1-1 <b>2-2</b>	1.000			-	-	1-1 <b>2-2</b>	-	41 



#### **CAREER NOTES & RECORDS**

Logged 156 yards receiving in his Indiana debut, the most by a Hoosier in a debut in program history ... One of eight Hoosiers all-time (10 occurrences) to log multiple double-digit catch games in a career, just one shy of joining *Whop Philyor* (3; 2019) and *Damarlo Belcher* (3; 2010) atop that list.

#### 2022 SEASON

2021

Awards: Earned Earl Campbell Tyler Rose Player of the Week honorable mention after his 156-yard debut performance versus Illinois (9/2).

Season: Started five games ... one of 16 transfer student-athletes to make IU debut in 2022 ... one of 22 student-athletes to make collegiate debut in 2022 ... Teamed with **D.J. Matthews Jr.** to become the first IU duo since 2018 and 14th in program history to log 100 yards receiving in the same game (Illinois, 9/2) ... One of eight Hoosiers all-time (10 occurrences) to log multiple double-digit catch games in a career, just one shy of joining *Whop Philyor* (3; 2019) and *Damarlo Belcher* (3; 2010) atop that list.

Illinois (9/2): Caught game-high 11 of 18 targets for a game-high 156 yards ... six of 11 catches went for a first down ... three grabs came on the go-ahead drive in the fourth quarter ... 156 yards receiving are the most by a Hoosier in a debut in program history. Idaho (9/10): Made four catches for 43 yards. Western Kentucky (9/17): Made eight catches for 93 yards and his first career touchdown ... hauled in a fourth-quarter touchdown on 4-yard pass from Connor Bazelak that set up the game-tying two-point conversion. at Cincinnati (9/24): Made 10 catches for 126 yards ... eight of 10 catches went for 10-plus yards and each accounted for a first down ... had multiple catches in each quarter. Michigan (10/8): Caught two balls for 39 yards.

#### **CAMPER'S CAREER STATS**

	GP/GS	Rec	Yds	YPR	YPG	TD	Long	High
2022	5/5	35	457	13.1	91.4	1	40-ILL	156-ILL
Totals	5/5	35	457	13.1	91.4	1	40-ILL	156-ILL



#### CAMPER'S CAREER GAME-BY-GAME

2022	Receiving
Opponent	No. Yds TD Lg
Illinois	11 156 - 40
Idaho	4 43 - 18
Western Ky.	8 93 1 26
at Cincinnati	10 126 - 20
at Nebraska	-DNP (Illness)-
Michigan	2 39 - 33
Totals	35 457 1 40



#### 2022 SEASON

Season: Started four games ... missed two games due to injury (Western Kentucky, at Cincinnati).

**Illinois (9/2):** Protected Connor Bazelak to the tune of 330 yards passing. **Idaho** (9/10): Helped the offense pile up 436 yards of total offense, including 239 yards rushing ... part of an offensive line that did not allow a sack ... PFF charted one total pressure allowed, which tied for the fewest among Power 5 programs in Week 2 ... Paved the way for three different rushers to score touchdowns (Josh Henderson, Donaven McCulley, Shaun Shivers) ... protected Connor Bazelak in his eighth career multi-touchdown pass game. **at Nebraska (10/1)**: Returned to the lineup and started at left guard.



#### 2022 SEASON

Season: Started all six games ... Logged 6.0 tackles for loss over the first three games of the season to surpass his career total (5.5 TFL) entering the year.

Illinois (9/2): Made seven tackles ... chipped in 1.5 tackles for loss ... first tackle was a solo tackle for loss in the first quarter ... Combined with JH Tevis on a tackle for loss on fourth-and-goal in the fourth quarter. Idaho (9/10): Tallied six tackles and 1.5 tackles for loss ... posted a solo tackle behind the line in the second quarter ... followed the TFL with a combined sack with Dasan McCullugh ... All six tackles came within three yards of the line of scrimmage. Western Kentucky (9/17): Made eight tackles one quarterback hurry. at Cincinnati (9/24): Made 10 tackles for first career double-

digit tackle game. at Nebraska (10/1): Logged seven tackles ... made 1.0 tackle for loss. Michigan (10/8): Recorded seven tackles.

#### A. CASEY'S CAREER STATS

	GP/GS	Solo	Ast	Ttl	TFL	Sacks	FF	FR-Yds	Int-Yds	QBH	PBU
2019	13/-	4	1	5	1.5-9	1.0-8	-	-	-	-	-
2020	8/-	10	5	15	3.0-7	1.0-2	-	-	-	1	-
2021	12/1	13	12	25	1.0-1	-	-	-	-	1	-
2022	6/6	30	15	45	7.0-15	0.5-3	-	-	-	1	1
Totals	39/7	57	33	90	12.5-32	2.5-13	-	-	-	3	1

#### A. CASEY'S CAREER GAME-BY-GAME

2022										
Opponent	Solo	Ast	Total	TFL	Sacks	FF	FR-Yds	Int-Yds	QBH	PBU
Illinois	5	2	7	1.5-3	-	-	-	-	-	-
Idaho	2	4	6	1.5-4	0.5-3	-	-	-	-	-
Western Ky.	6	2	8	3.0-7	-	-	-	-	1	-
at Cincinnati	6	4	10	-	-	-	-	-	-	-
at Nebraska	6	1	7	1.0-1	-	-	-	-	-	-
Michigan	5	2	7	-	-	-	-	-	-	1
Totals	30	15	45	7.0-15	0.5-3	-	-	-	1	1

opponent	0010	7101	10101		Outrito		111 100		Q DIT	1.00
at lowa	-	1	1	-	-	-	-	-	1	-
Idaho	3	-	3	-	-	-	-	-	-	-
Cincinnati	-	1	1	-	-	-	-	-	-	-
at Western Ky.	-	-	-	-	-	-	-	-	-	-
at Penn State	1	2	3	-	-	-	-	-	-	-
Michigan State	1	1	2	-	-	-	-	-	-	-
Ohio State	2	-	2	-	-	-	-	-	-	-
at Maryland	1	1	2	-	-	-	-	-	-	-
at Michigan	2	1	3	-	-	-	-	-	-	-
Rutgers	3	5	8	1.0-1	-	-	-	-	-	-
Minnesota	_	_	-	-	-	-	-	-	-	-
ar Purdue	-	-	-	-	-	-	-	-	-	-
Totals	13	12	25	1.0-1	-	-	-	-	1	-
2020										
	Solo	Ast	Total	TFL	Sacks	FF	FR-Yds	Int-Yds	ОВН	PBU
Penn State	1	-	1	-	-	-	-	-	-	
at Rutgers	_	1	1	-	-	-	-	-	-	-
Michigan	1	-	1	-	-	-	-	-	1	-
at Michigan St.	1	1	2	-	-	-	-	-	-	-
at Ohio State	2	1	3	1.0-2	1.0-2	_	-	_	-	_
Maryland	2	-	2	-	-	_	-	_	-	_
at Wisconsin	1	1	2	1.0-2	-	-	-	-	-	-
vs. Ole Miss	2	1	3	1.0-3	_	_	-	_	-	_
Totals	10	5	15	3.0-7	1.0-2		-	-	1	-
		Ũ		0.07	1.0 2				•	
2019	o . I .	A . 4	<b>T</b> . 4 . 1	TEI	0			Lat Vala	0.011	DDU
Opponent State	1	Ast		TFL	Sacks	FF	FR-YOS	Int-Yds	UBH	PBU
Eastern Illinois		-	1 1	- 0.5-1	-	-	-	-	-	-
	-	I	I	0.5-1	-	-	-	-	-	-
Ohio State	-	-	-	-	-	-	-	-	-	-
Connecticut	-	-	-	-	-	-	-	-	-	-
at Michigan St.		-	1	-	-	-	-	-	-	-
Rutgers	1	-	1	1.0-8	1.0-8	-	-	-	-	-
at Maryland	-	-	-	-	-	-	-	-	-	-
at Nebraska	-	-	-	-	-	-	-	-	-	-
Northwestern	-	-	-	-	-	-	-	-	-	-
at Penn State	-	-	-	-	-	-	-	-	-	-
Michigan	-	-	-	-	-	-	-	-	-	-
at Purdue	1	-	1	-	-	-	-	-	-	-
vs. Tennessee		-	-	-	-	-	-	-	-	-
Totals	4	1	5	1.5-9	1.0-8	-	-	-	-	-

Solo Ast Total TFL Sacks FF FR-Yds Int-Yds QBH



#### **CAREER NOTES & RECORDS**

Transfer from University of Kentucky ... enrolled in spring classes and participated in spring practice ... appeared in 31 career games.

#### 2022 SEASON

2021 Opponent

Season: Appeared in four games ... one of 16 transfer student-athletes to make IU debut in 2022.

Illinois (9/2): Totaled four tackles and 0.5 tackle for loss ... combined with JH Tevis on a second-quarter tackle for loss. Idaho (9/10): Made four tackles in victory. Western Kentucky (9/17): Posted two stops.

#### J. CASEY'S CAREER STATS (\* - at Kentucky)

	GP/GS	Solo	Ast	Ttl	TFL	Sacks	FF	FR-Yds	Int-Yds	QBH	PBU
2019*	3/-	-	1	1	-		-	-	-	-	-
2020*	13/-	14	6	20	2.0-5	-	-	-	-	-	-
2021*	11/-	4	5	9	-	-	-	-	-	-	-
2022	4/-	2	4	10	0.5-0	-	-	-	-	-	-
IU	4/-	6	4	10	0.5-0	-	-	-	-	-	-
Totals	31/-	23	17	40	2.5-5	-	-	-	-	-	-

#### J. CASEY'S CAREER GAME-BY-GAME (\* - at Kentucky)

2022

2022										
Opponent	Solo	Ast	Total	TFL	Sacks	FF	FR-Yds	Int-Yds	QBH	PBU
Illinois	2	2	4	0.5-0	-	-	-	-	-	-
Idaho	2	2	4	-	-	-	-	-	-	-
Western Ky.	2	-	2	-	-	-	-	-	-	-
at Cincinnati	-	-	-	-	-	-	-	-	-	-
at Nebraska					-DNP-					
Michigan					-DNP-					
Totals	6	4	10	0.5-0	-	-	-	-	-	-

PBU



Opponent         Solo         Ast         Total         TFL         Sacks         FF         FR-Yds         Int-Yds         OBH           UL-Monroe         1         1         -         1         - </th <th></th> <th>//</th> <th></th> <th></th> <th></th> <th></th> <th></th> <th></th> <th></th> <th></th> <th></th>		//									
UL-Monroe       -       1       1       -	2021*										
Missouri       1       -       1       -<		Solo			IFL	Sacks	FF	FR-Yds	Int-Yds	OBH	PBU
Chattanooga       2       2       - <td< td=""><td></td><td>-</td><td>•</td><td></td><td>-</td><td>-</td><td>-</td><td>-</td><td>-</td><td>-</td><td>-</td></td<>		-	•		-	-	-	-	-	-	-
at South Carolina       -				-	-	-	-	-	-	-	-
Florida       - </td <td></td> <td></td> <td></td> <td>_</td> <td>-</td> <td>-</td> <td>-</td> <td>-</td> <td>-</td> <td>-</td> <td>-</td>				_	-	-	-	-	-	-	-
LSU       -		na -	-	-	-	-	-	-	-	-	-
at Georgia       -		-	-	-	-	-	-	-	-	-	-
at Mississippi St. 2       2       -		-	-	-	-	-	-	-	-	-	-
Tennessee       -DNP-         at Vanderbilt       -		-	-	-	-	-	-	-	-	-	-
at Vanderbilt       -       <		it. 2	2	-	-	-	-	-	-	-	
New Mexico St. 1         -         1         -         1         -	Tennessee					-DNP-					
at Louisville       -DNP-         lowa       1       -       1       - <td>at Vanderbilt</td> <td>-</td>	at Vanderbilt	-	-	-	-	-	-	-	-	-	-
Iowa         1         -         1         -	New Mexico St	t. 1	-	1	-	-	-	-	-	-	-
Totals         4         5         9         - <td>at Louisville</td> <td></td> <td></td> <td></td> <td></td> <td>-DNP-</td> <td></td> <td></td> <td></td> <td></td> <td></td>	at Louisville					-DNP-					
2020*       Opponent       Solo       Ast       Total       TFL       Sacks       FF       FR-Yds       Int-Yds       QBH         at Auburn       -	lowa	1	-	1	-	-	-	-	-	-	-
Opponent         Solo         Ast         Total         TFL         Sacks         FF         FR-Yds         Int-Yds         OBH           at Auburn         - </td <td>Totals</td> <td>4</td> <td>5</td> <td>9</td> <td>-</td> <td>-</td> <td>-</td> <td>-</td> <td>-</td> <td>-</td> <td>-</td>	Totals	4	5	9	-	-	-	-	-	-	-
Opponent         Solo         Ast         Total         TFL         Sacks         FF         FR-Yds         Int-Yds         OBH           at Auburn         - </td <td>2020*</td> <td></td>	2020*										
at Auburn       -		Solo	Ast	Total	TFL	Sacks	FF	FR-Yds	Int-Yds	QBH	PBU
Mississippi St. 3       3       6       -			-			-		-	-	-	-
at Tennessee       1       -       1       - <t< td=""><td>Ole Miss</td><td>2</td><td>-</td><td>2</td><td>-</td><td>-</td><td>-</td><td>-</td><td>-</td><td>-</td><td>-</td></t<>	Ole Miss	2	-	2	-	-	-	-	-	-	-
at Tennessee       1       -       1       - <t< td=""><td>Mississippi St.</td><td>. 3</td><td>3</td><td>6</td><td>-</td><td>-</td><td>-</td><td>-</td><td>-</td><td>-</td><td>-</td></t<>	Mississippi St.	. 3	3	6	-	-	-	-	-	-	-
at Missouri 1 - 1 1.0 Georgia 1 1.0 Vanderbilt 1 - 1 at Alabama 2 3 5 1.0 at Florida 2 - 2 South Carolina 2 - 2 NC State Totals 14 6 20 2.0 2019* Opponent Solo Ast Total TFL Sacks FF FR-Yds Int-Yds OBH Toledo Totedo Toledo Toledo Toledo Toledo Toledo Toledo at Mississippi St at South Carolina Arkansas Arkansas at Georgia at Georgia at Georgia at Vanderbilt DNP- - - - - - - - - - - - - -			-	1	-	-	-	-	-	-	-
Georgia       - </td <td>at Missouri</td> <td>1</td> <td>-</td> <td>1</td> <td>1.0</td> <td>-</td> <td>-</td> <td>-</td> <td>-</td> <td>-</td> <td>-</td>	at Missouri	1	-	1	1.0	-	-	-	-	-	-
Vanderbilt       1       -       1       -		-	-	-		-	-	-	-	-	-
at Alabama       2       3       5       1.0       - <t< td=""><td>0</td><td>1</td><td>-</td><td>1</td><td>-</td><td>-</td><td>-</td><td>-</td><td>-</td><td>-</td><td>-</td></t<>	0	1	-	1	-	-	-	-	-	-	-
at Florida       2       -       2       -			3	-	10	_	_	_	_	-	_
South Carolina         2         -         2         -		2	-			_	_	_	_	-	-
NC State         -<		_	_		-	_	_	_	_	-	-
Totals     14     6     20     2.0     -     -     -     -       2019*     Opponent     Solo     Ast     Total     TFL     Sacks     FF     FR-Yds     Int-Yds     QBH       Toledo     -     -     -     -     -     -     -     -       Toledo     -     -     DNP-       Eastern Michigan     -     DNP-       Ilorida     -     DNP-       at Mississippi St.     -     DNP-       at South Carolina     -     DNP-       Arkansas     -     DNP-       Missouri     -     -     -       Tennessee     -     -     -       at Vanderbilt     -     -     -			-			-	-				-
Solo     Ast     Total     TFL     Sacks     FF     FR-Yds     Int-Yds     QBH       Toledo     -DNP-     -DNP-<			6			-	-	-	-	-	-
Opponent         Solo         Ast Total         TFL         Sacks         FF         FR-Yds         Int-Yds         OBH           Toledo         -DNP-         -DNP-			•								
Toledo -DNP- Eastern Michigan -DNP- Florida -DNP- at Mississippi StDNP- at South Carolina -DNP- Arkansas -DNP- at Georgia -DNP- Missouri Tennessee -DNP- at Vanderbilt -DNP-		Solo	Act	Total	TEI	Saaka	CC	ED_Vdc	Int-Vdc		PBU
Eastern Michigan -DNP- Florida -DNP- at Mississippi StDNP- at South Carolina -DNP- Arkansas -DNP- at Georgia -DNP- Tennessee -DNP- at Vanderbilt -DNP-		5010	ASI	Total				111-105	IIIt-Tu5	QDIT	100
Florida -DNP- at Mississippi StDNP- at South Carolina -DNP- Arkansas -DNP- Arkansas -DNP- Missouri Tennessee -DNP- at Vanderbilt -DNP-		2									
at Mississippi StDNP- at South Carolina -DNP- Arkansas -DNP- at Georgia -DNP- Missouri Tennessee -DNP- at Vanderbilt -DNP-											
at South Carolina -DNP- Arkansas -DNP- at Georgia -DNP- Missouri Tennessee -DNP- at Vanderbilt -DNP-											
Arkansas -DNP- at Georgia -DNP- Missouri Tennessee -DNP- at Vanderbilt -DNP-											
at Georgia -DNP- Missouri Tennessee -DNP- at Vanderbilt -DNP-		a									
Missouri											
Tennessee -DNP- at Vanderbilt -DNP-	0										
at Vanderbilt -DNP-		-	-	-	-		-	-	-	-	-
Inconcerne Martin 1 1											
	Tennessee Mart	tin -	1	1	-	-	-	-	-	-	-
Louisville		-	-	-	-		-	-	-	-	-
Virginia Tech -DNP-						-DNP-					
Totals - 1 1	Totals	-	1	1	-	-	-	-	-	-	-



### ANDISON COBY WR || 6-2 || 175 || JR. FORT LAUDERDALE, FLA.

#### 2022 SEASON

Season: Appeared in all six games with five starts ... made first career start against ldaho (9/10) ... one of 16 transfer student-athletes to make IU debut in 2022.

Illinois (9/2): Saw time on offense. Idaho (9/10): Started at wide receiver ... targeted three times in the game. Western Kentucky (9/17): Made first career IU catch ... caught first career touchdown on 5-yard pass in the second quarter. **at** Cincinnati (9/24): Made three catches for 38 yards ... first career game with multiple receptions ... all three catches went for 11-plus yards and a first down. **at Nebraska** (10/1): Had five receptions for 54 yards ... first career game with five-or-more catches. Michigan (10/8): Made two catches for 18 yards.

#### COBY'S CAREER STATS - RECEIVING (\* - at Tennessee)

	GP/GS	Rec	Yds	YPR	YPG	TD	Long	High
2021*	5/-	1	5	5.0	1.0	-	5-TTU	5-TTU
2022	6/5	11	115	10.5	19.2	1	21-NEB	54-NEB
IU	6/5	11	115	10.5	19.2	1	21-NEB	54-NEB
Totals	11/5	12	120	10.0	10.9	1	21-NEB	54-NEB

#### COBY'S CAREER GAME-BY-GAME (\* - at Tennessee)

2022	F				
Opponent	No.	Yds	TD	Lg	
Illinois	-	-	-	-	
Idaho	-	-	-	-	
Western Ky.	1	5	1	5	
at Cincinnati	3	38	-	15	
at Nebraska	5	54	-	21	
Michigan	2	18	-	15	
Totals	11	115	1	21	

2021*	Receiving	
Opponent	No. Yds TD Lg	
Bowling Green		
Pittsburgh	-DNP-	
Tennessee Tech	15-5	
at Florida	-DNP-	
at Missouri	-DNP-	
South Carolina		
Ole Miss	-DNP-	
at Alabama	-DNP-	
at Kentucky	-DNP-	
Georgia	-DNP-	
South Alabama		
Vanderiblt		
Purdue	-DNP-	
Totals	15-5	



#### 2022 SEASON

Season: Appeared in four games ... made collegiate debut versus Illinois (9/2) ... one of 22 student-athletes to make collegiate debut in 2022 ... one of eight true freshmen to debut in 2022.

Illinois (9/2): Saw time on special teams as kick off return man ... returned one kick off for 21 yards. Idaho (9/10): Played first career snaps on offense in the fourth quarter ... primary return specialist on kickoffs. Western Kentucky (9/17): Returned two kickoffs for 27 yards. at Cincinnati (9/24): Returned one kickoff for 15 yards.

#### **COOPER'S CAREER STATS - KICK RETURN**

	GP/GS	Ret	Yds	YPR	YPG	TD	Long	High
2022	4/-	4	63	15.7	15.7	-	21-ILL	21-ILL
Totals	4/-	4	63	15.7	15.7	-	21-ILL	21-ILL

#### **COOPER'S CAREER GAME-BY-GAME**

2022 Opponent	Kick Returns No. Yds TD Lg
Illinois	1 21 - 21
Idaho	
Western Ky.	2 27 - 20
at Cincinnati	1 15 - 15
at Nebraska	-DNP-
Michigan	-DNP-
Totals	4 63 - 21



#### 2022 SEASON

Season: Appeared in all six games ... one of 16 transfer student-athletes to make IU debut in 2022.

Illinois (9/2): Recorded one tackle. Idaho (9/10): Made one stop. at Cincinnati (9/24): Recorded one tackle.

#### COX'S CAREER STATS (\* - at Ole Miss)

	GP/GS	Solo	Ast	Ttl	TFL	Sacks	FF	FR-Yds	Int-Yds	QBH	PBU
2019*	3/-	-	2	2	-	-	-	-	-	-	-
2020*	10/-	-	3	3	-	-	1	-	-	2	-
2021*						-DNP-					
2022	6/-	2	1	3	-	-	-	-	-	-	-
IU	6/-	2	1	3	-	-	-	-	-	-	-
Totals	19/-	2	6	8	-	-	1	-	-	2	-

### COX'S CAREER GAME-BY-GAME (\* - at Ole Miss)

2022										
Opponent	Solo	Ast	Total	TFL	Sacks	FF	FR-Yds	Int-Yds	QBH	PBU
Illinois	-	1	1	-	-	-	-	-	-	-
Idaho	1	-	1	-	-	-	-	-	-	-
Western Ky.	-	-	-	-	-	-	-	-	-	-
at Cincinnati	1	-	1	-	-	-	-	-	-	-
at Nebraska	-	-	-	-	-	-	-	-	-	-
Michigan	-	-	-	-	-	-	-	-	-	-
Totals	2	1	3	-	-	-	-	-	-	-





	.,,									
2021*										
Opponent	Solo	Ast	Total	TFL	Sacks	FF	FR-Yds	Int-Yds	QBH	PBU
Louisville					-DNP-					
Austin Peay					-DNP-					
Tulane					-DNP-					
at Alabama					-DNP-					
Arkansas					-DNP-					
at Tennessee					-DNP-					
LSU					-DNP-					
at Auburn					-DNP-					
Liberty					-DNP-					
, Texas A&M					-DNP-					
Vanderbilt					-DNP-					
at Mississippi	i State				-DNP-					
Baylor					-DNP-					
Totals	-	-	-	-	-	-	-	-	-	-
2020*										
Opponent	Solo	Ast	Total	TFL	Sacks	FF	FR-Yds	Int-Yds	QBH	PBU
Florida	-	-	-	-	-	-	-	-	-	-
at Kentucky	-	1	1	-	-	-	-	-	-	-
at Alabama	-	-	-	-	-	-	-	-	-	-
at Arkansas	-	1	1	-	-	1	-	-	-	-
Auburn	-	-	-	-	-	-	-	-	-	-
at Vanderbilt	-	-	-	-	-	-	-	-	2	-
South Carolin		-	-	-	-	-	-	-	-	-
Mississippi Sta	ate -	-	-	-	-	-	-	-	-	-
at LSU	-	1	1	-	-	-	-	-	-	-
Indiana	-	-	-	-	-	-	-	-	-	-
Totals	-	3	3	-	-	1	-	-	2	-
2019*										
Opponent	Solo	Ast	Total	TFL		FF	FR-Yds	Int-Yds	QBH	PBU
at Memphis					-DNP-					
Arkansas	-	1	1	-	-	-	-	-	-	-
Southeastern L	.a.				-DNP-					
California					-DNP-					
California at Alabama					-DNP-					
California at Alabama Vanderbilt					-DNP- -DNP-					
California at Alabama Vanderbilt at Missouri					-DNP- -DNP- -DNP-					
California at Alabama Vanderbilt at Missouri Texas A&M					-DNP- -DNP- -DNP- -DNP-					
California at Alabama Vanderbilt at Missouri					-DNP- -DNP- -DNP-					
California at Alabama Vanderbilt at Missouri Texas A&M	t	1	1		-DNP- -DNP- -DNP- -DNP-	_	-	-	_	-
California at Alabama Vanderbilt at Missouri Texas A&M at Auburn	t -	1	1	-	-DNP- -DNP- -DNP- -DNP- -DNP-	-		-	-	-
California at Alabama Vanderbilt at Missouri Texas A&M at Auburn New Mexico S	-	1 -		-	-DNP- -DNP- -DNP- -DNP- -DNP- -DNP-	-	-	-	-	-



### M DAUGSTRUP TE || 6-5 || 238 || SO.-R **CLEVELAND, OHIO**

#### **2022 SEASON**

Season: Appeared in one game ... made collegiate debut against Idaho (9/10) ... one of 22 student-athletes to make collegiate debut in 2022.

Idaho (9/10): Appeared on special teams and offense in the fourth quarter.

#### **DAUGSTRUP'S CAREER STATS - RECEIVING**

	GP/GS	Rec	Yds	YPR	YPG	TD	Long	High
2021					-DNP-			
2022	1/-	-	-	-	-	-	-	-
Totals	1/-	-	-	-	-	-	-	-





#### **2022 SEASON**

Season: Appeared in four games ... made collegiate debut against Western Kentucky (9/17) ... one of 22 student-athletes to make collegiate debut in 2022.

Western Kentucky (9/17): Appeared on special teams. at Cincinnati (9/24): Returned two punts for five yards. at Nebraska (10/1): Returned one punt. Michigan (10/8): Had one punt return for eight yards.

#### **DELP'S CAREER STATS - PUNT RETURNS**

	GP/GS	Ret	Yds	YPR	YPG	TD	Long	High	
2022	4/-	4	13	3.3	3.3	-	8-MICH	8-MICH	
Totals	4/-	4	13	3.3	3.3	-	8-MICH	8-MICH	_

#### **DELP'S CAREER GAME-BY-GAME**

2022 Opponent	Punt Returns No. Yds TD Lg
Illinois	-DNP-
Idaho	-DNP-
Western Ky.	
at Cincinnati	2 5 - 5
at Nebraska	1
Michigan	18-8
Totals	4 13 - 8



#### **2022 SEASON**

Season: Appeared in all six games ... made collegiate debut versus Illinois (9/2) ... one of 22 student-athletes to make collegiate debut in 2022 ... one of eight true freshmen to debut in 2022.

Illinois (9/2): Appeared on special teams in collegiate debut. at Nebraska (10/1): Logged one pass breakup.

#### **DUNNAM'S CAREER STATS**

	GP/GS	Solo	Ast	Ttl	TFL	Sacks	FF	FR-Yds	Int-Yds	QBH	PBU
2022	6/-	-	-	-	-	-	-	-	-	-	1
Totals	6/-	-	-	-	-	-	-	-	-	-	1

#### **DUNNAM'S CAREER GAME-BY-GAME**

2022

Opponent	Solo	Ast	Total	TFL	Sacks	FF	FR-Yds	Int-Yds	QBH	PBU
Illinois	-	-	-	-	-	-	-	-	-	-
Idaho	-	-	-	-	-	-	-	-	-	-
Western Ky.	-	-	-	-	-	-	-	-	-	-
at Cincinnati	-	-	-	-	-	-	-	-	-	-
at Nebraska	-	-	-	-	-	-	-	-	-	1
Michigan	-	-	-	-	-	-	-	-	-	-
Totals	-	-	-	-	-	-	-	-	-	1





#### **CAREER NOTES & RECORDS**

Started 36 of 38 career games since stepping on campus after one year at Garden City (Kan.) Community College ... Logged at least one tackle in 34 of 38 career games.

#### 2022 SEASON

Season: Started all six games.

Illinois (9/2): Made one tackle. Idaho (9/10): Tallied three tackles. at Cincinnati (9/24): Made five tackles ... combined with Myles Jackson on a fourth-quarter sack. at Nebraska (10/1): Posted one stop. Michigan (10/8): Recorded one tackle.

#### **ELLIOTT'S CAREER STATS**

	GP/GS	Solo	Ast	Ttl	TFL	Sacks	FF	FR-Yds	Int-Yds	QBH	PBU
2019	13/12	27	8	35	5.0-29	3.0-17	1	-	-	1	-
2020	7/6	9	5	14	-	-	-	-	-	1	1
2021	12/12	11	18	29	1.5-3	-	-	-	-	-	2
2022	6/6	4	7	11	0.5-4	0.5-4	-	-	-	-	-
Totals	38/36	51	38	89	7.0-36	3.5-21	1	-	-	2	3

#### **ELLIOTT'S CAREER GAME-BY-GAME**

LLIOTIS	CAI				GAIN	-				
2022										
Opponent		Ast	Total	TFL	Sacks	FF	FR-Yds	Int-Yds	QBH	PBU
Illinois	1	-	1	-	-	-	-	-	-	-
Idaho	-	3	3	-	-	-	-	-	-	-
Western Ky.	-	-	-	-	-	-	-	-	-	-
at Cincinnati	1	4	5	0.5-4	0.5-4	-	-	-	-	-
at Nebraska	1	-	1	-	-	-	-	-	-	-
Michigan	1	-	1	-	-	-	-	-	-	-
Totals	4	7	11	0.5-4	0.5-4	-	-	-	-	-
2021										
Opponent	Solo	Ast	Total	TFL	Sacks	FF	FR-Yds	Int-Yds	QBH	PBU
at lowa	-	2	2	-	-	-	-	-	-	-
Idaho	-	-	-	-	-	-	-	-	-	1
Cincinnati	-	1	1	-	-	-	-	-	-	-
at Western Ky	. 1	2	3	-	-	-	-	-	-	-
at Penn State	2	-	2	1.0-1	-	-	-	-	-	1
Michigan State	_	2	3	-	-	-	-	-	-	-
Ohio State	-	1	1			-		-	-	
at Maryland	1	2	3						-	
at Michigan	2	1	3	_	_	_	_	_	_	_
-	2	2	4							
Rutgers	2	2	4	-	-	-	-	-	-	-
Minnesota	1			-	-	-	-	-	-	-
at Purdue		3	4	0.5-2	-	-	-		-	-
Totals	11	18	29	1.5-3	-	-	-	-	-	2
2020										
Opponent	Solo	Ast	Total	TFL	Sacks	FF	FR-Yds	Int-Yds	QBH	PBU
Penn State	2	-	2	-	-	-	-	-	-	-
at Rutgers	-	1	1	-	-	-	-	-	-	1
Michigan	-	1	1	-	-	-	-	-	-	-
at Michigan St	. 1	1	2	-	-	-	-	-	-	-
at Ohio State	1	1	2	-	-	-	-	-	-	-
Maryland	3	-	3	-	-	-	-	-	-	-
at Wisconsin					-DNP-					
vs. Ole Miss	2	1	3	-	-	-	-	-	1	-
Totals	9	5	14	-	-	-	-	-	1	1
2019	-	-							-	-
	Cala	A	Tetal	TEI	Caska			lat Vala	OBU	וופס
Opponent	1	<u>Ast</u>	Total 2	TFL	Sacks	гг	FR-TUS	Int-Yds	иып	PBU
vs. Ball State			-	1 0 0	1 0 0	-	-	-	-	-
Eastern Illinois		-	4	1.0-2	1.0-2	-	-	-	-	-
Ohio State	4	-	4	1.0-7	1.0-7	-	-	-	-	-
Connecticut	-	-	-	-	-	-	-	-	-	-
at Michigan St		1	5	-	-	-	-	-	1	-
Rutgers	3	-	3	3.0-20	1.0-8	1	-	-	-	-
at Maryland	3	1	4	-	-	-	-	-	-	-
at Nebraska	3	1	4	-	-	-	-	-	-	-
Northwestern	1	-	1	-	-	-	-	-	-	-
at Penn State	2	2	4	-	-	-	-	-	-	-
Michigan	1	-	1	-	-	-	-	-	-	-
at Purdue	-	-	-	-	-	-	-	-	-	-
vs. Tennessee	9 1	2	3	-		-	-	-		-
Totals	27	8	35	5.0-29	3.0-17	1	-	-	1	



#### **CAREER NOTES & RECORDS**

Played his first downs of American football at Iowa (9/4) in the 2021 season opener.

#### 2022 SEASON

Awards: Ray Guy Award preseason watch list.

Season: Started all six games at punter.

Illinois (9/2): Punted six times for 238 yards ... averaged 39.7 yards per punt ... hit one 50-yard punt ... pinned two punts inside the 20-yard line. Idaho (9/10): Punted twice for 104 yards ... both punts traveled 52 yards. Western Kentucky (9/17): Punted four times for 176 yards ... had two punts land inside the 20-yard line including ... first punt was downed on the 2-yard line ... long punt traveled 50 yards. at Cincinnati (9/24): Punted seven times for 315 yards ... two punts pinned the Bearcats inside their own 20-yardline. at Nebraska (10/1): Punted 10 times for 443 yards ... placed the ball inside the Nebraska 20-yard line on four occasions ... long punt went 61 yards. Michigan (10/8): Punted six times for 289 yards ... averaged 48.2 yards per punt ... pinned the Wolverines inside their own 20-yard line on two occasions.

#### **EVANS' CAREER STATS - PUNTING**

	GP	No	Yds	YPP	Long	тв	FC	120	50+	Blkd
2021	12	69	2,886	41.8	62	4	17	12	12	-
2022	6	35	1,565	44.7	61	2	9	12	13	1
Totals	18	104	4,451	42.8	62	6	26	24	25	1

#### EVANS' CAREER GAME-BY-GAME

2022									
Opponent	No	Yds	Avg	Long	ТВ	FC	120	50+	Blkd
Illinois	6	238	39.6	51	1	3	2	1	-
Idaho	2	104	52.0	52	-	-	1	2	-
Western Ky.	4	176	44.0	50	-	-	2	1	-
at Cincinnati	7	315	45.0	53	1	2	2	3	-
at Nebraska	10	443	44.3	61	-	4	3	4	1
Michigan	6	289	48.2	52	-	-	2	2	-
Totals	35	1,565	44.7	61	2	9	12	13	-
2021									
Opponent	No	Yds	Avg	Long	ТВ	FC	120	50+	Blkd
at lowa	8	341	42.6	58	1	-	1	2	-
Idaho	4	150	37.5	51	-	1	1	1	-
Cincinnati	4	178	44.5	55	-	-	1	1	-
at Western Ky.	2	90	45.0	48	1	1	1	-	-
at Penn State	8	367	45.9	51	1	3	1	2	-
Michigan State	5	197	39.4	55	1	1	1	1	-
Ohio State	6	252	42.0	62	-	3	1	2	-
at Maryland	7	271	38.7	57	-	2	1	1	-
at Michigan	8	334	41.8	53	-	-	2	1	-
Rutgers	6	265	44.2	49	-	3	2	-	-
Minnesota	5	233	46.6	51	-	2	-	1	-
at Purdue	6	208	34.7	49	-	1	-	-	-
Totals	69	2,889	41.9	62	4	17	12	12	-



#### 2022 SEASON

 ${\bf Season:}$  Appeared in one game ... made collegiate debut against Idaho (9/10) ... one of 22 student-athletes to make collegiate debut in 2022.

Idaho (9/10): Appeared on offense in the fourth quarter.





#### 2022 SEASON

Season: Appeared in two games ... made collegiate debut against Idaho (9/10) ... one of 22 student-athletes to make collegiate debut in 2022.

Idaho (9/10): Appeared on special teams. Michigan (10/8): Played on special teams.



#### **CAREER NOTES & RECORDS**

Leads all Indiana returners with 51 appearances ... Appeared in every game over the past five seasons after redshirting his first season on campus ... played safety his first two seasons before moving to husky for the 2020-21 season ... moved back to safety for the 2022 season ... led the team in interceptions (3) as a redshirt freshman in 2018 ... ranked the No. 4 prospect in Indiana and the No. 31 safety nationally by ESPN out of Avon High School.

#### 2022 SEASON

Season: Started all six games.

Illinois (9/2): Made five tackles ... made a solo stop on first-and-goal as part of a goal line stand in the fourth quarter. Idaho (9/10): Recorded four tackles and 0.5 sacks ... combined with Dasan McCullough on a third down sack to force a punt on the opening drive of the second half. Western Kentucky (9/17): Made 10 tackles for first career double-digit tackle game ... recovered the blocked field goal attempt in overtime and returned it 54 yards. at Cincinnati (9/24): Made five tackles. at Nebraska (10/1): Logged eight tackles ... grabbed one-handed interception at the 1-yard line in the third quarter ... also forced a fumble that was recovered by Nebraska. Michigan (10/8): Made six stops.

#### FITZGERALD'S CAREER STATS

	GP/GS	Solo	Ast	Ttl	TFL	Sacks	FF	FR-Yds	Int-Yds	QBH	PBU
2018	12/4	24	7	31	2.0-8	-	2	1-0	3-10	-	-
2019	13/5	24	3	27	1.0-2	-	-	-	-	1	3
2020	8/8	13	4	17	1.0-2	-	-	-	-	-	2
2021	12/6	32	9	41	5.5-25	1.0-11	-	-	-	-	-
2022	6/6	26	12	38	0.5-1	0.5-1	1	-	1-0	-	-
Totals	51/29	119	35	154	10.0-38	1.5-12	3	1-0	4-10	1	5

**NOTES:** Owns six career kickoff returns for an average of 12.5 yards per return ... has one rush for 25 yards (at Maryland; 2021).

## FITZGERALD'S CAREER GAME-BY-GAME

Opponent	Solo	Ast	Total	TFL	Sacks	FF	FR-Yds	Int-Yds	QBH	PBU
Illinois	3	2	5	-	-	-	-	-	-	-
Idaho	2	2	4	0.5-1	0.5-1	-	-	-	-	-
Western Ky.	6	4	10	-	-	-	-	-	-	-
at Cincinnati	4	1	5	-	-	-	-	-	-	-
at Nebraska	7	1	8	-	-	1	-	1-0	-	-
Michigan	4	2	6	-	-	-	-	-	-	-
Totals	26	12	38	0.5-1	0.5-1	1	-	1-0	-	-
2021										
Opponent	Solo	Ast	Total	TFL	Sacks	FF	FR-Yds	Int-Yds	QBH	PBU
at lowa	-	-	-	-	-	-	-	-	-	-
ldaho	2	-	2	-	-	-	-	-	-	-
Cincinnati	2	-	2	-	-	-	-	-	-	-
at Western Ky	. 2	-	2	-	-	-	-	-	-	-
at Penn State	4	1	5	1.0-5	-	-	-	-	-	-
Michigan State	e 2	-	2	-	-	-	-	-	-	-
Ohio State	3	2	5	-	-	-	-	-	-	-
at Maryland	2	-	2	2.0-4	-	-	-	-	-	-
at Michigan	4	3	7	1.0-11	1.0-11	-	-	-	-	-
Rutgers	1	1	2	-	-	-	-	-	-	-
Minnesota	7	1	8	1.5-5	-	-	-	-	-	-
at Purdue	3	1	4	-	-	-	-	-	-	-
Totals	32	9	41	5.5-25	1.0-11	-	-	-	-	-

Opponent	Solo	۵st	Total	TFL	Sacks	FF	FR-Yds	Int-Yds	OBH	PBU
Penn State	3	-	3		-		-	-	-	
at Rutgers	1	1	2			-	-	-	-	1
Michigan	-	2	2			-	-	-	-	-
at Michigan St	. 2	-	2	_	_	_	_	_	_	1
at Ohio State	2	1	3							'
vs. Maryland	2	-	2	-	-	-	-	-	-	-
at Wisconsin	2	_	2	1.0-2	-	-	-	-	-	-
vs. Ole Miss	2	-	2	1.0-2	-	-	-	-	-	-
Totals	12	4	16	1.0-2	-	-	-	-	-	2
	12	4	10	1.0-2	-	-	-	-	-	2
2019										
	Solo		Total	TFL	Sacks	FF	FR-Yds	Int-Yds	QBH	PBU
vs. Ball State	-	1	1	-	-	-	-	-	-	-
Eastern Illinois		-	3	-	-	-	-	-	-	-
Ohio State	3	-	3	-	-	-	-	-	-	-
Connecticut	3	-	3	1.0-2	-	-	-	-	-	-
at Michigan St	. 4	-	4	-	-	-	-	-	1	2
Rutgers	-	-	-	-	-	-	-	-	-	1
at Maryland	2	-	2	-	-	-	-	-	-	-
at Nebraska	-	1	1	-	-	-	-	-	-	-
Northwestern	-	1	1	-	-	-	-	-	-	-
at Penn State	1	-	1	-	-	-	-	-	-	-
Michigan	2	-	2	-	-	-	-	-	-	-
at Purdue	1	-	1	-	-	-	-	-	-	-
vs. Tennessee	5	-	5	-	-	-	-	-	-	-
Totals	24	3	37	1.0-2	-	-	-	-	1	3
2018										
Opponent	Solo	Ast	Total	TFL	Sacks	FF	FR-Yds	Int-Yds	QBH	PBU
at FIU	2	1	3	-	-	-	-	-	-	-
Virginia	-	-	-	-	-	-	1-0	-	-	-
Ball State	3	-	3	-	-	-	-	-	-	-
Michigan State	2	-	2	1.0-6	-	1	-	-	-	-
at Rutgers	-	1	1	-	-	-	-	-	-	-
at Ohio State	2	-	2	-	-	-	-	1-9	-	-
lowa	2	-	2	-	-	-	-	-	-	-
Penn State	3	1	4	-	-	-	-	1-1	-	-
at Minnesota	2	-	2	-	-	1	-	1-0	-	-
Maryland	5	1	6	-	-	-	-	-	-	-
at Michigan	2	2	4	1.0-2	-	-	-	-	-	-
Purdue	1	1	2	-	-	-	-	-	-	-



#### 2022 SEASON

2020

Season: Started all six games as the kickoff specialist.

Illinois (9/2): Hit five kickoffs with three going for a touchback ... averaged 62.6 yards per kickoff. Idaho (9/10): Had four kickoffs including three that went for a touchback ... averaged 63.2 yards per kickoff. Western Kentucky (9/17): Kicked off six times for 383 yards and three touchbacks ... averaged 63.8 yards per kickoff. at Cincinnati (9/24): Hit three kickoffs for 191 yards ... two kicks went for touchbacks. at Nebraska (10/1): All four kickoffs went for touchbacks. Michigan (10/8): Kicked off twice for 118 yards.

#### FREEMAN'S CAREER STATS

		0 0/1								
	GP	FG	PCT	PAT	PTS	0-29	30-39	40-49	50+	LG
2020	1	-	-	-	-	-	-	-	-	-
2021	3	-	-	2-2	2	-	-	-	-	-
2022	6	-	-	-	-	-	-	-	-	-
Totals	10	-	-	2-2	2	-	-	-	-	-

#### FREEMAN'S CAREER GAME-BY-GAME

2022 Opponent	FG	РСТ	ΡΑΤ	PTS	0-29	30-39	40-49	50+	LG
Illinois	-	-	-	-	-	-	-	-	-
Idaho	-	-	-	-	-	-	-	-	-
Western Ky.	-	-	-	-	-	-	-	-	-
at Cincinnati	-	-	-	-	-	-	-	-	-
at Nebraska	-	-	-	-	-	-	-	-	-
Michigan	-	-	-	-	-	-	-	-	-
Totals	-	-		-	-	-	-	-	-



2021									
Opponent	FG	PCT	PAT	PTS	0-29	30-39	40-49	50+	LG
at lowa					-DNP-				
Idaho	-	-	2-2	2	-	-	-	-	-
Cincinnati					-DNP-				
at Western Ky.	-	-	-	-	-	-	-	-	-
at Penn State					-DNP-				
Michigan State					-DNP-				
Ohio State					-DNP-				
at Maryland	-	-	-	-	-	-	-	-	-
at Michigan					-DNP-				
Rutgers					-DNP-				
Minnesota					-DNP-				
at Purdue					-DNP-				
Totals	-	-	2-2	2	-	-	-	-	-
2020									
Opponent	FG	PCT	PAT	PTS	0-29	30-39	40-49	50+	LG
Penn State					-DNP-				
at Rutgers	-	-	-	-	-	-	-	-	-
vs. Michigan					-DNP-				
at Michigan St.					-DNP-				
at Ohio State					-DNP-				
vs. Maryland					-DNP-				
at Wisconsin					-DNP-				
vs. Ole Miss					-DNP-				
Totals	-	-	-	-	-	-	-	-	-



### JORDAN GRIER DB || 6-0 || 199 || SO. ELLENWOOD, GA.

#### 2022 SEASON

Season: Appeared in all six games.

Illinois (9/2): Made one tackle. at Cincinnati (9/24): Recorded one tackle. at Nebraska (10/1): Made one tackle. Michigan (10/8): Tallied two stops.

#### **GRIER'S CAREER STATS**

	GP/GS	Solo	Ast	Ttl	TFL	Sacks	FF	FR-Yds	Int-Yds	QBH	PBU
2021	6/-	1	-	1	-	-	-	-	-	-	-
2022	6/-	2	3	5	-	-	-	-	-	-	-
Totals	12/-	3	3	6	-	-	-	-	-	-	-

#### **GRIER'S CAREER GAME-BY-GAME**

2022										
Opponent	Solo	Ast	Total	TFL	Sacks	FF	FR-Yds	Int-Yds	QBH	PBU
Illinois	1	-	1	-	-	-	-	-	-	-
Idaho	-	-	-	-	-	-	-	-	-	-
Western Ky.	-	-	-	-	-	-	-	-	-	-
at Cincinnati	-	1	1	-	-	-	-	-	-	-
at Nebraska	-	1	1	-	-	-	-	-	-	-
Michigan	1	1	2	-	-	-	-	-	-	-
Totals	2	3	5	-	-	-	-	-	-	-
2021										
Opponent	Solo	Ast	Total	TFL	Sacks	FF	FR-Yds	Int-Yds	QBH	PBU
at lowa					-DNP-					
Idaho	-	-	-	-	-	-	-	-	-	-
Cincinnati					-DNP-					
at Western Ky	y.				-DNP-					
at Penn State					-DNP-					
Michigan Stat	te				-DNP-					
Ohio State					-DNP-					
at Maryland	-	-	-	-	-	-	-	-	-	-
at Michigan	-	-	-	-	-	-	-	-	-	-
Rutgers	1	-	1	-	-	-	-	-	-	-
Minnesota	-	-	-	-	-	-	-	-	-	-
at Purdue	-	-	-	-	-	-	-	-	-	-
Totals	1	-	1	-	-	-	-	-	-	-





#### 2022 SEASON

Season: Appeared in three games.

Idaho (9/10): Appeared on special teams to make season debut.

#### GRIESER'S CAREER STATS

	GP/GS	Solo	Ast	Ttl	TFL	Sacks	FF	FR-Yds	Int-Yds	QBH	PBU
2020						-DNP-					
2021	1/-	-	-	-	-	-	-	-	-	-	-
2022	3/-	-	-	-	-	-	-	-	-	-	-
Totals	4/-	-	-	-	-	-	-	-	-	-	-



#### **CAREER NOTES & RECORDS**

Appeared in 23 career games with 21 starts.

#### **2022 SEASON**

16

Season: Started all six games at left tackle ... Tied for most snaps played among offensive linemen in the BigTen and No. 8 in the FBS (491) with teammate Mike Katic.

**Illinois (9/2):** Protected Connor Bazelak to the tune of 330 yards passing. **Idaho** (9/10): Helped the offense pile up 436 yards of total offense, including 239 yards rushing ... part of an offensive line that did not allow a sack ... PFF charted one total pressure allowed, which tied for the fewest among Power 5 programs in Week 2 ... Paved the way for three different rushers to score touchdowns (Josh Henderson, Donaven McCulley, Shaun Shivers) ... protected Connor Bazelak in his eighth career multi-touchdown pass game. Western Kentucky (9/17): Played all 90 snaps at left tackle ... protected quarterback Connor Bazelak as he threw for 364 yards and two touchdowns ... helped the offense gain 484 yards of total offense.



#### **CAREER NOTES & RECORDS**

Earned mechanical engineering degree from West Texas A&M prior to transferring to Indiana ... started 32 games at left tackle and appeared in 34 overall at WTAMU from 2018-21.

#### 2022 SEASON

**Season:** Appeared in all six games with five starts ... one of 16 transfer studentathletes to make IU debut in 2022 ... made first start for Indiana against Idaho (9/10).

Illinois (9/2): Entered the game in the second quarter after an injury to Matthew Bedford and played the entire second half ... protected Connor Bazelak to the tune of 330 yards passing. Idaho (9/10): Made first start as a Hoosier at right tackle ... helped the offense pile up 436 yards of total offense, including 239 yards rushing ... part of an offensive line that did not allow a sack ... PFF charted one total pressure allowed, which tied for the fewest among Power 5 programs in Week 2 ... Paved the way for three different rushers to score touchdowns (Josh Henderson, Donaven McCulley, Shaun Shivers) ... protected Connor Bazelak in his eighth career multi-touchdown pass game. Western Kentucky (9/17): Played all 90 snaps ... protected quarterback Connor Bazelak as he threw for 364 yards and two touchdowns ... helped the offense gain 484 yards of total offense.





### HARRIS $\Lambda$ WR || 6-3 || 185 || SR.-R+ WHEATON, ILL.

#### **2022 SEASON**

Season: Appeared in six games ... appeared on special teams in each game.

Idaho (9/10): Made one tackle on special teams. Western Kentucky (9/17): Had one stop on special teams.

#### HARRIS' CAREER STATS - RECEIVING

	GP/GS	Rec	Yds	YPR	YPG	TD	Long	High
2019	3/-	-	-	-	-	-	-	-
2020	5/-	-	-	-	-	-	-	-
2021	11/-	-	-	-	-	-	-	-
2022	6/-	-	-	-	-	-	-	-
Totals	25/-	-	-	-	-	-	-	-

NOTES: Owns three career tackles, all coming on special teams (Cincinnati, 2021; Idaho, 2022; Western Kentucky, 2022).



#### **CAREER NOTES & RECORDS**

Transferred from Ole Miss prior to the 2021 season ... appeared in 29 career games with 18 starts ... 21 games and 17 starts came over two seasons with the Rebels ... Owns two career interceptions.

#### **2022 SEASON**

at Purdue

1 4 5

Totals

Season: Appeared in four games.

Illinois (9/2): Made one solo stop. at Cincinnati (9/24): Made two tackles. at Nebraska (10/1): Made three tackles ... first career game with multiple tackles. Michigan (10/8): Recorded a pair of tackles ... forced a fumble in the fourth quarter that was recovered by Michigan.

#### HAYNES' CAREER STATS (\* - at Ole Miss)

	GP/GS	Solo	Ast	Ttl	TFL	Sacks	FF	FR-Yds	Int-Yds	QBH	PBU
2019*	11/10	31	24	55	0.5-1	-	-	-	1-13	-	1
2020*	10/7	18	13	31	0.5-3	-	-	-	1-0	-	2
2021	4/-	1	4	5	-	-	-	-	-	-	-
2022	4/-	6	2	8	-	-	1	-	-	-	-
IU	8/-	7	6	13	-	-	1	-	-	-	-
Totals	29/17	56	43	99	1.0-4	-	1	-	2-13	-	3

### HAYNES' CAREER GAME-BY-GAME (\* - at Ole Miss)

2022										
Opponent	Solo	Ast	Total	TFL	Sacks	FF	FR-Yds	Int-Yds	QBH	PBU
Illinois	1	-	1	-	-	-	-	-	-	-
Idaho					-DNP-					
Western Ky.					-DNP-					
at Cincinnati	1	1	2	-	-	-	-	-	-	-
at Nebraska	3	-	3	-	-	-	-	-	-	-
Michigan	1	1	2	-	-	1	-	-	-	-
Totals	6	2	8	-	-	1	-	-	-	-
2021										
Opponent	Solo	Ast	Total	TFL	Sacks	FF	FR-Yds	Int-Yds	QBH	PBU
at lowa					-DNP-					
Idaho					-DNP-					
Cincinnati	-	1	1	-	-	-	-	-	-	-
at Western Ky		-	-	-	-	-	-	-	-	-
at Penn State	1	2	3	-	-	-	-	-	-	-
Michigan State	е -	1	1	-	-	-	-	-	-	-
Ohio State				-D	NP (Injur	γ)-				
at Maryland						· .				
				-D	NP (Injur	'Y)-				
at Michigan										
,				-D	NP (Injur NP (Injur NP (Injur	γ)-				
at Michigan				-D -D	NP (Injur	γ)- γ)-				

-DNP (Injury)-

Opponent	Solo	Ast	Total	TFL	Sacks	FF	FR-Yds	Int-Yds	QBH	PBU
Florida	-	-	-	-	-	-	-	-	-	-
at Kentucky	-	-	-	-	-	-	-	-	-	-
Alabama	-	-	-	-	-	-	-	-	-	-
at Arkansas	3	2	5	0.5-3	-	-	-	1-0	-	-
Auburn	3	2	5	-	-	-	-	-	-	-
at Vanderbilt	-	2	2	-	-	-	-	-	-	-
South Carolina	a 5	4	9	-	-	-	-	-	-	1
Mississippi Sta	te 1	-	1	-	-	-	-	-	-	-
at LSU	2	3	5	-	-	-	-	-	-	-
vs. Indiana	4	-	4	-	-	-	-	-	-	1
Totals	18	13	31	0.5-3	-	-	-	1-0	-	2
2019^										
Opponent	Solo	Ast	Total	TFL	Sacks	FF	FR-Yds	Int-Yds	QBH	PBU
at Memphis	5	1	6	-	-	-	-	-	-	-
Arkansas	3	-	3	-	-	-	-	-	-	-
o	- 1	5	6	0.5-1	_	-	-	1-13		1
Southeastern L	.a. I	5		0.0 1	-			1-13	-	
Southeastern L Cal	.a. 1 3	3	6	-	-	-	-	-	-	-
Cal			6 1	-	-	-	-	-	-	-
Cal at Alabama	3		-	-	- - -DNP-	-	-	-	-	-
Cal at Alabama Vanderbilt	3		-		- - -DNP- -	-	-		-	-
Cal at Alabama Vanderbilt at Missouri	3 1	3	1		- - -DNP- - -	-	-		-	-
	3 1 4	3 - 1	1 5		- -DNP- - -	-	- - -	- - - - -	-	-
Cal at Alabama Vanderbilt at Missouri Texas A&M	3 1 4 1 8	3 - 1 4	1 5 5		- - -DNP- - - - -	-			-	-
Cal at Alabama Vanderbilt at Missouri Texas A&M at Auburn	3 1 4 1 8	3 - 1 4 2	1 5 5 10	-	- -DNP- - - - - - -	-			-	-
Cal at Alabama Vanderbilt at Missouri Texas A&M at Auburn New Mexico S <sup>°</sup>	3 1 4 1 8 t. 4 -	3 - 1 4 2 1	1 5 5 10 5		- -DNP- - - - - - - -	-		- - - - - - - - -		-



#### **CAREER NOTES & RECORDS**

Earned media degree from Indiana in December 2021 ... Appeared in 43 games with 22 starts.

#### **2022 SEASON**

2020^

Season: Appeared in four games with two starts ... missed first two games of the season due to injury.

Western Kentucky (9/17): Made season debut. at Cincinnati (9/24): Made first two tackles of the season. at Nebraska (10/1): Made first start since 2020 ... recorded one tackle. Michigan (10/8): Blocked Michigan's field goal attempt in the second quarter for first career blocked kick

#### **HEAD JR.'S CAREER STATS**

	GP/GS	Solo	Ast	Ttl	TFL	Sacks	FF	FR-Yds	Int-Yds	QBH	PBU
2018	11/-	13	4	17	3.0-6	-	-	-	-	3	-
2019	13/13	14	6	20	4.0-20	2.5-18	1	-	-	5	3
2020	8/7	10	7	17	2.0-13	1.5-12	-	1-0	-	3	1
2021	7/-	4	-	3	1.0-1	-	-	-	-	-	-
2022	4/2	2	1	3	-	-	-	-	-	1	-
Totals	43/22	43	18	61	10.0-40	4.0-30	1	1-0	-	12	4

### HEAD JR.'S CAREER GAME-BY-GAME

2022										
Opponent	Solo	Ast	Total	TFL	Sacks	FF	FR-Yds	Int-Yds	QBH	PBU
Illinois				-D	NP (Inju	ry)-				
Idaho				-D	NP (Inju	ry)-				
Western Ky.	-	-	-	-	-	-	-	-	-	-
at Cincinnati	1	1	2	-	-	-	-	-	-	-
at Nebraska	1	-	1	-	-	-	-	-	1	-
Michigan	-	-	-	-	-	-	-	-	-	-
Totals	2	1	3	-	-	-	-	-	1	-
2021										
Opponent	Solo	Ast	Total	TFL	Sacks	FF	FR-Yds	Int-Yds	QBH	PBU
at lowa				-D	NP (Inju	ry)-				
Idaho				-D	NP (Inju	ry)-				
Cincinnati				-D	NP (Inju	ry)-				
at Western Ky	<i>'</i> .			-D	NP (Inju	ry)-				
at Penn State				-D	NP (Inju	ry)-				
Michigan State	е -	-	-	-	-	-	-	-	-	-
Ohio State	-	-	-	-	-	-	-	-	-	-
at Maryland	-	-	-	-	-	-	-	-	-	-
at Michigan	-	-	-	-	-	-	-	-	-	-
Rutgers	1	-	1	-	-	-	-	-	-	-
Minnesota	2	-	2	1.0-1	-	-	-	-	-	-
at Purdue	1	-	1	-	-	-	-	-	-	-
Totals	4	-	4	1.0-1	-	-	-	-	-	-



2020

2020										
Opponent	Solo	Ast	Total	TFL	Sacks	FF	FR-Yds	Int-Yds	QBH	PBU
Penn State	3	2	5	-	-	-	-	-	-	-
at Rutgers	-	1	1	0.5-7	0.5-7	-	-	-	2	-
Michigan	1	-	1	1.0-5	1.0-5	-	-	-	-	-
at Michigan St	. 1	1	2	0.5-1	-	-	1-0	-	-	-
at Ohio State	2	2	4	-	-	-	-	-	-	-
Maryland	-	-	-	-	-	-	-	-	1	1
at Wisconsin	1	-	1	-	-	-	-	-	-	-
vs. Ole Miss	2	1	3	-	-	-	-	-	-	-
Totals	10	7	17	2.0-13	1.5-12	-	1-0	-	3	1
2019										
Opponent	Solo	Ast	Total	TFL	Sacks	FF	FR-Yds	Int-Yds	QBH	PBU
vs. Ball State	2	-	2	1.0-2	-	-	-	-	1	-
Eastern Illinois	2	2	4	1.5-13	1.5-13	-	-	-	-	1
Ohio State	-	-	-	-	-	-	-	-	-	-
Connecticut	-	-	-	-	-	-	-	-	1	-
at Michigan St	. 1	3	4	05-0	-	-	-	-	2	-
Rutgers	-	-	-	-	-	-	-	-	-	-
at Maryland	1	-	1	-	-	-	-	-	-	-
at Nebraska	2	1	3	-	-	-	-	-	-	-
Northwestern	2	-	2	-	-	-	-	-	1	-
at Penn State	2	-	2	1.0-5	1.0-5	1	-	-	-	-
Michigan	2	-	2	-	-	-	-	-	-	1
at Purdue	-	-	-	-	-	-	-	-	-	-
vs. Tennessee	-	-	-	-	-	-	-	-	-	1
Totals	14	6	20	4.0-20	2.5-18	1	-	-	5	3
2018										
Opponent	Solo	Ast	Total	TFL	Sacks	FF	FR-Yds	Int-Yds	QBH	PBU
at FIU	-	-	-	-	-	-	-	-	-	-
Virginia	-	-	-	-	-	-	-	-	-	-
Ball State	2	-	2	1.0-4	-	-	-	-	2	-
Michigan State	э -	1	1	-	-	-	-	-	-	-
at Rutgers	1	-	1	-	-	-	-	-	-	-
at Ohio State	3	1	4	-	-	-	-	-	-	-
lowa	1	-	1	1.0-1	-	-	-	-	-	-
Penn State	-	-	-	-	-	-	-	-	1	-
at Minnesota	-	-	-	-	-	-	-	-	-	-
Maryland	2	-	2	1.0-1	-	-	-	-	-	-
at Michigan	1	2	3	-	-	-	-	-	-	-
Purdue	3	0	3	-	-	-	-	-	-	-
Totals	10	4	14	3.0-6	-	-	-	-	-	-



### JOSH HENDERSON RB || 5-11 || 215 || SR. PENNINGTON, N.J.

#### **CAREER NOTES & RECORDS**

Enrolled in spring classes and participated in practice.

#### 2022 SEASON

**Season:** Appeared in all six games ... one of 16 transfer student-athletes to make IU debut in 2022 ... Teamed with **Shaun Shivers** at Cincinnati (9/24) to become the first running back duo with receiving touchdowns in the same game for IU since *Jeremi Johnson* and *Levron Williams* against Northwestern in 2001.

Illinois (9/2): Saw time on offense and special teams ... Rushed six times for seven yards. Idaho (9/10): Rushed seven times for 58 yards ... scored first career touchdown on an 8-yard rush up the middle in the third quarter ... accounted for 36 of 41 yards on the scoring drive ... one of three Hoosiers to rush for a touchdown. Western Kentucky (9/17): Rushed 11 times for 65 yards ... made impressive one-handed catch for 32-yard gain ... scored fourth quarter touchdown on 19-yard rush ... scored in back-to-back games for first time in his career. at Cincinnati (9/24): Ran 12 times for 29 yards ... made three catches for 29 yards ... grabbed first career touchdown reception on 19-yard pass in the second quarter to move streak to three straight games with a score. at Nebraska (10/1): Made three catches for 10 yards ... rushed five times for 22 yards. Michigan (10/8): Rushed six times for 10 yards ... caught career high four balls for 34 yards ... scored on an 11-yard touchdown pass in the second quarter.

#### HENDERSON'S CAREER STATS - RUSHING (\* - at North Carolina)

	GP/GS	Car	Yds	YPC	YPG	TD	Long	High
2019*	8/-	18	127	7.1	15.9	-	35-MER	98-MER
2020*	12/-	18	61	3.4	5.1	-	16-NCST	27-NCST
2021*	3/-	5	21	4.2	7.0	-	14-VT	16-VT
2022	6/-	47	191	4.1	31.8	2	19-WKU	19-WKU
IU	6/-	47	191	4.1	31.8	2	19-WKU	19-WKU
Totals	29/-	88	400	4.5	13.8	2	35-MER	98-MER

### HENDERSON'S CAREER STATS - RECEIVING (\* - at North Carolina)

HENDERSO								VIN		
GP/GS	Re	C	Yds	YPR	YPG	Т	D		Long	High
2019* 8/-	-		-	-		-				-
2020* 12/-	3		10	3.3	0.8	-			8-SU	8-SU
2021* 3/-	-		-	-	-	-			-	-
<u>2022 6/-</u>	13		154	11.8	25.7				32-WKU	32-WKU
IU 6/-	1:		154	11.8	25.7				32-WKU	32-WKU
Totals 29/-	10	6	164	10.3	5.7	1			32-WKU	32-WKU
2022		Ru	shin	g		Rece	iving	1		
Opponent	No.	Yds	TD	Lg		Yds		Lg		
Illinois	6	7	-	7	-	-	-	-		
Idaho	7	58	1	14	2	15	-	11		
Western Ky.	11	65	1	19	1	32	-	32		
at Cincinnati	12	29	-	6	3	29	1	19		
at Nebraska	5	22	-	13	3	44	-	24		
Michigan	6	10	-	11	4	34	1	11		
Totals	47	191	2	19	13	154	1	32		
2021*		Ru	shin	ıg						
Opponent	No.	Yds		-						
at Virginia Tech	-	-	-	-						
Georgia State	2	5	-	3						
Virginia	3	16	-	14						
at Georgia Tech		-	DNF	<u>_</u>						
Duke		-	DNF	<u>_</u>						
Florida State		-	DNF	2						
Miami			DNF							
at Notre Dame		-	DNF	2_						
Wake Forest		-	DNF	2_						
at Pittsburgh		-	DNF	2_						
Wofford			DNP							
at NC State			DNP							
South Carolina			DNF							
Totals	5	21	-	14						
2020*		Rush	-	1		Recei	-			
								Lg		
Opponent	<u>No.</u>			Lg	<u>No.</u>		10	0		
Syracuse	1	-5	-	-	1	8	-	8		
Syracuse at Boston College	1			-			-	8 -		
Syracuse at Boston College Virginia Tech	1 ə - -	-5 - -	- - -	-	1	8 - -	-			
Syracuse at Boston College Virginia Tech at Florida State	1 ə - - -	-5 - -			1		-			
Syracuse at Boston College Virginia Tech at Florida State NC State	1 - - 5	-5 - - 27		- - - 16	1 - - -	8 - - -	-			
Syracuse at Boston College Virginia Tech at Florida State NC State at Virginia	1 - - 5 -	-5 - - 27 -	- - -		1 - - - -	8 - - - -	-			
Syracuse at Boston College Virginia Tech at Florida State NC State at Virginia at Duke	1 - - 5 - 1	-5 - - 27 - 0		- - - 16 -	1 - - -	8 - - -	-			
Syracuse at Boston College Virginia Tech at Florida State NC State at Virginia at Duke Wake Forest	1 - - 5 -	-5 - - 27 -		- - - 16	1 - - - -	8 - - - -	-			
Syracuse at Boston College Virginia Tech at Florida State NC State at Virginia at Duke Wake Forest Notre Dame	1 - - 5 - 1 -	-5 - - 27 - 0 -		- - - 16 - - -	1 - - - - 1 -	8 - - - - 0 -	-			
Syracuse at Boston College Virginia Tech at Florida State NC State at Virginia at Duke Wake Forest Notre Dame Western Carolina	1 - - 5 - 1 -	-5 - - 27 - 0 -		- - - 16 - - - 7	1 - - - - 1 -	8 - - - - 0 -	-			
Syracuse at Boston College Virginia Tech at Florida State NC State at Virginia at Duke Wake Forest Notre Dame Western Carolina Miami (Fla.)	1 - - 5 - 1 - - 4 1	-5 - - 27 - 0 - - 16		- - - 16 - - - 7 8	1 - - 1 - - - - -	8 - - - 0 - - -		-		
Syracuse at Boston College Virginia Tech at Florida State NC State at Virginia at Duke Wake Forest Notre Dame Western Carolina	1 - - 5 - 1 - - - - - - - - - - - - - -	-5 - - 27 - 0 - - 16 8		- - - 16 - - - 7	1 - - 1 - - - - -	8 - - - - 0 - -	-	-		
Syracuse at Boston College Virginia Tech at Florida State NC State at Virginia at Duke Wake Forest Notre Dame Western Carolina Miami (Fla.) <u>Texas A&amp;M</u> Totals	1 - - 5 - 1 - - 1 - - 4 1 6 <b>18</b>	-5 - - 27 - 0 - 16 8 15 <b>61</b>		- - - 16 - - - 7 8 5	1 - - 1 - - - 1	8 - - - 0 - - - - 2				
Syracuse at Boston College Virginia Tech at Florida State NC State at Virginia at Duke Wake Forest Notre Dame Western Carolina Miami (Fla.) <u>Texas A&amp;M</u> Totals 2019*	1 - - - - - - - - - - - - - - - - - - -	-5 - 27 - 0 - 16 8 15 61 Rusł	- - - - - - - - - - - - - - - - - - -	- - - - - 7 8 5 5 16	1 - - 1 - - - 1	8 - - - 0 - - - - 2				
Syracuse at Boston College Virginia Tech at Florida State NC State at Virginia at Duke Wake Forest Notre Dame Western Carolina Miami (Fla.) Texas A&M Totals 2019* Opponent	1 - - 5 - 1 - - 4 1 6 <b>No.</b>	-5 - 27 - 0 - 16 8 15 61 Rust Yds	- - - - - - - - - - - - - - - - - - -	- - - 16 - - 7 8 5 5 16 Lg	1 - - 1 - - - 1	8 - - - 0 - - - - 2				
Syracuse at Boston College Virginia Tech at Florida State NC State at Virginia at Duke Wake Forest Notre Dame Western Carolina Miami (Fla.) <u>Texas A&amp;M</u> Totals 2019*	1 - - 5 - 1 - - 4 1 6 <b>No.</b>	-5 - 27 - 27 - 0 - 16 8 15 61 Rust Yds	- - - - - - - - - - - - - - - - - - -	- - - - - - - - 7 8 5 - - 7 8 5 - 16	1 - - 1 - - - 1	8 - - - 0 - - - - 2				
Syracuse at Boston College Virginia Tech at Florida State NC State at Virginia at Duke Wake Forest Notre Dame Western Carolina Miami (Fla.) Texas A&M Totals 2019* Opponent South Carolina	1 - - 5 - 1 - - 4 1 6 <b>No.</b>	-5 - 27 - 27 - 0 - 16 8 15 61 8 Rust Yds	- - - - - - - - - - - - - - - - - - -	- - - - - - 7 8 5 - 16 - - 7 8 5 - - 7 8 5 - - 7 8 5 -	1 - - 1 - - - 1	8 - - - 0 - - - - 2				
Syracuse at Boston College Virginia Tech at Florida State NC State at Virginia at Duke Wake Forest Notre Dame Western Carolina Miami (Fla.) Totals 2019* Opponent South Carolina Miami	1 - - 5 - 1 - - 1 6 <b>18</b> <b>No.</b>	-5 - 27 - 27 - 0 - 16 8 15 61 8 Rust Yds	- - - - - - - - - - - - - - - - - - -	- - - - - - 7 8 5 - 16 - - 7 8 5 - - 7 8 5 - - 7 8 5 -	1 - - 1 - - - 1	8 - - - 0 - - - - 2				
Syracuse at Boston College Virginia Tech at Florida State NC State at Virginia at Duke Wake Forest Notre Dame Western Carolina Miami (Fla.) Texas A&M Totals 2019* Opponent South Carolina Miami at Wake Forest	1 - - 5 - 1 - - 1 6 <b>18</b> <b>No.</b>	-5 - 27 - 27 - 0 - 16 8 15 61 8 Rust Yds	- - - - - - - - - - - - - - - - - - -	- - - - - - 7 8 5 - 16 - - 7 8 5 - - 7 8 5 - - 7 8 5 -	1 - - 1 - - - 1	8 - - - 0 - - - - 2				
Syracuse at Boston College Virginia Tech at Florida State NC State at Virginia at Duke Wake Forest Notre Dame Western Carolina Miami (Fla.) <u>Texas A&amp;M</u> <b>Totals</b> <b>2019*</b> <b>Opponent</b> South Carolina Miami at Wake Forest Appalachian State	1 - - 5 - 1 - - 1 6 <b>18</b> <b>No.</b>	-5 - 27 - 27 - 0 - 16 8 15 61 8 Rust Yds	- - - - - - - - - - - - - - - - - - -	- - - - - - 7 8 5 - 16 - - 7 8 5 - - 7 8 5 - - 7 8 5 -	1 - - 1 - - - 1	8 - - - 0 - - - - 2				
Syracuse at Boston College Virginia Tech at Florida State NC State at Virginia at Duke Wake Forest Notre Dame Western Carolina Miami (Fla.) Texas A&M Totals 2019* <u>Opponent</u> South Carolina Miami at Wake Forest Appalachian State Clemson	1 - - 5 - 1 - - 1 6 <b>18</b> <b>No.</b>	-5 - 27 - 27 - 0 - 16 8 15 61 8 Rust Yds	- - - - - - - - - - - - - - - - - - -	- - - - - - 7 8 5 - 16 - - 7 8 5 - - 7 8 5 - - 7 8 5 -	1 - - 1 - - - 1	8 - - - 0 - - - - 2				
Syracuse at Boston College Virginia Tech at Florida State NC State at Virginia at Duke Wake Forest Notre Dame Western Carolina Miami (Fla.) Texas A&M Totals 2019* Opponent South Carolina Miami at Wake Forest Appalachian State Clemson at Georgia Tech	1 - - 5 - 1 - - 1 - - 1 8 - 1 8 - 1 8 - 1 8 - - - 1 - - - -	-5 - 27 - 27 - 0 - 16 8 15 61 8 Rust Yds	- - - - - - - - - - - - - - - - - - -	- - - - - - 7 8 5 - 16 - - 7 8 5 - - 7 8 5 - - 7 8 5 -	1 - - 1 - - - 1	8 - - - 0 - - - - 2				
Syracuse at Boston College Virginia Tech at Florida State NC State at Virginia at Duke Wake Forest Notre Dame Western Carolina Miami (Fla.) Totals 2019* Opponent South Carolina Miami at Wake Forest Appalachian State Clemson at Georgia Tech at Virginia Tech	1 - - 5 - 1 - - 1 - - 1 8 - 1 8 - 1 8 - 1 8 - - - 1 - - - -	-5 - 27 - 0 - 16 8 15 61 8 8 15 61 - - - - - - - - - - - - - - - - - -	- - - - - - - - - - - - - - - - - - -	- - - - - 7 8 5 5 16 Lg - - - - - - - - - - -	1 - - 1 - - - 1	8 - - - 0 - - - - 2				
Syracuse at Boston College Virginia Tech at Florida State NC State at Uirginia at Duke Wake Forest Notre Dame Western Carolina Miami (Fla.) Texas A&M Totals 2019* Opponent South Carolina Miami at Wake Forest Appalachian State Clemson at Georgia Tech at Virginia Tech Duke	1 - - 5 - 1 - - 1 - - 1 8 - 1 8 - 1 8 - 1 8 - - - 1 - - - -	-5 - 27 - 0 - 16 8 15 61 Rust Yds - - - - - - - - - -	- - - - - - - - - - - - - - - - - - -	- - - - - - - - - - - - - - - - - - -	1 - - 1 - - - 1	8 - - - 0 - - - - 2				
Syracuse at Boston College Virginia Tech at Florida State NC State at Virginia at Duke Wake Forest Notre Dame Western Carolina Miami (Fla.) Texas A&M Totals 2019* Opponent South Carolina Miami at Wake Forest Appalachian State Clemson at Georgia Tech Duke Virginia at Pittsburgh Mercer	1 - - - - - - - - - - - - -	-5 - 27 - 0 - 16 8 15 61 Rust Yds - - - - - - - - - - - - - - - - - 98	- - - - - - - - - - - - - - - - - - -	- - - - - - - - - - - - - - - - - - -	1 - - 1 - - - 1	8 - - - 0 - - - - 2				
Syracuse at Boston College Virginia Tech at Florida State NC State at Virginia at Duke Wake Forest Notre Dame Western Carolina Miami (Fla.) Texas A&M Totals 2019* Opponent South Carolina Miami at Wake Forest Appalachian State Clemson at Georgia Tech at Virginia at Pittsburgh Mercer NC State	1 - - 5 - 1 - - - - - - - - - - - - -	-5 - 27 - 0 - 16 8 15 61 8 15 61 8 8 8 15 61 - - - - - - - - - - - - - - - - - -	- - - - - - - - - - - - - - - - - - -	- - - - - - - - - - - - - - - - - - -	1 - - 1 - - - 1	8 - - - 0 - - - - 2				
Syracuse at Boston College Virginia Tech at Florida State NC State at Virginia at Duke Wake Forest Notre Dame Western Carolina Miami (Fla.) Texas A&M Totals 2019* Opponent South Carolina Miami at Wake Forest Appalachian State Clemson at Georgia Tech at Virginia Tech Duke Virginia at Pittsburgh Mercer	1 - - - - - - - - - - - - -	-5 - 27 - 0 - 16 8 15 61 Rust Yds - - - - - - - - - - - - - - - - - 98	- - - - - - - - - - - - - - - - - - -	- - - - - - - - - - - - - - - - - - -	1 - - 1 - - - 1	8 - - - 0 - - - - 2				



#### 2022 SEASON

 ${\rm Season:}$  Appeared in all six games with one start ... made first career start at Cincinnati (9/24).

12

Idaho (9/10): Made first career tackle. Western Kentucky (9/17): Made crucial stop on third-and-goal to force a field goal in the fourth quarter. at Cincinnati (9/24): Made first career start ... recorded three tackles ... tallied first career tackle for loss with a solo stop behind the line in the second quarter. at Nebraska (10/1): Tallied one stop. Michigan (10/8): Recorded a pair of tackles.

#### HOHLT'S CAREER STATS

	GP/GS	Solo	Ast	Ttl	TFL	Sacks	FF	FR-Yds	Int-Yds	QBH	PBU
2021	2/-	-	-	-	-	-	-	-	-	-	-
2022	6/1	5	3	8	1.0-2	-	-	-	-	-	-
Totals	8/1	5	3	8	1.0-2	-	-	-	-	-	-

#### HOHLT'S CAREER GAME-BY-GAME

2022										
Opponent	Solo	Ast	Total	TFL	Sacks	FF	FR-Yds	Int-Yds	QBH	PBU
Illinois	-	-	-	-	-	-	-	-	-	-
Idaho	-	1	1	-	-	-	-	-	-	-
Western Ky.	1	-	1	-	-	-	-	-	-	-
at Cincinnati	2	1	3	1.0-2	-	-	-	-	-	-
at Nebraska	-	1	1	-	-	-	-	-	-	-
Michigan	2	-	2	-	-	-	-	-	-	-
Totals	5	3	8	1.0-2	-	-	-	-	-	-
2021										
Opponent	Solo	Ast	Total	TFL	Sacks	FF	FR-Yds	Int-Yds	QBH	PBU
at lowa					-DNP-					
Idaho					-DNP-					
Cincinnati					-DNP-					
at Western Ky					-DNP-					
at Penn State					-DNP-					
Michigan State	Э				-DNP-					
Ohio State					-DNP-					
at Maryland					-DNP-					
at Michigan					-DNP-					
Rutgers	-	-	-	-	-	-	-	-	-	-
Minnesota	-	-	-	-	-	-	-	-	-	-
at Purdue					-DNP-					

Totals



#### 2022 SEASON

**Season:** Appeared in one game ... made first-career appearance against Idaho (9/10) ... one of 22 student-athletes to make collegiate debut in 2022.

Idaho (9/10): Appeared on special teams.

#### **HOLE'S CAREER STATS**

			-	-							
	GP/GS	Solo	Ast	Ttl	TFL	Sacks	FF	FR-Yds	Int-Yds	GBH	PBU
2021						-DNP-					
2022	1/-	-	-	-	-	-	-	-	-	-	-
Totals	1/-	-	-	-	-	-	-	-	-	-	-



#### HOLT-BENNETT'S CAREER STATS - RECEIVING

	GP/GS	Rec	Yds	YPR	YPG	TD	Long	High
2021	8/-	1	29	29.0	3.6	1	29-MINN	29-MINN
2022	6/1	2	12	6.0	2.0	-	7-NEB	7-NEB
Totals	14/1	3	41	13.7	2.9	1	29-MINN	29-MINN

**NOTES:** Attempted one career pass (at Michigan; 2021); owns one career tackle (at Cincinnati; 2022)

#### HOLT-BENNETT'S CAREER GAME-BY-GAME

	2 Receiving					
2022						
Opponent	No.	Yds	TD	Lg		
Illinois	-	-	-	-		
Idaho	-	-	-	-		
Western Ky.	-	-	-	-		
at Cincinnati	1	5	-	5		
at Nebraska	1	7	-	7		
Michigan	-	-	-	-		
Totals	2	12	-	7		
2021	F	Recei	ving	I		
Opponent	No.	Yds	TD	Lg		
at lowa		-	DNF	)_		
Idaho		-	DNF	2		
Cincinnati		-	DNF	2		
at Western Ky.		-	DNF	2		
at Penn State	-	-	-	-		
Michigan State	-	-	-	-		
Ohio State	-	-	-	-		
at Maryland	-	-	-	-		
at Michigan	-	-	-	-		
Rutgers	-	-	-	-		
Minnesota	1	29	1	29		
at Purdue	-	-	-	-		
Totals	1	29	1	29		



#### 2022 SEASON

Season: Appeared in four games.

Idaho (9/10): Rushed two times for 12 yards.

HOW	'LAND'	S CA	REER	STAT	'S - Rl	JSHING		
	GP/GS	Car	Yds	YPC	YPG	TD	Long	High
2021	3/-	6	20	3.3	6.7	-	8-OSŪ	17-0SU
2022	4/-	2	12	6.0	6.0	-	9-IDA	9-IDA
Totals	7/-	8	32	4.0	6.4	-	9-IDA	9-IDA

#### HOWLAND'S CAREER GAME-BY-GAME

2022 Opponent		Rush Yds		Lg
Illinois		-	DNF	<b>&gt;_</b>
Idaho	2	12	-	9
Western Ky.		-	DNF	D_
at Cincinnati	-	-	-	-
at Nebraska	-	-	-	-
Michigan	-	-	-	-
Totals	2	12	-	9





2021		Rush	ing	
Opponent	No.	Yds	TD	Lg
at lowa		-	DNF	D_
ldaho		-	DNF	D_
Cincinnati		-	DNF	D_
at Western Ky.		-	DNF	D_
at Penn State		-	DNF	D_
Michigan State		-	DNF	D_
Ohio State	5	17	-	8
at Maryland		-	DNF	D_
at Michigan		-	DNF	<b>D</b> _
Rutgers		-	DNF	<b>D</b> _
Minnesota	1	3	-	3
at Purdue	-	-	-	-
Totals	6	20	-	8



#### CAREER NOTES & RECORDS

Spent two seasons at UCLA before transferring to Indiana.

#### **2022 SEASON**

Season: Appeared in all six games with one start ... one of 16 transfer student-athletes to make IU debut in 2022.

Illinois (9/2): Made one stop. Western Kentucky (9/17): Made two tackles ... recorded first career interception on a deflected ball in the end zone ... recovered a fumble forced by Cam Jones in the fourth guarter. at Cincinnati (9/24): Made one tackle ... combined with Demarcus Elliott on a fourth-quarter sack. at Nebraska (10/1): Recovered a fumble in the end zone ... scored first career touchdown. Michigan (10/8): Recorded two tackles ... combined with Dasan McCullough on a tackle for loss in the third quarter.

#### JACKSON'S CAREER STATS (\* - at UCLA)

	GP/GS	Solo	Ast	Ttl	TFL	Sacks	FF	FR-Yds	Int-Yds	QBH	PBU
2020*	1/-	1	-	1	1.0-1	-	-	-	-	-	-
2021*	7/-	5	1	6	1.0-7	1.0-7	-	1-0	-	-	-
2022	6/1	1	5	6	1-4	0.5-3	-	2-0	1-10	-	-
IU	6/1	1	5	6	1-4	0.5-3	-	2-0	1-10	-	-
Totals	14/1	7	6	13	3-12	1.5-10	-	3-0	1-10	-	-

NOTES: Scored one career touchdown on a fumble recovery in the end zone (at Nebraska; 2021).

#### JACKSON'S CAREER GAME-BY-GAME (\* - at UCLA)

2022										
Opponent	Solo	Ast	Total	TFL	Sacks	FF	FR-Yds	Int-Yds	QBH	PBU
Illinois	1	-	1	-	-	-	-	-	-	-
Idaho	-	-	-	-	-	-	-	-	-	-
Western Ky.	-	2	2	-	-	-	1-0	1-10	-	-
at Cincinnati	-	1	1	0.5-3	0.5-3	-	-	-	-	-
at Nebraska	-	-	-	-	-	-	1-0	-	-	-
Michigan	-	2	2	0.5-1	-	-	-	-	-	-
Totals	1	5	6	1-4	0.5-3	-	2-0	1-10	-	-
2021*										
Opponent		Ast	Total	TFL	Sacks	FF	FR-Yds	Int-Yds	QBH	PBU
Hawaii	2	-	2	-	-	-	-	-	-	-
LSU	-	-	-	-	-	-	-	-	-	-
Fresno State	-	-	-	-	-	-	1-0	-	-	-
at Stanford	-	-	-	-	-	-	-	-	-	-
Arizona State					-DNP-					
at Arizona	3	-	3	1.0-7	1.0-7	-	-	-	-	-
at Washingtor	1 -	1	1	-	-	-	-	-	-	-
Oregon	-	-	-	-	-DNP-					
at Utah					-DNP-					
Colorado	-	-	-	-	-	-	-	-	-	-
at USC					-DNP-					
California		-		4.0.7	-DNP-					
Totals	5	1	6	1.0-7	1.0-7	-	1-0	-	-	-
2020*		_								
Opponent		Ast	Total		Sacks	FF	FR-Yds	Int-Yds	QBH	PBU
at Colorado	1	-	1	1.0-1	-	-	-	-	-	-
California					-DNP-					
at Oregon					-DNP-					
Arizona					-DNP-					
at Arizona State	9				-DNP-					
USC					-DNP-					
Stanford	4			101	-DNP-					
Totals	1	-	1	1.0-1	-	-	-	-	-	-



#### **2022 SEASON**

Season: Appeared in four games ... made collegiate debut versus Illinois (9/2) ... one of 22 student-athletes to make collegiate debut in 2022 ... one of eight true freshmen to debut in 2022.

Illinois (9/2): Made two tackles. Michigan (10/8): Recorded one tackle.

#### JAMES' CAREER STATS

	GP/GS	Solo	Ast	Ttl	TFL	Sacks	FF	FR-Yds	Int-Yds	QBH	PBU
2022	4/-	1	2	3	-	-	-	-	-	-	-
Totals	4/-	1	2	3	-	-	-	-	-	-	-

#### JAMES' CAREER GAME-BY-GAME

2022

2022											
Opponent	Solo	Ast	Total	TFL	Sacks	FF	FR-Yds	Int-Yds	QBH	PBU	
Illinois	-	2	2	-	-	-	-	-	-	-	
Idaho	-	-	-	-	-	-	-	-	-	-	
Western Ky.	-	-	-	-	-	-	-	-	-	-	
at Cincinnati					-DNP-						
at Nebraska					-DNP-						
Michigan	1	-	1	-	-	-	-	-	-	-	
Totals	1	2	3	-	-	-	-	-	-	-	



#### **CAREER NOTES & RECORDS**

Enrolled in spring classes an participated in practice ... Appeared in 35 games at Miami (Fla.) before transferring to Indiana.

#### **2022 SEASON**

Season: Appeared in six games ... one of 16 transfer student-athletes to make IU debut in 2022 ... both pass breakups have led to Indiana interceptions.

Illinois (9/2): Made six tackles ... Added one sack ... Totaled 1.5 tackles for loss ... Logged second-quarter sack of Tommy DeVito ... Combined with Jaylin Williams on a fourth-quarter tackle for loss. Idaho (9/10): Logged three stops. Western Kentucky (9/17): Made one tackle ... deflected the pass that led to Myles Jackson's fourthquarter interception. at Cincinnati (9/24): Registered two tackles. at Nebraska (10/1): Had five tackles  $\ldots$  posted a solo tackle for loss in the fourth quarter to force a Nebraska punt. Michigan (10/8): Posted first career double-digit tackle game with 13 stops ... stopped a Michigan run in the backfield for a 2-yard tackle for loss in the second quarter ... tipped the pass that led to a Devon Matthews interception in the third quarter.

#### JENNINGS' CAREER STATS (\* - at Miami (Fla.))

	GP/GS	Solo	Ast	Ttl	TFL	Sacks	FF	FR-Yds	Int-Yds	QBH	PBU
2017*	12/-	-	6	6	-	-	-	-	-	-	-
2018*	4/-	1	7	8	1.5-5	-	-	-	-	-	-
2019*					-D	NP (Injur	y)-				
2020*	11/11	21	19	40	7.5-31	3.0-24	-	-	-	-	1
2021*	8/-	6	8	14	-	-	-	-	-	-	-
2022	6/1	11	19	30	3.5-15	1.0-7	-	-	-	1	2
IU	6/1	11	19	30	3.5-15	1.0-7	-	-	-	1	2
Totals	41/12	40	58	98	12.5-51	4.0-31	-	-	-	1	3

#### JENNINGS' CAREER GAME-BY-GAME (\* - at Miami (Fla.))

2022

Opponent	Solo	Ast	Total	TFL	Sacks	FF	FR-Yds	Int-Yds	QBH	PBU
Illinois	1	5	6	1.5-10	1.0-7	-	-	-	-	-
Idaho	-	3	3	-	-	-	-	-	-	-
Western Ky.	-	1	1	-	-	-	-	-	-	1
at Cincinnati	1	1	2	-	-	-	-	-	-	-
at Nebraska	3	2	5	1.0-2	-	-	-	-	1	-
Michigan	6	7	13	1.0-3	-	-	-	-	-	1
Totals	11	19	30	3.5-15	1.0-7	-	-	-	1	2



ZU21*         Copponent         Solo         Ast         Total         TFL         Sacks         FF         FR-Yds         Int-Yds         OBH         PBU           Alabama         1         5         6         - <t< th=""><th>0001*</th><th></th><th></th><th></th><th></th><th></th><th></th><th></th><th></th><th></th><th></th></t<>	0001*										
Alabama       1       5       6       - </th <th>2021*</th> <th>o . I .</th> <th>A . 4</th> <th>Tetel</th> <th>TEI</th> <th>0</th> <th></th> <th></th> <th>Lat Vala</th> <th>0.0011</th> <th>DDU</th>	2021*	o . I .	A . 4	Tetel	TEI	0			Lat Vala	0.0011	DDU
Appalatian State       1       2       3       -									Int-Yds	QBH	
Michigan State 1       2       3       -					-	-	-	-	-	-	-
Central Conn.       1       1       1       -       <					-	-	-	-	-	-	-
Virginia     2     -     2     -     -     -     -     -     -     -       at North Carolina     1     -     -     -     -     -     -     -     -       at North Carolina     1     -     -     -     -     -     -     -     -       at Pittsburgh     1     -     1     -     -     -     -     -     -       Georgia Tech     -     -     -     -     -     -     -     -     -       Totals     6     8     14     -     -     -     -     -     -       Qponent     Solo     Set     Total     TFL     Sacks     FF     FR-Yds     Int-Yds     OBH       PBU     1     1     2     1.0-1     -     -     -     -     -       at Louisville     1     1     0.51     -     -     -     -     -       at Clemson     5     2     7     1.0-1     -     -     -     -     -       Virginia     1     3     1.0-12     1.0-12     -     -     -     -     -       Virginia     1     1     2					-	-	-	-	-	-	-
at North Carolina       .					-	-	-	-	-	-	-
NC State       1       -       1       -<					-	-	-	-	-	-	-
at Pittsburgh       1       -       1       -       <			-		-	-	-	-	-	-	-
Georgia Tech at Florida State       -DNP-         at Florida State       -DNP-         Totals       6       8       14       - <td< td=""><td></td><td></td><td>-</td><td></td><td>-</td><td>-</td><td>-</td><td>-</td><td>-</td><td>-</td><td>-</td></td<>			-		-	-	-	-	-	-	-
at Florida State       -DNP-         Virginia Tech       -DNP-         Totals       6       8       14       - <t< td=""><td></td><td>1</td><td>-</td><td>1</td><td>-</td><td></td><td>-</td><td>-</td><td>-</td><td>-</td><td>-</td></t<>		1	-	1	-		-	-	-	-	-
Virginia Tech         -DNP- or ONP- OPD-           at Duike         -											
at Duke         -DNP-           Totals         6         8         14         -											
Totals         6         8         14         -         10         1	Virginia Tech										
2020*         Opponent         Solo         Ast         Total         TFL         Sacks         FF         FR-Yds         Int-Yds         OBH         PBU           UAB         2         4         6         2.0-3         - <td< td=""><td></td><td></td><td></td><td></td><td></td><td>-DNP-</td><td></td><td></td><td></td><td></td><td></td></td<>						-DNP-					
Opponent         Solo         Ast Total         TFL         Sacks         FF         FR-Yds         Int-Yds         OBH         PBU           UAB         2         4         6         2.0-3         -	Totals	6	8	14	-	-	-	-	-	-	-
UAB       2       4       6       2.0-3       - </th <th>2020*</th> <th></th>	2020*										
UAB       2       4       6       2.0-3       - </th <th>Opponent</th> <th>Solo</th> <th>Ast</th> <th>Total</th> <th>TFL</th> <th>Sacks</th> <th>FF</th> <th>FR-Yds</th> <th>Int-Yds</th> <th>QBH</th> <th>PBU</th>	Opponent	Solo	Ast	Total	TFL	Sacks	FF	FR-Yds	Int-Yds	QBH	PBU
Florida State       -       1       1       0.5-1       -       1 <th1< th="">       1       1</th1<>					2.0-3		-	-	-	-	-
Florida State       -       1       1       0.5-1       -	at Louisville	1	1		1.0-4	1.0-4	-	-	-	-	-
at Clemson       5       2       7       1.0-1       -		-	1	1			-	-	-	-	-
Pittsburgh       2       1       3       -		5				-	-	-	-	-	-
Virginia       2       1       3       1.0-12       1.0-12       -       1.0       1.0       0.0       1.0       1.0       0.0       1.0       0.0       1.0       0.0       1.0       0.0       1.0       0.0       1.0       0.0       1.0       0.0       1.0       0.0       1.0       0.0       1.0       0.0						-	-	-	-	-	-
at NC State       1       3       4       0.5-1       -       -       -       -       -       -       1         at Uuke       2       2       4       0.5-1       -       -       -       -       1         at Duke       2       2       4       0.5-1       -       -       -       -       -       1         North Carolina       1       1       2       -					1.0-12	1.0-12	-	-	-	-	-
at Virginia Tech       2       2       4       0.5-1       -       -       -       -       1         at Duke       2       2       4       - <td< td=""><td></td><td>1</td><td></td><td></td><td></td><td></td><td>-</td><td>-</td><td>-</td><td>-</td><td>-</td></td<>		1					-	-	-	-	-
at Duke       2       2       4       - </td <td></td> <td></td> <td></td> <td>4</td> <td></td> <td>-</td> <td>-</td> <td>-</td> <td>-</td> <td>-</td> <td>1</td>				4		-	-	-	-	-	1
North Carolina         1         2         -         1         1         0         5         1         0         -						-	-	-	-	-	-
Oklahoma State 3         1         4         1.0-8         1.0-8         -         -         -         -         -         -         -         -         -         -         -         -         1           Totals         21         19         40         7.5-31         3.0-24         -         -         -         -         1           2018*         Opponent         Solo         Ast         Total         TFL         Sacks         FF         FF.Vs         Int-Yds         OBH         PBU           LSU         -						-	-	-	-	-	_
Totals         21         19         40         7.5-31         3.0-24         -         -         -         1           2018*         Opponent         Solo         Ast         Total         TFL         Sacks         FF         FR-Yds         Int-Yds         QBH         PBU           LSU         - <td></td> <td></td> <td></td> <td></td> <td>10-8</td> <td>10-8</td> <td>-</td> <td>-</td> <td>-</td> <td>-</td> <td>-</td>					10-8	10-8	-	-	-	-	-
2018*         Solo         Ast         Total         TFL         Sacks         FF         FR-Yds         Int-Vds         OBP         PBU           LSU         -				40			-	-	-	-	1
Opponent         Solo         Ast         Total         TFL         Sacks         FF         FR-Yds         Int-Yds         OBH         PBU           LSU         -											
LSU       -		Solo	Act	Total	TEI	Saaka	EE	ED Vdc	Int-Vdc		DDII
Savannah State 1       4       5       1.0-4       -		5010	Ast		IFL	Sacks	ГГ	rn-rus	int-rus	uвп	
at Toledo     -     1     1     0.5-1     -											
FIU       -DNP-         North Carolina       -       2       2       - <td></td> <td>- 1</td> <td></td> <td></td> <td></td> <td></td> <td>-</td> <td>-</td> <td>-</td> <td>-</td> <td>-</td>		- 1					-	-	-	-	-
North Carolina         -         2         2         2         -	Savannah State	- 1	4	5	1.0-4	-	-	-	-	-	-
-DNP-         at Virginia       -DNP-         at Boston College       -DNP-         Duke       -DNP-         at Georgia Tech       -DNP-         at Virginia Tech       -DNP-         Pitt       -DNP-         Misconsin       -DNP-         Totals       1       7       8       1.5-5       -       -       -       -       -         Popponent       Solo       Ast       Total       Tet       Sacks       FF       FF-Yds       Int-Yds       QBH       PBU         Bethune-Cookman       1       1       2       -       -       -       -       -       -         Toledo       -       -       -       -       -       -       -       -       -       -         Syracuse       -<	Savannah State at Toledo	- 1 -	4	5	1.0-4	-	-	-	-	-	-
at Virginia       -DNP-         at Boston College       -DNP-         Duke       -DNP-         at Georgia Tech       -DNP-         at Giorgia Tech       -DNP-         Pitt       -DNP-         Wisconsin       -DNP-         Totals       1       7       8       1.5-5       -       -       -       -       -         Popponent       Solo       Ast       Total       TFL       Sacks       FF       FF-Yds       Int-Yds       QBH       PBU         Bethune-Cookman       1       2       -       -       -       -       -       -         Toledo       -       2       2       -       -       -       -       -       -         at Florida State       -       2       2       -       -       -       -       -         Syracuse       -       -       -       -       -       -       -       -       -         Virginia Tech       -       -       -       -       -       -       -       -       -       -         Virginia       -       -       -       -       -       -       <	Savannah State at Toledo FIU	- 1 -	4 1	5 1	1.0-4	- - -DNP-	-	- -	- -	-	-
at Boston College       -DNP-         Duke       -DNP-         at Georgia Tech       -DNP-         at Virginia Tech       -DNP-         at Virginia Tech       -DNP-         Pitt       -DNP-         Wisconsin       -DNP-         Totals       1       7       8       1.5-5       -       -       -       -       -         Popponent       Solo       Ast       Total       TFL       Sacks       FF       FR-Yds       Int-Yds       QBH       PBU         Bethune-Cookman       1       1       2       -       -       -       -       -       -         Toledo       -       2       2       -       -       -       -       -       -         at Florida State       -       -       -       -       -       -       -       -         Syracuse       - <t< td=""><td>Savannah State at Toledo FIU North Carolina</td><td>- 1 -</td><td>4 1</td><td>5 1</td><td>1.0-4</td><td>- - -DNP- -</td><td>-</td><td>-</td><td>- - -</td><td>-</td><td>-</td></t<>	Savannah State at Toledo FIU North Carolina	- 1 -	4 1	5 1	1.0-4	- - -DNP- -	-	-	- - -	-	-
Duke       -DNP-         at Georgia Tech       -DNP-         at Virginia Tech       -DNP-         at Virginia Tech       -DNP-         Pitt       -DNP-         Wisconsin       -DNP-         Totals       1       7       8       1.5.5       -       -       -       -       -         2017*       -DNP-       -DNP-       -	Savannah State at Toledo FIU North Carolina Florida State	- 1 -	4 1	5 1	1.0-4	- -DNP- - -DNP-	-	-	- - -	-	-
at Georgia Tech       -DNP-         at Virginia Tech       -DNP-         Pitt       -DNP-         Wisconsin       -DNP-         Totals       1       7       8       1.5-5       -       -       -       -       -         2017*	Savannah State at Toledo FIU North Carolina Florida State at Virginia	-	4 1	5 1	1.0-4	- -DNP- - -DNP- -DNP-	-	-	-	-	-
-DNP-         Pitt       -DNP-         Wisconsin       -DNP-         Totals       1       7       8       1.5-5       -	Savannah State at Toledo FIU North Carolina Florida State at Virginia at Boston Colleg	-	4 1	5 1	1.0-4	- -DNP- - -DNP- -DNP- -DNP-	-	-	-	-	-
Pitt         -DNP- -DNP-           Wisconsin         1         7         8         1.5-5         - </td <td>Savannah State at Toledo FIU North Carolina Florida State at Virginia at Boston Colleg Duke</td> <td>- - e</td> <td>4 1</td> <td>5 1</td> <td>1.0-4</td> <td>- -DNP- -DNP- -DNP- -DNP- -DNP- -DNP-</td> <td>-</td> <td>-</td> <td>-</td> <td>-</td> <td>-</td>	Savannah State at Toledo FIU North Carolina Florida State at Virginia at Boston Colleg Duke	- - e	4 1	5 1	1.0-4	- -DNP- -DNP- -DNP- -DNP- -DNP- -DNP-	-	-	-	-	-
Wisconsin        DNP-           Totals         1         7         8         1.5-5         -	Savannah State at Toledo FIU North Carolina Florida State at Virginia at Boston Colleg Duke at Georgia Tech	- - e	4 1	5 1	1.0-4	- -DNP- -DNP- -DNP- -DNP- -DNP- -DNP- -DNP-	-	-	-	-	-
Totals         1         7         8         1.5-5         -         1         1         2         2         2         -         -         -         -         -         -         -         -         -         -         -         -         -         -         -         -	Savannah State at Toledo FIU North Carolina Florida State at Virginia at Boston Colleg Duke at Georgia Tech at Virginia Tech	- - e	4 1	5 1	1.0-4	- -DNP- -DNP- -DNP- -DNP- -DNP- -DNP- -DNP- -DNP-	-	-	-	-	-
2017*         Solo         Ast         Total         TFL         Sacks         FF         FR-Yds         Int-Yds         OBH         PBU           Bethune-Cookman         1         1         2         - <t< td=""><td>Savannah State at Toledo FIU North Carolina Florida State at Virginia at Boston Colleg Duke at Georgia Tech at Virginia Tech Pitt</td><td>- - e</td><td>4 1</td><td>5 1</td><td>1.0-4</td><td>- -DNP- -DNP- -DNP- -DNP- -DNP- -DNP- -DNP- -DNP- -DNP-</td><td>-</td><td>-</td><td>-</td><td>-</td><td>-</td></t<>	Savannah State at Toledo FIU North Carolina Florida State at Virginia at Boston Colleg Duke at Georgia Tech at Virginia Tech Pitt	- - e	4 1	5 1	1.0-4	- -DNP- -DNP- -DNP- -DNP- -DNP- -DNP- -DNP- -DNP- -DNP-	-	-	-	-	-
Opponent         Solo         Ast         Total         TFL         Sacks         FF         FR-Yds         Int-Yds         OBH         PBU           Bethune-Cookman         1         1         2         -	Savannah State at Toledo FIU North Carolina Florida State at Virginia at Boston Colleg Duke at Georgia Tech at Virginia Tech Pitt Wisconsin	- - e	4 1 2	5 1 2	1.0-4 0.5-1 -	- DNP- - DNP- - DNP- - DNP- - DNP- - DNP- - DNP- - DNP- - DNP- - DNP-	-	-	-	-	-
Bethune-Cookman       1       1       2       -	Savannah State at Toledo FIU North Carolina Florida State at Virginia at Boston Colleg Duke at Georgia Tech Pitt Wisconsin <b>Totals</b>	- - e	4 1 2	5 1 2	1.0-4 0.5-1 -	- DNP- - DNP- - DNP- - DNP- - DNP- - DNP- - DNP- - DNP- - DNP- - DNP-	- - -	-	-	-	-
Toledo       - <td>Savannah State at Toledo FIU North Carolina Florida State at Virginia at Boston Colleg Duke at Georgia Tech at Virginia Tech Pitt Wisconsin Totals 2017*</td> <td>- e 1</td> <td>4 1 2 <b>7</b></td> <td>5 1 2 <b>8</b></td> <td>1.0-4 0.5-1 - <b>1.5-5</b></td> <td>-DNP- -DNP- -DNP- -DNP- -DNP- -DNP- -DNP- -DNP- -DNP- -DNP-</td> <td>•</td> <td></td> <td>-</td> <td>-</td> <td>-</td>	Savannah State at Toledo FIU North Carolina Florida State at Virginia at Boston Colleg Duke at Georgia Tech at Virginia Tech Pitt Wisconsin Totals 2017*	- e 1	4 1 2 <b>7</b>	5 1 2 <b>8</b>	1.0-4 0.5-1 - <b>1.5-5</b>	-DNP- -DNP- -DNP- -DNP- -DNP- -DNP- -DNP- -DNP- -DNP- -DNP-	•		-	-	-
at Duke       -       2       2       - </td <td>Savannah State at Toledo FIU North Carolina Florida State at Virginia at Boston Colleg Duke at Georgia Tech at Virginia Tech Pitt Wisconsin Totals 2017* Opponent</td> <td>- e 1 Solo</td> <td>4 1 2 7 Ast</td> <td>5 1 2 <b>8</b> Total</td> <td>1.0-4 0.5-1 - <b>1.5-5</b></td> <td>-DNP- -DNP- -DNP- -DNP- -DNP- -DNP- -DNP- -DNP- -DNP- -DNP-</td> <td>•</td> <td></td> <td>- - - - - - - - - - - - - - - - - - -</td> <td>- - - - 0.00000000000000000000000000000</td> <td>-</td>	Savannah State at Toledo FIU North Carolina Florida State at Virginia at Boston Colleg Duke at Georgia Tech at Virginia Tech Pitt Wisconsin Totals 2017* Opponent	- e 1 Solo	4 1 2 7 Ast	5 1 2 <b>8</b> Total	1.0-4 0.5-1 - <b>1.5-5</b>	-DNP- -DNP- -DNP- -DNP- -DNP- -DNP- -DNP- -DNP- -DNP- -DNP-	•		- - - - - - - - - - - - - - - - - - -	- - - - 0.00000000000000000000000000000	-
at Florida State       -	Savannah State at Toledo FIU North Carolina Florida State at Virginia at Boston Colleg Duke at Georgia Tech at Virginia Tech Pitt Wisconsin Totals 2017* Opponent	- e 1 Solo	4 1 2 7 Ast	5 1 2 <b>8</b> Total	1.0-4 0.5-1 - <b>1.5-5</b>	-DNP- -DNP- -DNP- -DNP- -DNP- -DNP- -DNP- -DNP- -DNP- -DNP-	•		- - - - - - - - - - - - - - - - - - -	- - - - - - 0BH	-
Georgia Tech       - <t< td=""><td>Savannah State at Toledo FIU North Carolina Florida State at Virginia at Boston Colleg Duke at Georgia Tech at Virginia Tech Pitt Wisconsin <b>Totals</b> <b>2017*</b> <b>Opponent</b> Bethune-Cookman Toledo</td><td>- e 1 Solo</td><td>4 1 2 7 Ast 1 -</td><td>5 1 2 <b>8</b> Total 2 -</td><td>1.0-4 0.5-1 - <b>1.5-5</b></td><td>-DNP- -DNP- -DNP- -DNP- -DNP- -DNP- -DNP- -DNP- -DNP- -DNP-</td><td>•</td><td></td><td>- - - - - - - - - - - -</td><td>- - - - - - - - - - - - - - - - - - -</td><td>-</td></t<>	Savannah State at Toledo FIU North Carolina Florida State at Virginia at Boston Colleg Duke at Georgia Tech at Virginia Tech Pitt Wisconsin <b>Totals</b> <b>2017*</b> <b>Opponent</b> Bethune-Cookman Toledo	- e 1 Solo	4 1 2 7 Ast 1 -	5 1 2 <b>8</b> Total 2 -	1.0-4 0.5-1 - <b>1.5-5</b>	-DNP- -DNP- -DNP- -DNP- -DNP- -DNP- -DNP- -DNP- -DNP- -DNP-	•		- - - - - - - - - - - -	- - - - - - - - - - - - - - - - - - -	-
Syracuse       -<	Savannah State at Toledo FIU North Carolina Florida State at Virginia at Boston Colleg Duke at Georgia Tech Pitt Wisconsin Totals 2017* Opponent Bethune-Cookman Toledo at Duke	- e 1 <u>1</u> 1 -	4 1 2 7 Ast 1 -	5 1 2 <b>8</b> Total 2 -	1.0-4 0.5-1 - <b>1.5-5</b>	-DNP- -DNP- -DNP- -DNP- -DNP- -DNP- -DNP- -DNP- -DNP- -DNP-	•		- - - - - - - - - - - - - -	- - - - - - - - - - - - - - -	-
at North Carolina -       -	Savannah State at Toledo FIU North Carolina Florida State at Virginia at Boston Colleg Duke at Georgia Tech at Virginia Tech Pitt Wisconsin Totals 2017* Opponent Bethune-Cookman Toledo at Duke at Florida State	- e 1 <u>1</u> 1 -	4 1 2 7 Ast 1 2	5 1 2 <b>8</b> <b>Total</b> 2 2	1.0-4 0.5-1 - <b>1.5-5</b>	-DNP- -DNP- -DNP- -DNP- -DNP- -DNP- -DNP- -DNP- -DNP- -DNP-	•		- - - - - - - - - - - - - - - -	- - - - - - - - - - - - - - - - - -	-
Virginia Tech         -DNP-           Notre Dame         - </td <td>Savannah State at Toledo FIU North Carolina Florida State at Virginia at Boston Colleg Duke at Georgia Tech at Virginia Tech Pitt Wisconsin Totals 2017* Opponent Bethune-Cookman Toledo at Duke at Florida State Georgia Tech</td> <td>- e 1 <u>50lo</u> 1 - -</td> <td>4 1 2 7 Ast 1 2</td> <td>5 1 2 <b>8</b> <b>Total</b> 2 2</td> <td>1.0-4 0.5-1 - <b>1.5-5</b></td> <td>-DNP- -DNP- -DNP- -DNP- -DNP- -DNP- -DNP- -DNP- -DNP- -DNP-</td> <td>•</td> <td></td> <td>- - - - - - - - - - - - - - - - - - -</td> <td>- - - - - - - - - - - - - - - - -</td> <td>-</td>	Savannah State at Toledo FIU North Carolina Florida State at Virginia at Boston Colleg Duke at Georgia Tech at Virginia Tech Pitt Wisconsin Totals 2017* Opponent Bethune-Cookman Toledo at Duke at Florida State Georgia Tech	- e 1 <u>50lo</u> 1 - -	4 1 2 7 Ast 1 2	5 1 2 <b>8</b> <b>Total</b> 2 2	1.0-4 0.5-1 - <b>1.5-5</b>	-DNP- -DNP- -DNP- -DNP- -DNP- -DNP- -DNP- -DNP- -DNP- -DNP-	•		- - - - - - - - - - - - - - - - - - -	- - - - - - - - - - - - - - - - -	-
Notre Dame         -	Savannah State at Toledo FIU North Carolina Florida State at Virginia at Boston Colleg Duke at Georgia Tech at Virginia Tech Pitt Wisconsin Totals 2017* Opponent Bethune-Cookman Toledo at Duke at Florida State Georgia Tech Syracuse	- e 1 <u>50lo</u> 1 - - - -	4 1 2 7 Ast 1 2	5 1 2 <b>8</b> <b>Total</b> 2 2	1.0-4 0.5-1 - <b>1.5-5</b>	-DNP- -DNP- -DNP- -DNP- -DNP- -DNP- -DNP- -DNP- -DNP- -DNP-	•		- - - - - - - - - - - - - - - - - - -	- - - - - - - - - - - - - - - - - - -	-
Virginia       -<	Savannah State at Toledo FIU North Carolina Florida State at Virginia at Boston Colleg Duke at Georgia Tech at Virginia Tech Pitt Wisconsin Totals 2017* Opponent Bethune-Cookman Toledo at Duke at Florida State Georgia Tech Syracuse	- e 1 <u>50lo</u> 1 - - - -	4 1 2 7 Ast 1 2	5 1 2 <b>8</b> <b>Total</b> 2 2	1.0-4 0.5-1 - <b>1.5-5</b>	- DNP- - DNP- 	•		- - - - - - - - - - - - - - - - - - -	- - - - - - - - - - - - - - - - - - -	-
at Pittsburgh	Savannah State at Toledo FIU North Carolina Florida State at Virginia at Boston Colleg Duke at Georgia Tech at Virginia Tech Pitt Wisconsin <b>Totals</b> <b>2017*</b> <b>Opponent</b> Bethune-Cookman Toledo at Duke at Florida State Georgia Tech Syracuse at North Carolina	- e 1 <u>50lo</u> 1 - - - -	4 1 2 7 Ast 1 2	5 1 2 <b>8</b> <b>Total</b> 2 2	1.0-4 0.5-1 - <b>1.5-5</b>	- DNP- - DNP- 	•		- - - - - - - - - - - - - - - - - - -	- - - - - - - - - - - - - - - - - - -	-
Clemson         -         2         2         - </td <td>Savannah State at Toledo FIU North Carolina Florida State at Virginia at Boston Colleg Duke at Georgia Tech at Virginia Tech Pitt <u>Wisconsin</u> Totals 2017* <u>Opponent</u> Bethune-Cookman Toledo at Duke at Florida State Georgia Tech Syracuse at North Carolina Virginia Tech</td> <td>- e 1 <u>50lo</u> 1 - - - -</td> <td>4 1 2 7 Ast 1 2</td> <td>5 1 2 <b>8</b> <b>Total</b> 2 2</td> <td>1.0-4 0.5-1 - <b>1.5-5</b></td> <td>- -DNP- -DNP- -DNP- -DNP- -DNP- -DNP- -DNP- -DNP- - - - - - - - - - - - - - - - - - -</td> <td>•</td> <td></td> <td>- - - - - - - - - - - - - - - - - - -</td> <td>- - - - - - - - - - - - - - - - - - -</td> <td>-</td>	Savannah State at Toledo FIU North Carolina Florida State at Virginia at Boston Colleg Duke at Georgia Tech at Virginia Tech Pitt <u>Wisconsin</u> Totals 2017* <u>Opponent</u> Bethune-Cookman Toledo at Duke at Florida State Georgia Tech Syracuse at North Carolina Virginia Tech	- e 1 <u>50lo</u> 1 - - - -	4 1 2 7 Ast 1 2	5 1 2 <b>8</b> <b>Total</b> 2 2	1.0-4 0.5-1 - <b>1.5-5</b>	- -DNP- -DNP- -DNP- -DNP- -DNP- -DNP- -DNP- -DNP- - - - - - - - - - - - - - - - - - -	•		- - - - - - - - - - - - - - - - - - -	- - - - - - - - - - - - - - - - - - -	-
Clemson         -         2         2         - </td <td>Savannah State at Toledo FIU North Carolina Florida State at Virginia at Boston Colleg Duke at Georgia Tech at Virginia Tech Pitt Wisconsin Totals 2017* Opponent Sethune-Cockman Toledo at Duke at Florida State Georgia Tech Syracuse at North Carolina Virginia Tech Notre Dame</td> <td>- e 1 <u>50lo</u> 1 - - - -</td> <td>4 1 2 7 Ast 1 2</td> <td>5 1 2 <b>8</b> <b>Total</b> 2 2</td> <td>1.0-4 0.5-1 - <b>1.5-5</b></td> <td>- DNP- - DNP- - DNP- - DNP- - DNP- - DNP- - DNP- - DNP- - DNP-          -</td> <td>•</td> <td></td> <td>- - - - - - - - - - - - - - - - - - -</td> <td>- - - - - - - - - - - - - - - - - - -</td> <td>-</td>	Savannah State at Toledo FIU North Carolina Florida State at Virginia at Boston Colleg Duke at Georgia Tech at Virginia Tech Pitt Wisconsin Totals 2017* Opponent Sethune-Cockman Toledo at Duke at Florida State Georgia Tech Syracuse at North Carolina Virginia Tech Notre Dame	- e 1 <u>50lo</u> 1 - - - -	4 1 2 7 Ast 1 2	5 1 2 <b>8</b> <b>Total</b> 2 2	1.0-4 0.5-1 - <b>1.5-5</b>	- DNP- - DNP- - DNP- - DNP- - DNP- - DNP- - DNP- - DNP- - DNP-          -	•		- - - - - - - - - - - - - - - - - - -	- - - - - - - - - - - - - - - - - - -	-
	Savannah State at Toledo FIU North Carolina Florida State at Virginia at Boston Colleg Duke at Georgia Tech at Virginia Tech Pitt Wisconsin Totals 2017* Opponent Bethune-Cookman Toledo at Duke at Florida State Georgia Tech Syracuse at North Carolina Virginia Tech Notre Dame Virginia	- e 1 <u>50lo</u> 1 - - - -	4 1 2 7 Ast 1 2	5 1 2 <b>8</b> <b>Total</b> 2 2	1.0-4 0.5-1 - <b>1.5-5</b>	- DNP- - DNP- - DNP- - DNP- - DNP- - DNP- - DNP- - DNP- - DNP-          -	•		- - - - - - - - - - - - - - - - - - -	- - - - - - - - - - - - - - - - - - -	-
Totals - 6 6	Savannah State at Toledo FIU North Carolina Florida State at Virginia at Boston Colleg Duke at Georgia Tech at Virginia Tech Pitt Wisconsin Totals 2017* Opponent Bethune-Cookman Toledo at Duke at Florida State Georgia Tech Syracuse at North Carolina Virginia Tech Notre Dame Virginia at Pittsburgh	- e 1 Solo 1 - - - - - - - - - -	4 1 2 7 Ast 1 2 - - - - - - - - - -	5 1 2 <b>8</b> <b>Total</b> 2 - - - - - - - - - - - - - - - - - -	1.0-4 0.5-1 - <b>1.5-5</b>	- DNP- - DNP- - DNP- - DNP- - DNP- - DNP- - DNP- - DNP- - DNP-          -	•		- - - - - - - - - - - - - - - - - - -	- - - - - - - - - - - - - - - - - - -	-
	Savannah State at Toledo FIU North Carolina Florida State at Virginia at Boston Colleg Duke at Georgia Tech at Virginia Tech Pitt Wisconsin Totals 2017* Opponent Subar State Georgia Tech Syracuse at Florida State Georgia Tech Notre Dame Virginia at Pittsburgh Clemson Wisconsin	- e 1 3 - - - - - - - - - - - - -	4 1 2 <b>Ast</b> 1 - - - - - 2 1	5 1 2 <b>8</b> <b>Total</b> 2 - 2 - - - - - - - 2 1	1.0-4 0.5-1 - <b>1.5-5</b>	- DNP- - DNP- - DNP- - DNP- - DNP- - DNP- - DNP- - DNP- - DNP-          -	•		- - - - - - - - - - - - - - - - - - -	- - - - - - - - - - - - - - - - - - -	-



#### **CAREER NOTES & RECORDS**

Appeared in 47 of 51 career games ... team active leader in tackles (208), which ranks No. 8 among B1G active defenders ... tied for the team lead with 10 career takeaways (2 interceptions, 5 forced fumbles, and 3 fumble recoveries) ... made first career start in 2020 season opener against Penn State ... three-time team captain (2020-22) ... third three-time captain in Indiana history with **Antwaan Randle EI** (1999-2001) and **Emmett King** (1895-97)... honorable mention All-Big Ten (2020) ... 100-plus hours of community service in high school.

#### 2022 SEASON

**Season:** Started five games ... 54 tackles through the first five games are the most in a season at IU since at least 2005 ... 10 total pressures ranks No. 10 among B1G linebackers in 2022.

Illinois (9/2): Logged first career double-digit tackle game with 12 stops ... three tackles went for loss or no gain ... Added a solo sack of Tommy DeVito on the games first drive ... Recovered a first-quarter fumble ... Logged two tackles on the goal line stand in the fourth quarter. Idaho (9/10): Tallied seven tackles ... also recorded a quarterback hit and pass breakup. Western Kentucky (9/17): Made 13 tackles for his second career double-digit tackle game ... 11 tackles came within five yards of the line of scrimmage ... forced a fumble in the fourth quarter that led to an IU field goal. at Cincinnat (9/24): Made 11 tackles for third career game with double-digit tackles... at Nebraska (10/1): Recorded 11 tackles and 1.5 tackle for loss ... third straight game in double digits for tackles ... combined with Louis Moore on a second-quarter sack in the end zone that resulted in a fumble recovery in the end zone by Myles Jackson for an IU touchdown ... had a solo tackle for loss in the first quarter.

#### **CAM JONES' CAREER STATS**

	GP/GS	Solo	Ast	Ttl	TFL	Sacks	FF	FR-Yds	Int-Yds	QBH	PBU
2018	11/-	15	5	20	-	-	2	1-0	1-0	1	1
2019	12/-	23	12	35	4.5-17	2.0-12	1	-	1-44	2	2
2020	8/7	24	11	35	4.0-16	3.0-15	-	-	-	4	3
2021	11/11	43	21	64	2.0-9	1.0-6	1	1-0	-	-	2
2022	5/5	24	30	54	3.5-15	1.5-7	1	1-0	-	2	1
Totals	47/23	130	78	208	14.0-57	7.5-40	5	3-0	2-44	9	9

**NOTES:** Has one career touchdown on an interception return against UConn (9/21/18).

### CAM JONES' CAREER GAME-BY-GAME

2022

2022										
Opponent	Solo	Ast	Total	TFL	Sacks	FF	FR-Yds	Int-Yds	QBH	PBU
Illinois	6	6	12	1.0-7	1.0-7	-	1-0	-	1	-
Idaho	2	5	7	-	-	-	-	-	1	1
Western Ky.	7	6	13	1.0-6	-	1	-	-	-	-
at Cincinnati	3	8	11	-	-	-	-	-	-	-
at Nebraska	6	5	11	1.5-2	0.5-0	-	-	-	-	-
Michigan				-D	NP (Inju	ry)-				
Totals	24	30	54	3.0-15	1.0-7	-	1-0	-	2	1
2021										
Opponent	Solo	Ast	Total	TFL	Sacks	FF	FR-Yds	Int-Yds	QBH	PBU
at lowa	2	1	3	-	-	1	1-0	-	-	-
Idaho	3	2	5	1.0-6	1.0-6	-	-	-	-	-
Cincinnati	4	2	6	-	-	-	-	-	-	1
at Western K	y. 4	2	6	1.03	-	-	-	-	-	-
at Penn State	5	2	7	-	-	-	-	-	-	-
Michigan Stat	te 5	3	8	-	-	-	-	-	-	1
Ohio State	4	-	4	-	-	-	-	-	-	-
at Maryland	4	2	6	-	-	-	-	-	-	-
at Michigan	1	3	4	-	-	-	-	-	-	-
Rutgers				-DI	NP (IIIne	ss)-				
Minnesota	6	2	8	-	-	-	-	-	-	-
at Purdue	5	2	7	-	-	-	-	-	-	-
Totals	38	19	57	2.0-9	1.0-6	1	1-0	-	-	2

2020										
Opponent	Solo	Ast	Total	TFL	Sacks	FF	FR-Yds	Int-Yds	QBH	PBU
Penn State	6	1	7	1.0-1	-	-	-	-	-	-
at Rutgers	2	1	3	1.0-9	1.0-9	-	-	-	1	1
Michigan	2	-	2	-	-	-	-	-	1	-
at Michigan St		1	1	-	-	-	-	-	-	-
at Ohio State	3	3	6	1.0-2	1.0-2	-	-	-	-	-
Maryland	3	3	6	-	-	-	-	-	2	-
at Wisconsin	4	1	5	-	-	-	-	-	-	1
vs. Ole Miss	4	1	5	1.0-4	1.0-4	-	-	-	-	1
Totals	24	11	35	4.0-16	3.0-15	-	-	-	4	3
2019										
Opponent	Solo	Ast	Total	TFL	Sacks	FF	FR-Yds	Int-Yds	QBH	PBU
vs. Ball State	3	3	6	-	-	-	-	-	1	1
Eastern Illinois	;				-DNP-					
Ohio State	-	-	-	-	-	-	-	-	-	-
Connecticut	3	1	4	1.0-3	-	-	-	1-44	-	1
at Michigan St	. 3	1	4	-	-	-	-	-	-	-
Rutgers	6	-	6	2.0-12	2.0-12	-	-	-	1	-
at Maryland	2	-	2	-	-	-	-	-	-	-
at Nebraska	1	2	3	-	-	-	-	-	-	-
Northwestern	1	1	2	1.0-2	-	1	-	-	-	-
at Penn State	1	1	2	-	-	-	-	-	-	-
Michigan	-	1	1	-	-	-	-	-	-	-
at Purdue	2	1	3	0.5-0	-	-	-	-	-	-
vs. Tennessee	9 1	1	2	-	-	-	-	-	-	-
Totals	23	12	35	4.5-17	2.0-12	1	-	1-44	2	2
2018										
Opponent	Solo	Ast	Total	TFL	Sacks	FF	FR-Yds	Int-Yds	QBH	PBU
at FIU	1	1	2	-	-	-	-	-	-	-
Virginia	-	-	-	-	-	-	-	-	-	-
Ball State	2	-	2	-	-	-	-	-	-	-
Michigan State	ə 3	-	3	-	-	1	-	1-0	-	-
at Rutgers					-DNP-					
at Ohio State	-	-	-	-	-	-	1-0	-	1	-
lowa	3	-	3	-	-	-	-	-	-	-
Penn State	-	-	-	-	-	-	-	-	-	-
at Minnesota	2	3	5	-	-	1	-	-	-	1
Maryland	2	1	3	-	-	-	-	-	-	-
at Michigan	1	0	1	-	-	-	-	-	-	-
Purdue	1	0	1	-	-	-	-	-	-	-
Totals	15	5	20	-	-	2	1-0	1-0	1	1



# 112FR DL || 6-6 || 265 || FR.-R

VALPARAISO, IND.



#### **2022 SEASON**

Season: Appeared in four games ... seen time on special teams ... made collegiate debut against Western Kentucky (9/17) ... one of 22 student-athletes to make collegiate debut in 2022.

Western Kentucky (9/17): Appeared on special teams in collegiate debut.

#### JONES' CAREER STATS

	GP/GS	Solo	Ast	Ttl	TFL	Sacks	FF	FR-Yds	nt-Yds	OBH	PBU
2022	4/-	-	-	-	-	-	-	-	-	-	-
Totals	4/-	-	-	-	-	-	-	-	-	-	-

#### JONES' CAREER GAME-BY-GAME

2022										
Opponent	Solo	Ast	Total	TFL	Sacks	FF I	FR-Yds	Int-Yds	QBH	PBU
Illinois					-DNP-					
Idaho					-DNP-					
Western Ky.	-	-	-	-	-	-	-	-	-	-
at Cincinnati	-	-	-	-	-	-	_	-	-	-

Western Ky.	-	-	-	-	-	-	-	-	-	-
at Cincinnati	-	-	-	-	-	-	-	-	-	-
at Nebraska	-	-	-	-	-	-	-	-	-	-
Michigan	-	-	-	-	-	-	-	-	-	-
Totals	-	-	-	-	-	-	-	-	-	-



#### **CAREER NOTES & RECORDS**

Appeared in 21 career games with 19 starts ... 17 starts are at left guard ... redshirted his initial year on campus ... named IU's Offensive Newcomer of the Year in 2020 ... selected to the All-USA Pennsylvania team and Pittsburgh Post-Gazette WPIAL Player of the Year as a senior ... led the team to the 2017 state championship.

#### **2022 SEASON**

Season: Started all six games ... made first career start at center at Nebraska (10/1) after 17 career starts at left guard ... Tied for most snaps played among offensive linemen in the Big Ten and No. 8 in the FBS (491) with teammate Luke Haggard.

Illinois (9/2): Protected Connor Bazelak to the tune of 330 yards passing. Idaho (9/10): Helped the offense pile up 436 yards of total offense, including 239 yards rushing ... part of an offensive line that did not allow a sack ... PFF charted one total pressure allowed, which tied for the fewest among Power 5 programs in Week 2 ... Paved the way for three different rushers to score touchdowns (Josh Henderson, Donaven McCulley, Shaun Shivers) ... protected Connor Bazelak in his eighth career multi-touchdown pass game. Western Kentucky (9/17): Played all 90 snaps ... protected quarterback Connor Bazelak as he threw for 364 yards and two touchdowns ... helped the offense gain 484 yards of total offense.



#### **2022 SEASON**

Season: Appeared in five games with one start ... made first career start against Michigan (10/8).

Idaho (9/10): Made two tackles. Western Kentucky (9/17): Made two stops. at Nebraska (10/1): Recorded two tackles. Michigan (10/8): Made first career start ... recorded three tackles ... had one pass breakup.

#### **KEYS' CAREER STATS**

	GP/GS	Solo	Ast	Ttl	TFL	Sacks	FF	FR-Yds	Int-Yds	QBH	PBU
2020	3/-	-	-	-	-	-	-	-	-	-	-
2021	2/-	-	-	-	-	-	-	-	-	-	-
2022	5/1	5	4	9	-	-	-	-	-	-	-
Totals	10/1	5	4	9	-	-	-	-	-	-	-

#### **KEYS' CAREER GAME-BY-GAME**

2022										
Opponent	Solo	Ast	Total	TFL	Sacks	FF	FR-Yds	Int-Yds	QBH	PBU
Illinois					-DNP-					
Idaho	1	1	2	-	-	-	-	-	-	-
Western Ky.	1	1	2	-	-	-	-	-	-	-
at Cincinnati	-	-	-	-	-	-	-	-	-	-
at Nebraska	2	-	2	-	-	-	-	-	-	-
Michigan	1	2	3	-	-	-		-	-	1
Totals	5	4	9	-	-	-	-	-	-	1
2021										
Opponent	Solo	Ast	Total	TFL	Sacks	FF	FR-Yds	Int-Yds	QBH	PBU
at lowa	-	-	-	-	-	-		-	-	-
Idaho	-	-	-	-	-	-	-	-	-	-
Cincinnati				-D	NP (Inju	ry)-				
at Western Ky	/.			-D	NP (Inju	ry)-				
at Penn State				-D	NP (Inju	ry)-				
Michigan Stat	е			-D	NP (Inju	ry)-				
Ohio State				-D	NP (Inju	ry)-				
at Maryland				-D	NP (Inju	ry)-				
at Michigan					NP (Inju					
Rutgers				-D	NP (Inju	ry)-				
Minnesota				-D	NP (Inju	ry)-				
at Purdue				-D	NP (Inju	ry)-				
Totals	-	-	-	-	-	-	-	-	-	-



2020										
Opponent	Solo	Ast	Total	TFL	Sacks	FF I	FR-Yds	Int-Yds	QBH	PBU
Penn State					-DNP-					
at Rutgers					-DNP-					
Michigan					-DNP-					
at Michigan St	t.				-DNP-					
at Ohio State	-	-	-	-	-	-	-	-	-	-
Maryland	-	-	-	-	-	-	-	-	-	-
at Wisconsin					-DNP-					
vs. Ole Miss	-	-	-	-	-	-	-	-	-	-
Totals	-	-	-	-	-	-	-	-	-	-



#### **2022 SEASON**

Season: Appeared in one game.

Idaho (9/10): Appeared on offense in the fourth quarter.



#### 2022 SEASON

Season: Appeared in five games ... one of 16 transfer student-athletes to make IU debut in 2022 ... one of 22 student-athletes to make collegiate debut in 2022.

Illinois (9/2): Made four tackles in first career collegiate appearance. Michigan (10/8): Had one tackle

#### LANIER'S CAREER STATS (\* - at Alabama)

	GP/GS	Solo	Ast	Ttl	TFL	Sacks	FF	FR-Yds	Int-Yds	QBH	PBU
2021*					-DN	IP (Redsl	nirt)-				
2022	5/-	3	2	5	-	-	-	-	-	-	-
IU	5/-	3	2	5	-	-	-	-	-	-	-
Totals	5/-	3	2	5	-	-	-	-	-	-	-

#### LANIER'S CAREER GAME-BY-GAME

2022
------

Opponent	Solo	Ast	Total	TFL	Sacks	FF	FR-Yds	Int-Yds	QBH	PBU
Illinois	3	1	4	-	-	-	-	-	-	-
Idaho	-	-	-	-	-	-	-	-	-	-
Western Ky.					-DNP-					
at Cincinnati	-	-	-	-	-	-	-	-	-	-
at Nebraska	-	-	-	-	-	-	-	-	-	-
Michigan	-	1	1	-	-	-	-	-	-	-
Totals	3	2	5	-	-	-	-	-	-	-



#### **2022 SEASON**

Season: Appeared in five games ... made first-career appearance against Idaho (9/10) ... one of 22 student-athletes to make collegiate debut in 2022 ... one of eight true freshmen to debut in 2022.

Idaho (9/10): Totaled four carries for 16 yards ... returned one kick for 38 yards. Western Kentucky (9/17): Caught first career pass for seven yards ... returned one kick for 20 yards. at Cincinnati (9/24): Made one catch for one yard ... returned one kickoff for 12 yards. at Nebraska (10/1): Rushed three times for 39 yards ... long run of 34 yards came in the second quarter ... returned one kickoff for 21 yards. Michigan (10/8): Rushed four times for 45 yards ... long run of 39 yards came in the second quarter ... caught three balls for 20 yards ... returned one kick for 20 yards.

#### J. LUCAS' CAREER STATS - RUSHING

	GP/GS	Car	Yds	YPC	YPG	TD	Long High
2022	5/-	11	100	9.1	20.0	-	39-MICH 45-MICH
Totals	5/-	11	112	9.1	20.0	-	39-MICH 45-MICH

#### J. LUCAS' CAREER STATS - RECEIVING

	GP/GS	Rec	Yds	YPC	YPG	TD	Long	High
2022	5/-	5	28	5.6	5.6	-	7-2x	20-MICH
Totals	5/-	5	28	5.6	5.6	-	7-2x	20-MICH

#### J. LUCAS' CAREER STATS - KICK RETURNING

	GP/GS	Ret	Yds	YPR	YPG	TD	Long	High
2022	5/-	5	111	22.2	22.2	-	38-IDA	38-IDA
Totals	5/-	5	111	22.2	22.2	-	38-IDA	38-IDA

#### J. LUCAS' CAREER GAME-BY-GAME

			_		_							
2022		Receiving				Ki	Kick Returns					
Opponent	No.	Yds	TD	Lg	No.	Yds	TD	Lg	No.	Yds	TD	Lg
Illinois						-DNP	-					
Idaho	4	16	-	5	-	-	-	-	1	38	-	38
Western Ky.	-	-	-	-	1	7	-	7	1	20	-	20
at Cincinnati	-	-	-	-	1	1	-	1	1	12	-	12
at Nebraska	3	39	-	34	-	-	-	-	1	21	-	21
Michigan	4	45	-	39	3	20	-	7	1	20	-	20
Totals	11	100	-	39	5	28	-	7	5	111	-	38



### ICK LUCAS JR. DL || 6-3 || 322 || JR.-R PRATTVILLE. ALA.

#### **CAREER NOTES & RECORDS**

Appeared in 17 career games, with 11 coming at Ole Miss (2019-21).

#### **2022 SEASON**

Season: Appeared in all six games ... one of 16 transfer student-athletes to make IU debut in 2022.

Illinois (9/2): Logged two tackles. Idaho (9/10): Made one stop. at Nebraska (10/1): Had one tackle. Michigan (10/8): Recorded two tackles.

#### P. LUCAS' CAREER STATS (\* - at Ole Miss)

	GP/GS	Solo	Ast	Ttl	TFL	Sacks	FF	FR-Yds	Int-Yds	s QBH	PBU
2019*	4/-	-	-	-	-	-	-	-	-	-	-
2020*	7/-	1	1	2	-	-	-	-	-	-	-
2021*						-DNP-					
2022	6/-	5	1	6	-	-	-	-	-	-	-
IU	6/-	5	1	6	-	-	-	-	-	-	-

2022	6/-	5	1	6	-	-	-	-	-	-	-
IU	6/-	5	1	6	-	-	-	-	-	-	-
Totals	17/-	6	2	8	-	-	-	-	-	-	-

#### P. LUCAS' CAREER GAME-BY-GAME (\* - at Ole Miss) 2022

Opponent	Solo	Ast	Total	TFL	Sacks	FF	FR-Yds	Int-Yds	QBH	PBU
Illinois	1	1	2	-	-	-	-	-	-	-
Idaho	1	-	1	-	-	-	-	-	-	-
Western Ky.	-	-	-	-	-	-	-	-	-	-
at Cincinnati	-	-	-	-	-	-	-	-	-	-
at Nebraska	1	-	1	-	-	-	-	-	-	-
Michigan	2	-	2	-	-	-	-	-	-	-
Totals	5	1	6	-	-	-	-	-	-	-





2020*										
Opponent	Solo	Ast	Total	TFL	Sacks	FF	FR-Yds	Int-Yds	QBH	PBU
Florida	-	-	-	-	-	-	-	-	-	-
at Kentucky	-	-	-	-	-	-	-	-	-	-
at Alabama	-	-	-	-	-	-	-	-	-	-
at Arkansas	-	-	-	-	-	-	-	-	-	-
Auburn					-DNP-					
at Vanderbilt	1	1	2	-	-	-	-	-	-	-
South Carolina		-	-	-	-	-	-	-	-	-
Mississippi Sta	te				-DNP-					
at LSU	-	-	-	-	-	-	-	-	-	-
Indiana					-DNP-					
Totals	1	1	2	-	-	-	-	-	-	-
2019*										
Opponent	Solo	Ast	Total	TFL	Sacks	FF	FR-Yds	Int-Yds	QBH	PBU
Opponent at Memphis	Solo	Ast	Total	TFL	Sacks -DNP-	FF	FR-Yds	Int-Yds	QBH	PBU
	Solo_	Ast	<u>Total</u>			<u>FF</u>	FR-Yds	Int-Yds	<u>QBH</u>	PBU
at Memphis	-	<u>Ast</u> _	<u>Total</u> - -			-	FR-Yds - -	Int-Yds - -	<u>QBH</u> - -	<u>-</u>
at Memphis Arkansas	-	<u>Ast</u> - -	<u>Total</u> - -			- - -	FR-Yds - - -	Int-Yds - - -	<u>QBH</u> - - -	<u>PBU</u> - -
at Memphis Arkansas Southeastern L	-	<u>Ast</u> - - - -	<u>Total</u> - - -			- FF   	FR-Yds - - - -	<u>Int-Yds</u> - - -	<u>OBH</u> - - - -	<u>PBU</u> - - -
at Memphis Arkansas Southeastern L Cal	-	<u>Ast</u> - - -	<u>Total</u> - - -	- - -		- - -	FR-Yds - - - -	<u>Int-Yds</u> - - - -	<u>OBH</u> - - - -	- - - - -
at Memphis Arkansas Southeastern L Cal at Alabama	-	<u>Ast</u> - - -	<u>Total</u> - - -	- - - -	-DNP- - - - -	- - - - - -	<u>FR-Yds</u> - - -	<u>Int-Yds</u> - - -	<u>OBH</u> - - -	<u>PBU</u> - - -
at Memphis Arkansas Southeastern L Cal at Alabama Vanderbilt	-	<u>Ast</u> - - -	<u>Total</u> - - - -	- - - -D -D	-DNP- - - - - NP (injur	- - - - - - - - - - - - - - - - - - -	<u>FR-Yds</u> - - - -	<u>Int-Yds</u> - - - -	<u>OBH</u> - - - -	<u>PBU</u> - - -
at Memphis Arkansas Southeastern L Cal at Alabama Vanderbilt at Missouri	-	<u>Ast</u> - - -	<u>Total</u> - - - -	- - - - - - - - - - - - - -	-DNP- - - - - DNP (injur DNP (injur DNP (injur	- - - - - - - - - - - - - - - - - - -	<u>FR-Yds</u> - - - -	<u>Int-Yds</u> - - - -	<u>OBH</u> - - - -	<u>PBU</u> - - -
at Memphis Arkansas Southeastern L Cal at Alabama Vanderbilt at Missouri Texas A&M	- .a -	<u>Ast</u> - - -	<u>Total</u> - - - -	- - - - - - - - - - - - - -	-DNP- - - - DNP (injur DNP (injur DNP (injur	- - - - - - - - - - - - - - - - - - -	FR-Yds - - - -	<u>Int-Yds</u> - - - -	<u>OBH</u> - - -	PBU - - - -
at Memphis Arkansas Southeastern L Cal at Alabama Vanderbilt at Missouri Texas A&M at Auburn	- .a -	<u>Ast</u> - - -	<u>Total</u> - - -	- - - - - - - - - - - - - - - - - - -	-DNP- - - - DNP (injur DNP (injur DNP (injur DNP (injur DNP (injur	- - - - - - - - - - - - - - - - - - -	FR-Yds - - - -	<u>Int-Yds</u> - - - -	<u>OBH</u> - - -	PBU - - - -
at Memphis Arkansas Southeastern L Cal at Alabama Vanderbilt at Missouri Texas A&M at Auburn New Mexico S	- .a - -	<u>Ast</u> - - -	<u>Total</u> - - -	- - - - - - - - - - - - - - - - - - -	-DNP- - - - NP (injur NP (injur NP (injur NP (injur	- - - - - - - - - - - - - - - - - - -	<u>FR-Yds</u> - - - -	<u>Int-Yds</u> - - - -	<u>OBH</u> - - -	
at Memphis Arkansas Southeastern L Cal at Alabama Vanderbilt at Missouri Texas A&M at Auburn New Mexico S LSU	- .a - -	<u>Ast</u> - - - -	<u>Total</u> - - - -	- - - - - - - - - - - - - - - - - - -	-DNP- - - - DNP (injur DNP (injur DNP (injur DNP (injur DNP (injur	- - - - - - - - - - - - - - - - - - -	FR-Yds - - - - -	<u>Int-Yds</u> - - - -	<u>OBH</u> - - - -	PBU - - - -



OL || 6-5 || 282 || FR. AUSTIN, TEXAS



2021

#### 2022 SEASON

**Season:** Appeared in one game ... made collegiate debut against Idaho (9/10) ... one of 22 student-athletes to make collegiate debut in 2022 ... one of eight true freshmen to debut in 2022.

Idaho (9/10): Played snaps at left tackle.



#### **CAREER NOTES & RECORDS**

Appeared in 46 of 51 career games since arriving on campus, including 26 straight between 2018-21 ... ranks second on the team in career tackles (182) ... three of four career interceptions have come against Michigan (2020, 2021 & 2022 ... earned the nickname "Monster" as an 8-year old defensive end when he knocked a quarterback's helmet off on a sack.

#### 2022 SEASON

Season: Started all six games.

Illinois (9/2): Recorded six tackles. Idaho (9/10): Made four stops. Western Kentucky (9/17): Logged six tackles ... added one pass breakup. at Cincinnati (9/24): Recorded three tackles ... tallied a first-quarter tackle for loss in coverage. at Nebraska (10/1): Made three stops. Michigan (10/8): Logged nine tackles ... grabbed an interception in the end zone off a tipped ball from Bradley Jennings Jr. in the third quarter ... made fourth down, two-yard tackle for loss at the end of the first half.

#### De. MATTHEWS' CAREER STATS

	GP/GS	Solo	Ast	Ttl	TFL	Sacks	FF	FR-Yds	Int-Yds	QBH	PBU
2018	10/0	13	7	20	1.0-2	-	-	1-0	1-0	-	1
2019	13/6	26	11	37	-	-	-	-	-	-	2
2020	8/8	26	14	40	2.0-6	1.0-3	-	-	1-24	1	6
2021	9/9	31	24	55	4.0-10	1.0-3	-	-	1-19	-	4
2022	6/6	19	12	31	2.0-3	-	-	-	1-0	-	1
Totals	46/29	114	68	182	9.0-21	2.0-6	-	1-0	4-43	1	14

#### De. MATTHEWS' CAREER GAME-BY-GAME

ŝ	202	2
1	Opp	

022									
pponent	Solo	Ast	Total	TFL	Sacks	FF FR-Yds	Int-Yds	QBH	PBU

Totals	19	12	31	2.0-3	-	-	-	1-0	-	1
Michigan	8	1	9	1.0-2	-	-	-	1-0	-	-
at Nebraska	2	1	3	-	-	-	-	-	-	-
at Cincinnati	1	2	3	1.0-1	-	-	-	-	-	-
Western Ky.	2	4	6	-	-	-	-	-	-	1
Idaho	3	1	4	-	-	-	-	-	-	-
Illinois	3	3	6	-	-	-	-	-	-	-

Opponent S	Solo	Ast	Total	TFL	Sacks	FF	FR-Yds	Int-Yds	QBH	PBU
at lowa	-	-	-	-	-	-	-	-	-	-
Idaho				-D	NP (Inju	ry)-				
Cincinnati				-D	NP (Inju	ry)-				
at Western Ky.	3	5	8	1.0-1	-	-	-	-	-	1
at Penn State	3	4	7	-	-	-	-	-	-	-
Michigan State	4	4	8	105	-	-	-	-	-	-
Ohio State	2	-	2	-	-	-	-	-	-	1
at Maryland	10	2	12	1.0-1	-	-	-	-	-	-
at Michigan	2	5	7	-	-	-	-	1-19	-	-
Rutgers	4	2	6	1.0-3	1.0-3	-	-	-	-	
Minnesota	2	2	4	-	-	-	-	-	-	2
at Purdue	2	2	-		-DNP-					2
Totals	31	24	55	4.0-10	1.0-3	-	-	1-19	-	4
2020										
Opponent S	Solo		Total	TFL	Sacks	FF	FR-Yds	Int-Yds	QBH	PBU
Penn State	5	3	8	1.0-3	1.0-3	-	-	-	-	2
at Rutgers	4	2	6	-	-	-	-	-	-	1
Michigan	5	-	5	1.0-3	-	-	-	1-24	-	1
at Michigan St.	1	1	2	-	-	-	-	-	-	1
at Ohio State	-	3	3	-	-	-	-	-	-	-
Maryland	3	1	4	-	-	-	-	-	-	1
at Wisconsin	4	2	6	-	-	-	-	-	-	-
vs. Ole Miss	4	2	6	-	-	_	_	-	-	-
Totals	26	14	40	2.0-6	1.0-3	-	-	1-24	-	7
2019										
Opponent 3	Solo	Ast	Total	TFL	Sacks	FF	FR-Yds	Int-Yds	QBH	PBU
vs. Ball State	6	3	9	-	-	-	-	-	-	-
Eastern Illinois	1	-	1	-	-	-	-	-	-	-
Ohio State	3	-	3	-	-	-	-	-	-	-
Connecticut	3	-	3	-	-	-	-	-	-	-
at Michigan St.		1	1	-		-	-	-	-	
Rutgers	1	1	2	_	_	_	_	_	_	_
at Maryland	2	-	2	_	_	_	_	_	_	_
at Nebraska	1	2	3	-	-	-	-	-	-	-
Northwestern	1	2	2	-	-	-	-	-	-	-
	•			-	-	-	-	-	-	-
at Penn State	-	1	1	-	-	-	-	-	-	-
Michigan	1	-	1	-	-	-	-	-	-	-
at Purdue	6	-	6	-	-	-	-	-	-	-
vs. Tennessee	1	2	3	-	-	-	-	-	-	2
Totals	26	11	37	-	-	-	-	-	-	2
2018	Solo	∆ct	Total	TFL	Sacks	FF	FR-Vde	Int-Yds	OBH	PBU
Opponent 0	2010		-		Guona		1-0	-	-	
	-	-		-						
at FIU				-	-	-	1-0			
at FIU Virginia	2	1	3	-	-	-	-	-	-	-
at FIU Virginia Ball State	2 2	1 1	3 3	-	-	-	-	-	-	-
at FIU Virginia Ball State Michigan State	2 2	1 1 -	3 3 -	- - -	-	-	- - -	- -	- -	- - 1
at FIU Virginia Ball State Michigan State at Rutgers	2 2 - 3	1 1 - 2	3 3 - 5		-	-	- - - -	- - -	- - -	- - 1 -
at FIU Virginia Ball State Michigan State at Rutgers at Ohio State	2 2	1 1 -	3 3 -			-	- - - -	- -	- - -	- - 1 -
at FIU Virginia Ball State Michigan State at Rutgers at Ohio State Penn State	2 2 - 3	1 1 - 2	3 - 5 1	- - -	- - - - - -DNP-	-	- - - -	- - -	-	- 1 -
at FIU Virginia Ball State Michigan State at Rutgers at Ohio State	2 2 - 3	1 1 - 2	3 3 - 5	-	- - - - - -DNP- -	-	- - - - -	- - -	-	- 1 - -
at FIU Virginia Ball State Michigan State at Rutgers at Ohio State Penn State	2 2 - 3 -	1 1 - 2 1	3 - 5 1		- - - - - - - - - - - - - - - -	-	- - - - - -	- - -	-	- 1 - -
at FIU Virginia Ball State Michigan State at Rutgers at Ohio State Penn State at Minnesota Maryland	2 2 - 3 - 1	1 - 2 1	3 - 5 1	-	- - - - - - DNP- - - -	-	- - - - - -	- - -	-	- 1 - - -
at FIU Virginia Ball State Michigan State at Rutgers at Ohio State Penn State at Minnesota	2 2 3 - 1	1 - 2 1 -	3 - 5 1 1	- - - - - - - 1.0-2	- - - - - - - - - - - - - - - - -	-	- - - - - - -	- - -	-	- 1



#### **CAREER NOTES & RECORDS**

Paul Hornung Award preseason watch list ... transferred from Florida State prior to the 2021 season ... did not play during the 2020 season and missed final eight games of the 2021 due to injury ... appeared in 41 career games with 21 starts, including 35 appearances and 16 starts at Florida State ... among the FSU all-time leaders in put return yardage (No. 10; 582) ... holds two of the top four single-game punt return yardage marks ... earned interdisciplinary social sciences degree from Florida State.

#### 2022 SEASON

 $\ensuremath{\textbf{Season:}}$  Started four games ... missed two games due to injury (at Nebraska, Michigan).

**Illinois (9/2):** Logged third career 100-yard receiving game and second as a Hoosier ... tallied seven catches for 109 yards and one touchdown ... five of seven catches went for a first down or touchdown ... caught four passes on the go-ahead fourth-quarter drive for 35 yards ... also recorded one tackle. **Idaho (9/10):** Caught three balls for 51 yards and one touchdown ... caught a 26-yard touchdown score in the third quarter ... all three receptions went for 10-plus yards. **Western Kentucky (9/17):** Caught five passes for 41 yards ... returned one punt for four yards. **at Cincinnati (9/24):** Made two catches ... returned one punt for 10 yards.



	GP/GS	Car	Yds	YPC	YPG	TD	Long	High
2017*	11/-	-	-	-	-	-	-	-
2018*	12/6	2	-	-	-	-	9-SAM	9-SAM
2019*	12/10	4	18	4.5	1.5	-	10-BOIS	10-BOIS
2020*				-DNP-				
2021	4/4	2	28	14.0	7.0	1	14-CIN	28-CIN
2022	4/4	1	-	-	-	-	-	-
IU	8/8	3	28	9.3	3.5	1	14-CIN	28-CIN
Totals	43/24	9	46	5.1	1.1	1	14-CIN	28-CIN

D.J. MATTHEWS JR.'S CAREER STATS - RECEIVING (\* - at Florida State)

	GP/GS	Rec	Yds	YPR	YPG	TD	Long	High
2017*	11/-	6	72	12.0	6.5	1	27-USM	37-USM
2018*	12/6	42	382	9.1	31.8	1	31-NCST	133-NCST
2019*	12/10	36	355	9.9	29.5	3	60-BC	80-BC
2020*				-DNP-				
2021	4/4	13	165	12.6	41.2	-	44-IDA	120-CIN
2022	4/4	17	198	11.6	49.5	2	52-ILL	109-ILL
IU	8/8	30	363	12.1	45.4	2	52-ILL	120-CIN
Totals	43/24	114	1,172	10.3	27.3	7	60-BC	133-NCST

D.J. MATTHEWS JR.'S CAREER STATS - PUNT RETURNS (\* - at Florida State)

	GP/GS	Ret	Yds	YPR	YPG	TD	Long	High
2017*	11/-	18	200	11.1	18.1	-	47-UF	138-UF
2018*	12/6	19	257	13.5	21.4	1	74-MIA	145-MIA
2019*	12/10	19	125	6.6	10.4	-	26-ULM	32-ULM
2020*				-DNP-				
2021	4/4	4	83	20.8	20.8	1	81-IDA	83-IDA
2022	4/4	3	17	8.5	5.7	-	13-IDA	13-IDA
IU	8/8	7	93	13.2	11.6	1	81-IDA	83-IDA
Totals	43/24	63	679	10.7	15.7	2	81-IDA	145-MIA

**NOTES:** Is 1-of-3 passing for 25 yards in his career ... lone completion came against Florida in 2019 ... has five career tackles.

#### D.J. MATTHEWS JR.'S CAREER GAME-BY-GAME (\* - at Florida State)

D.J. MATTH	EV	IS J	R. S	S CA	KEEK (	JAIV	E-E	SY-GA		- at Fl	orida	a State)
2022		Rush			F	Recei	ving			nt Re		
Opponent	No.	Yds.	TD	Lg	No.	Yds	TD	Lg	No.	Yds	TD	Lg
Illinois	-	-	-	-	7	109	1	52	-	-	-	-
Idaho	-	-	-	-	3	51	1	26	-	-	-	-
Western Ky.	1	-	-	-	5	41	-	13	1	4	-	4
at Cincinnati	-	-	-	-	2	(-3)	-	1	1	10	-	10
at Nebraska						NP (Ir						
Michigan						NP (Ir				~ -		
Totals	1	-	-	-	17	198	2	52	3	27	-	13
2021		Rush				Recei				nt Re		
Opponent	No.	Yds	TD	Lg		Yds	TD	Lg	No.	Yds	TD	Lg
at lowa	-	-	-	-	2	9	-	5	-	-	-	-
Idaho	-	-	-	-	4	21	-	10	3	83	1	81
Cincinnati	2	28	1	14	5	120	-	44	-	-	-	-
at Western Ky.	-	-	-	-	2	15	-	16	1	-	-	-
at Penn State					-D	NP (Ir	njury	)-				
Michigan State					-D	NP (Ir	niurv	)-				
Ohio State						NP (Ir						
at Maryalnd						NP (Ir						
at Michigan						NP (Ir						
Rutgers						NP (Ir						
Minnesota						NP (Ir						
at Purdue						NP (Ir						
Totals	2	28	1	14	13	165	-	44	4	83	1	81
2019*	-	Rush	ina			Recei	din a		D	nt Re		
Opponent	No	Yds		Lq		Yds		Lg		Yds		Lg
Boise State	110.	10		10	4	19		14	1	22		22
ULM	2	2	-	2	7	47	-	18	2	32	-	26
	2	2	-	Z		-DNP		18	Z	32	-	20
at Virginia						- · · ·			0			
Louisville	-	-	-	-	3	44	-	24	3	14	-	11
NC State	-	-	-	-	2	27	-	22	4	24	-	9
at Clemson	-	-	-	-	3	26	-	18	1	9	-	9
at Wake Forest	-	-	-	-	3	27	-	10	1	8	-	8
Syracuse	-	-	-	-	3	39	-	19	-	-	-	-
Miami (Fla.)	1	6	-	6	4	24	-	8	-	-	-	-
at Boston College	- (	-	-	-	3	80	1	60	1	10	-	10
Alabama State	-	-	-	-	1	12	1	12	3	8	-	8
at Florida	-	-	-	-	3	10	-	12	-	-	-	-
vs. Arizona State	ə -	-	-	-	-	-	-	-	3	18	-	-
Totals	4	18	-	10	36	355	3	60	19	125	-	26
				-			-		-	-		-

2018*		Rush				Recei				nt Re		
Opponent		Yds				Yds			INO.	Yds	טו	
Virginia Tech Samford	- 1	- 9	-	-	-	- 32	-	- 17	-	-	-	-
	I	-	-	9	5		-			8 1	-	8
at Syracuse	-	-	-	-	2	30	-	25	1		-	1
Northern III.	1	(-9)	-	-	3	23	-	11	3	26	-	15
at Louisville	-	-	-	-	2	33	-	19	2	32	-	32
at Miami (Fla.)	-	-	-	-	5	15	-	19	5	145	1	74
Wake Forest	-	-	-	-	5	40	-	18	4	42	-	27
Clemson	-	-	-	-	-	-	-	-	2	(-6)	-	-
at NC State	-	-	-	-	10	133	1	31	-	-	-	-
at Notre Dame	-	-	-	-	4	31	-	14	-	-	-	-
Boston College	-	-	-	-	3	37	-	21	1	9	-	9
Florida	-	-	-	-	2	6	-	3	-	-	-	-
Totals	2	-	-	9	42	382	1	31	19	257	1	74
2017*						Recei			Pu	nt Re	etur	ns
Opponent					No.	Yds	TD	La	No.	Yds	TD	La
vs. Alabama						-DNP	-	-3				
vs. Alabama NC State							-					
vs. Alabama NC State at Wake Forest					-	-DNP	-	-3	-	-	-	-
vs. Alabama NC State at Wake Forest Miami (Fla.)					-	-DNP -DNP - -	-	-	-	-	-	-
vs. Alabama NC State at Wake Forest					- - 1	-DNP	-	- <u>-</u> - 12	- - -	-	- - -	- - -
vs. Alabama NC State at Wake Forest Miami (Fla.)					-	-DNP -DNP - -		-	- - -	-	- - -	
vs. Alabama NC State at Wake Forest Miami (Fla.) at Duke Louisville at Boston College	Ð				-	-DNP -DNP - -		-	- - - 2	- - - (-4)	- - -	
vs. Alabama NC State at Wake Forest Miami (Fla.) at Duke Louisville	9				-	-DNP -DNP - -		-	- - - 2 3	- - -	- - -	
vs. Alabama NC State at Wake Forest Miami (Fla.) at Duke Louisville at Boston College	Ð				-	-DNP -DNP - -		-	-	- - - (-4)	- - -	
vs. Alabama NC State at Wake Forest Miami (Fla.) at Duke Louisville at Boston College Syracuse	Ð				-	-DNP -DNP - -		-	3	- - - (-4) 11	- - - -	- - - - 15
vs. Alabama NC State at Wake Forest Miami (Fla.) at Duke Louisville at Boston College Syracuse at Clemson Delaware State at Florida	Ð				- - 1 - - - -	-DNP -DNP - -		-	3 2 5 2	- - (-4) 11 11 138 6		- - - 15 6
vs. Alabama NC State at Wake Forest Miami (Fla.) at Duke Louisville at Boston College Syracuse at Clemson Delaware State	Ð				-	-DNP -DNP - 12 - - - - -		-	3 2 5	- - (-4) 11 138		- - - 15 6 47
vs. Alabama NC State at Wake Forest Miami (Fla.) at Duke Louisville at Boston College Syracuse at Clemson Delaware State at Florida					- - - - - 2 3	-DNP -DNP - 12 - - - - 23 37		- - - - - - 14 27	3 2 5 2	- - (-4) 11 11 138 6		- - - 15 6 47 3
vs. Alabama NC State at Wake Forest Miami (Fla.) at Duke Louisville at Boston College Syracuse at Clemson Delaware State at Florida ULM					- - - - - - 2	-DNP -DNP - 12 - - - - - 23		- - 12 - - - - - 14	3 2 5 2 3	- - (-4) 11 138 6 38		- - - 15 6 47 3 24



### DONAVEN MCCULLEY WR || 6-5 || 210 || SO. INDIANAPOLIS, IND.

#### **CAREER NOTES & RECORDS**

Moved from quarterback to wide receiver during spring practice in 2022 ... made first career reception against Illinois (9/2/22) ... made first career start at quarterback on the road against Maryland (10/30/21) and accounted for a pair of touchdown passes ... third true freshman quarterback in Indiana history to start a game (*Tre Roberson*, 2011; *Zander Diamont*, 2014) and the sixth to see game action (*Tim Clifford*, 1977; *Nate Sudfeld*, 2012; *Michael Penix Jr.*, 2018).

#### 2022 SEASON

Season: Appeared in all six games.

Illinois (9/2): Made one catch for one yard. Idaho (9/10): Caught one ball for 15 yards ... rushed once for four yards and a touchdown ... one of three Hoosiers to rush for a touchdown. Western Kentucky (9/17): Recorded two catches for 53 yards ... caught game-tying two-point conversion in the fourth quarter ... first reception of the game went for 48 yards. at Cincinnati (9/24): Made two catches for 16 yards ... rushed one time for one yard. at Nebraska (10/1): Rushed one time for no gain. Michigan (10/8): Caught three passes for 18 yards ... rushed one for no gain

#### McCULLEY'S CAREER STATS - RECEIVING

	GP/GS	Rec	Yds	YPR	YPG	TD	Long	High
2021	7/4	-	-	-	-	-	-	-
2022	6/-	9	103	11.4	17.2	-	48-WKU	53-WKU
Totals	13/4	9	103	11.4	7.9	-	48-WKU	53-WKU

#### McCULLEY'S CAREER STATS - RUSHING

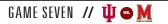
				•	•		•		
	GP/GS	Car	Yds	YPC	YPG	TD	Long	High	
2021	7/4	64	135	2.1	19.3	2	24-MICH	37-MICH	
2022	6/-	4	5	1.3	0.8	1	4-IDA	4-IDA	
Totals	13/4	68	140	2.1	10.8	3	24-MICH	37-MICH	

#### McCULLEY'S CAREER STATS - PASSING

	GP/GS	Comp	Att	TD	INT	Yds	YPG	Long	High
2021	7/4	35	82	2	2	475	79.2	52-UMD	242-UMD
2022	6/-	-	-	-	-	-	-	-	-
Totals	13/4	35	82	2	2	475	36.5	52-UMD	242-UMD

#### McCULLEY'S GAME-BY-GAME

2022	1	Rush	ning		F	Receiv	ving	
Opponent	No.	Yds	TD	Lg	No.	Yds	TD	Lg
Illinois	-	-	-	-	1	1	-	1
Idaho	1	4	1	4	1	15	-	15
Western Ky.	-	-	-	-	2	53	-	48
at Cincinnati	1	1	-	1	2	16	-	10
at Nebraska	1	-	-	-	-	-	-	-
Michigan	1	-	-	-	3	18	-	7
Totals	4	5	1	4	9	103	-	48



2021		Rush	ing	
Opponent	No.	Yds	TD	Lg
at lowa		-	DNF	D_
Idaho		-	DNF	<b>&gt;_</b>
Cincinnati		-	DNF	<b>&gt;_</b>
at Western Ky.		-	DNF	D_
at Penn State		-	DNF	<b>&gt;_</b>
Michigan State	2	8	-	5
Ohio State	11	9	-	15
at Maryland	11	4	-	14
at Michigan	14	37	-	24
Rutgers	10	7	-	11
Minnesota	15	68	1	19
at Purdue	1	2	1	2
Totals	64	135	2	24

#### McCULLEY'S GAME-BY-GAME - PASSING

2	00	1
~	U۷	<u> </u>

2021								
Opponent	Comp	Att	TD	INT	Pct.	Yds	Lg	
at lowa				-DNP-				
Idaho				-DNP-				
Cincinnati				-DNP-				
at Western Ky.				-DNP-				
at Penn State				-DNP-				
Michigan State		-	-	-	-	-	-	
Ohio State	1	6	-	-	.166	30	30	
at Maryland	14	25	2	-	.560	242	52	
at Michigan	10	24	-	-	.417	88	20	
Rutgers	7	20	-	-	.350	98	46	
Minnesota	3	7	-	2	.428	17	7	
at Purdue	-	-	-	-	-	-	-	
Totals	35	82	2	2	.427	475	52	



### DASAN MCCULLOUGH OLB || 6-5 || 225 || FR. **BLOOMINGTON, IND.**

#### **2022 SEASON**

Awards: Named On3 Midseason True Freshman All-American ... Tabbed one of 24/7sports.com's Top True Freshman following week one (9/6).

Season: Appeared in six games with one start ... made first career start against Idaho (9/10) ... made collegiate debut versus Illinois (9/2) ... one of 22 student-athletes to make collegiate debut in 2022 ... one of eight true freshmen to debut in 2022.

Illinois (9/2): Totaled six tackles with 0.5 tackles for loss ... Tied for Big Ten lead and No. 2 among Power 5 freshmen in total tackles during week one ... first career tackle came on special teams ... combined with JH Tevis on a fourth-quarter tackle for loss. Idaho (9/10): Made five tackles and recorded 2.0 sacks in first-career start ... all five tackles went for a loss or no gain ... combined with Aaron Casey on a second-quarter sack ... collected a solo quarterback takedown in the second quarter ... started the third quarter with a combined sack on third down with Bryant Fitzgerald ... tied for the national lead among true freshmen with 2.0 sacks in week two ... graded as the highest rated pass rusher among true freshmen in week two per Pro Football Focus. Western Kentucky (9/17): Made three tackles ... caught the quarterback for a loss of nine on a first-quarter sack. at Cincinnati (9/24): Tallied one quarterback hurry ... played limited snaps due to illness. at Nebraska (10/1): Made five tackles ... recorded a 13-yard sack in the first quarter. Michigan (10/8): Tallied six tackles ... combined with Myles Jackson on a 2-yard TFL in the third quarter.

#### McCULLOUGH'S CAREER STATS

	GP/GS	Solo	Ast	Ttl	TFL	Sacks	FF	FR-Yds	Int-Yds	овн	PBU
2022	6/1	15	10	25	5.0-36	4.0-33	-	-	-	2	-
Totals	6/1	15	10	25	5.0-36	4.0-33	-	-	-	2	-
							_				

#### McCULLOUGH'S CAREER GAME-BY-GAME 2022

LVLL										
Opponent	Solo	Ast	Total	TFL	Sacks	FF	FR-Yds	Int-Yds	QBH	PBU
Illinois	2	4	6	0.5-2	-	-	-	-	-	-
Idaho	3	2	5	2.0-11	2.0-11	-	-	-	1	-
Western Ky.	3	-	3	1.0-9	1.0-9	-	-	-	-	-
at Cincinnati	-	-	-	-	-	-	-	-	1	-
at Nebraska	4	1	5	1.0-13	1.0-13	-	-	-	-	-
Michigan	3	3	6	0.5-1	-	-	-	-	-	-
Totals	15	10	25	5.0-36	4.0-33	-	-	-	2	-




#### **2022 SEASON**

Season: Appeared in one game ... one of 22 student-athletes to make collegiate debut in 2022 ... one of eight true freshman to debut in 2022

Michigan (10/8): Played on special teams in collegiate debut.

#### MONDS' CAREER STATS





#### **2022 SEASON**

Season: Appeared in all six games ... one of 16 transfer student-athletes to make IU debut in 2022 ... one of 22 student-athletes to make collegiate debut in 2022.

Illinois (9/2): Made Indiana debut. Idaho (9/10): Made first career tackle. at Nebraska (10/1): Made two tackles ... combined with Cam Jones on a second-quarter sack and forced the fumble in the end zone that was picked up by Myles Jackson for an Indiana touchdown. Michigan (10/8): Recorded four tackles.

#### **MOORE'S CAREER STATS**

	GP/GS	Solo	Ast	Ttl	TFL	Sacks	FF	FR-Yds	Int-Yds	QBH	PBU
2022	6/-	5	2	7	0.5-10	0.5-10	1	-	-	-	-
Totals	6/-	5	2	7	0.5-10	0.5-10	1	-	-	-	-

#### **MOORE'S CAREER GAME-BY-GAME**

2022

#### Solo Ast Total TEL Sacks FE FR-Yds Int-Yds OBH PBU Opponent

Illinois	-	-	-	-	-	-	-	-	-	-
Idaho	-	1	1	-	-	-	-	-	-	-
Western Ky.	-	-	-	-	-	-	-	-	-	-
at Cincinnati	-	-	-	-	-	-	-	-	-	-
at Nebraska	2	-	2	0.5-10	0.5-10	1	-	-	-	-
Michigan	3	1	4	-	-	-	-	-	-	-
Totals	5	2	7	0.5-10	0.5-10	1	-	-	-	-





#### **CAREER NOTES & RECORDS**

Bednarik Award, Jim Thorpe Award and Bronko Nagurski Trophy preseason watch list ... the first Indiana cornerback to earn first-team All-America honors ... just the second cornerback in school history to achieve All-America status ... first Hoosier cornerback since 2007 to collect first-team All-Big Ten recognition in 2020 ... tied for the lead among active IU defenders with 10 career takeaways (4 interceptions, 4 forced fumbles, and 2 fumble recoveries) ... two-time All-Big Ten honoree (first team, 2020; honorable mention, 2019) ... tabbed Freshman All-America as a true freshman in 2019 ... Led the Big Ten with 13 pass breakups in 2019, a total that was No. 2 among freshmen and No. 11 overall in the FBS.

#### 2022 SEASON

Awards: Bednark Award preseason watch list.

#### Season: Started all six games.

Illinois (9/2): Made four tackles ... three of four tackles came in the fourth quarter ... forced a fourth-quarter fumble that was recovered by Illinois. Idaho (9/10): Had two stops. Western Kentucky (9/17): Made seven solo tackles. at Cincinnati (9/24): Made six tackles ... recorded first interception of the season on the opening drive of the second half. at Nebraska (10/1): Made five tackles ... recorded one pass breakup. Michigan (10/8): Recorded four tackles ... stopped Michigan for 5-yard loss on a solo tackle for loss in the first quarter.

#### **MULLEN'S CAREER STATS**

	GP/GS	Solo	Ast	Ttl	TFL	Sacks	FF	FR-Yds	Int-Yds	QBH	PBU
2019	13/8	25	4	29	3.5-5	-	2	2-0	-	-	13
2020	8/8	27	11	38	4.5-33	3.5-32	1	-	3-2	1	4
2021	7/4	16	3	19	-	-	-	-	-	-	3
2022	6/6	20	8	28	1.0-5	-	1	-	1-0	-	2
Totals	34/26	88	26	114	9.0-43	3.5-32	4	2-0	4-2	1	22

### MULLEN'S CAREER GAME-BY-GAME

2022										
Opponent	Solo	Ast	Total	TFL	Sacks	FF	FR-Yds	Int-Yds	QBH	PBU
Illinois	1	3	4	-	-	1	-	-	-	1
Idaho	1	1	2	-	-	-	-	-	-	-
Western Ky.	7	-	7	-	-	-	-	-	-	-
at Cincinnati	5	1	6	-	-	-	-	1-0	-	-
at Nebraska	3	2	5	-	-	-	-	-	-	1
Michigan	3	1	4	1.0-5	-	-	-	-	-	-
Totals	20	8	28	1.0-5	-	1	-	1-0	-	2
2021										
Opponent	Solo	Ast	Total	TFL	Sacks	FF	FR-Yds	Int-Yds	QBH	PBU
at lowa	3	-	3	-	-	-	-	-	-	-
Idaho	7	2	9	-	-	-	-	-	-	-
Cincinnati	4	-	4	-	-	-	-	-	-	-
at Western Ky	/. 1	1	2	-	-	-	-	-	-	3
at Penn State					NP (Inju					
Michigan Stat	е			-D	NP (Inju	ry)-				
Ohio State	-	-	-	-	-	-	-	-	-	-
at Maryland	1	-	1	-	-	-	-	-	-	-
at Michigan					NP (Inju					
Rutgers					NP (Inju					
Minnesota				-D	NP (Inju	ry)-				
at Purdue	-	-	-	-	-	-	-	-	-	-
Totals	16	3	19	-	-	-	-	-	-	3
2020										
Opponent			Total	TFL	Sacks	FF	FR-Yds	Int-Yds	QBH	PBU
Penn State	4	4	8	1.0-1	-	-	-	-	-	-
at Rutgers	5	2	7	2.5-24	2.5-24	-	-	-	-	-
Michigan	3	-	3	-	-	-	-	-	1	2
at Michigan S		1	3	-	-	-	-	2-2	-	-
at Ohio State	4	3	7	-	-	-	-	-	-	-
Maryland	4	-	4	-	-	-	-	1-0	-	-
at Wisconsin	3	1	4	1.0-8	1.0-8	1	-	-	-	2
vs. Ole Miss	2	-	2	-	-	-	-	-	-	-
Totals	27	11	38	4.5-33	3.5-32	1	-	3-2	1	4

2019 Opponent Solo Ast Total TFL Sacks FF FR-Yds Int-Yds QBH PBU vs. Ball State Eastern Illinois Ohio State 2 2 1.0-1 Connecticut 1 -1 -1 at Michigan St. 2 2 4 Rutaers at Maryland 2 2 at Nebraska 2 2 1 Northwestern 2 2 1-0 1 at Penn State Δ Δ 1 Michigan 1 2 1 at Purdue 6 2 8 2.5-4 1-0 4 1 vs. Tennessee 3



2-0

2

#### 2022 SEASON

25

29

4

3.5-5

Totals

Season: Appeared in all six games with two starts ... seen time on special teams ... made first career start at center against Western Kentucky (9/17).

Idaho (9/10): Made first career tackle. Western Kentucky (9/17): Made first collegiate start at center and played all 90 plays ... also played on special teams ... protected quarterback Connor Bazelak as he threw for 364 yards and two touchdowns ... helped the offense gain 484 yards of total offense. at Cincinnati (9/24): Started at center.



#### **CAREER NOTES & RECORDS**

Polynesian College Football Player of the Year preseason watch list ... first Hoosier from American Samoa since Pita Elisara (OL; 1998-99) ... born in New Zealand and lived there until 2008 ... moved to American Samoa in 2008 and Australia in 2015 ... played rugby, volleyball, and swam the 100m freestyle growing up.

#### 2022 SEASON

Season: Started all six games.

Illinois (9/2): Made one tackle. Idaho (9/10): Made one stop. Western Kentucky (9/17): Had two tackles. at Cincinnati (9/24): Made four tackles ... combined with Alfred Bryant for a second-quarter tackle for loss. Michigan (10/8): Logged two tackles ... made 1-yard tackle for loss in the second quarter.

#### NOFOAGATOTO'A'S CAREER STATS

	GP/GS	Solo	Ast	Ttl	TFL	Sacks	FF	FR-Yds	Int-Yds	QBH	PBU
2019	10/-	3	6	9	-	-	-	-	-	-	-
2020	8/2	5	7	12	1.0-1	-	-	-	-	-	1
2021	12/-	5	8	13	0.5-1	-	-	-	-	-	-
2022	6/6	4	6	10	1.0-1	-	-	-	-	-	-
Totals	35/8	18	28	46	2.5-3	-	-	-	-	-	1

### NOFOAGATOTO'A'S CAREER GAME-BY-GAME

2022										
Opponent	Solo	Ast	Total	TFL	Sacks	FF	FR-Yds	Int-Yds	QBH	PBU
Illinois	-	1	1	-	-	-	-	-	-	-
Idaho	1	-	1	-	-	-	-	-	-	-
Western Ky.	1	1	2	-	-	-	-	-	-	-
at Cincinnati	1	3	4	-	-	-	-	-	-	-
at Nebraska	-	-	-	-	-	-	-	-	-	-
Michigan	1	1	2	1.0-1	-	-	-	-	-	-
Totals	4	6	10	1.0-1	-	-	-	-	-	-

13



2021										
Opponent	Solo	Ast	Total	TFL	Sacks	FF	FR-Yds	Int-Yds	QBH	PBU
at lowa	-	-	-	-	-	-	-	-	-	-
Idaho	-	1	1	-	-	-	-	-	-	-
Cincinnati	-	-	-	-	-	-	-	-	-	-
at Western Ky.	-	-	-	-	-	-	-	-	-	-
at Penn State	-	1	1	0.5-1	-	-	-	-	-	-
Michigan State	- (	1	1	-	-	-	-	-	-	-
Ohio State	-	-	-	-	-	-	-	-	-	-
at Maryland	2	-	2	-	-	-	-	-	-	-
at Michigan	-	1	1	-	-	-	-	-	-	-
Rutgers	2	2	4	-	-	-	-	-	-	-
Minnesota	-	1	1	-	-	-	-	-	-	-
at Purdue	1	1	2	-	-	-	-	-	-	-
Totals	5	8	13	0.5-1	-	-	-	-	-	-
2020										
	Solo	Ast	Total	TFL	Sacks	FF	FR-Yds	Int-Yds	QBH	PBU
Penn State	2	-	2	1.0-1	-	-	-	-	-	-
at Rutgers	-	1	1	-	-	-	-	-	-	1
Michigan	-	-	_	-	-	-	-	-	-	-
at Michigan St.	-	1	1	-	-	-	-	-	-	-
at Ohio State	-	-	-	-	-	-	-	-	-	-
Maryland	1	-	1	-	-	-	-	-	-	-
at Wisconsin	1	3	4	-	-	-	-	-	-	-
vs. Ole Miss	1	2	3	-	-	-	-	-	-	-
Totals	5	7	12	1.0-1	-	-	-	-	-	1
2019										
	Solo	Δet	Total	TFL	Sacks	FF	FR-Yds	Int-Vds	OBH	PBU
vs. Ball State	0010	731	Total		-DNP-		111-103	int-rus	QDIT	100
Eastern Illinois			-		-	-			-	-
Ohio State					-DNP-					
Connecticut					-DNP-					
at Michigan St.	-				-				-	
Rutgers	. 1	_	1	-		_	_	_	-	-
at Maryland	-	_	-	-		_	_	_	-	-
at Nebraska			-		-	-			-	-
Northwestern	_	_	_	-	-	_	_	_	-	-
at Penn State	_	2	2						-	
Michigan	-	-	2	-	-		-	-	-	-
at Purdue	-	2	2	-	-		-	-	-	-
vs. Tennessee		2	3	-	-		-	-	-	-
Totals	3	6	9	-	-	-	-	-	-	-
	•	•	•							



DB || 5-11 || 176 || SR.-R HIALEAH, FLA.

#### 2022 Season

Season: Appeared in all six games with four starts.

**Illinois (9/2):** Tallied seven tackles ... logged first career forced fumble and fumble recovery on the same play in the third quarter ... Logged a tackle for loss on the forced fumble play. **Idaho (9/10):** Made one tackle. **Western Kentucky (9/17):** Totaled nine stops ... broke up a first-quarter pass in the end zone on fourth down ... recorded first career sack in the overtime period to force third-and-long ... forced a fumble on the sack in the overtime period, which was recovered by WKU. **at Nebraska (10/1):** Made four tackles ... tallied 2.0 sacks for first multi-sack game of his career ... logged a first-quarter sack also came on an intentianal grounding call ... added a quarterback hurry. **Michigan (10/8):** Posted two stops.

#### **PIERRE'S CAREER STATS**

	GP/GS	Solo	Ast	Ttl	TFL	Sacks	FF	FR-Yds	Int-Yds	QBH	PBU
2018	1/-	-	-	-	-	-	-	-	-	-	-
2019	10/-	3	3	6	0.5-2	-	-	-	-	-	-
2020	8/-	1	-	1	-	-	-	-	-	-	-
2021	12/6	30	6	36	2.0-5	-	-	-	1-0	1	4
2022	6/4	15	8	23	4.0-38	2.0-31	2	1-8	-	1	1
Totals	37/10	49	17	66	6.5-45	3.0-31	2	1-8	1-0	2	5

**NOTE:** Owns one career blocked punt (Idaho; 2021), which is credited as a 20-yard punt return.

#### PIERRE'S CAREER GAME-BY-GAME

2022										
Opponent	Solo	Ast	Total	TFL	Sacks	FF	FR-Yds	Int-Yds	QBH	PBU
Illinois	6	1	7	1.0-7	-	1	1-8	-	-	-
Idaho	-	1	1	-	-	-	-	-	-	-
Western Ky.	5	4	9	1.0-6	1.0-6	1	-	-	-	1
at Cincinnati	-	-	-	-	-	-	-	-	-	-
at Nebraska	3	1	4	2.0-25	2.0-25	-	-	-	1	-
Michigan	1	1	2	-	-	-	-	-	-	-
Totals	15	8	23	4.0-38	3.0-31	2	1-8	-	1	1

2021					<b>.</b> .					
Opponent		Ast	Total	TFL	Sacks	FF	FR-Yds	Int-Yds	QBH	PBU
at lowa	1	-	1	-	-	-	-	-	-	-
ldaho	1	1	2	-	-	-	-	-	-	-
Cincinnati	-	-	-	-	-	-	-	-	-	-
at Western Ky	r. 1	-	1	-	-	-	-	-	-	-
at Penn State	1	1	2	-	-	-	-	-	-	-
Michigan State	e 8	1	9	1.0-2	-	-	-	1-0	-	1
Ohio State	7	-	7	-	-	-	-	-	-	-
at Maryland	3	1	4	1.0-3	-	-	-	-	-	1
at Michigan	3	2	5	-	-	-	-	-	1	1
Rutgers	3	-	3	-	-	-	_	-	-	1
Minnesota	2	-	2	-	_	-	_	_	-	-
at Purdue	-	-	-		-	-		-	-	-
Totals	30	6	36	2.0-5				1-0	1	4
		Ũ		2.00					•	-
2020										
Opponent	Solo	Ast	Total	TFL-Yds	Sacks	FF	FR-Yds	Int-Yds	QBH	PBU
Penn State	-	-	-	-	-	-	-	-	-	-
at Rutgers	-	-	-	-	-	-	-	-	-	-
Michigan	1	-	1	-	-	-	-	-	-	-
at Michigan St	t	-	-	-	-	-	-	-	-	-
at Ohio State	-	-	-	-	-	-	-	-	-	-
Maryland	-	-	-	-	-	-	-	-	-	-
at Wisconsin	-	-	-	-	-	-	-	-	-	-
vs. Ole Miss	-	-	-	-	-	-	-	-	-	-
Totals	1	-	1	-	-	-	-	-	-	-
2019										
Opponent	Solo	Act	Total	TFL-Yds	Sacks	FF	FR-Vde	Int-Yds	ОВН	PBU
vs. Ball State	-	-	-	-	Jacks		-	-	-	
Eastern Illinois		2	2	0.5-2	_	_		_	_	-
Ohio State	- o	-	-	0.5-2						
Connecticut	-	-	-	-	-	-	-	-	-	-
		-	-	-	-	-	-	-	-	-
at Michigan St	t 1	-	-	-	-	-	-	-	-	-
Rutgers	I	-	I	-	-	-	-	-	-	-
at Maryland					-DNP-					
at Nebraska	-	-	-	-	-	-	-	-	-	-
Northwestern	1	1	2	-	-	-	-	-	-	-
at Penn State					-DNP-					
Michigan	-	-	-	-	-	-	-	-	-	-
at Purdue					-DNP-					
<u>vs. Tennessee</u>		-	-	-	-	-	-	-	-	-
Totals	3	3	6	0.5-2	-	-	-	-	-	-
2018										
Opponent	Solo	Ast	Total	TFL	Sacks	FF	FR-Yds	Int-Yds	QBH	PBU
at FIU					-DNP-					
Virginia					-DNP-					
Ball State					-DNP-					
Michigan State	۵				-DNP-					
at Rutgers	0				-DNP-					
at Ohio State					-DNP-					
lowa										
					-DNP-					
Penn State										
					-DNP-					
at Minnesota					-DNP-					
Maryland					-DNP- -DNP-					
Maryland at Michigan					-DNP-					
Maryland at Michigan <u>Purdue</u>	-	-	-	_	-DNP- -DNP- -DNP- -	_	-	-	-	-
Maryland at Michigan	-	-	-	-	-DNP- -DNP-	-	-	-	-	-



#### 2022 SEASON

2021

Season: Appeared in one game ... one of 16 transfer student-athletes to make IU debut in 2022 ... one of 22 student-athletes to make collegiate debut in 2022.

Idaho (9/10): Hit one kickoff for 65 yards and a touchback.



### GAME SEVEN // 🌵 👁 M



#### **2022 SEASON**

Season: Appeared in three games ... seen time on special teams.

at Cincinnati (9/24): Played on special teams in season debut.

#### **RAY'S CAREER STATS - RECEIVING**

	GP/GS	Rec	Yds	YPR	YPG	TD	Long	High
2020					-DNP-			
2021	5/-	-	-	-	-	-	-	-
2022	3/-	-	-	-	-	-	-	-
Totals	8/-	-	-	-	-	-		-



#### **2022 SEASON**

Totals

Awards: Semifinalist for the William V. Campbell trophy.

Season: Appeared in all six games with three starts ... made first-career start against Idaho (9/10).

Illinois (9/2): Recorded two tackles ... came up with first career sack on the final Illinois drive of the game to force a third-and-long. Idaho (9/10): Made first-career start ... recorded two tackles. Western Kentucky (9/17): Had one stop. at Cincinnati (9/24): Made one tackle. at Nebraska (10/1): Recorded one tackle. Michigan (10/8): Made two tackles.

#### **ROBBINS' CAREER STATS**

	GP/GS	Solo	Ast	Ttl	TFL	Sacks	FF	FR-Yds	Int-Yds	B OBH	PBU
2019	2/-	-	-	-	-	-	-	-	-	-	-
2020						-DNP-					
2021	12/-	2	2	4	1.0-2	-	-	-	-	-	-
2022	6/3	3	6	9	1.0-8	1.0-8	-	-	-	1	-
Totals	20/3	5	8	13	2.0-10	1.0-8	-	-	-	1	-

### **ROBBINS' CAREER GAME-BY-GAME**

2022										
Opponent		Ast	Total	TFL		FF	FR-Yds	Int-Yds	QBH	PBU
Illinois	2	-	2	1.0-8	1.0-8	-	-	-	-	-
Idaho	-	2	2	-	-	-	-	-	-	-
Western Ky.	-	1	1	-	-	-	-	-	-	-
at Cincinnati	-	1	1	-	-	-	-	-	1	-
at Nebraska	-	1	1	-	-	-	-	-	-	-
Michigan	1	1	2	-	-	-	-	-	-	-
Totals	3	6	9	1.0-8	1.0-8	-	-	-	1	-
2021										
Opponent	Solo	Ast	T otal	TFL	Sacks	FF	FR-Yds	Int-Yds	QBH	PBU
at lowa	-	-	-	-	-	-	-	-	-	-
Idaho	1	-	1	1.0-2	-	-	-	-	-	-
Cincinnati	-	-	-	-	-	-	-	-	-	-
at Western Ky	/	-	-	-	-	-	-	-	-	-
at Penn State	-	-	-	-	-	-	-	-	-	-
Michigan Stat	e -	-	-	-	-	-	-	-	-	-
Ohio State	-	-	-	-	-	-	-	-	-	-
at Maryland	-	1	1	-	-	-	-	-	-	-
at Michigan	1	1	2	-	-	-	-	-	-	-
Rutgers	-	-	-	-	-	-	-	-	-	-
Minnesota	-	-	-	-	-	-	-	-	-	-
at Purdue	-	-	-	-	-	-	-	-	-	-
Totals	2	2	4	1.0-2	-	-	-	-	-	-
2019										
Opponent	Solo	Ast	Total	TFL		FF	FR-Yds	Int-Yds	QBH	PBU
vs. Ball State					-DNP-					
Eastern Illinoi:	s -	-	-	-	-	-	-	-	-	-
Ohio State					-DNP-					
Connecticut					-DNP-					
at Michigan S	t.				-DNP-					
Rutgers					-DNP-					
at Maryland					-DNP-					
at Nebraska					-DNP-					
Northwestern					-DNP-					
at Penn State					-DNP-					
Michigan					-DNP-					
at Purdue	-	-	-	-	-	-	-	-	-	-
vs. Tennessee	е				-DNP-					



#### **2022 SEASON**

85

Season: Appeared in five games ... seen time on offense and special teams.



#### **2022 SEASON**

Season: Appeared in all six games.

Illinois (9/2): Made six tackles ... recorded first career interception on a diving effort at the IU 10 yard line in the fourth quarter ... added a second-quarter pass breakup. Idaho (9/10): Recorded two tackles. Western Kentucky (9/17): Made four stops. at Cincinnati (9/24): Recorded three tackles. at Nebraska (10/1): Made one tackle.

#### SANGUINETTI'S CAREER STATS

GP/GS	Solo Ast	Ttl	TFL	Sacks	FF	FR-Yds Int-Yds QBH PBU

	GF/G3	3010	ASL	T U		Sacks	ГГ	rn-rus	mit-rus	<b>UDR</b>	FDU
2019	2/-	1	-	1	-	-	-	-	-	-	-
2020	6/-	7	1	8	-	-	-	-	-	-	1
2021	8/2	14	3	17	-	-	-	1-0	1-0	-	4
2022	6/-	9	7	16	-	-	-	-	1-0	-	1
Totals	22/2	31	11	42	-	-	-	1-0	2-0	-	6

#### SANGUINETTI'S CAREER GAME-BY-GAME 2022

Opponent         Solo         Ast         Total         TFL         Sacks         FF         FR-Yds         Int-'           Illinois         2         4         6         -         -         -         1           Idaho         2         -         2         -         -         -         1	Yds QBH PBU
	•
Western Ky. 2 2 4	
at Cincinnati 2 1 3	
At Nebraska 1 - 1	
<u>Michigan</u>	
Totals 9 7 16 1-	0 - 1
2021	
Opponent Solo Ast Total TFL Sacks FF FR-Yds Int-	Yds QBH PBU
at lowa 2 - 2 1-0 -	
Idaho 2 1 3	- 1
Cincinnati 5 1 6	· - 1
at Western Ky	
at Penn State 1 - 1	
Michigan State 1 - 1 1-	0 - 1
Ohio State 2 - 2	· - 1
at Maryland -DNP-	
at Michigan -DNP-	
Rutgers -DNP-	
0	
<u>at Purdue 1 1 2</u>	0 - 4
	-0 - 4
Opponent Solo Ast Total TFL Sacks FF FR-Yds Int-	Yds QBH PBU
Penn State -DNP-	
at Rutgers 3 1 4	
Michigan 1 - 1	
at Michigan St	
at Ohio Štate 2 - 2	1
at Ohio Štate 2 - 2 Maryland 1 - 1	· - 1
at Ohio Štate 2 - 2	- 1
at Ohio Štate       2       -       <	
at Ohio Štate 2 - 2 Maryland 1 - 1 at Wisconsin -DNP-	1  
at Ohio Štate 2 - 2 Maryland 1 - 1 at Wisconsin -DNP- vs. Ole Miss Totals 7 1 8 2019	· · · ·
at Ohio Štate       2       -       2       -       <	· · · ·
at Ohio Štate 2 - 2 Maryland 1 - 1 at Wisconsin -DNP- vs. Ole Miss Totals 7 1 8 2019	· · · ·
at Ohio Štate       2       -       2       -       <	· · · ·
at Ohio Štate       2       -       2       -       <	· · · ·
at Ohio Štate       2       -       2       -       <	· · · ·
at Ohio Štate       2       -       2       -       <	· · · ·
at Ohio Štate       2       -       2       -       <	· · · ·
at Ohio Štate       2       -       2       -       <	· · · ·
at Ohio Štate       2       -       2       -       <	· · · ·
at Ohio Štate       2       -       2       -       <	· · · ·
at Ohio Štate       2       -       2       -       <	· · · ·
at Ohio Štate       2       -       2       -       <	· · · ·
at Ohio Štate       2       -       2       -       <	· · · ·
at Ohio Štate       2       -       2       -       <	· · · ·
at Ohio Štate       2       -       2       -       <	· · · ·





#### **2022 SEASON**

Season: Appeared in three games ... made first-career appearance against Illinois (9/2) ... one of 22 student-athletes to make collegiate debut in 2022 ... one of eight true freshmen to debut in 2022.

Illinois (9/2): Made collegiate debut on special teams.

#### SHARPE'S CAREER STATS

	GP/GS	Solo	Ast	Ttl	TFL	Sacks	FF	FR-Yds	Int-Yds	QBH	PBU
2022	3/-	-	-	-	-	-	-	-	-	-	-
Totale	3/-		-	-	_	-	-	_	-	-	-

#### SHARPE'S CAREER GAME-BY-GAME

2022										
Opponent	Solo	Ast	Total	TFL	Sacks	FF	FR-Yds	Int-Yds	QBH	PBU
Illinois	-	-	-	-	-	-	-	-	-	-
Idaho	-	-	-	-	-	-	-	-	-	-
Western Ky.	-	-	-	-	-	-	-	-	-	-
at Cincinnati					-DNP-					
at Nebraska					-DNP-					
Totals		-	-	-			-	-		-



#### **CAREER NOTES & RECORDS**

Owns 49 career appearances with 16 career starts ... 43 appearances and 10 starts came at Auburn (2018-21).

#### **2022 SEASON**

Season: Started all five games ... one of 16 transfer student-athletes to make IU debut in 2022 ... rushed for touchdowns in back-to-back games to start the season ... marked the second time in his career he rushed for scores in back-to-back games (2019, Samford & Alabama) ... first IU player with rushing and receiving touchdown in the same game (at Cincinnati; 9/24/22) since Stevie Scott III against Northwestern in 2019 ... Teamed with Josh Henderson at Cincinnati (9/24) to become the first running back duo with receiving touchdowns in the same game for IU since Jeremi Johnson and Levron Williams against Northwestern in 2001.

Illinois (9/2): Rushed 15 times for 28 yards ... scored the game-winning touchdown on a 1-yard rush with 23 seconds remaining in the game. Idaho (9/10): Rushed for 155 yards on 20 touches ... scored a touchdown in back-to-back games for third time in his career ... one of three Hoosiers to rush for a score in the win ... four rushes went for at least 10 yards ... Took the first play of IU's first fourth quarter drive 46 yards up the middle for a score. Western Kentucky (9/17): Rushed 15 times for 58 yards .... longest carry was a 32-yard run in the third quarter ... had four receptions for 31 yards ... totaled 89 all purpose yards. at Cincinnati (9/24): Rushed 19 times for 79 yards and one touchdown  $\ldots$  caught five balls for 22 yards and a touchdown  $\ldots$  second career game with both a rushing and receiving touchdown ... totaled 101 all purpose yards ... caught a 2-yard touchdown pass in the third quarter ... broke off a 47-yard rushing touchdown in the fourth quarter. at Nebraska (10/1): Rushed nine times for 25 yards ... caught two balls for five vards ... scored one-vard rushing touchdown right before halftime to tie the game. Michigan (10/8): Made four catches for 17 yards ... rushed seven times for 25 yards.

#### SHIVERS' CAREER STATS - RUSHING (\* - at Auburn)

	GP/GS	Car	Yds	YPC	YPG	TD	Long	High
2018*	13/1	70	371	5.3	28.5	3	30-UGA	117-ASU
2019*	12/3	55	286	5.2	23.8	3	27-KSU	102-KSU
2020*	8/6	62	276	4.5	34.5	1	29-A&M	68-A&M
2021*	10/-	15	98	6.5	9.8	1	26-ARK	29-GSU
2022	6/6	85	370	4.4	61.7	4	47-CIN	155-IDA
IU	6/6	85	370	4.4	61.7	4	47-CIN	155-IDA
Totals	49/16	286	1,390	4.9	28.4	12	47-CIN	155-IDA

#### SHIVERS' CAREER STATS - RECEIVING (\* - at Auburn)

	GP/GS	Rec	Yds	YPR	YPG	TD	Long	High
2018*	13/1	2	(-8)	-	-	-	-	-
2019*	12/3	4	1	0.2	0.8	-	3-SU	3-SU
2020*	8/6	10	55	5.5	6.9	-	17-NU	24-A&M
2021*	10/-	21	163	7.4	15.3	1	19-ARK	40-A&M
2022	6/6	17	87	5.1	14.5	1	15-WKU	31-WKU
IU	6/6	17	87	5.1	14.5	1	15-WKU	31-WKU
Totals	49/16	55	298	5.4	6.1	2	19-ARK	40-A&M

#### SHIVERS' CAREER STATS - KICK RETURNS (\* - at Auburn)

	GP/GS	Ret	Yds	YPR	YPG	TD	Long	High
2018*	13/1	1	7	7.0	1.8	-	7-UT	7-UT
2019*	12/3	4	72	18.0	6.0	-	27-LSU	27-LSU
2020*	8/6	6	102	17.0	12.8	-	34-UK	68-UA
2021*	10/-	3	52	17.3	5.2	-	19-OM	37-OM
2022	6/6	-	-	-	-	-	-	-
IU	6/6	-	-	-	-	-	-	-
Totals	49/16	14	233	16.6	4.8	-	34-UK	68-UA

#### + 1...

SHIVERS' C	AR	EER	GA		-DI-GA	IVIE	(* -	at Au	burn)			
2022		Rush	ing		F	Recei	ving					
Opponent		Yds		Lg	No.	Yds	TĎ	Lg				
Illinois	15	28	1	5	1	9	-	9				
Idaho	20	155	1	46	1	3	-	3				
Western Ky.	15	58	-	32	4	31	-	15				
at Cincinnati	19	79	1	47	5	22	1	9				
at Nebraska	9	25	1	8	2	5	-	4				
Michigan	7	25	-	15	4	17	-	9				
Totals	85	370	4	47	17	87	1	15				
2021^		Rush	ing		F	Recei	ving		Kio	k Re	tur	ns
Opponent	No.	Yds		Lg		Yds	-	Lg	No.	Yds	TD	Lg
Akron	2	24	1	26	1	19	1	19	-	-	-	-
Alabama State						-DNP	-					
at Penn State						-DNP	-					
Georgia State	2	29	-	26	1	3	-	3	-	-	-	-
at LSU	-	-	-	-	5	38	-	17	-	-	-	-
Georgia	4	16	-	7	3	11	-	8	1	15	-	15
at Arkansas	-	-	-	-	-	-	-	-	-	-	-	-
Ole Miss	1	3	-	3	2	23	-	18	2	37	-	19
at Texas A&M	3	8	-	7	6	40	-	12	-	-	-	-
Mississippi State	2	7	-	5	3	19	-	8	-	-	-	-
at South Carolina	1	10	-	10	-	-	-	-	-	-	-	-
Alabama	-	-	-	-	-	-	-	-	-	-	-	-
vs. Houston						-DNP	-					
Totals	15	98	1	26	21	153	1	85	3	52	-	19
2020^		Rush	ing		F	Recei	ving		Kio	k Re	tur	ns
Opponent	No.	Yds	ΤĎ	Lg	No.	Yds	TD	Lg	No.	Yds	TD	Lg
Kentucky	6	29	-	11	-	-	-	-	1	34	-	34
at Georgia					-D	NP (li	njury	)-				
Arkansas					-D	NP (li	njury	-				
at South Carolina					-D	NP (li	njury	)-				
at Ole Miss	11	60	1	14	-	-	-	-	-	-	-	-
LSU	5	18	-	6	1	4	-	4	-	-	-	-
Tennessee	14	65	-	13	1	7	-	7	-	-	-	-
at Alabama	6	17	-	6	2	9	-	6	5	68	-	21
Texas A&M	9	68	-	29	4	24	-	9	-	-	-	-
at Mississippi St.	2	4	-	3	-	-	-	_	-	-	-	-
at Mississippi St. vs. Northwesterr		4 15	-	3 5	- 2	- 11	-	- 17	-	-	-	-
	n 9		- - 1				-		- - 6	- - 102	-	- - 34
vs. Northwesterr Totals	n 9	15 <b>276</b>	-	5	2 10	11 55	-	17	- 6			- 34
vs. Northwesterr Totals 2019^	<u>9</u> 62	15 276 Rush	_ 1 ing	5 <b>29</b>	2 10 F	11 55 Recei	- - ving	17 17	- 6 Kio	k Re	etur	34 ns
vs. Northwesterr Totals 2019^ Opponent	<u>9</u> 62	15 276 Rush Yds	_ 1 ing	5 29 Lg	2 10 F	11 55	- - ving	17	- 6 Kio		etur	34 ns
vs. Northwesterr Totals 2019^ Opponent Oregon	<u>9</u> 62 <u>No.</u> 4	15 276 Rush Yds 2	- 1 ing TD	5 29 Lg 3	2 10 F	11 55 Recei	- - ving	17 17 Lg	- 6 Kio No.	k Re Yds	etur	- 34 ns Lg
vs. Northwesterr Totals 2019^ Opponent Oregon Tulane	<u>62</u> <u>No.</u> 1	15 276 Rush Yds 2 4	- 1 ing TD -	5 29 Lg 3 4	2 10 F	11 55 Recei	- - ving	17 17 Lg	- 6 Kio No.	k Re Yds	turi TD	- 34 ns Lg
vs. Northwesterr Totals 2019^ Opponent Oregon Tulane Kent State	<b>No.</b> 4 1 12	15 276 Rush Yds 2 4 102	- ing TD -	5 29 Lg 3 4 27	2 10 F No. - -	11 55 Recei Yds - - -	- - ving	17 17 Lg -	- 6 Kio No. - 1	<b>k Re</b> <u>Yds</u> - 16	turi TD -	- 34 ns Lg - 16
vs. Northwesterr Totals 2019^ Opponent Oregon Tulane Kent State at Texas A&M	<b>No.</b> 4 1 12 6	15 276 Rush Yds 2 4	- 1 Ing TD - -	5 29 Lg 3 4	2 10 F No.	11 55 Recei Yds -	- - ving	17 17 Lg -	- 6 Kia No. - 1	<b>Yds</b> 16	turi TD -	- <b>34</b> ns Lg - 16 -
vs. Northwesterr Totals 2019^ Opponent Oregon Tulane Kent State at Texas A&M Mississippi State	<b>No.</b> 4 1 12 6	15 276 Rush Yds 2 4 102 14	- 1 TD - - -	5 29 3 4 27 5	2 10 F No. - - 1 -	11 55 Recei Yds - - - (-6) -	- ving TD - - - -	17 17 Lg -	- 6 Kia No. - 1	<b>Yds</b> 16	turi TD -	- <b>34</b> ns Lg - 16 -
vs. Northwesterr Totals 2019^ Opponent Oregon Tulane Kent State at Texas A&M Mississippi State at Florida	<b>No.</b> 4 1 12 6 4	15 <b>276</b> <b>Rush</b> Yds 2 4 102 14 22	- 1 ing TD - - - -	5 29 3 4 27 5 10	2 10 F No. - - 1 -	11 55 Recei Yds - - -	- ving TD - - - -	17 17 Lg -	- 6 Kia No. - 1	<b>Yds</b> 16	turi TD -	- <b>34</b> ns Lg - 16 -
vs. Northwesterr Totals 2019^ Opponent Oregon Tulane Kent State at Texas A&M Mississippi State at Florida at Arkansas	<b>No.</b> 4 1 12 6	15 276 Rush Yds 2 4 102 14	- 1 TD - - -	5 29 3 4 27 5	2 10 F No. - - 1 -	11 55 Recei Yds - - - (-6) -	- ving TD - - - -	17 17 Lg -	- 6 Kia No. - 1	<b></b> 16 - -	turi TD -	- ns Lg - 16 - - -
vs. Northwesterr Totals 2019^ Opponent Oregon Tulane Kent State at Texas A&M Mississippi State at Florida at Arkansas at LSU	<b>No.</b> 4 1 12 6 4 5 4	15 <b>276</b> <b>Push</b> <b>Yds</b> 2 4 102 14 22 28 22	- ing TD - - - - 1	5 29 3 4 27 5 10 12 13	2 10 F No. - - 1 -	11 55 Recei Yds - - (-6) - - DNP -	- ving TD - - - -	17 17 - - - - - -	- 6 No. - 1 - - -	<b></b> 16 - -	eturi TD - - - -	- ns Lg - 16 - - -
vs. Northwesterr Totals 2019^ Oregon Tulane Kent State at Texas A&M Mississippi State at Florida at Arkansas at LSU Ole Miss	9 62 1 12 6 4 5 4 5	15 <b>276</b> <b>Rush</b> Yds 2 4 102 14 22 28 22 14	- ing TD - - - - 1 -	5 29 3 4 27 5 10 12 13 7	2 10 F No. - - - - - - - - - - - - -	11 55 Recei Yds - - (-6) - - DNP - - - - NP - - -	- ving TD - - - -	17 17 - - - - - - - - - - -	- 6 No. - 1 - - - - 1	<b>2 K Re</b> <b>Yds</b> 16 - - 27	eturi TD - - - -	- ns Lg - 16 - - - - 27
vs. Northwesterr Totals 2019^ Opponent Oregon Tulane Kent State at Texas A&M Mississippi State at Arkansas at LSU Ole Miss Georgia	<b>No.</b> <b>No.</b> 4 1 12 6 4 5 4 5 1	15 <b>276</b> <b>Rush</b> <b>Yds</b> 2 4 102 14 22 28 22 14 3	- ing TD - - - - 1 - - - -	5 29 3 4 27 5 10 12 13 7 3	2 10 F No. - - 1 - - - - 1 - 1	11 55 Recei Yds - - (-6) - - - DNP - - 2	- ving TD - - - -	17 17 - - - - - - 2	- 6 No. - 1 - - - - 1	<b>2 K Re</b> <b>Yds</b> 16 - - 27	eturi TD - - - -	- ns Lg - 16 - - - - 27
vs. Northwesterr Totals 2019^ Oregon Tulane Kent State at Texas A&M Mississippi State at Arkansas at LSU Ole Miss Georgia Samford	<b>No.</b> <b>No.</b> 4 1 12 6 4 5 4 5 4 5 1 9	15 <b>276</b> <b>Rush</b> <b>Yds</b> 2 4 102 14 22 28 22 14 3 55	- ing TD - - - - 1 - - - 1 - 1 - 1	5 29 3 4 27 5 10 12 13 7 3 12	2 10 F No. 1 - - 1 1 1 1	11 55 Receir Yds - - (-6) - - DNP - - 2 3	- ving TD - - - -	17 <b>Lg</b> - - - - - 2 3	6 Kia No. - - - - - - - - - - - -	<b>k Re</b> <u>Yds</u> - 16 - - - 27 - - 27 - -	eturi TD - - - -	
vs. Northwesterr Totals 2019^ Opponent Oregon Tulane Kent State at Texas A&M Mississippi State at Florida at Arkansas at LSU Ole Miss Georgia Samford Alabama	<b>No.</b> <b>No.</b> 4 1 12 6 4 5 4 5 4 5 1 9 1	15 <b>276</b> <b>Rush</b> <b>Yds</b> 2 4 102 14 22 28 22 14 3 55 11	- ing TD - - - - 1 - 1 1 1 1	5 29 3 4 27 5 10 12 13 7 3 12 11	2 10 F No. - - 1 - - - - 1 - 1	11 55 Receii Yds - - (-6) - - - DNP - - 2 3 2	- ving TD - - - -	17 <b>Lg</b> - - - - - 2 3 2	6 Kia No. - - - - 1 - - - 2	27 - 24	eturi TD - - - -	- ns Lg - 16 - - - 27 - - 22
vs. Northwesterr Totals 2019^ Opponent Oregon Tulane Kent State at Texas A&M Mississippi State at Florida at Arkansas at LSU Ole Miss Georgia Samford Alabama vs. Minnesota	<b>No.</b> <b>No.</b> 4 1 12 6 4 5 4 5 4 5 1 9 1 3	15 <b>276</b> <b>Rush</b> <b>Yds</b> 2 4 102 14 22 28 22 14 3 55 11 9	- ing TD - - - - 1 - 1 1 1 1	5 29 3 4 27 5 10 12 13 7 3 12 11 3	2 10 F No. 1 - - 1 1 1 1	11 55 Receir Yds - - (-6) - - DNP - - 2 3	- ving TD - - - -	17 <b>Lg</b> - - - - - 2 3	6 Kia No. - - - - - - - - - - - -	<b>k Re</b> <b>Yds</b> - 16 - - 27 - 24 5	eturi TD - - - - - - - - - - - - -	
vs. Northwesterr Totals 2019^ Oregon Tulane Kent State at Texas A&M Mississippi State at Florida at Arkansas at LSU Ole Miss Georgia Samford Alabama vs. Minnesota Totals	<b>No.</b> <b>No.</b> 4 1 12 6 4 5 4 5 4 5 1 9 1 3	15 <b>276</b> <b>Rush</b> Yds 2 4 102 14 22 28 22 14 3 55 11 9 <b>286</b>	- ing TD - - - - - 1 1 - 1 1 2 3	5 29 3 4 27 5 10 12 13 7 3 12 11	2 10 F No. - - - - 1 1 1 1 1 2 4	11 55 Recei Yds - (-6) - - DNP - - 2 3 2 2 3 2 2 -	- ving TD - - - - - - - - - - - - - - - - - -	17 <b>17</b> - - - - - - - - - - - - -	6 Kia No. - 1 - - 1 - - 2 1 4	<b>k Re</b> <b>Yds</b> - 16 - 27 - 27 - 24 5 <b>72</b>	eturi TD - - - - - - - - - - - - - - - - - -	- - - - - - - - - - - - - -
vs. Northwesterr Totals 2019^ Oregon Tulane Kent State at Texas A&M Mississippi State at Florida at Arkansas at LSU Ole Miss Georgia Samford Alabama vs. Minnesota Totals 2018^	<b>No.</b> <b>1</b> <b>1</b> <b>2</b> <b>6</b> <b>4</b> <b>1</b> <b>1</b> <b>2</b> <b>6</b> <b>4</b> <b>5</b> <b>4</b> <b>5</b> <b>4</b> <b>5</b> <b>4</b> <b>5</b> <b>4</b> <b>5</b> <b>4</b> <b>5</b> <b>4</b> <b>5</b> <b>4</b> <b>5</b> <b>4</b> <b>5</b> <b>4</b> <b>5</b> <b>4</b> <b>5</b> <b>4</b> <b>5</b> <b>4</b> <b>5</b> <b>5</b> <b>5</b> <b>5</b> <b>5</b> <b>5</b> <b>5</b> <b>5</b>	15 276 Rush Yds 2 4 102 14 22 14 22 14 3 55 11 9 286 Rush	- ing TD - - - - 1 - 1 1 - - 3 ing	5 29 3 4 27 5 10 12 13 7 3 12 11 3 27	2 10 F No. - - - - - 1 1 1 1 1 2 4	11 55 Recei Yds - (-6) - - DNP - - 2 3 2 2 3 2 1 Recei	- ving TD - - - - - - - - - - - - - - - - - -	17 17 Lg - - - - - - - - - - - - -	- Kia No. - 1 - - - 1 - - 2 1 4 Kia	- 16 - 27 - 24 5 72 *	eturi TD - - - - - - - - - - - - - - - - - -	34 ns Lg - 16 - - 27 - 22 5 27 ns
vs. Northwesterr Totals 2019^ Oregon Tulane Kent State at Texas A&M Mississippi State at Arkansas at Arkansas at Arkansas at LSU Ole Miss Georgia Samford Alabama vs. Minnesota Totals 2018^ Opponent	9 62 4 1 12 6 4 5 4 5 4 5 1 9 1 3 <b>55</b> <b>No.</b>	15 276 Rush Yds 2 4 102 14 22 28 22 14 3 55 11 9 286 Rush Yds	- ing TD - - - - 1 - 1 1 - - 3 ing	5 29 3 4 27 5 10 12 13 7 3 12 11 3 27 27 Lg	2 10 F No. - - - - 1 1 1 1 1 2 4	11 55 Recei Yds - (-6) - DNP - - 2 3 2 2 3 2 1 Recei	- ving TD - - - - - - - - - - - - - - - - - -	17 <b>17</b> - - - - - - - - - - - - -	- Kia No. - 1 - - - 1 - - 2 1 4 Kia	<b>k Re</b> <b>Yds</b> - 16 - 27 - 27 - 24 5 <b>72</b>	eturi TD - - - - - - - - - - - - - - - - - -	34 ns Lg - 16 - - 27 - 22 5 27 ns
vs. Northwesterr Totals 2019^ Oregon Tulane Kent State at Texas A&M Mississippi State at Arkansas at LSU Ole Miss Georgia Samford Alabama vs. Minnesota Totals 2018^ Opponent Washington	9 62 4 1 12 6 4 5 4 5 4 5 1 9 1 3 55 <b>No.</b> 1	15 276 Rush Yds 2 4 102 14 22 14 22 14 3 55 11 9 286 Rush Yds 7	1 ing TD - - - - 1 1 1 - 3 ing TD	5 29 3 4 27 5 10 12 13 7 3 12 11 3 27 27 27 7	2 10 F No. - - - - - 1 1 1 1 1 2 4	11 55 Recei Yds - (-6) - - DNP - - 2 3 2 2 3 2 1 Recei	- ving TD - - - - - - - - - - - - - - - - - -	17 17 Lg - - - - - - - - - - - - -	- Kia No. - 1 - - - 1 - - 2 1 4 Kia	- 16 - 27 - 24 5 72 *	eturi TD - - - - - - - - - - - - - - - - - -	
vs. Northwesterr Totals 2019^ Oregon Tulane Kent State at Texas A&M Mississippi State at Arkansas at Arkansas at Arkansas at LSU Ole Miss Georgia Samford Alabama vs. Minnesota Totals 2018^ Opponent	9 62 4 1 12 6 4 5 4 5 4 5 1 9 1 3 <b>55</b> <b>No.</b>	15 276 Rush Yds 2 4 102 14 22 28 22 14 3 55 11 9 286 Rush Yds	1 ing TD - - - - 1 - 1 - 1 - 3 ing TD -	5 29 3 4 27 5 10 12 13 7 3 12 11 3 27 27 Lg	2 10 F No. - - 1 1 - - - 1 1 1 1 1 - - - - 4 F No. -	11 55 Recei Yds - (-6) - - DNP - - 2 3 2 2 3 2 1 Recei	- ving TD - - - - - - - - - - - - - - - - - -	17 17 - - - - - - - - - - - - -	6 Kia No. - - - - 1 - - - 2 1 - - - 2 4 Kia Kia No.	- 16 - 27 - 24 5 72 *	eturi TD - - - - - - - - - - - - - - - - - -	34 ns Lg - 16 - - 27 - 22 5 27 ns Lg
vs. Northwesterr Totals 2019^ Oregon Tulane Kent State at Texas A&M Mississippi State at Texas A&M Mississippi State at Arkansas at LSU Ole Miss Georgia Samford Alabama vs. Minnesota Totals 2018^ Opponent Washington Alabama State	9 62 No. 4 1 12 6 4 5 4 5 4 5 1 9 1 3 55 No. 1 13	15 <b>276</b> <b>Rush</b> <b>Yds</b> 2 4 102 14 22 28 22 14 3 55 11 9 <b>286</b> <b>Rush</b> <b>Yds</b> 7 117	1 ing TD - - - - 1 - 1 - 3 ing TD - 1 - 1 - 1 - - - 1 - - - - - - - - -	5 29 3 4 27 5 10 12 13 7 3 12 11 3 27 27 26	2 10 F No. - - 1 1 - - - 1 1 1 1 1 - - - - 4 F No. -	11 55 Recei Yds - (-6) - - - DNP - - 2 3 2 2 3 2 2 1 Recei Yds - - - - - - - - - - - - - - - - - - -	- ving TD - - - - - - - - - - - - - - - - - -	17 17 - - - - - - - - - - - - -	6 Kia No. - - - - - - - - - - - - - - - - - - -	- 16 - 27 - 24 5 72 *	eturi TD - - - - - - - - - - - - - - - - - -	
vs. Northwesterr Totals 2019^ Oregon Tulane Kent State at Texas A&M Mississippi State at Florida at Arkansas at LSU Ole Miss Georgia Samford Alabama vs. Minnesota Totals 2018^ Opponent Washington Alabama State LSU Arkansas	9 62 No. 4 1 12 6 4 5 4 5 4 5 4 5 4 5 5 5 5 5 5 5 7 1 13 7	15 <b>276</b> <b>Rush</b> <b>Yds</b> 2 4 102 14 22 28 22 14 3 55 11 9 <b>286</b> <b>Rush</b> <b>Yds</b> 7 117 25	1 ing TD - - - - 1 - 1 - - - 3 ing TD - 1 1 - - 1 1 - - - - - - - - - - - -	5 29 3 4 27 5 10 12 13 7 3 12 11 3 27 27 27 26 13	2 10 F No. - - 1 1 - - - 1 1 1 1 1 - - - - 4 F No. -	11 55 Recei Yds - - - - - - - - - - - - - - - - - - -	- ving TD - - - - - - - - - - - - - - - - - -	17 17 - - - - - - - - - - - - -	6 Kia No. - - - - - - - - - - - - - - - - - - -	- 16 - 27 - 24 5 72 *	eturi TD - - - - - - - - - - - - - - - - - -	
vs. Northwesterr Totals 2019^ Oregon Tulane Kent State at Texas A&M Mississippi State at Texas A&M Mississippi State at Arkansas at LSU Ole Miss Georgia Samford Alabama vs. Minnesota Totals 2018^ Opponent Washington Alabama State LSU Arkansas Southern Miss	9 62 No. 1 12 6 4 5 4 5 4 5 4 5 1 9 1 3 <b>55</b> No. 1 13 7 2 2	15 276 Rush Yds 2 4 102 14 22 14 22 14 3 55 11 9 286 Rush Yds 7 117 25 1	1 ing TD - - - 1 - 1 - 1 1 - 3 ing TD - 1 1 - 1 - 1 - - - - - - - - - - - -	5 29 3 4 27 5 10 12 13 7 3 12 11 3 27 27 27 27 21 3 12 11 3 12 11 3 12 11 3 12 11 3 12 11 3 12 11 13 12 11 11	2 10 F No. - - - 1 - - - 1 1 1 1 2 - - - - - - - -	11 55 Recei Yds - (-6) - - - DNP - - 2 3 2 2 3 2 2 1 Recei Yds - - - - - - - - - - - - - - - - - - -	- ving TD - - - - - - - - - - - - - - - - - -	17 17 - - - - - - - - - - - - -	6 Kia No. - - - - - - - - - - - - - - - - - - -	- 16 - 27 - 24 5 72 *	eturi TD - - - - - - - - - - - - - - - - - -	- - - - - - - - - - - - - -
vs. Northwesterr Totals 2019^ Oregon Tulane Kent State at Texas A&M Mississippi State at Arkansas at LSU Ole Miss Georgia Samford Alabama vs. Minnesota Totals 2018^ Opponent Washington Alabama State LSU Arkansas Southern Miss at Mississippi St.	9 62 No. 4 1 12 6 4 5 4 5 4 5 1 9 1 3 <b>55</b> No. 1 13 7 2 2 1	15 <b>276</b> <b>Rush</b> <b>Yds</b> 2 4 102 14 22 28 22 14 3 55 11 9 <b>286</b> <b>Rush</b> <b>Yds</b> 7 117 25 1 1 8	1 ing TD - - - - - - - - - - - - - - - - - -	5 29 3 4 27 5 10 12 13 7 3 12 11 3 27 21 12 13 7 3 12 11 3 12 11 3 12 11 3 12 13 7 3 12 11 3 12 13 7 3 12 11 3 12 13 7 3 12 11 3 12 11 3 12 13 12 11 3 12 13 12 13 12 13 12 11 3 12 11 3 12 11 3 12 11 3 12 13 12 11 3 12 11 3 12 13 12 13 12 11 3 12 13 12 13 13 27 5 10 11 3 12 13 13 12 13 12 13 13 27 5 10 11 3 12 13 27 13 12 11 3 12 13 13 7 12 13 12 11 3 12 13 13 12 13 13 12 13 10 11 3 12 13 12 11 3 12 13 13 12 13 13 12 13 13 7 26 13 13 13 13 13 13 13 13 13 13	2 10 F No. - - 1 1 - - - 1 1 1 1 - - - - - - - -	11 55 Recei Yds - - - - - - - - - - - - - - - - - - -	- ving TD - - - - - - - - - - - - - - - - - -	17 17 - - - - - - - - - - - - -	6 Kia No. - - - - - - - - - - - - - - - - - - -	** Re Yds - - 16 - - - 27 - - 27 - - 27 - - 27 - 27 - - 27 - - 27 - - 27 - - - 27 - - - -	eturi TD - - - - - - - - - - - - - - - - - -	34 ns Lg - 16 - - 27 - 27 27 27 27 27 27 27 27 27 27 27 − - - - - - - - - - - - - - - - - - -
vs. Northwesterr Totals 2019^ Oregon Tulane Kent State at Texas A&M Mississippi State at Florida at Arkansas at LSU Ole Miss Georgia Samford Alabama vs. Minnesota Totals 2018^ Opponent Washington Alabama State LSU Arkansas Southern Miss at Mississippi St. Tennessee	<b>No.</b> <b>1</b> <b>1</b> <b>1</b> <b>2</b> <b>1</b> <b>3</b> <b>5</b> <b>1</b> <b>3</b> <b>5</b> <b>1</b> <b>3</b> <b>5</b> <b>1</b> <b>3</b> <b>5</b> <b>1</b> <b>3</b> <b>5</b> <b>1</b> <b>3</b> <b>5</b> <b>1</b> <b>3</b> <b>5</b> <b>1</b> <b>3</b> <b>5</b> <b>1</b> <b>3</b> <b>5</b> <b>1</b> <b>3</b> <b>5</b> <b>1</b> <b>3</b> <b>5</b> <b>1</b> <b>1</b> <b>3</b> <b>5</b> <b>1</b> <b>1</b> <b>1</b> <b>3</b> <b>5</b> <b>1</b> <b>1</b> <b>1</b> <b>1</b> <b>1</b> <b>1</b> <b>1</b> <b>1</b>	15 <b>276</b> <b>Rush</b> <b>Yds</b> 2 4 102 14 22 14 22 14 3 55 11 9 <b>286</b> <b>Rush</b> <b>Yds</b> 7 117 25 1 1 8 8	1 ing TD - - - - - - - - - - - - - - - - - -	5 29 3 4 27 5 10 12 13 7 3 12 11 3 27 26 13 1 4 8 8	2 10 F No. - - - 1 - - - 1 1 1 1 - - - - - - - -	11 55 Receiver Yds - - - - - - - - - - - - - - - - - - -	- ving TD - - - - - - - - - - - - - - - - - -	17 17 - - - - - - - - - - - - -	- Kia No. - 1  - 1  - 2 1  - 2 1 4 Kia No. - -         -	- 16 - 27 - 24 5 72 *	eturi TD - - - - - - - - - - - - - - - - - -	
vs. Northwesterr Totals 2019^ Oregon Tulane Kent State at Texas A&M Mississippi State at Florida at Arkansas at LSU Ole Miss Georgia Samford Alabama vs. Minnesota Totals 2018^ Opponent Washington Alabama State LSU Arkansas Southern Miss at Mississippi St. Tennessee at Ole Miss	9         62           No.         4           1         12           6         4           5         4           5         1           3         55           No.         1           1         3           7         2           1         1           7         2           1         10	15 <b>276</b> <b>Rush</b> <b>Yds</b> 2 4 102 14 22 14 22 14 3 55 11 9 <b>286</b> <b>Rush</b> <b>Yds</b> 7 117 25 1 1 8 8 45	I           ing           TD           -           -           -           -           -           1           -           1           -           -           1           -           -           1           -           -           1           -           1           -           1           -           1           -           -           1           -	5 29 3 4 27 5 10 12 13 7 3 12 11 3 27 26 13 1 4 8 8 13	2 10 F No. - - 1 1 - - - 1 1 1 1 - - - - - - - -	11 55 Recei Yds - - - - - - - - - - - - - - - - - - -	- ving TD - - - - - - - - - - - - - - - - - -	17 17 - - - - - - - - - - - - -	6 Kia No. - - - - - - - - - - - - - - - - - - -	** Re Yds - - 16 - - - 27 - - 27 - - 27 - - 27 - 27 - - 27 - - 27 - - 27 - - - 27 - - - -	eturi TD - - - - - - - - - - - - - - - - - -	
vs. Northwesterr Totals 2019^ Oregon Tulane Kent State at Texas A&M Mississippi State at Florida at Arkansas at LSU Ole Miss Georgia Samford Alabama vs. Minnesota Totals 2018^ Opponent Washington Alabama Vashington Alabama Southern Miss at Mississippi St. Tennessee at Ole Miss Texas A&M	9         62           No.         4           1         12           6         4           5         4           5         4           5         1           3         55           No.         1           1         3           7         2           1         10           2         1	15           276           Rush Yds           2           4           102           14           22           14           22           14           22           14           25           11           9           286           Rush Yds           7           11           8           45           11	I           ing           TD           -           -           -           -           -           1           -           1           -           -           1           -           -           1           -           -           1           -           1           -           1           -           1           -           -           1           -	5 29 3 4 27 5 10 12 13 12 11 3 12 11 3 27 26 13 1 4 8 8 13 8	2 10 F No. - - 1 1 - - - 1 1 1 1 - - - - - - - -	11 55 Recei Yds - - - - - - - - - - - - - - - - - - -	- ving TD - - - - - - - - - - - - - - - - - -	17 17 - - - - - - - - - - - - -	6 Kia No. - - - - - - - - - - - - - - - - - - -	** Re Yds - - 16 - - - 27 - - 27 - - 27 - - 27 - 27 - - 27 - - 27 - - 27 - - - 27 - - - -	eturi TD - - - - - - - - - - - - - - - - - -	
vs. Northwesterr Totals 2019^ Oregon Tulane Kent State at Texas A&M Mississippi State at Florida at Arkansas at LSU Ole Miss Georgia Samford Alabama vs. Minnesota Totals 2018^ Opponent Washington Alabama State LSU Washington Alabama State LSU Arkansas Southern Miss at Mississippi St. Tennessee at Ole Miss Texas A&M at Georgia	9         62           No.         4         1           1         12         6         4           5         4         5         1         9         1         3         55           No.         1         13         7         2         2         1         10         2         4         10         2         4         4         4         4         4         4         5 <th< td=""><td>15 <b>276</b> <b>Rush</b> <b>Yds</b> 2 4 102 14 22 14 22 14 3 55 11 9 <b>286</b> <b>Rush</b> <b>Yds</b> 7 117 25 1 1 8 8 4 5 11 4 3 5 11 9 28 28 28 20 14 20 28 20 28 20 14 20 28 20 28 20 28 20 28 20 28 20 28 20 28 20 28 20 28 20 28 20 28 20 28 20 28 20 28 20 28 20 28 28 28 28 28 28 28 28 28 28</td><td>I           ing           TD           -           -           -           -           1           -           1           -           1           -           1           -           1           -           -           1           -           1           -           1           -           -           -           -           -           -           -           -           -           -           -           -           -           -           -           -           -      -           -           -           -           -           -           -           -           -           -           -           -           -           -</td><td>5 29 Lg 3 4 27 5 10 12 13 7 3 12 13 7 27 26 13 7 27 21 13 12 13 12 13 12 13 12 13 13 12 13 13 12 13 13 12 13 13 1 4 8 8 3 3 1 1 4 8 8 3 3 3 1 1 4 8 8 3 3 3 1 1 4 8 8 3 3 3 1 1 4 8 8 3 3 3 1 1 4 8 8 3 3 1 1 4 8 3 8 3 3 3 1 1 1 4 8 3 3 3 1 1 4 8 3 3 3 3 3 3 3 3 3 3 3 3 3</td><td>2 10 F No. - - 1 1 - - - 1 1 1 1 - - - - - - - -</td><td>11 55 Recei Yds - - - - - - - - - - - - - - - - - - -</td><td>- ving TD - - - - - - - - - - - - - - - - - -</td><td>17 17 - - - - - - - - - - - - -</td><td>6 Kia No. - - - - - - - - - - - - - - - - - - -</td><td>** Re Yds - - 16 - - - 27 - - 27 - - 27 - - 27 - 27 - - 27 - - 27 - - 27 - - - 27 - - - -</td><td>eturi TD - - - - - - - - - - - - - - - - - -</td><td></td></th<>	15 <b>276</b> <b>Rush</b> <b>Yds</b> 2 4 102 14 22 14 22 14 3 55 11 9 <b>286</b> <b>Rush</b> <b>Yds</b> 7 117 25 1 1 8 8 4 5 11 4 3 5 11 9 28 28 28 20 14 20 28 20 28 20 14 20 28 20 28 20 28 20 28 20 28 20 28 20 28 20 28 20 28 20 28 20 28 20 28 20 28 20 28 20 28 20 28 28 28 28 28 28 28 28 28 28	I           ing           TD           -           -           -           -           1           -           1           -           1           -           1           -           1           -           -           1           -           1           -           1           -           -           -           -           -           -           -           -           -           -           -           -           -           -           -           -           -      -           -           -           -           -           -           -           -           -           -           -           -           -           -	5 29 Lg 3 4 27 5 10 12 13 7 3 12 13 7 27 26 13 7 27 21 13 12 13 12 13 12 13 12 13 13 12 13 13 12 13 13 12 13 13 1 4 8 8 3 3 1 1 4 8 8 3 3 3 1 1 4 8 8 3 3 3 1 1 4 8 8 3 3 3 1 1 4 8 8 3 3 3 1 1 4 8 8 3 3 1 1 4 8 3 8 3 3 3 1 1 1 4 8 3 3 3 1 1 4 8 3 3 3 3 3 3 3 3 3 3 3 3 3	2 10 F No. - - 1 1 - - - 1 1 1 1 - - - - - - - -	11 55 Recei Yds - - - - - - - - - - - - - - - - - - -	- ving TD - - - - - - - - - - - - - - - - - -	17 17 - - - - - - - - - - - - -	6 Kia No. - - - - - - - - - - - - - - - - - - -	** Re Yds - - 16 - - - 27 - - 27 - - 27 - - 27 - 27 - - 27 - - 27 - - 27 - - - 27 - - - -	eturi TD - - - - - - - - - - - - - - - - - -	
vs. Northwesterr Totals 2019^ Oregon Tulane Kent State at Texas A&M Mississippi State at Arkansas at LSU Ole Miss Georgia Samford Alabama vs. Minnesota Totals 2018^ Opponent Washington Alabama State LSU Arkansas Southern Miss at Mississippi St. Tennessee at Ole Miss Texas A&M at Georgia Liberty	9         62           No.         4           1         12           6         4           5         4           5         1           9         1           3         55           No.         1           13         7           2         1           10         2           4         6	15 <b>276</b> <b>Rush</b> <b>Yds</b> 2 4 102 14 22 28 22 14 3 55 11 9 <b>286</b> <b>Rush</b> <b>Yds</b> 7 117 25 1 1 8 8 45 11 9 4 3 55 11 9 2 4 4 3 55 11 9 2 14 2 2 14 3 55 11 9 2 14 2 2 14 3 55 11 9 2 14 2 2 14 3 55 11 9 2 16 2 17 102 14 2 2 14 3 55 11 9 2 16 2 11 9 2 16 2 17 10 2 16 2 11 9 2 16 2 11 9 2 16 2 11 9 2 11 9 2 11 9 2 11 9 2 11 1 9 2 11 1 9 2 1 1 1 9 2 1 1 1 9 2 1 1 1 2 1 1 2 1 1 1 2 1 1 2 1 1 2 1 1 2 1 1 2 1 1 2 1 1 2 1 1 2 1 1 2 1 1 2 1 1 2 1 1 2 1 1 2 3 1 1 2 1 1 2 1 1 2 1 1 2 3 3 1 1 2 5 1 1 2 1 1 2 1 1 2 3 1 1 2 5 1 1 2 1 1 2 3 1 1 2 3 1 1 2 3 1 1 2 3 1 1 2 3 2 1 1 2 1 1 2 3 2 1 1 2 3 1 2 3 3 1 1 1 2 3 1 1 1 2 3 1 1 1 2 1 1 1 1 2 1 1 1 1 1 1 2 1 1 1 1 1 1 1 1 1 1 1 1 1	- - - - - - - - - - - - - -	5 29 Lg 3 4 27 5 10 12 13 7 3 12 11 3 27 26 13 7 26 13 1 4 8 8 3 3 27 5 10 27 5 10 27 5 10 27 27 27 27 27 27 27 27 27 27	2 10 F No. - - 1 1 - - - 1 1 1 1 - - - - - - - -	11 55 Recei Yds - - - - - - - - - - - - - - - - - - -	- ving TD - - - - - - - - - - - - - - - - - -	17 17 - - - - - - - - - - - - -	6 Kia No. - - - - - - - - - - - - - - - - - - -	** Re Yds - - 16 - - - 27 - - 27 - - 27 - - 27 - 27 - - 27 - - 27 - - 27 - - - 27 - - - -	eturi TD - - - - - - - - - - - - - - - - - -	
vs. Northwesterr Totals 2019^ Oregon Tulane Kent State at Texas A&M Mississippi State at Florida at Arkansas at LSU Ole Miss Georgia Samford Alabama vs. Minnesota Totals 2018^ Opponent Washington Alabama State LSU Arkansas Southern Miss at Mississippi St. Tennessee at Ole Miss Texas A&M at Georgia Liberty at Alabama	9         62           No.         4         1           1         12         6         4           5         4         5         1         3           55         No.         1         1         3         7         2         1         1         0         2         1         1         0         2         1         1         0         2         1         1         0         2         1         1         0         2         1         1         0         2         4         6         10         2         4         6         10	15 <b>276</b> <b>Rush</b> <b>Yds</b> 2 4 102 14 22 28 22 14 3 55 11 9 <b>286</b> <b>Rush</b> <b>Yds</b> 7 117 25 1 1 8 8 45 11 25 11 2 2 2 2 2 2 2 2 2 2 2 2 2	- - - - - - - - - - - - - -	5 29 Lg 3 4 27 5 10 12 13 7 3 12 11 3 27 26 13 1 4 8 8 13 8 13 8 30 25 5 5 5 5 5 5 5 5 5 5 5 5 5	2 10 F No. - - 1 1 - - - 1 1 1 1 - - - - - - - -	11 55 Recei Yds - - - - - - - - - - - - - - - - - - -	- ving TD - - - - - - - - - - - - - - - - - -	17 17 - - - - - - - - - - - - -	6 Kia No. - - - - - - - - - - - - - - - - - - -	** Re Yds - - 16 - - - 27 - - 27 - - 27 - - 27 - 27 - - 27 - - 27 - - 27 - - - 27 - - - -	eturi TD - - - - - - - - - - - - - - - - - -	
vs. Northwesterr Totals 2019^ Oregon Tulane Kent State at Texas A&M Mississippi State at Arkansas at LSU Ole Miss Georgia Samford Alabama vs. Minnesota Totals 2018^ Opponent Washington Alabama State LSU Arkansas Southern Miss at Mississippi St. Tennessee at Ole Miss Texas A&M at Georgia Liberty	9         62           No.         4           1         12           6         4           5         4           5         1           9         1           3         55           No.         1           13         7           2         1           10         2           4         6	15 <b>276</b> <b>Rush</b> <b>Yds</b> 2 4 102 14 22 28 22 14 3 55 11 9 <b>286</b> <b>Rush</b> <b>Yds</b> 7 117 25 1 1 8 8 45 11 9 4 3 55 11 9 2 4 4 3 55 11 9 2 14 2 2 14 3 55 11 9 2 14 2 2 14 3 55 11 9 2 14 2 2 14 3 55 11 9 2 16 2 17 102 14 2 2 14 3 55 11 9 2 16 2 11 9 2 16 2 17 10 2 16 2 11 9 2 16 2 11 9 2 16 2 11 9 2 11 9 2 11 9 2 11 9 2 11 1 9 2 11 1 9 2 1 1 1 9 2 1 1 1 9 2 1 1 1 2 1 1 2 1 1 1 2 1 1 2 1 1 2 1 1 2 1 1 2 1 1 2 1 1 2 1 1 2 1 1 2 1 1 2 1 1 2 1 1 2 1 1 2 3 1 1 2 1 1 2 1 1 2 1 1 2 3 3 1 1 2 5 1 1 2 1 1 2 1 1 2 1 1 2 3 2 1 1 2 3 1 1 2 3 1 1 2 3 1 1 2 3 1 1 2 3 2 1 1 2 1 1 2 3 1 1 2 3 2 1 1 2 3 2 1 1 1 2 3 2 1 1 1 2 3 2 1 1 1 2 3 2 1 1 1 2 3 1 1 1 3 3 4 3 4 3 4 5 4 5 1 1 1 1 1 1 1 1 1 1 1 1 1	- - - - - - - - - - - - - -	5 29 Lg 3 4 27 5 10 12 13 7 3 12 11 3 27 26 13 7 26 13 1 4 8 8 3 3 27 5 10 27 5 10 27 5 10 27 27 27 27 27 27 27 27 27 27	2 10 F No. - - 1 1 - - - 1 1 1 1 - - - - - - - -	11 55 Recei Yds - - - - - - - - - - - - - - - - - - -	- ving TD - - - - - - - - - - - - - - - - - -	17 17 - - - - - - - - - - - - -	6 Kia No. - - - - - - - - - - - - - - - - - - -	** Re Yds - - 16 - - - 27 - - 27 - - 27 - - 27 - 27 - - 27 - - 27 - - 27 - - - 27 - - - -	eturi TD - - - - - - - - - - - - - - - - - -	





#### **CAREER NOTES & RECORDS**

Appeared in 36 career games with 16 career starts  $\dots$  14 starts and 30 total appearances came at North Carolina (2019-21).

#### 2022 SEASON

Season: Appeared in all six games with two starts ... one of 16 transfer studentathletes to make IU debut in 2022.

Illinois (9/2): Caught two passes for 22 yards ... made a 24-yard reception on IU's final drive of the first half on third-and-9. Idaho (9/10): Made two catches for 13 yards. Western Kentucky (9/17): Recorded four catches for 51 yards ... caught 30-yard pass on final drive of the third quarter. at Cincinnati (9/24): Made one catch for six yards. at Nebraska (10/1): Caught six passes for 57 yards ... scored on a 13-yard pass in the second quarter ... first career touchdown at Indiana. Michigan (10/8): Caught teamhigh seven passes for 57 yards.

	GP/GS	Rec	Yds	YPR	YPG	TD	Long	High
2019*	11/-	4	72	18	6.5	1	33-MER	33-MER
2020*	11/8	15	201	13.4	18.3	1	51-Duke	67-Duke
2021*	8/6	11	243	22.1	30.4	1	63-GT	110-GT
2022	6/2	22	206	9.4	34.3	1	30-WKU	57-2x
IU	6/2	22	206	9.4	34.3	1	30-WKU	57-2x
Totals	36/16	52	722	13.9	20.1	4	63-GT	110-GT

SIMMONS'	CAREER	<b>GAME-BY-GA</b>	ME (* -	at North Carolina)
----------	--------	-------------------	---------	--------------------

SIMIMONS CAREER GAME-B	5 Y -C	JAIVI		* - at	North Carolina)
2022	1	Receiv	vina		
Opponent		Yds		Lg	
Illinois	2	22	-	24	
Idaho	2	13		8	
Western Ky.	4	51	-	30	
at Cincinnati	1	6	_	6	
		57	-	15	
at Nebraska	6		I		
Michigan	7	57	-	13	
Totals	22	206	1	30	
2021*	- 1	Receiv	vina		
Opponent	No.			Lg	
at Virginia Tech	3	46	-	23	
Georgia State	3	73	1	41	
Virginia	-	-	-	-	
at Georgia Tech	3	110	_	63	
Duke	1	7	_	7	
			-		
Florida State	1	7	-	7	
Miami	-	-	-	-	
at Notre Dame	-	-	-	-	
Wake Forest		-DNP-			
at Pittsburgh		-DNP-	-		
Wofford		-DNP-	-		
at NC State		-DNP-	-		
South Carolina		-DNP-	-		
Totals	11	243	1	63	
2020*		Receiv			
Opponent	NO.	Yds	U	Lg	
Syracuse	-	-	-	-	
at Boston College	-	-	-	-	
Virginia Tech		-DNP-	-		
at Florida State	-	-	-	-	
NC State	5	38	-	9	
at Virginia	3	48	-	22	
at Duke	2	67	-	51	
Wake Forest	1	4	-	4	
Notre Dame	2	11	1	6	
Western Carolina	2	33	'	17	
Miami	-	-	-	-	
	-	-	-	-	
Texas A &M	-	-	-	-	
Totals	15	201	1	51	
2019*	R	eceivi	ng		
Opponent		Yds		Lg	
South Carolina	-	-	-	-	
Miami		-DNP-	-		
at Wake Forest	1	8	-	8	
Appalachian State		-DNP-		0	
Clemson			-	-	
	-		-		
at Georgia Tech	1	11	-	11	
at Virginia Tech	-	-	-	-	
Duke	1	20	-	20	
Virginia	-	-	-	-	
at Pittsburgh	-	-	-	-	
Mercer	1	33	1	33	
NC State	-	-	-	-	
Temple	-	-	-	-	
Totals	4	72	1	33	



#### **CAREER NOTES & RECORDS**

The 2019 Indiana Mr. Football and Gatorade Player of the Year joined the program as a walk-on... named the 5A Player of the Year in 2018 and 2019 ... USA TODAY and MaxPreps All-American ... four-time all-state selection ... holds state records in career rushing yardage (10,867) and career points, and single-season rushing touchdowns and total TDs ... closed his career with 175 total scores.

#### 2022 SEASON

Season: Appeared in four games.

Idaho (9/10): Made season debut on special teams.

#### **SPEGAL'S CAREER STATS - RUSHING**

	GP/GS	Car	Yds	YPC	YPG	TD	Long	High
2021	4/-	19	62	3.3	15.5	-	10-RU	37-PUR
2022	4/-	-	-	-	-	-	-	-
Totals	8/-	19	62	3.3	7.8	-	10-RU	37-PUR

#### SPEGAL'S CAREER GAME-BY-GAME

2022		Rush	ing	
Opponent	No.	Yds	TD	Lg
Illinois		-	DNF	-
Idaho	-	-	-	-
Western Ky.	-	-	-	-
at Cincinnati		-	DNF	-
at Nebraska	-	-	-	-
Michigan	-	-	-	-
Totals	-	-	-	-
2021		Rush	ina	
		Yds		1
Opponent	110.			
at lowa			DNF	
Idaho	1	3		3
Cincinnati			DNF	
at Western Ky.		-	DNF	-
at Penn State		-	DNF	-
Michigan State		-	DNF	-
Ohio State		-	DNF	-
at Maryland			DNF	
			DNF	
		-		
at Michigan	5			
at Michigan Rutgers	5	14	-	10
at Michigan Rutgers Minnesota	4	14 8	-	10 3
at Michigan Rutgers		14	-	10



#### **2022 SEASON**

Season: Appeared in all six games with one start ... made first career start agaisnt Michigan (10/8).

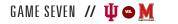
Western Kentucky (9/17): Made first career catch on 5-yard reception. at Cincinnati (9/24): Caught two balls for 28 yards. Michigan (10/8): Made first career start.

#### STEINFELDT'S CAREER STATS - RECEIVING

	GP/GS	Rec	Yds	YPR	YPG	TD	Long	High
2021	1/-	-	-	-	-	-	-	-
2022	6/1	3	42	14.0	7.0	-	17-CIN	28-CIN
Totals	7/1	3	42	14.0	6.0	-	17-CIN	28-CIN

#### STEINFELDT'S CAREER GAME-BY-GAME

F	Recei	ving			
No. Yds TD Lg					
-	-	-	-		
-	-	-	-		
1	14	-	14		
2	28	-	17		
-	-	-	-		
-	-	-	-		
3	42	-	17		
	<u>No.</u> - - 1	No. Yds  - 1 14 2 28  	  1 14 - 2 28 -  		



2021	Receiving	
Opponent	No. Yds TD Lg	
at lowa	-DNP-	
Idaho	-DNP-	
Cincinnati	-DNP-	
at Western Ky.	-DNP-	
at Penn State	-DNP-	
Michigan State	-DNP-	
Ohio State	-DNP-	
at Maryland	-DNP-	
at Michigan	-DNP-	
Rutgers	-DNP-	
Minnesota	-DNP-	
at Purdue		
Totals		

JAVON SWINTON WR || 6-2 || 190 || JR. STAFFORD, VA. 18

#### 2022 SEASON

Season: Appeared in five games with one start

**Illinois (9/2):** Caught two passes for eight yards. **Western Kentucky (9/17):** Made three catches for 28 yards. **at Nebraska (10/1):** Caught two passes for 33 yards ... career long catch of 28 yards in the second quarter. **Michigan (10/8):** Missed game due to injury.

#### SWINTON'S CAREER STATS - RECEIVING

	GP/GS	Rec	Yds	YPR	YPG	TD	Long	High
2020	8/1	4	52	13.0	6.5	-	17-RU	23-RU
2021	11/1	15	115	7.7	10.5	1	15-(2x)	33-IDA
2022	5/1	7	69	9.9	13.8	-	28-NEB	33-NEB
Totals	24/3	26	236	9.1	9.8	1	28-NEB	33-2x

#### SWINTON'S CAREER GAME-BY-GAME

Official of CAREEN GAME		0/1			
2022	F	Recei	ving		
Opponent	No.	Yds	TD	Lg	
Illinois	2	8	-	4	
Idaho	-	-	-	-	
Western Ky.	3	28	-	11	
at Cincinnati	-	-	-	-	
at Nebraska	2	33	-	28	
Michigan		-	DNP	-	
Totals	7	69	-	28	
2021	F	Recei	ving		
Opponent	No.	Yds	TD	Lg	
at lowa		-	DNP	-	
Idaho	3	33	1	15	
Cincinnati	-	-	-	-	
at Western Ky.	1	14	-	14	
at Penn State	1	14	-	14	
Michigan State	4	10	-	6	
Ohio State	1	3	-	3	
at Maryland	-	-	-	-	
at Michigan	-	-	-	-	
Rutgers	2	26	-	15	
Minnesota	1	7	-	7	
at Purdue	2	8	-	4	
Totals	13	107	1	15	
2020	F	Recei	ving		
Opponent		Yds		Lg	
Penn State	2	23	-	13	
at Rutgers	1	17	-	17	
Michigan	-	-	-	-	
at Michigan St.	1	12	-	12	
at Ohio State	-	-	-	-	
Maryland	-	-	-	-	
at Wisconsin	-	-	-	-	
vs. Ole Miss	-	-	-	-	
Totals	4	52	-	17	



#### 2022 SEASON

Season: Appeared in one game ... made collegiate debut against Idaho (9/10) ... one of 22 student-athletes to make collegiate debut in 2022.

Idaho (9/10): Appeared on offense in the fourth quarter.



#### **CAREER NOTES & RECORDS**

Earned degree in American studies with a minor in dutch studies from Cal  $\ldots$  first season with the Indiana program  $\ldots$  made IU debut in 2022 season opener

#### 2022 SEASON

Season: Appeared in all six games ... one of 16 transfer student-athletes to make IU debut in 2022.

Illinois (9/2): Recorded four tackles ... combined on a tackle for loss with Aaron Casey on fourth-and-goal during crucial goal-line stand in the fourth quarter ... teamed with Dasan McCullough on a fourth-quarter tackle for loss. Idaho (9/10): Made four tackles. Western Kentucky (9/17): Had one tackle ... added one pass breakup. at Nebraska (10/1): Made three stops. Michigan (10/8): Made one tackle.

#### TEVIS' CAREER STATS (\* - at Cal)

	GP/GS	Solo	Ast	Ttl	TFL	Sacks	FF	FR-Yds	Int-Yds	QBH	PBU
2018*	-	-	-	-	-	-	-	-	-	-	-
2019*	4/-	2	3	5	-	-	-	-	-	-	-
2020*	4/3	8	10	18	3.0-11	2.0-10	-	-	-	-	-
2021*	12/12	19	18	37	5.5-14	1.0-2	-	-	-	-	3
2022	6/-	2	11	13	2.0-4	-	-	-	-	-	1
IU	6/-	2	11	13	2.0-4	-	-	-	-	-	1
Totals	26/15	31	42	73	10.5-29	3.0-12	-	-	-	-	4

#### TEVIS' CAREER GAME-BY-GAME (\* - at Cal)

2022										
Opponent	Solo	Ast	Total	TFL	Sacks	FF	FR-Yds	Int-Yds	QBH	PBU
Illinois	-	4	4	2.0-4	-	-	-	-	-	-
Idaho	-	4	4	-	-	-	-	-	-	-
Western Ky.	1	-	1	-	-	-	-	-	-	1
at Cincinnati	-	-	-	-	-	-	-	-	-	-
at Nebraska	1	2	3	-	-	-	-	-	-	-
Michigan	-	1	1	-	-	-	-	-	-	-
Totals	2	11	13	2.0-4	-	-	-	-	-	1
2021*										
Opponent	Solo	Ast	Total	TFL	Sacks	FF	FR-Yds	Int-Yds	QBH	PBU
Nevada	3	3	6	2.5-7	-	-	-	-	-	-
at TCU	4	2	6	-	-	-	-	-	-	-
Sacramento St	tate0	2	2	-	-	-	-	-	-	1
at Washington	n -	3	3	-	-	-	-	-	-	1
Washington S	St. 2	3	5	1.0-3	-	-	-	-	-	1
at Oregon	-	1	1	-	-	-	-	-	-	-
Colorado	3	-	3	2.0-4	1.0-2	-	-	-	-	-
Oregon State	1	-	1	-	-	-	-	-	-	-
at Arizona	4	2	6	-	-	-	-	-	-	-
at Stanford	1	-	1	-	-	-	-	-	-	-
at UCLA	1	1	2	-	-	-	-	-	-	-
USC	-	1	1	-	-	-	-	-	-	-
Totals	19	18	37	5.5-14	1.0-2	-	-	-	-	3
2020*										
Opponent	Solo	Ast	Total	TFL	Sacks	FF	FR-Yds	Int-Yds	QBH	PBU
at UCLA	4	6	10	-	-	-	-	-	-	-
at Oregon Sta	ate 1	1	2	1.0-1	-	-	-	-	-	-
Stanford	2	2	4	2.0-10	2.0-10	-	-	-	-	-
Oregon	1	1	2	-	-	-	-	-	-	-
Totals	8	10	18	3.0-11	2.0-10	-	-	-	-	-

2019*										
Opponent	Solo	Ast	Total	TFL	Sacks	FF	FR-Yds	Int-Yds	QBH	PBU
UC Davis					-DNP-					
at Washington					-DNP-					
North Texas					-DNP-					
at Ole Miss					-DNP-					
Arizona State					-DNP-					
at Oregon					-DNP-					
Oregon State					-DNP-					
at Utah	1	2	3	-	-	-	-	-	-	-
Washington S	t.				-DNP-					
USC	1	1	2	-	-	-	-	-	-	-
at Stanford	-	-	-	-	-	-	-	-	-	-
at UCLA					-DNP-					
vs. Illinois	-	-	-	-	-	-	-	-	-	-
Totals	2	3	5	-	-	-	-	-	-	-

ANDREW TURVY LB || 6-2 || 222 || FR.-R CARMEL, IND. 4.

#### 2022 SEASON

 ${\rm Season:}$  Appeared in one game ... made collegiate debut against Idaho (9/10) ... one of 22 student-athletes to make collegiate debut in 2022.

Idaho (9/10): Appeared on special teams.



#### **CAREER NOTES & RECORDS**

Started the final two games of 2020 at quarterback ... transfer from Utah prior to the 2019 season ... ranked the No. 4 pro-style quarterback nationally by Rivals and the No. 13 player in California by 247Sports ... earned a place in the 2017 Elite 11 Finals as The Opening ... earned his degree in supply chain management from Indiana in May 2020 ... 2022 Team Captain.

#### **TUTTLE'S CAREER STATS - PASSING**

	GP/GS	Comp	Att	TD	INT	Yds	YPG	Long	High	
2019	5/-	6	11	-	-	34	6.8	11-EIU	18-EIU	
2020	3/2	44	72	2	1	362	120.7	35-WIS	201-OM	
2021	6/2	45	87	2	5	423	70.5	76-IDA	188-MSU	
2022	-	-	-	-	-	-	-	-	-	
Totals	14/4	95	170	4	6	819	58.5	76-IDA	201-OM	

#### TUTTLE'S CAREER STATS - RUSHING

	GP/GS	Car	Yds	YPC	YPG	TD	Long	High
2019	5/-	9	20	2.2	4.0	-	9-UCONN	9-UCONN
2020	3/2	15	37	2.5	12.3	-	11-WIS	45-OM
2021	6/2	16	14	0.9	2.3	-	12-RU	8-PSU
2022	-	-	-	-	-	-	-	-
Totals	14/4	40	71	1.8	5.1	-	12-RU	45-OM

### TUTTLE'S GAME-BY-GAME - PASSING

2022								
Opponent	Comp	Att	TD	INT	Pct.	Yds	Lg	
Illinois				-DNP-				
Idaho				-DNP-				
Western Ky.				-DNP-				
at Cincinnati				-DNP-				
Totals								
2021								
Opponent	Comp	Att	TD	INT	Pct.	Yds	Lg	
at lowa	0	2	-	-	-	-	-	
Idaho	2	4	1	-	.500	91	76	
Cincinnati				-DNP-				
at Western Ky.				-DNP-				
at Penn State	6	12	-	1	.500	77	27	
Michigan State	28	52	-	2	.538	188	22	
Ohio State	4	7	1	-	.571	41	15	
at Maryland			-D	NP (Inju	ry)-			
at Michigan			-D	NP (Inju	ry)-			
Rutgers	5	10	-	2	.500	26	15	
Minnesota			-D	NP (Inju	rv)-			
at Purdue				NP (Inju	,			
Totals	45	87	2	5	.559	423	76	

2020								
Opponent	Comp	Att	TD	INT	Pct.	Yds	Lg	
Penn State				-DNP-				
at Rutgers				-DNP-				
Michigan				-DNP-				
at Michigan St				-DNP-				
at Ohio State				-DNP-				
Maryland	5	5	-	-	1.000	31	22	
at Wisconsin	13	22	2	-	.591	130	35	
vs. Ole Miss	26	45	-	1	.578	201	20	
Totals	44	72	2	1	.602	362	35	
2019								
Opponent	Comp	Att	TD	INT	Pct.	Yds	Lg	
vs. Ball State				-DNP-				
Eastern Illinois	3	7	-	-	.429	18	11	
Ohio State	1	2	-	-	.500	4	4	
Connecticut	1	1	-	-	1.000	5	5	
at Michigan St				-DNP-				
Rutgers				-DNP-				
at Maryland				-DNP-				
at Nebraska				-DNP-				
Northwestern	-	-	-	-	-	-	-	
at Penn State				-DNP-				
Michigan	1	1	-	-	1.000	7	7	
at Purdue				-DNP-				
vs. Tennessee				-DNP-				
Totals	6	11	-	-	.545	34	11	

#### **TUTTLE'S GAME-BY-GAME - RUSHING**

2022 Rushing Opponent No. Yds TD Lg -DNP-Illinois Idaho -DNP--DNP-Western Ky. at Cincinnati -DNP-16 14 - 12 Totals 2021 Rushing Opponent No. Yds TD Lg at lowa ---Idaho -DNP-Cincinnati at Western Ky. -DNPat Penn State 4 8 - 10 Michigan State 5 - 11 -4 (-7) -Ohio State 5 -DNP (Injury)at Maryland at Michigan -DNP (Injury)-Rutgers 3 13 - 12 -DNP (Injury)-16 14 - 12 Minnesota Totals 2020 Rushing Opponent No. Yds TD Lg Penn State -DNPat Rutgers -DNP-Michigan -DNPat Michigan St. -DNP--DNPat Ohio State Maryland at Wisconsin 6 11 -3 vs. Ole Miss 9 26 9 -15 37 -9 Totals Rushing 2019 Opponent No. Yds TD Lg vs. Ball State -DNP-Eastern Illinois 7 - 4 2 Ohio State 2 (-5) -3 2 Connecticut 9 -5 at Michigan St. -DNP-Rutgers -DNPat Maryland -DNPat Nebraska -DNP-Northwestern 1 6 - 6 -DNPat Penn State Michigan 2 3 2 -DNPat Purdue vs. Tennessee -DNP-9 20 -6 Totals







#### 2022 SEASON

Season: Appeared in four games.

Illinois (9/2): Saw time on special teams. Idaho (9/10): Made an appearence on offense and special teams.

#### WALKER'S CAREER STATS - RECEIVING

	GP/GS	Rec	Yds	YPR	YPG	TD	Long	High
2020					-DNP-			
2021	2/-	-	-	-	-	-	-	-
2022	4/-	-	-	-	-	-	-	-
Totals	6/-	-	-	-	-	-		-



#### 2022 SEASON

 $\ensuremath{\textbf{Season:}}$  Appeared in all six games ... seen time on defense and special teams.

Western Kentucky (9/17): Made first career tackle. at Cincinnati (9/24): Recorded one tackle.

#### WATLEY-NEELY'S CAREER STATS

	GP/GS	Solo	Ast	Ttl	TFL	Sacks	FF	FR-Yds	Int-Yds	OBH	PBU
2020	2/-	-	-	-	-	-	-	-	-	-	-
2021						-DNP-					
2022	6/-	2	-	2	-	-	-	-	-	-	-
Totals	8/-	2	-	2	-	-	-	-	-	-	-

#### WATLEY-NEELY'S CAREER GAME-BY-GAME

2022										
Opponent	Solo	Ast	Total	TFL	Sacks	FF	FR-Yds	Int-Yds	QBH	PBU
Illinois	-	-	-	-	-	-	-	-	-	-
Idaho	-	-	-	-	-	-	-	-	-	-
Western Ky.	1	-	1	-	-	-	-	-	-	-
at Cincinnati	1	-	1	-	-	-	-	-	-	-
at Nebraska	-	-	-	-	-	-	-	-	-	-
Michigan	-	-	-	-	-	-	-	-	-	-
Totals	2	-	2	-	-	-	-	-	-	-
2020										
Opponent	Solo	Ast	Total	TFL	Sacks	FF	FR-Yds	Int-Yds	QBH	PBU
Penn State					-DNP-					
at Rutgers					-DNP-					
Michigan					-DNP-					
at Michigan St		-	-	-	-	-	-	-	-	-
at Ohio State					-DNP-					
Maryland	-	-	-	-	-	-	-	-	-	-
at Wisconsin					-DNP-					
vs. Ole Miss					-DNP-					
Totale					_			_		

Totals - - - - - - - - - -



#### **CAREER NOTES & RECORDS**

Appeared in 23 career games with seven starts ... five appearances came during the 2020 season ... made collegiate debut at Michigan State (11/14/20) ... redshirted his initial season on campus ... Academic All-Big Ten.

#### 2022 Season

45

Season: Started all five games at right guard.

**Illinois (9/2):** Protected Connor Bazelak to the tune of 330 yards passing. **Idaho** (9/10): Helped the offense pile up 436 yards of total offense, including 239 yards rushing ... part of an offensive line that did not allow a sack ... PFF charted one total pressure allowed, which tied for the fewest among Power 5 programs in Week 2 ... Paved the way for three different rushers to score touchdowns (Josh Henderson, Donaven McCulley, Shaun Shivers) ... protected Connor Bazelak in his eighth career multi-touchdown pass game. **Western Kentucky (9/17)**: Rotated snaps at right guard with Kahlil Benson ... also played on special teams ... protected quarterback Connor Bazelak as he threw for 364 yards and two touchdowns ... helped the offense gain 484 yards of total offense. **at Cincinnati (9/24)**: Started at right guard. **at Nebraska (10/1)**: Made start at right guard. **Michigan (10/8)**: Started at right guard.



#### **CAREER NOTES & RECORDS**

Appeared in 49 of 51 career games since arriving on campus ... ranks No. 2 on the team with 49 career appearances ... team's active leader in interceptions (6) ... tied for the team lead, and ranked No. 3 in the Big Ten, and No. 8 nationally in interceptions in 2020 ... opened 2020 with an interception in three straight games ... second-team All-Big Ten in 2020 ... wears No. 23 in remembrance of a pee-wee football teammate with who passed away from leukemia.

#### 2022 Season

Season: Started five games.

Illinois (9/2): Tallied six tackles ... Combined with Bradley Jennings Jr. on a fourthquarter tackle for loss ... recovered a fumble on the game's final play to seal the win. Idaho (9/10): Recorded a team-high eight tackles ... had one pass breakup. Western Kentucky (9/17): Recorded five tackles ... made one tackle for loss ... blocked a field goal in overtime that led to game-winning field goal for IU. at Cincinnati (9/24): Made three tackles ... recorded two pass breakups. at Nebraska (10/1): Logged one stop ... lone tackle went for 1-yard loss in the third quarter. Michigan (10/8): Missed game due to injury.

#### Ja. WILLIAMS' CAREER STATS

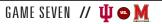
	GP/GS	Solo	Ast	Ttl	TFL	Sacks	FF	FR-Yds	Int-Yds	QBH	PBU
2018	12/-	19	3	22	1.0-3	1.0-3	-	-	1-2	-	2
2019	13/7	15	4	19	-	-	-	-	1-29	-	3
2020	8/5	26	4	30	2.0-7	1.0-3	-	-	4-93	2	1
2021	11/9	28	13	41	1.0-3	-	-	-	-	-	11
2022	5/5	16	7	23	2.5-8	-	-	1-0	-	-	4
Totals	49/26	104	31	135	6.5-21	2.0-6	-	1-0	6-124	2	21

NOTES: Owns one career blocked field goal (Western Kentucky, 2022).

#### Ja. WILLIAMS' CAREER GAME-BY-GAME

2022										
Opponent	Solo	Ast	Total	TFL	Sacks	FF	FR-Yds	Int-Yds	QBH	PBU
Illinois	4	2	6	0.5-2	-	-	1-0	-	-	-
Idaho	6	2	8	-	-	-	-	-	-	1
Western Ky.	3	2	5	1.0-5	-	-	-	-	-	1
at Cincinnati	2	1	2	-	-	-	-	-	-	2
at Nebraska	1	-	1	1.0-1	-	-	-	-	-	-
Michigan				-D	NP (Inju	ry)-				
Totals	16	7	23	2.5-8	-	-	1-0	-	-	4

79



2021										
Opponent	Solo	Ast	Total	TFL	Sacks	FF	FR-Yds	Int-Yds	QBH	PBU
at lowa	1	2	3	-	-	-	-	-	-	1
ldaho					-DNP-					
Cincinnati	1	1	2	-	-	-	-	-	-	-
at Western Ky.	2	3	5	-	-	-	-	-	-	1
at Penn State	4	2	6	-	-	-	-	-	-	1
Michigan State	2	-	2	-	-	-	-	-	-	-
Ohio State	5	2	7	-	-	-	-	-	-	2
at Maryland	6	-	6	-	-	-	-	-	-	1
at Michigan	2	1	3	-	-	-	-	-	-	3
Rutgers	2	1	3	-	-	-	-	-	-	1
Minnesota	1	-	1	1.0-3	-	-	-	-	-	1
at Purdue	2	1	3	-	-	-	-	-	-	-
Totals	26	12	38	1.0-3	-	-	-	-	-	11
2020										
	مام	∆ct	Total	TFL	Sacks	FF	FR-Yds	Int-Vds	OBH	PBU
Penn State	3	1	4		-		-	1-14	1	1
at Rutgers	3		3	1.0-4		-	-	1-0	1	-
Michigan	1		1	-	_	_	_	1-36	-	_
at Michigan St.		1	3	-	-	-	-	1-50	-	-
at Ohio State	6	1	7	1.0-3	1.0-3	-	-	-	-	-
Maryland	1	1	1	1.0-5	1.0-5	-	-	- 1-43	-	-
,	4	-	4	-	-	-	-	-	-	-
at Wisconsin vs. Ole Miss	4 6	-	4	-	-	-	-	-	-	-
Totals	26	4	30	2.0-7	1.0-3	-	-	4-93	2	1
	20	4	30	2.0-7	1.0-3	-	-	4-93	2	
2019										
			Total	TFL	Sacks	FF	FR-Yds		QBH	PBU
vs. Ball State	1	1	2	-	-	-	-	1-29	-	-
Eastern Illinois	-	-	-	-	-	-	-	-	-	1
Ohio State	- 4	-	- 4	-	-	-	-	-	-	1 1
Ohio State Connecticut	4 -	-	4 -	- -	-	- - -	- -	- -	-	
Ohio State Connecticut at Michigan St.	4 -	- - 1	4	- - -	- - -	- - -	- - -	- - -	-	
Ohio State Connecticut	4 -	- - 1 -	4 - 3 -	- - -	- - -		- - -	- - -		
Ohio State Connecticut at Michigan St. Rutgers at Maryland	4 -	- 1	4 - 3 - 1			-		- - - -	-	
Ohio State Connecticut at Michigan St. Rutgers	4 -	-	4 - 3 -			- - - -		- - - - -		1 - -
Ohio State Connecticut at Michigan St. Rutgers at Maryland	4 -	- 1	4 - 3 - 1 1 -						-	1 - -
Ohio State Connecticut at Michigan St. Rutgers at Maryland at Nebraska	4 - 2 - -	- 1	4 - 3 - 1 1 - 1			-				1 - -
Ohio State Connecticut at Michigan St. Rutgers at Maryland at Nebraska Northwestern	4 - 2 - - -	- 1	4 - 3 - 1 1 -			-			-	1 - -
Ohio State Connecticut at Michigan St. Rutgers at Maryland at Nebraska Northwestern at Penn State	4 - - - - 1	- 1	4 - 3 - 1 1 - 1			-			- - - - - - - - -	1 - -
Ohio State Connecticut at Michigan St. Rutgers at Maryland at Nebraska Northwestern at Penn State Michigan	4 - - - - 1	- 1 1	4 - 3 - 1 1 - 1 4			-			-	1 1
Ohio State Connecticut at Michigan St. Rutgers at Maryland at Nebraska Northwestern at Penn State Michigan at Purdue	4 - 2 - - 1 4 -	- 1	4 - 3 - 1 1 - 1 4 -	-	-			- - - - - - - - - - - - - - - - - - -		1 - -
Ohio State Connecticut at Michigan St. Rutgers at Maryland at Nebraska Northwestern at Penn State Michigan at Purdue vs. Tennessee <b>Totals</b>	4 - - - 1 4 - 3	- 1 1	4 - 3 - 1 1 - 1 4 - 3						-	1 1
Ohio State Connecticut at Michigan St. Rutgers at Maryland at Nebraska Northwestern at Penn State Michigan at Purdue vs. Tennessee Totals 2018	4 - 2  - 1 4 - 3 <b>15</b>	- 1 - - - - - <b>4</b>	4 - 1 1 - 1 4 - 3 <b>19</b>	- - - - - - - - - - - - - - -	- - - - - - - - - - - - - - - - - - -		- - - - - - - - - - - - - - - - - - -	- - - - - - - - - - - - - - - - - - -	- - - - - - - - - - - - - - - - - - -	1 - - - - - - - - 3
Ohio State Connecticut at Michigan St. Rutgers at Maryland at Nebraska Northwestern at Penn State Michigan at Purdue vs. Tennessee Totals 2018 Opponent	4 - - - 1 4 - 3 <b>15</b>	- 1 - - - - - 4 Ast	4 - 3 - 1 1 - 1 4 - 3 <b>19</b> <b>Total</b>	- - - - - - - - - - - - - - - - - - -	- - - - - - - - - - - - - - - - - - -		- - - - - - - - - - - - - - - - - - -	- - - - - - - - - - - - - - - - - - -	- - - - - - - - - - - - - - - - - - -	1 1
Ohio State Connecticut at Michigan St. Rutgers at Maryland at Nebraska Northwestern at Penn State Michigan at Purdue vs. Tennessee <b>Totals</b> <b>2018</b> <b>Opponent</b> at FIU	4 - 2  - 1 4 - 3 <b>15</b>	- 1 - - - - - <b>4</b>	4 - 3 - 1 1 - 1 4 - 3 <b>19</b> <b>Total</b> 3	- - - - - - - - - - - - - - - - - - -	- - - - - - - - - - - - - - - - - - -		- - - - - - - - - - - - - - - - - - -	- - - - - - - - - - - - - - - - - - -	- - - - - - - - - - - - - - - - - - -	1 - - - - - - - - 3
Ohio State Connecticut at Michigan St. Rutgers at Maryland at Nebraska Northwestern at Penn State Michigan at Purdue vs. Tennessee <b>Totals</b> <b>2018</b> <b>Opponent</b> at FIU Virginia	4 - 2  - 1 4 - 3 <b>15</b> <b>Solo</b> 2	- 1 - - - - - 4 Ast	4 - 3 - 1 1 - 1 4 - 3 <b>19</b> <b>Total</b>	-	- - - - - - - - - - - - - - - - - - -	- - - - - - - - - - - - - - - - - - -	- - - - - - - - - - - - - - - - - - -	- - - - - - - - - - - - - - - - - - -	- - - - - - - - - - - - - - - - - - -	1 - - 1 - - - 3 PBU
Ohio State Connecticut at Michigan St. Rutgers at Maryland at Nebraska Northwestern at Penn State Michigan at Purdue vs. Tennessee <b>Totals</b> <b>2018</b> <b>Opponent</b> at FIU Virginia Ball State	4 - 2 - - 1 4 - 3 <b>15</b> <b>Solo</b> 2 - 4	- 1 - - - - - 4 Ast	4 - 3 - 1 1 - 1 4 - 3 <b>19</b> <b>Total</b> 3 - 4	-	- - - - - - - - - - - - - - - - - - -	- - - - - - - - - - - - - - - - - - -	- - - - - - - - - - - - - - - - - - -	- - - - - - - - - - - - - - - - - - -	- - - - - - - - - - - - - - - - - - -	1 - - - - - - - - - - - - - - - 3 <b>PBU</b>
Ohio State Connecticut at Michigan St. Rutgers at Maryland at Nebraska Northwestern at Penn State Michigan at Purdue vs. Tennessee Totals 2018 Opponent at FIU Virginia Ball State Michigan State	4 - - - - 1 4 - 3 <b>15</b> <b>Solo</b> 2 - 4 4	1 1 - - - - 4 <b>Ast</b> 1 - - - - - - - - - - - - - - - - - -	4 - 3 - 1 1 - 1 4 - 3 <b>19</b> <b>Total</b> 3 - 4 1	- - -		- - - - - - - - - - - - - - - - - - -	- - - - - - - - - - - - - - - - - - -	- - - - - - - - - - - - - - - - - - -	- - - - - - - - - - - - - - - - - - -	1 - - - - - - - - - - - - - - - 3 <b>PBU</b>
Ohio State Connecticut at Michigan St. Rutgers at Maryland at Nebraska Northwestern at Penn State Michigan at Purdue vs. Tennessee Totals 2018 Opponent at FIU Virginia Ball State Michigan State at Rutgers	4 - - - - - 1 4 - 3 <b>15</b> <b>Solo</b> 2 - 4 4 1 4	- 1 - - - - - 4 Ast	4 - 3 - 1 1 - 1 4 - 3 <b>19</b> <b>Total</b> 3 - 4 1 5	-	- - - - - - - - - - - - - - - - - - -	- - - - - - - - - - - - - - - - - - -	- - - - - - - - - - - - - - - - - - -	- - - - - - - - - - - - - - - - - - -	- - - - - - - - - - - - - - - - - - -	1 - - - - - - - - - - - - - - - 3 <b>PBU</b>
Ohio State Connecticut at Michigan St. Rutgers at Maryland at Nebraska Northwestern at Penn State Michigan at Purdue vs. Tennessee <b>Totals</b> <b>2018</b> <b>Opponent</b> at FIU Virginia Ball State Michigan State at Ohio State	4 - - - - 1 4 - 3 <b>15</b> <b>Solo</b> 2 - 4 4	1 1 - - - - 4 <b>Ast</b> 1 - - - - - - - - - - - - - - - - - -	4 - 3 - 1 1 - 1 4 - 3 <b>19</b> <b>Total</b> 3 - 4 1	- - -		- - - - - - - - - - - - - - - - - - -	- - - - - - - - - - - - - - - - - - -	- - - - - - - - - - - - - - - - - - -	- - - - - - - - - - - - - - - - - - -	1 - - - - - - - - - - - - - - - 3 <b>PBU</b>
Ohio State Connecticut at Michigan St. Rutgers at Maryland at Nebraska Northwestern at Penn State Michigan at Purdue vs. Tennessee <b>Totals</b> <b>2018</b> <b>Opponent</b> at FIU Virginia Ball State Michigan State at Ohio State Iowa	4 - 2  - 1 4 - 3 <b>15</b> <b>Solo</b> 2 - 4 4 1 4 1 -	1 1 - - - - 4 <b>Ast</b> 1 - - - - - - - - - - - - - - - - - -	4 - 3 - 1 1 - 1 4 - <b>3</b> <b>19</b> <b>Total</b> 3 - 4 1 5 1 - 5 1 -	- - -		- - - - - - - - - - - - - - - - - - -	- - - - - - - - - - - - - - - - - - -	- - - - - - - - - - - - - - - - - - -	- - - - - - - - - - - - - - - - - - -	1 - - - - - - - - - - - - - - - 3 <b>PBU</b>
Ohio State Connecticut at Michigan St. Rutgers at Maryland at Nebraska Northwestern at Penn State Michigan at Purdue vs. Tennessee <b>Totals</b> <b>2018</b> <b>Opponent</b> at FIU Virginia Ball State Michigan State at Ohio State Iowa Penn State	4 - - - - 1 4 - 3 <b>15</b> <b>Solo</b> 2 - 4 4 1 - 1 - 1	1 1 - - - 4 <b>Ast</b> 1 - - 1 - 1 - - - 1 -	4 - 3 - 1 1 - 1 - 3 <b>19</b> <b>Total</b> 3 - 4 1 5 1 - 1 - 1	- - -		- - - - - - - - - - - - - - - - - - -	- - - - - - - - - - - - - - - - - - -	- - - - - - - - - - - - - - - - - - -	- - - - - - - - - - - - - - - - - - -	1 - - - - - - - - - - - - - - - 3 <b>PBU</b>
Ohio State Connecticut at Michigan St. Rutgers at Maryland at Nebraska Northwestern at Penn State Michigan at Purdue vs. Tennessee Totals 2018 Opponent at FIU Virginia Ball State Michigan State at Rutgers at Ohio State Iowa Penn State at Minnesota	4 - - - 1 4 - - - 1 4 - - 1 5 <b>Solo</b> 2 - 4 1 1 - - 4 1 - - - - - - - - - - - -	1 1 - - - - 4 <b>Ast</b> 1 - - - - - - - - - - - - - - - - - -	4 - 1 1 - 1 4 - 3 <b>19</b> <b>Total</b> 3 - 4 1 5 1 5 1 - 1 1 1	- - -		- - - - - - - - - - - - - - - - - - -	- - - - - - - - - - - - - - - - - - -	- - - - - - - - - - - - - - - - - - -	- - - - - - - - - - - - - - - - - - -	1 - - - - - - - - - - - - - - - - - - -
Ohio State Connecticut at Michigan St. Rutgers at Maryland at Nebraska Northwestern at Penn State Michigan at Purdue vs. Tennessee Totals 2018 Opponent at FIU Virginia Ball State Michigan State at Rutgers at Ohio State Iowa Penn State at Minnesota Maryland	4 - - - - - - - - - - - - - - - - - - -	1 1 - - - 4 <b>Ast</b> 1 - - 1 - 1 - - - 1 -	4 - 3 - 1 1 - 1 4 - 3 - <b>19</b> <b>Total</b> 3 - 4 1 5 1 - 1 1 3 - 1 1 3	- - -		- - - - - - - - - - - - - - - - - - -	- - - - - - - - - - - - - - - - - - -	- - - - - - - - - - - - - - - - - - -	- - - - - - - - - - - - - - - - - - -	1 - - - - - - - - - - - - - - - 3 <b>PBU</b>
Ohio State Connecticut at Michigan St. Rutgers at Maryland at Nebraska Northwestern at Penn State Michigan at Purdue vs. Tennessee Totals 2018 Opponent at FIU Virginia Ball State Michigan State at Ohio State Iowa Penn State at Minnesota Maryland at Michigan	4 - - - 1 4 - - - 1 4 - 3 <b>35</b> - 4 1 - 4 1 - - 4 1 - - - - - - - - - -	1 1 - - 4 <b>Ast</b> 1 - 1 - 1 - 1 - 1 -	4 - 3 - 1 1 - 1 4 - 3 <b>19</b> <b>Total</b> 3 - 4 1 5 1 - 1 1 5 2	- - -		- - - - - - - - - - - - - - - - - - -	- - - - - - - - - - - - - - - - - - -	- - - - - - - - - - - - - - - - - - -	- - - - - - - - - - - - - - - - - - -	1 - - - - - - - - - - - - - - - - - - -
Ohio State Connecticut at Michigan St. Rutgers at Maryland at Nebraska Northwestern at Penn State Michigan at Purdue vs. Tennessee Totals 2018 Opponent at FIU Virginia Ball State Michigan State at Rutgers at Ohio State Iowa Penn State at Minnesota Maryland	4 - - - - - - - - - - - - - - - - - - -	1 1 - - - 4 <b>Ast</b> 1 - - 1 - 1 - - - 1 -	4 - 3 - 1 1 - 1 4 - 3 - <b>19</b> <b>Total</b> 3 - 4 1 5 1 - 1 1 3 - 1 1 3	- - -		- - - - - - - - - - - - - - - - - - -	- - - - - - - - - - - - - - - - - - -	- - - - - - - - - - - - - - - - - - -	- - - - - - - - - - - - - - - - - - -	1 - - - - - - - - - - - - - - - - - - -



#### **CAREER NOTES & RECORDS**

Appeared in all 39 career games since arriving on campus ... served as the primary long snapper in every game of his career ... has two career tackles, both coming during the 2021 season.

#### **2022 SEASON**

Season: Started all six games at long snapper.



95