DIANA BASEBALL

130TH SEASON || 116 MLB DRAFT PICKS || 22 ALL-AMERICANS || 11 BIG TEN CHAMPIONSHIPS || 10 NCAA TOURNAMENT APPEARANCES

2024 SCHEDUI

2024 SCHEDULE					
Febru	February (6-2)				
	all at the Beach (Myrtle Beach	, S.C.; Brooks Stadium)	(
16	#12 Duke	ESPN+	L, 3-6		
17	at #18 Coastal Carolina	ESPN+	W, 7-2		
18	George Mason	ESPN+	W, 9-3		
20	Miami (Ohio)	B1G+	W, 12-6		
23	at Baylor	ESPN+	W, 8-4		
24	at Baylor	ESPN+	W, 6-1		
25	at Baylor	ESPN+	W, 15-5 (8 Inn.)		
27	Purdue Fort Wayne	B1G+	L, 6-9		
March			(9-12)		
	Classic (Frisco, Texas; Riders Fi	,			
1	#16 Alabama	D1Baseball.com	L, 0-12 (7 Inn.)		
2	#25 Dallas Baptist	D1Baseball.com	W, 9-7		
3	Arizona	D1Baseball.com	L, 1-12 (7 Inn.)		
б	Northern Kentucky	B1G+	W, 11-5		
9	Troy	B1G+	L, 1-8		
10	Troy - 1	B1G+	W, 10-7		
10	Troy - 2	B1G+	L, 11-15		
12	at #9 Vanderbilt	SEC Network+	L, 5-13		
13	Illinois State	B1G+	L, 6-16 (7 inn.)		
15	Belmont	B1G+	L, 3-9		
16	Belmont	B1G+	W, 15-10		
17	Belmont	B1G+	W, 15-7		
19	at Indiana State	ESPN+	L, 7-15		
22	Illinois*	BTN+	L, 1-9		
23	Illinois*	BTN+	W, 8-1		
24	Illinois*	BTN+	L, 8-15		
26	Middle Tennessee	BTN+	W, 12-5		
28	at Butler	FloBaseball	L, 2-6		
29	Butler	BTN+	W, 11-2		
30	Butler - 1	BTN+	W, 22-3 (7 inn.)		
	Butler - 2	BTN+	L, 5-8		
April			(10-4-1)		
2	#17 Indiana State	BTN+	W, 16-7		
5	at Maryland*	BTN+	W, 15-4		
6	at Maryland*	BTN+	W, 14-2		
7	at Maryland*	BTN+	L, 5-6		
12	Penn State*	BTN+	L, 4-15		
13	Penn State*	BTN+	W, 10-9		
14	Penn State*	BTN+	W, 12-3		
16	Evansville	BTN+	L, 4-5		
20	at Minnesota*	BTN+	W, 7-1		
21	at Minnesota - 1*	BTN+	L, 2-13 (7 inn.)		
21	at Minnesota - 2*	BTN+	W, 18-8		
24	at Ball State		T, 7-7 (12 inn.)		
26	Rutgers*	BTN+	W, 8-3		
27	Rutgers*	BTN+	W, 12-6		
28	Rutgers*	Big Ten Network	W, 18-6 (7 inn.)		
May			(2-1)		
3	at Purdue*	BTN+	L, 4-7		
4	at Purdue*	BTN+	W, 10-2		
5	at Purdue*	BTN+	W, 5-4		
10	at Nebraska*	BTN+	7:00 PM		
11	at Nebraska*	Big Ten Network	7:00 PM		
12	at Nebraska*	Big Ten Network	1:00 PM		
14	at Louisville	ACCNX	6:00 PM		
16	Michigan*	BTN+	6:00 PM		
17	Michigan*	BTN+	6:00 PM		
18	Michigan*	BTN+	2:00 PM		
Big Ten Tournament (Omaha, Neb.; Charles Schwab Field)					
21	B1G Quarterfinals	Big Ten Network	TBD		

All times eastern and subject to change

* - Big Ten Conference game

Rankings listed from D1Baseball



Indiana Hoosiers Record: 27-19-1, 12-6 B1G Head Coach: Jeff Mercer Indiana Record: 169-118-1 (6th Year) Career Record: 246-166-1 (8th Year)



GAMES 48-50 - NEBRASKA

Nebraska Cornhuskers Record: 30-17, 12-6 B1G Head Coach: Will Bolt Cincinnati Record: 127-92-1 (5th Year) Career Record: 127-92-1 (5th Year) 8**1**C

Indiana at Nebraska Hawks Field at Haymarket Park (Lincoln, Neb.)				
Opponent:	Nebraska	Nebraska	Nebraska	
First Pitch:	7 p.m. ET	7 p.m. ET	1 p.m. ET	
TV:	BTN+	Big Ten Network	Big Ten Network	
Internet Stream:	btnplus.com/watch	foxsports.com/watch	foxsports.com/watch	
Radio:	Indiana Hoosiers Sports Network	Indiana Hoosiers Sports Network	Indiana Hoosiers Sports Network	
Indiana Probable:	Ty Bothwell, LHP (6-2, 5.46 ERA)	Connor Foley, RHP (4-1, 4.53 ERA)	TBD	

CAMEDAV INCODMATIO

FIRST PITCH

TURNED THE TABLES IN WEST LAFAYETTE

Down to its final two outs on Sunday, the Indiana Baseball team pulled off a miraculous comeback, using three singles, three walks and a fielding error to score four runs in the ninth and take the lead. Jacob Vogel recorded the final three outs to secure the series win.

• IU scored 15 runs in the seventh inning or later this weekend, including all 10 in Saturday's victory, taking the series in West Lafayette for the first time since 2002. Potentially a season-defining win, the Hoosiers remain just a game back of league leaders Illinois with six to play.

MASSIVE SEVEN-GAME STRETCH IN MAY

Now comes the fun part of the schedule. Despite injuries, and a rough month of March, IU has
kept its head above water with a chance at a conference title. The Hoosiers have seven games
left, all against power five schools.

 After a midweek against Cincinnati was canceled, there are seven chances left to boost the RPI in the right direction. The Hoosiers then head to Lincoln for a massive Big Ten road series against Nebraska, a fellow 12-6 team in the league.

DT SHINES IN LEADOFF SPOT

Head coach Jeff Mercer moved Devin Taylor to the leadoff role before the Rutgers series to spell
the struggling Carter Mathison. Taylor, who hardly sees any pitches to hit, has made opposing
pitchers pay in the last six games.

 In that stretch, the sophomore is hitting .462 (12-26) with four home runs, seven RBIs, nine runs, a double and a triple. Most of those outs have been hard hit balls right at defenders. He has his season average up to .356 and is seeing the ball with confidence right now.

HOW 'BOUT THE BULLPEN?

 IU's bullpen, which has been forced into uncomfortable positions this season, has finally begun to turn the corner. Pitchers, who are in weekend roles due to injury, have taken big leaps including the likes of Aydan Decker-Petty, Drew Buhr and Jacob Vogel.

In 26 innings this past weekend, the Hoosiers allowed just nine earned runs. Eight different
pitchers threw. The bullpen threw 20.1 of those innings and only allowed five earned runs. Jacob
Vogel gave IU four scoreless while Drew Buhr handed the Hoosiers 4.2 innings of no-run action.

THE BIG TEN'S BIGGEST WEEKEND

• When the Big Ten schedule was released, this weekend wasn't necessarily circled. However, the top six teams in the league will all meet as the Big Ten title picture potentially becomes clearer.

 Indiana and Nebraska will meet in Lincoln, Purdue and Michigan play in Ann Arbor and Illinois hosts lowa in Champaign. All six teams are separated by no more than 1.5 games in the conference standings.

ROAD SERIES WINS

 When IU heads to Nebraska this weekend, it will be looking to win its fourth and final Big Ten series on the road this year. IU hasn't won all four Big Ten road weekends in the same year since dominating the league in 2014.

Big Ten Road Series Wins (Perfect 4/4)

2024	at Maryland (2-1), at Minnesota (2-1) at Purdue (2-1), at Nebraska (TBD)
2014	at Ohio State (3-0), at Iowa (3-0), at Illinois (2-1), at Penn State (3-0)

HOOSIER WATCH

#23 Joey Brenczewski • Redshirt Freshman First Baseman

- 4-5, 2 HR, 7 RBI, 3 R in win over Penn State (4/14)
- Set then-freshman single-game RBI record (7)
- Big Ten Freshman of the Week (4/8)
 Two four-hit games in Big Ten play
- 11-game hitting streak (ended on Sunday)
- s in game menny streak (chaca on sanda


#5 Devin Taylor • Sophomore Left fielder

. .356 avg., 67 H, 12 HR, 38 RBI, 52 R, 9 2B, 31 BB
 Hitting .462 (12-26) in six games as leadoff hitter
 Back-to-back seasons of 12+ home runs

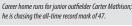
- Riding a 10-game hitting streak
- 130 hits in 101 games of college baseball



NUMBERS TO KNOW



Teams that IU will play in 2024 that made the 2023 NCAA Tournament.



The number of career doubles for junior third baseman Josh Pyne. He's chasing the all-time mark of 63.

41

56

202	4 BASEBALL ROSTER						
#	Name	Pos.	B/T	Ht.	Wt.	CI.	Hometown/High School (Previous School)
2	Jasen Oliver	INF	S/R	5-11	182	Fr.	Almont, Mich./Orchard Lake St. Mary's Prep
3	Carter Mathison	OF	L/L	6-2	215	Jr.	Fort Wayne, Ind./Homestead Senior
5	Devin Taylor	OF	L/R	6-1	215	So.	Cincinnati, Ohio/LaSalle
6	TJ Schuyler	C	R/R	6-2	226	Fr.	Antioch, III./Antioch
7	Hayden Carlson	INF	R/R	6-1	180	Fr.	San Clemente, Calif./Capistrano Valley Christian
8	Tyler Cerny	INF	R/R	6-2	205	So.	Greenwood, Ind./Center Grove
9	Brock Tibbitts	C/INF	R/R	6-4	225	Jr.	New Albany, Ohio/New Albany
10	Morgan Colopy	OF	R/R	6-1	225	Sr.+	Centerville, Ohio/Centerville
11	Brayden Bakes	OF	L/R	5-10	190	Fr.	Algonquin, III./Huntley
12	Cal Sefcik	INF	R/R	6-0	225	Fr.	Palos Heights, III./Marist
13	Andrew Wiggins	OF	L/R	6-4	225	Fr.	Indianapolis, Ind./Heritage Christian
14	Connor Foley	RHP	R/R	6-5	235	So.	Jasper, Ind./Jasper
15	Brandon Burckel	INF	R/R	5-10	180	Jr.	Lindale, Texas/Lindale (Houston)
16	Jack Moffitt	RHP	R/R	6-7	255	Sr.	Seattle, Wash./Seattle Prep (Gonzaga)
17	Ben Grable	RHP	R/R	6-4	220	Sr.	Pasadena, Calif./Flintridge Prepatory (Northwestern)
18	Grant Holderfield	LHP	L/L	6-3	225	RS-So.	Oak Park, III./Oak Park & River Forest
19	Brandon Keyster	LHP	L/L	6-3	205	RS-So.	Channahon, III./Minooka (John A. Logan College)
20	Nick Mitchell	OF	L/R	5-10	185	Jr.	Carmel, Ind./Carmel (Western Illinois)
21	Jacob Vogel	RHP	R/R	6-7	260	RS-Fr.	North Vernon, Ind./Jennings County
23	Joey Brenczewski	INF	S/R	6-3	195	RS-Fr.	Fishers, Ind./Fishers
24	Drew Buhr	RHP	L/R	6-1	208	Grad.	Austin, Ind./Austin (Bellarmine)
26	Seth Benes	RHP	R/R	6-2	215	Fr.	O'Fallon, Mo./Liberty-Wentzville
28	Sam Murrison	OF	R/R	5-11	175	Sr.	Boca Raton, Fla./American Heritage
29	Ryan Kraft	LHP	L/L	6-4	225	Jr.	Mokena, III./Lincoln-Way Central
30	Seti Manase	RHP	R/R	6-4	245	Sr.	Puyallup, Washington/Graham Kapowsin (Tacoma C.C.)
31	Evan Whiteaker	RHP	R/R	6-4	210	So.	West Chester, Ohio/Lakota East
32	Josh Pyne	INF	R/R	6-0	200	Jr.	Bloomfield, Ind./Linton-Stockton
33	AJ Shepard	С	R/R	5-11	225	RS-Fr.	Manassas, Va./Patriot
34	Ryan Rushing	LHP	R/L	5-10	191	Fr.	Bradenton, Fla./IMG Academy
35	Evan O'Neill	RHP	R/R	6-4	225	Fr.	Alpharetta, Ga./Blessed Trinity Catholic
37	Luke Sinnard	RHP	R/R	6-8	250	Jr.	Hendersonville, Tenn./Beech (Western Kentucky)
39	Eli Shaw	RHP	R/R	6-2	220	Fr.	Indianapolis, Ind./Warren Central
40	Ethan Phillips	RHP	S/R	6-1	195	So.	Dunedin, Fla./Calvary Christian
41	Ty Bothwell	LHP	L/L	5-10	205	Grad.	Hebron, Ind./Boone Grove
42	Austin Bode	C	L/R	6-0	200	Jr.	Columbus, Ind./Columbus North (Louisville)
43	Ty Rybarczyk	RHP	R/R	5-10	180	Grad	Spring Valley, III./Hall (Illinois)
44	Jake Stadler	С	L/R	6-1	215	RS-Jr.	Greenfield, Ind./Mt. Vernon (Purdue)
45	Julian Tonghini	RHP	R/R	6-3	205	Jr.	New Canaan, Conn./Salisbury School (Boston College)
46	Matthew Bohnert	LHP	L/L	5-7	185	Sr.	Cave Creek, Ariz./Cactus Shadows (Lipscomb)
51	Brayden Risedorph	RHP	R/R	6-3	240	So.	Kendallville, Ind./East Noble
55	Aydan Decker-Petty	RHP	R/R	6-5	196	So.	New Castle, Ind./New Castle

INDIANA ROSTER BREAKDOWN Pitchers (R)

14	Foley, Connor	Jasper, Ind.
16	Moffitt, Jack	Seattle, Wash.
17	Grable, Ben	Pasadena, Calif.
21	Vogel, Jacob	North Vernon, Ind.
24	Buhr, Drew	Austin, Ind.
26	Benes, Seth	O'Fallon, Mo.
30	Manase, Seti	Puyallup, Wash.
31	Whiteaker, Evan	West Chester, Ohio
35	O'Neill, Evan	Alpharetta, Ga.
37	Sinnard, Luke	Hendersonville, Tenn.
39	Shaw, Eli	Indianapolis, Ind.
40	Phillips, Ethan	Dunedin, Fla.
43	Rybarczyk, Ty	Spring Valley, III.
51	Risedorph, Brayden	Kendallville, Ind.
55	Decker-Petty, Aydan	New Castle, Ind.

Ψ

Pitchers (L)

18	Holderfield, Grant	Oak Park, III.
19	Keyster, Brandon	Channahon, III.
29	Kraft, Ryan	Mokena, III.
34	Rushing, Ryan	Bradenton, Fla.
41	Bothwell, Ty	Hebron, Ind.
46	Bohnert, Matthew	Cave Creek, Ariz.

Catchers

6	Schuyler, TJ	Antioch, III.
9	Tibbitts, Brock	New Albany, Ohio
33	Shepard, AJ	Manassas, Va.
42	Bode, Austin	Columbus, Ind.
44	Stadler, Jake	Greenfield, Ind.

Infielders

2	Oliver, Jasen	Almont, Mich.
7	Carlson, Hayden	San Clemente, Calif.
8	Cerny, Tyler	Greenwood, Ind.
12	Sefcik, Cal	Palos Heights, III.
15	Burckel, Brandon	Lindale, Texas
23	Brenczewski, Joey	Fishers, Ind.
32	Pyne, Josh	Bloomfield, Ind.

Outfielders

3	Mathison, Carter	Fort Wayne, Ind.
5	Taylor, Devin	Cincinnati, Ohio
10	Colopy, Morgan	Centerville, Ohio
11	Bakes, Brayden	Algonquin, III.
13	Wiggins, Andrew	Indianapolis, Ind.
20	Mitchell, Nick	Carmel, Ind.
28	Murrison, Sam	Boca Raton, Fla.

STAFF	
Coaching Staff	
22 - Jeff Mercer (Head Coach)	6th Season
4 - Derek Simmons (Assistant Coach/Recruiting Coordinator)	5th Season
25 - Dustin Glant (Assistant Coach)	3rd Season
1 - Zach Weatherford (Assistant Coach)	3rd Season

Director of Player Development/Operations	Denton Sagerman (6th Season)
Special Assistant to the Head Coach	Scott Rolen (6th Season)
Athletic Trainer	Joel Langemaat (16th Season)
Athletic Performance Coach	Chris Virtue (17th Season)

PRONUNCIATION GUIDE

Seth Benes	ben-ess
Joey Brenczewski	Brin-CHESS-key
Brandon Burckel	BUR-KELL
Drew Buhr	BURR
Tyler Cerny	Sir-knee
Morgan Colopy	coll-uh-P
Seti Manase	set-ee Muh-nahh-say
Carter Mathison	math-uh-sun
Josh Pyne	pine
Brayden Risedorph	rise-dorf
Ty Rybarczyk	ruh-bar-chick
TJ Schuyler	sky-ler
Cal Sefcik	sef-sick
Julian Tonghini	tun-G-NEE
Evan Whiteaker	white-aker

School Information	
Location	Bloomington, Indiana
Population	85,071
Founded	1820
Enrollment	47,527
Nickname	Hoosiers
Colors	Cream and Crimson
Conference	Big Ten
University President	Pamela Whitten
Athletics Director	Scott Dolson
Faculty Athletics Representative	Dr. Kurt Zorn
Bart Kaufman Field	
	March 20, 2013
Bart Kaufman Field Opened	March 20, 2013 Miami (Ohio); W, 15-1
	,
Opened	Miami (Ohio); W, 15-1
Opened Record	Miami (Ohio); W, 15-1 203-73-1 (.735)
Opened Record Capacity	Miami (Ohio); W, 15-1 203-73-1 (.735) 4,000
Opened Record Capacity Dimensions Attendance Record	Miami (Ohio); W, 15-1 203-73-1 (.735) 4,000 330-370-400-380-340
Opened Record Capacity Dimensions Attendance Record	Miami (Ohio); W, 15-1 203-73-1 (.735) 4,000 330-370-400-380-340 4,312 ford; 5/31/14 (NCAA Super Regional)

TEAM INFORMATION

2024 Team Information	
2023 Overall Record	43-20
Home/Road/Neutral Site	26-4/14-13/3-3
2023 Big Ten Record (Finish)	16-8 (2nd)
Position Starters Returning/Lost (25-p	lus starts) 5/4
Pitchers Returning/Lost (10-plus appe	arances) 10/6
Letterwinners Returning/Lost	17/16
Newcomers	18 (10 freshmen, 8 transfers)
Program Information	
First Year of Baseball	1895 (130th season)
First Year in Big Ten	1899
All-Time Record (Win %)	2,465-1,911-25 (.563)
All-Time Big Ten Record (Win %)	869-1,025-8 (.459)
Big Ten Championships (Last)	7 (2019)
Big Ten Tournaments (Last)	18 (2023)
Big Ten Tournament Record (W	(in %) 31-30 (.508)
Big Ten Tournament Champion	ships (Last) 4 (2014)
NCAA Tournaments (Last)	10 (2023)
NCAA Super Regionals (Last)	1 (2013)

INDIANA STRATEGIC COMMUNICATIONS

CONTACT INFORMATION

Jared Rigdon - Assistant Director of Strategic Communications		
2nd Season • Indiana ('21) • Volleyball, Baseball		
Phone	(317) 847-3953	

•	Phone	(317) 847-3953	
•	Email	jmrigdon@iu.edu	
•	Twitter	@RigdonJared	

MEDIA INFORMATION

INTERVIEW PROTOCOL

Please contact Jared Rigdon for all player and coach interviews. Select players and head coach Jeff Mercer will be made available following each home contest and at request following road games. Social Media Handles

@IndianaBase
@IndianaBase
@IndianaBase

SERIES HISTORY

INDIANA vs. NEBRASKA

All-Time Series: Nebraska leads 14-13-1 Last Meeting: L, 7-19 (April 24th, 2022)

Recent Meetings

Date	Site	Result
4/24/22	Bloomington, Ind.	L, 7-19
4/23/22	Bloomington, Ind.	W, 8-1
4/22/22	Bloomington, Ind.	W, 8-7
5/22/21	Bloomington, Ind.	L, 1-3
5/21/21	Bloomington, Ind.	L, 5-8
5/9/21	Piscataway, N.J.	W, 4-2
5/8/21	Piscataway, N.J.	L, 6-7
5/13/18	Lincoln, Neb.	W, 8-6
5/12/18	Lincoln, Neb.	W, 6-3
5/11/18	Lincoln, Neb.	L, 2-5

WHAT'S RETURNING?

Indiana Baseball Returning Numbers

Hitting

Stat	% Returning	2023 Leader	Returning Leader
Hits	374/655 (.570)	Glasser (95)	Tibbitts (86)
Runs	273/486 (.562)	Glasser (70)	Tibbitts/Taylor (61)
RBI's	299/451 (.640)	Tibbitts (68)	Tibbitts (68)
Home Runs	53/77 (.688)	Taylor (16)	Taylor (16)
Doubles	70/131 (.534)	Glasser (19)	Tibbitts (17)
Triples	16/19 (.842)	Cerny/Tibbitts (4)	Cerny/Tibbitts (4)
At-Bats	1204/2197 (.548)	Glasser (266)	Pyne (254)

Indiana Baseball Returning Numbers

Pitching

Stat	% Returning	2023 Leader	Returning Leader
IP	288.1/566.1 (.518)	Sinnard (86.1)	Kraft (61.2)
Strikeouts	283/593 (.477)	Risedorph (60)	Risedorph (60)
Appearances	-	Risedorph (25)	Risedorph (25)
Starts	-	Sinnard (16)	Manase (13)

* Starting pitcher Luke Sinnard is expected to miss most, if not, all of the '24 season

2024 PRESEASON HONORS

Individual Hone	ors
Name	Honor
Devin Taylor	Perfect Game Preseason All-American
Andrew Wiggins	Perfect Game Top 75 Freshmen
Cal Sefcik	Perfect Game Top 75 Freshmen
Devin Taylor	Perfect Game Top 100 Sophomores
Carter Mathison	Perfect Game Top 100 Juniors
Luke Sinnard	Perfect Game Top 100 Juniors
Brock Tibbitts	Perfect Game Top 100 Juniors
Morgan Colopy	Perfect Game Top 50 Seniors
Devin Taylor	Big Ten Preseason Player of the Year (PG)
Devin Taylor	Perfect Game Preseason All-Big Ten Team
Josh Pyne	Perfect Game Preseason All-Big Ten Team
Brock Tibbitts	Perfect Game Preseason All-Big Ten Team
Carter Mathison	Perfect Game Preseason All-Big Ten Team
Devin Taylor	Big Ten Preseason Player of the Year (D1 Base)
Andrew Wiggins	Big Ten Preseason Freshman of the Year (D1 Base)
Devin Taylor	Big Ten Preseason Player to Watch
Brock Tibbitts	Big Ten Preseason Player to Watch
Connor Foley	Big Ten Preseason Player to Watch
Andrew Wiggins	Big Ten Freshman of the Year (BA)
Devin Taylor	Big Ten Player of the Year (BA)
Devin Taylor	Golden Spikes Watch List

THE MATCHUP

Ш

Indiana vs. Nebraska

Stat	Indiana	Nebraska
Overall Record (Conf. Record)	27-19-1 (12-6)	30-16 (12-6)
Batting Average	.300	.292
Runs Per Game	8.51	7.04
Earned Run Average	6.45	4.41
Batting Average Against	.259	.244

2024 REGULAR SEASON HONORS

Indivio	dual Honors	
Date	Name	Honor
2/19	Connor Foley	Big Ten Pitcher of the Week
2/26	Devin Taylor	Big Ten Player of the Week
3/4	Brock Tibbitts	Frisco Classic All-Tournament Team
4/1	Jasen Oliver	Big Ten Freshman of the Week
4/8	Tyler Cerny	Big Ten Player of the Week
4/8	Joey Brenczewski	Big Ten Freshman of the Week

	BIG TEN PRESEASON POLL 2024 Big Ten Preseason Baseball Poll		
2024 B			
Rank	Team	'23 Record	
1.	lowa	44-16	
2.	Indiana	43-20	
3.	Maryland	42-21	
4.	Rutgers	33-23	
5.	Nebraska	33-23-1	
6.	Michigan	28-28	



Devin Taylor and Connor Foley in a game in 2023.

TELEVISION ROSTER





10 | Morgan Colopy OF | R/R | Sr.+ Centerville, Ohio

HOOSIERS



17 | Ben Grable RHP | R/R | Sr. Pasadena, Calif.



26 | Seth Benes RHP | R/R | Fr. O'Fallon, Mo.



34 | Ryan Rushing LHP | R/L | Fr. Bradenton, Fla.



43 | Ty Rybarczyk RHP | R/R | Gr. Spring Valley, III.





111

5 | Devin Taylor

OF | L/R | So.

Cincinnati, Ohio

EIG

BIG

BIG

BIG

BIG

UNNCIFRS

HOOSIERS

37 | Luke Sinnard

RHP | R/R | Jr.

Hendersonville, Tenn.

HOOSIFPC 29 | Ryan Kraft

LHP | L/L | Jr.

Mokena, III.

HOOSIERS

12 | Cal Sefcik

INF | R/R | Fr.

Palos Heights, Ill.

HOOSIERS

19 | Brandon Keyster

LHP | L/L | R-So.

Channahon, Ill.



11 | Brayden Bakes OF | L/R | Fr. Algonquin, Ill.



18 | Grant Holderfield . LHP | L/L | R-So. Oak Park, III.



28 | Sam Murrison OF | R/R | Sr. Boca Raton, Fla.



35 | Evan O'Neill RHP | R/R | Fr. Alpharetta, Ga.



45 | Julian Tonghini C | L/R | R-Jr. RHP | R/R | Jr. Greenfield, Ind. New Canaan, Conn.



6 | TJ Schuyler C | R/R | Fr. Antioch, III.

BIG

2D



13 | Andrew Wiggins OF | L/R | Fr. Indianapolis, Ind.



20 | Nick Mitchell . OF | L/R | Jr. Carmel, Ind.



30 | Seti Manase RHP | R/R | Sr. Puyallup, Washington



39 | Eli Shaw RHP | R/R | Fr. Indianapolis, Ind.



46 | Matthew Bohnert LHP | L/L | Sr. Cave Creek, Ariz.



22 | Jeff Mercer Head Coach 6th Season



7 | Hayden Carlson INF | R/R | Fr. San Clemente, Calif.



14 | Connor Foley RHP | R/R | So. Jasper, Ind.



21 | Jacob Vogel RHP | R/R | R-Fr. North Vernon, Ind.



31 | Evan Whiteaker RHP | R/R | So. West Chester, Ohio



40 | Ethan Phillips RHP | S/R | So. Dunedin, Fla.



51 | Brayden Risedorph RHP | R/R | So. Kendallville, Ind.



4 | Derek Simmons Assistant Coach 5th Season



8 | Tyler Cerny INF | R/R | So. Greenwood, Ind.



15 | Brandon Burckel INF | R/R | Jr. Lindale, Texas



23 | Joey Brenczewski INF | S/R | R-Fr. Fishers, Ind.

BIG

BIG

BIG



32 Josh Pyne INF | R/R | Jr. Bloomfield, Ind.



41 | Ty Bothwell LHP | L/L | R-Sr. Hebron, Ind.





25 | Dustin Glant Assistant Coach 3rd Season



9 | Brock Tibbitts C/INF | R/R | Jr. New Albany, Ohio



16 | Jack Moffitt RHP | R/R | Sr. Seattle, Wash.



24 | Drew Buhr RHP | L/R | Gr. Austin, Ind.



33 | AJ Shepard C | R/R | R-Fr. Manassas, Va.



42 | Austin Bode Č | L/R | Jr. Columbus, Ind.



BIG HUUSIEBS 1 | Zach Weatherford Assistant Coach 3rd Season



GET TO KNOW COACH MERCER

6TH SEASON AT INDIANA - 8TH SEASON AS HEAD COACH Born: July 25, 1985 Hometown: Bargersville, Ind. Education: Wright State (2009), Organizational Leadership Spouse: Stephanie Children: Grady and Grace

COACHING EXPERIENCE

PRIOR TO INDIANA

WRIGHT STATE

Assistant Coach (2014-16), Head Coach (2017-18) • The first former student-athlete to be named head coach of the baseball program, Mercer led Wright State for two seasons and amassed 77 victories. In his two seasons at the helm, WSU won nearly 70 percent of its games and averaged 38.5 wins per season.

• The 2018 Horizon League Coach of the Year, the Raiders won the regular season and conference tournament title in the 2018 to earn a spot in the NCAA Stanford Regional. In 2017, Mercer's squad earned the programs first-ever national ranking.

• The 2018 Horizon League champions, Wright State won eight of its last 10 games and 15 of its last 19 to close the season. The Raiders grabbed the tournament title with three-straight wins and outscored opponents 32-11 during the run.

• With a 39-17 overall record and a 22-6 league mark, WSU ranked No. 8 in the country in scoring (7.8 rpg) and stolen bases (110) and was No. 21 in on-base percentage (.394). The Raiders' .979 fielding percentage was No. 10 nationally.

 Wright State was led by Horizon League Player of the Year Gabe Snyder, who paced the conference in home runs (15) and RBI (73), and was second in batting average (.359), missing the league's Triple Crown by one batting average point.

 WSU received its first-ever top 25 ranking in 2017 and finished the year at 38-21 and 21-9 in league action. Mercer's aggressiveness in the run game resulted in Wright State ranking No. 2 nationally with 130 stolen bases.

 Weiss was selected as the 2017 Horizon League Freshman of the Year and first-team all-league along with Morrow. Pitcher Danny Sexton was named a second-team All-Horizon League along with Hendrixson and Gray. Both Weiss earned Freshman All-American and second-team ABCA All-Midwest selection.

WESTERN KENTUCKY

Volunteer Assistant Coach (2012-13)

 Prior to the return to his alma mater, Mercer spent two seasons as a volunteer assistant coach at Western Kentucky University (2012-13). While with the Hilltoppers, he worked with pitchers and outfielders, and was also instrumental in the development and organization of the program's camps.

MICHIGAN

Volunteer Assistant Coach (2011)

• His first Division I experience came at the University of Michigan as the volunteer assistant coach in 2011. During his time with the Wolverines, he worked with the catchers and outfielders.

OHIO NORTHERN

Graduate Assistant Coach (2010)

• Before his arrival in Ann Arbor, Mercer spent the 2010 season as the graduate assistant coach at Ohio Northern University where he was in charge of the infielders and hitters and was the recruiting coordinator. each of his three seasons as an assistant.



INDIANA

Head Coach (2019-Present)

2023

- NCAA Regional Final Appearance
- 43 wins, most since 2013
- 16-8 in the Big Ten, second in the conference standings
- 26 wins at Bart Kaufman Field, a program record
- Highest RPI (31) and most Quad 1 wins in Big Ten (10)
- Big Ten Freshman of the Year (Devin Taylor)
- Luke Sinnard (109 strikeouts), single season program record
- Eight All-Big Ten selections, four ABCA All-Region honors
- Two MLB draft picks (Phillip Glasser, Craig Yoho)

2022

- Made the Big Ten Tournament with 10 Big Ten wins
- Three Freshman All-Americans (Pyne, Tibbitts, Mathison)
- Carter Mathison (19 home runs), IU freshman record
- Matthew Ellis (Third Team All-Big Ten)
- Two MLB draft Picks (Bradley Brehmer and Reese Sharp)

2021

- Conference-only schedule due to COVID-19
- 26 wins against Big Ten foes, most in program history
- Grant Richardson (First Team All-Big Ten)
- Four players taken in top-10 rounds of MLB draft

2020

- Season finished short due to COVID-19 pandemic
- 9-6 record at the time the seaosn was canceled
- Three wins over ranked teams (LSU, South Alabama, East Carolina)

2019

- Big Ten Coach of the Year
- Big Ten Regular Season Champions
- 37-23, 17-7 record
- NCAA Tournament appearance
- Big Ten Pitcher of the Year (Andrew Saalfrank)
- 2nd-round MLB draft pick (Matt Gorski)
- Six All-Big Ten selections

Career Head Coaching Records

Year	School	Overall	Conference	Position
2024	Indiana	27-19-1	12-6	Head Coach
2023	Indiana	43-20	16-8	Head Coach
2022	Indiana	27-32	10-14	Head Coach
2021	Indiana	26-18	26-18*	Head Coach
2020	Indiana	9-6	-	Head Coach
2019	Indiana	37-23	17-7	Head Coach
2018	Wright State	39-17	22-6	Head Coach
2017	Wright State	38-21	21-9	Head Coach

Accolades

- Career Accolades as head coach
- 3 NCAA Tournament Appearances (2018, 2019, 2023)
- 2 Regular Season Conference Titles (2018, 2019)
- 2 Conference Coach of the Year Honors (2018, 2019)
- 1 Conference Tournament Title (2018)

Indiana Highlights

- All-Americans
- Grant Richardson (2020)
- Andrew Saalfrank (2019)

Freshman All-Americans

- Craig Yoho, Devin Taylor, Brayden Risedorph (2023)
- Carter Mathison, Josh Pyne, Brock Tibbitts (2022)
- Grant Richardson (2019)

All-Big Ten First Team

- Ryan Kraft, Devin Taylor (2023)
- Grant Richardson (2021)
- Matt Lloyd, Andrew Saalfrank (2019)

All-Region First Team

Matt Lloyd, Andrew Saalfrank (2019)

All-Region Second Team

- Luke Sinnard, Brock Tibbitts, Devin Taylor, Phillip Glasser (2023)
- Cole Barr, Grant Richardson (2021)
- Cole Barr (2019)

Big Ten Freshman of the Year • Devin Taylor (2023)

Big Ten Pitcher of the Year • Andrew Saalfrank (2019)

BASEBALL STAFF



25 • ASSISTANT COACH • DUSTIN GLANT

3rd Season • Purdue ('03)

Dustin Glant helped oversee the development of starting pitcher Luke Sinnard into one of the nation's most dominant strikeout forces in 2023. He set the Indiana single-season strikeout record with 114 punchouts which ranked No. 1 in the Big Ten and No. 16 in the NCAA.

Sinnard started 16 games on the mound, collecting six victories while holding opponents to three-or-fewer runs on 10 different occasions. IU's 598 strikeouts as a team are second only to the 2022 team, also

coached by Glant, in program history.

Ryan Kraft was named a First Team All-Big Ten relief pitcher after appearing in 21 games and collecting six victories and five saves. He finished the season with a 2.48 ERA while striking out 51 batters and holding opponents to just a .249 batting average.

In his first season on campus, Glant helped the Indiana pitching staff continue a run of success in the Major League Baseball Draft, as well as establish a new program record for strikeouts in a season. The 600 strikeouts in 2022 rank atop the IU charts and are No. 2 in Big Ten history, behind lowa's 609 strikeouts during the same 2022 campaign.

In the MLB Draft, Indiana's top two starting pitchers and top reliever were each selected in the 2022 event. The No. 1 starter on the staff, Jack Perkins, was picked in the fifth round by Oakland after posting 91 strikeouts to pace the team. Bradley Brehmer and Reese Sharp were taken in the 12th and 20th rounds.



1 • ASSISTANT COACH • ZACH WEATHERFORD 3rd Season • Wright State ('19)


Zach Weatherford starts year three with Indiana and his first as a full-time assistant coach. He works with the program's outfielders and base runners. He also assists head coach Jeff Mercer and assistant coach Derek Simmons with the Hoosiers' hitters.

Devin Taylor broke onto the scene as a freshman in 2023, breaking the Indiana freshman RBI record (59) and earning Big Ten Freshman of the Year honors. He hit 16 home runs in his rookie year which is No. 2

among freshmen in program history behind only Carter Mathison's 19 in 2022. Taylor made 42 starts in the outfield in 2023.

In 2022, the trio of position players, Carter Mathison, Josh Pyne and Brock Tibbitts were all tabbed to Freshman All-America teams, with Mathison setting the Indiana freshman home run mark at 19 home runs. That total ranked No. 3 nationally among freshmen. Along with the trio of Freshman All-America picks, Evan Goforth joined them on the Big Ten All-Freshman Team. On the bases, Indiana stole 65 bases, its most since 2018 (72) season.

Weatherford also spent his first season in collegiate baseball as the Director of Operations at Wright State. The Raiders advanced to the 2021 NCAA Knoxville Regional when they swept through the Horizon League Tournament by outscoring its three opponents 40-10 after a Horizon League-record 28 conference victories in the regular season.



4 • ASSISTANT COACH • DEREK SIMMONS

5th Season • Georgia State ('09)

Derek Simmons enters his fifth season at Indiana and continues to work with the hitters and coach the infielders and man the third-base coaches' box on game days, while entering his third season as the program's recruiting coordinator.

The 13-year coaching veteran has thrived on the recruiting front in previous stops, with a pair of top-25 recruiting class to go along with four other "top classes" per Collegiate Baseball Newspaper. The Duluth,

Georgia, native was also named to Baseball America's Coaches to Watch list in 2018 and 2019.

In his career, he has coached or recruited 58 all-conference honorees, three conference "of the year" award winners, nine All-Americans and five Freshmen All-Americans. The Duluth, Georgia, native is also a part of the USA Baseball program, which includes stints with the 18U National Team and the 14U National Training Development Program.

His time in Bloomington has seen the development of multiple MLB Draft picks, three Freshmen All-Americans in 2022, one freshman All-American hitter in 2023, a shortened 2020 season and a program-record 26 Big Ten victories during the 2021 conference-only slate.

Devin Taylor broke onto the scene as a freshman in 2023, breaking the Indiana freshman RBI record (59) and earning Big Ten Freshman of the Year honors. He hit 16 home runs in his rookie year which is No. 2 among freshmen in program history behind only Carter Mathison's 19 in 2022.



DIRECTOR OF PLAYER DEVELOPMENT • DENTON SAGERMAN 6th Season • Dayton ('14)

Denton Sagerman enters his sixth season as a member of the staff. He serves as Director of Player Development and Operations.

As director of operations, Sagerman is responsible for budgeting, scheduling, travel coordination, video breakdown and managing the role of analytics within the program; amongst other general program operations.

The former collegiate pitcher also works closely with pitching coach Dustin Glant assisting him with pitch design, video analysis, TrackMan and Rapsodo in a non-coaching capacity.

Prior to Indiana, Sagerman served as the director of baseball operations at Wright State University, under head coach Jeff Mercer. He also focused on analytics and its uses in player development.

Prior to joining Mercer at WSU, Sagerman worked as an aerospace engineer at Wright-Patterson Air Force Base with a specialization in computational fluid dynamics.

A two-time graduate from the University of Dayton, Sagerman owns his bachelor (2015) and master (2017) of engineering degrees. He was also a two-time letterwinner for the Flyers baseball program and a part of the 2012 Atlantic 10 championship team that qualified for the NCAA Tournament.

BASEBALL FULL STAFF

Jeff Mercer	Head Coach
Derek Simmons	Assistant Coach/Recruiting Coordinator
Dustin Glant	Assistant Coach
Zach Weatherford	Assistant Coach
Denton Sagerman	Director of Player Development/Operations
Scott Rolen	Special Assistant to the Head Coach
Jeremy Gray	Sport Administrator
Joel Langemaat	Athletic Trainer
Chris Virtue	Athletic Performance Coach
Rusty Stillions	Equipment Manager
Kourtney Patrick	Performance Dietitian
Jared Rigdon	Sports Information Director
Eric Schwartz	Compliance
Morgan Finney	Event Management
Robert Williams	Marketing
Zach Barge	Academics



Head coach Jeff Mercer in his sixth season.

KEY CONTRIBUTORS - OFFENSE



Doubles

Triples

RBI

Home Runs

Runs Scored

Total Bases

Hits

Doubles

Triples

RBI

Hits

Doubles

Triples

RBI

Home Runs

Runs Scored

Total Bases

Home Runs

Runs Scored

Total Bases

3 • CARTER MATHISON Junior • 6-2 • OF Fort Wayne, Ind./Homestead

Major: Management Parents: Craig and Mindy Siblings: Abigail and Lilly

3, 11 times

2, Six times

1, Four times

3, 10 times

8, Two times

2, Illinois, 5/1/22

5, Illinois, 5/1/22

4, Bellarmine, 3/11/23

5, Maryland, 4/30/23

11, Rutgers, 4/27/24

4, Bellarmine, 3/11/23

2. Four times

1. Five times

2, Six times

4, Three times

2. Three times

1. Four times

2, Ohio, 4/22/23

6, Ohio, 4/22/23

9, Ohio, 4/22/23

4, Twice

CARE	IN STATE														
SEASON	GP-GS	AVG.	AB	н	R	2B	3B	HR	RBI	TB	SLG%	BB	HBP	S0	0B %
2024	47-47	.242	182	44	47	11	0	12	35	91	.500	36	6	52	.377
2023	63-61	.311	225	70	43	15	3	10	49	121	.538	41	7	59	.426
2022	59-57	.273	209	57	55	11	1	19	58	127	.608	36	8	59	.393
Total	169-165	.278	616	171	145	37	4	41	142	339	.550	113	21	170	.400

PLAYER NOTES

Has appeared in all 169 games of his college career, starting in 165 of those

- First IU player with 10+ home runs in three-straight seasons since Vasili Spanos (2001-03)
- 2022 Collegiate Baseball Newspaper and National Collegiate Baseball Writers Freshman All-American

• 2022 Big Ten All-Freshman Team

- Indiana's single-season freshman home run record holder (19 in 2022)
- Top-10 in school history in home runs (No. 6 41 home runs)

• 2021 IHSBCA Mr. Baseball (Homestead High School)



5 • DEVIN TAYLOR Sophomore • 6-1 • OF Cincinnati, Ohio/LaSalle Major: Sports Marketing Parents: Michelle and Carey Sibling: Chandler

CAREER STATISTICS

SEASON	GP-GS	AVG.	AB	н	R	2B	3B	HR	RBI	TB	SLG%	BB	HBP	S0	0B %
2024	46-46	.356	188	67	52	9	1	12	38	114	.606	31	3	28	.451
2023	55-51	.315	200	63	61	13	3	16	59	130	.650	36	6	46	.430
Total	101-97	.335	388	130	113	22	4	28	97	244	.629	67	9	74	.440

PLAYER NOTES

• Set Indiana's freshman RBI record in 2023 (59); ninth Hoosier rookie to reach the 50-RBI mark in a single season

• Finished second in program history on the freshman home run charts (16), behind Mathison's 19 in 2022

• 2023 Freshman All-American by Collegiate Baseball Newspaper and Perfect Game

• 2023 Big Ten Freshman of the Year

• 2023 First Team All-Big Ten

• Third player in program history to earn First Team All-Big Ten honors as a freshman (Larry Blackwell - 1979, Joey DeNato - 2011)

· Recorded four multi-home run games as a freshman



8 • TYLER CERNY Sophomore • 6-2 • INF

, Greenwood, Ind./Center Grove Major: Sports Marketing Parents: Raeanne and Jason Sibling: Brennah

CAREER STATISTICS															
SEASON	GP-GS	AVG.	AB	н	R	2B	3B	HR	RBI	TB	SLG%	BB	HBP	S0	0B %
2024	47-47	.329	207	68	49	19	0	8	52	111	.536	9	8	37	.374
2023	59-57	.276	221	61	47	9	4	10	43	108	.489	13	13	52	.348
Total	106-104	.301	428	129	96	28	4	18	95	219	.512	22	21	89	.361

LA			

- Appeared in 59 games with 57 starts at second base in 2023
- Every day starter at shortstop in 2024
- Hit game-tying grand slam in big win over No. 17 Indiana State (April 2, 2024)

• Made the transition as the starting shortstop in 2024, replacing the drafted Phillip Glasser (10th Round - Nationals)

2023 All-Big Ten Freshman Team

· Paired with fellow freshman Devin Taylor as only first-year duo in Big Ten with 10 home runs each

Missed a year of high school baseball with illness



9 • BROCK TIBBITTS Junior • 6-4 • C/INF New Albany, Ohio/New Albany

Major: Sports Marketing Parents: Heather and Jeff Siblings: Jaelynn and Kirsten

CAREER HIGHS	
Hits	4, Seven times
Doubles	2, Twice
Triples	1, Seven times
Home Runs	2, Three times
RBI	5. Twice

2, Three times 5. Twice Runs Scored 4. Twice 10, Ball State, 4/11/23 Total Bases

CAREER STATISTICS SEASON GP-GS AVG. 3B AB н R 2B HR RBI TB SLG% BB HBP **SO 0B**% 2024 33-33 25 .500 .425 .333 126 42 8 2 3 33 63 15 8 24 2023 63-63 10 357 241 86 61 17 4 68 141 585 33 12 43 447 2022 59-57 266 218 58 42 13 1 9 43 100 459 38 4 46 382 Total 155-153 .318 585 186 128 38 7 22 144 304 .520 86 24 113 .418

PLAYER NOTES

• Has appeared in 155 games of his college career, starting 153 of those (missed month of April in 2024)

Started in 149-consecutive games (third-longest stretch by an IU player since 2008)

Appeared as a first baseman, catcher, left fielder and designated hitter

• Reached base safely in 133 of 149 games started, with a hit in 103 of those games; didn't have a plate appearance in one start

• His. 357 batting average tied Phillip Glasser for the team lead in 2023; tied for sixth in the Big Ten

• 2023 Second Team All-Big Ten

• 52-career multi-hit games (one of three players with 50+ career multi-hit games)

KEY CONTRIBUTORS - OFFENSE



2 • JASEN OLIVER

Freshman • 5-11 • INF Almont, Mich./ Orchard Lake St. Mary's Prep Major: Business and Finance Parents: Jake and Libby Siblings: Jaden, Lyla and Jaxen

CAREER HIGHS	
Hits	4, Middle Tennessee, 3/26/24
Doubles	1, Four times
Triples	1, Butler, 3/30/24
Home Runs	2, Middle Tennessee, 3/26/24
RBI	8, Minnesota, 4/21/24
Runs Scored	3, Middle Tennessee, 3/26/24
Total Bases	10, Middle Tennessee, 3/26/24

HOOSIERS	20 • NICK MITCHELL Junior • 5-10 • OF Carmel, Ind./Carmel/Western Illinois Major: Liberal Studies Parents: Bob and Teresa Siblings: Jackson
REEB HIGHS	

CARLENTINGINS	
Hits	4, Four times
Doubles	2, Three times
Triples	1, Nine times
Home Runs	1, 10 times
RBI	6, Butler, 3/30/24
Runs Scored	5, Maryland, 4/5/24
Total Bases	6, Three times

CAREER STATISTICS														
SEASON	GP-GS	AVG.	AB	н	R	2B	3B	HR	RBI	TB	SLG%	BB	HBP	S0
2024	35-31	.286	119	34	21	5	2	4	21	55	.462	20	0	31
Total	35-31	.286	119	34	21	5	2	4	21	55	.462	20	0	31

0B%

388

.388

PLAYER NOTES

• No. 142 overall prospect in class of 2023 (PG)

• First career multi-home run game came against Middle Tennessee (March 26, 2024)

• High School All-American (Collegiate Baseball)

• Led high school team to 85-straight wins (2021-23)

· Moved into starting second baseman role after Troy series

• Broke single game freshman RBI record (8 vs. Minnesota; April 21, 2024), most by IU player since 1992

Second-highest ranked recruit in 2023 class (behind Andrew Wiggins)

CAREER STATISTICS															
SEASON	GP-GS	AVG.	AB	Н	R	2B	3B	HR	RBI	TB	SLG%	BB	HBP	S0	0B %
2024	41-41	.359	156	56	52	13	2	5	48	88	.564	32	5	30	.467
2023	49-49	.354	192	68	42	17	6	4	24	109	.568	33	3	25	.454
2022	46-45	.342	184	63	28	5	2	1	26	75	.408	13	2	40	.384
Total	136-135	352	532	187	122	35	10	10	98	272	511	78	10	95	436

PLAYER NOTES

• Prepped at Carmel High School in Carmel, Indiana

Played first two years of college baseball at Western Illinois

Moved to the three hole because he was so good with runners on base

No. 28 on Baseball America's Top-100 Transfer List for the 2024 Season

• 2023 First Team All-Summit League

2022 Second Team All-Summit League and All-Freshman Team

• Led Western Illinois in all statsitcal categories in 2023 including hits (68), average (.354) and double bases (17)



Hits

Doubles

Triples

RBI

Home Runs

Runs Scored

Total Bases

Redshirt Freshman • 6-3 • INF

Fishers, Ind./Fishers Major: Public Financial Management Parents: Andrea and Brett Siblings: Caleb and Kiel

4, Twice

None

3, Twice

2, Minnesota, 4/20/24

2, Penn State, 4/14/24

7, Penn State, 4/14/24

10, Penn State, 4/14/24

CAREE	R STATI	STICS													
SEASON	GP-GS	AVG.	AB	н	R	2B	3B	HR	RBI	TB	SLG%	BB	HBP	S0	0B %
2024	40-34	.356	132	47	32	9	0	3	39	65	.492	12	7	21	.434
2023	-	-	-	-	-	-	-	-	-	-	-	-	-	-	-
Total	40-34	.356	132	47	32	9	0	3	39	65	.492	12	7	21	.434

PLAYER NOTES

Redshirted his initial season on campus

• Hit over .400 in the month of April with 25 base knocks

• At the time, set freshman single-game RBI record with 7 runs driven in vs. Penn State (4/14), Oliver broke a week later

• Made collegiate debut vs. Duke (2/16); recorded first career hit vs. George Mason (2/18)

• Transitioning to play first base on rotation for the Hoosiers, plays when Tibbitts catches

• Hurt in the fall; missed time from practice

Prepped at Fishers High School



32 • JOSH PYNE Junior • 6-0 • INF Major: Management Parents: Jared and Brooke

Bloomfield, Ind./Linton-Stockton Siblings: Jacob and Adalyn

C A	D -	E D1		r
CA	16 F	F 14	 	

Hits	4, Four times
Doubles	2, 10 Times
Triples	1, Three Times
Home Runs	1, 15 Times
RBI	5, Twice
Runs Scored	4, Purdue, 5/12/23
Total Bases	7, Three times

CAREER STATISTICS SEASON GP-GS AVG. AB H 2B 3B R HR RBI TB SLG% BB HBP **SO 0B**% 2024 47-47 58 38 19 .369 .299 194 20 0 3 32 87 .448 5 36 254 113 47 357 2023 62-62 295 75 50 16 2 6 56 445 24 3 2022 57-56 .327 226 74 41 20 1 6 57 114 504 20 3 51 386 Total 166-165 .307 674 207 129 56 3 15 145 314 .466 63 11 134 .370

PLAYER NOTES

• 2023 Third Team All-Big Ten (3B)

• 2022 Freshman All-American (Collegiate Baseball Newspaper, D1 Baseball, Perfect Game, NCBWA)

• 2022 Big Ten All-Freshman Team

• Has appeared in 166 of a possible 169 games in his first three years of college

• Reached safely in 51 of 62 games in 2023 with a hit in 45 of those contests

Same recruiting class as Brock Tibbitts, Carter Mathison and Ryan Kraft

• No. 6 in doubles (56) in program history

KEY CONTRIBUTORS - PITCHING



14 • CONNOR FOLEY Sophomore • 6-5 • RHP

Jasper, Ind./Jasper Major: Sports Management Parents: Kristie and Mike Siblings: Madison

CAREER HIGHS	
Innings Pitched	7.0, Illinois, 3/23/23
Strikeouts	10, Twice
Batters Faced	25, Belmont, 3/16/24
Total Pitches	116, Maryland, 4/6/24

CAREER STATISTICS															
SEASON	W-L	ERA	APP	GS	CG	SV	IP	н	R	ER	BB	S0	2B	HR	BAVG
2024	4-1	4.53	10	10	0	0	47.2	27	24	24	31	67	4	7	.162
2023	4-2	3.72	20	0	0	3	29.0	16	12	12	21	42	2	3	.163
Total	8-3	4.23	30	10	0	3	76.2	43	36	36	52	109	6	10	.162

PLAYER NOTES

• Made 20 appearances in relief as a freshman with four wins and three saves

• First career start came against No. 18 Coastal Carolina (2/17/24)

• Big Ten Pitcher of the Week (Feb. 19)

All-State Baseball and Football player at Jasper; same school that produced Scott Rolen

• 2021 IHSAA 4A State Champion in Baseball

Draft-eligible sophomore in 2024

· Part of strong sophomore pitching class (Phillips, Risedorph, Whiteaker)

HOOSERS	16 • JACK MOFFITT Senior • 6-7 • RHP Seattle, Wash./Seattle Prep (Gonzaga) Major: Marketing Parents: Scott and Jane Sibling: Molly and Megan
CAREER HIGHS	

CAREER HIGHS	
Innings Pitched	4.1, BYU, 3/31/23
Strikeouts	4, Twice
Batters Faced	14, Twice
Total Pitches	64, BYU, 3/31/23

CARFER STATISTICS

CANLL	II JIMI	SILCS													
SEASON	W-L	ERA	APP	GS	CG	SV	IP	н	R	ER	BB	S0	2B	HR	BAVG
2024	1-2	7.97	13	1	0	0	20.1	24	23	18	10	20	5	5	.289
2023	0-2	7.34	17	0	0	1	30.2	29	26	25	17	22	4	1	.269
2022	-	-	-	-	-	-	-	-	-	-	-	-	-	-	-
2021	0-0	99.00	1	0	0	0	0.1	3	4	4	2	0	0	0	.750
Total	1-4	8.24	31	1	0	1	51.1	56	53	47	29	42	9	6	.287

PLAYER NOTES

Made 18 career appearances for Gonzaga before transferring to IU

• Earned first-career college win against Troy (March 10, 2024)

Made first-career start against Belmont (March 15, 2024)

• Joint-tallest player on the active roster (6-7; Jacob Vogel)

One of two Washington natives on the roster (Seti Manase)

P	24 • DR Graduate S Austin, Inc (Bellarmin
	Major: Cer
	Parents: H
HOOSIERS	Siblings: N
24	
AREER HIGHS	

REW BUHR Student • 6-1 • RHP

d./Austin ne) rtificate Program leather and Kevin Nolan, Brayden and Madison

5.0, Rutgers, 4/27/24
8, Penn State, 4/13/24
19, Rutgers, 4/27/24
77, Penn State, 4/13/24
/

CAREER STATISTICS															
SEASON	W-L	ERA	APP	GS	CG	SV	IP	н	R	ER	BB	S0	2B	HR	BAVG
2024*	1-1	3.13	16	0	0	0	31.2	28	12	11	12	39	6	3	.235
2023	5-8	8.12	14	14	1	0	75.1	95	78	68	27	69	16	19	.307
2022	0-6	6.97	15	10	0	0	62.0	75	59	48	31	53	16	13	.300
Total	6-15	6.76	45	24	1	0	169.0	198	149	127	70	161	38	35	.292

PLAYER NOTES

Indiana native from Austin High School

Pitched in 29 games at Bellarmine after beginning his career at St. Louis

• Playing his fifth year of college baseball, began as a two-way player

Long reliever option out of the bullpen

• Pitched 4.1 scoreless innings with eight strikeouts in comeback win over Penn State (April 13, 2024)

• Holds a 1.31 earned run average (20.2 IP) in Big Ten play in 2024



45 • JULIAN TONGHINI Junior • 6-3 • RHP

New Canaan, Conn./Salisbury School (Boston College) Major: Business and Entrepreneurship Parents: Eric and Bettina Siblings: Alana and Ryan

CAREER HIGHS	
Innings Pitched	4.0, North Carolina State, 3/26/23
Strikeouts	6, Rutgers, 4/27/24
Batters Faced	14, Baylor, 2/23/24*
Total Pitches	58, Northern Kentucky, 3/6/24

CAREE	R STATI	STICS													
SEASON	W-L	ERA	APP	GS	CG	SV	IP	Н	R	ER	BB	S0	2B	HR	BAVG
2024	1-0	4.74	14	1	0	2	24.2	26	17	13	16	27	4	2	.265
2023	2-1	3.81	19	0	0	2	28.1	25	14	12	20	34	4	1	.238
2022	1-0	7.65	20	1	0	1	20.0	23	18	17	14	17	5	0	.277
Total	4-1	5.18	53	2	0	5	73.0	74	49	42	50	78	13	3	.259

PLAYER NOTES

Played two years at Boston College before transferring to Indiana

One of best breaking balls in college baseball according to pitching coach Dustin Glant

• Primarily could be used as setup or closer out of the bullpen

• Has served as one of IU's best bullpen arms in the early going; better without runners on base • Three-inning save vs. George Mason in his IU debut (Feb. 18)

* - at Indiana

* - at Indiana

KEY CONTRIBUTORS - PITCHING



29 • RYAN KRAFT Junior • 6-4 • LHP

Mokena, III./Lincoln-Way Central Major: Secondary Eductation Parents: Greg and Jennifer Siblings: Lauren and Kathryn

CAREEN HIGHS	
Innings Pitched	7.1, Northwestern, 5/6/23
Strikeouts	7, Twice
Batters Faced	28, Northwestern, 5/6/23
Total Pitches	95, Ohio, 4/21/23

CAREE	R STATI	STICS													
SEASON	W-L	ERA	APP	GS	CG	SV	IP	Н	R	ER	BB	S0	2B	HR	BAVG
2024	1-1	7.79	11	1	0	2	17.1	24	17	15	12	17	4	5	.320
2023	6-1	2.48	21	2	0	5	61.2	58	23	17	22	51	14	2	.249
2022	2-1	9.78	25	1	0	0	42.1	60	49	46	30	59	8	10	.326
Total	9-3	5.79	57	4	0	7	121.1	142	89	78	64	127	26	17	.289

PLAYER NOTES

Made 57 career appearances in three years at Indiana

- last Hoosier to make 20+ appearances in three-straight years was B.J. Sabol (2016-18)

• 2023 First Team All-Big Ten (RP)

• Collected six victories and five saves in 61.2 innings pitched as a sophopmore

• Both his grandmother and grandfather are IU graduates



41 • TY BOTHWELL Sixth-year senior • 5-10 • LHP Hebron, Ind./Boone Grove Major: Certificate Program Parents: Todd and Mikki Sibling: Trevor

CAREER STATISTICS

SEASON	W-L	ERA	APP	GS	CG	SV	IP	н	R	ER	BB	SO	2B	HR	BAVG
2024	6-2	5.46	13	5	0	1	61.0	62	44	37	19	62	7	12	.254
2023	4-3	6.55	14	9	0	1	33.0	28	26	24	24	34	12	2	.230
2022	3-2	4.47	19	2	0	0	48.1	36	27	24	33	67	12	6	.206
2021	2-1	2.73	11	4	0	1	33.0	21	14	10	15	43	6	3	.174
2020	0-0	6.00	3	0	0	0	3.0	1	2	2	4	5	0	0	.100
Total	15-8	4.90	60	20	0	3	178.1	148	113	97	95	211	37	23	.220

Innings Pitched	8.0, Butler, 3/30/24
Strikeouts	13, Minnesota, 4/20/24
Batters Faced	31, Butler, 3/29/24
Total Pitches	113, Minnesota, 4/20/24

P	LA	YE	R	М	OT	ES

Active leader in appearances (60) on the mound for Indiana

• 10th member of the 200-strikeout club at IU (211), No. 8 in program history

• Turned into the team's Friday starter beginning in the Butler series • First sixth-year player in program history; using COVID-19 waiver in 2024

• Has pet lizards and geckos, avid lover of animals

40 • ETHAN PHILLIPS Sophomore • 6-1 • RHP Dunedin, Fla./Calvary Christian Major: Finance Parents: Coleen and Drew Siblings: Andrew and Ashley

ents: Coleen and Drew	
ings: Andrew and Ashley	

CAREER HIGHS	
Innings Pitched	4.2, Louisville, 4/18/23
Strikeouts	5, Twice
Batters Faced	18, George Mason, 2/18/24
Total Pitches	69, George Mason, 2/18/24

CAREE	R STATI	STICS													
SEASON	W-L	ERA	APP	GS	CG	SV	IP	Н	R	ER	BB	S0	2B	HR	BAVG
2024	4-0	6.26	14	9	0	0	27.1	29	21	19	20	28	9	1	.269
2023	4-0	5.01	15	2	0	0	32.1	28	19	18	17	26	5	4	.239
Total	8-0	5.58	29	11	0	0	59.2	57	40	37	37	54	14	5	.253

PLAYER NOTES

• Named Big Ten Pitcher of the Week on April 24, 2023 as a true freshman

• First IU pitcher to record wins in back-to-back games since 2018 (March 16th and 17th vs. Belmont)

Become a Sunday opener for the Hoosiers in 2024

• Made three starts in seven days (March 3, March 6 and March 10, 2024)

• Perfect 4-0 record as a freshman across 15 appearances

Part of strong sophomore pitching class (Foley, Risedorph, Whiteaker)



Strikeouts

Batters Faced

Total Pitches

51 • BRAYDEN RISEDORPH
Sophomore • 6-3 • RHP
Kendallville, Ind./East Noble
Major: Exercise Science
Parents: lolet and Randy

4.2, Duke, 2/16/24

21, Troy, 3/10/24

103, Troy, 3/10/24

7, Cincinnati, 4/19/23

Siblings: AJ, Ryan, Eric

CAREE	R STATI	STICS													
SEASON	W-L	ERA	APP	GS	CG	SV	IP	Н	R	ER	BB	S0	2B	HR	BAVG
2024	2-6	7.96	16	5	0	2	37.1	42	36	33	19	43	11	6	.273
2023	3-1	4.47	25	5	0	6	52.1	52	35	26	19	60	8	2	.255
Total	5-7	5.92	41	10	0	8	89.2	94	71	59	38	103	19	8	.263

PLAYER NOTES

• Led IU with 25 appearances as a freshman

Opening Day starter for Indiana in 2024

• Came on in relief in the opening game of the NCAA Regional against West Virginia and tossed a career-high 82 pitches in the team's win

2023 Freshman All-American (Collegiate Baseball Newspaper)

• No. 221 overall prospect in the class of 2022 (Perfect Game); No. 4 prospect in the state of Indiana

Part of strong sophomore pitching class (Foley, Phillips, Whiteaker)

reflects additional players not listed under key contributors

OFF THE BENCH

15 • BRANDON BURCKEL

5-10 • Jr. • INF • Lindale, Texas

- Played two years at Houston
- Provides depth at infield positions
- Hit go-ahead home run to beat No. 18 Coastal Carolina

6 • TJ SCHUYLER

6-2 • Fr. • C • Antioch, III.

- 2023 Conference Player of the Year in high school • No. 22 overall prospect in state of Illinois (PG)
- Full name is Thomas Schuyler but goes by TJ

7 • HAYDEN CARLSON

6-1 • Fr. • INF • San Clemente, Calif.

- All-State baseball and football player
- No. 110 overall prospect in state of California (PG)
 Really good defensive presence as middle infielder
- nean) good derensite presence as initiate initiate

10 • MORGAN COLOPY

- 6-1 Sr.+ OF Centerville, Ohio
- 131 games played as a Hoosier
- Outstanding defensive player
- Hit walk-off home run vs. lowa in 2023

CAREER BESTS (at Indiana)

Pitchers						
Player	Pitches	Strikeouts	Hits	Runs	Walks	Longest Appearance
Foley, Connor	116	10	1	0	2	7.0 IP
Risedorph, Brayden	103	7	1	0	0	4.2 IP
Kraft, Ryan	95	7	2	0	0	7.1 IP
Whiteaker, Evan	59	6	1	1	0	4.1 IP
Holderfield, Grant	59	8	1	0	0	3.2 IP
Phillips, Ethan	69	5	1	1	1	4.2 IP
Bothwell, Ty	113	13	0	0	1	8.0 IP
Manase, Seti	69	7	1	0	0	4.1 IP
Katskee, Cooper	33	4	-	-	-	2.0 IP
Ey, Brooks	68	4	5	2	1	6.0 IP
Decker-Petty, Aydan	76	6	0	1	0	4.2 IP
Tonghini, Julian	61	6	1	0	0	3.2 IP
Moffitt, Jack	58	4	2	1	1	3.1 IP
Keyster, Brandon	43	3	2	2	1	3.0 IP
Vogel, Jacob	51	4	2	0	1	4.0 IP
Buhr, Drew	77	8	3	0	0	5.0 IP
Benes, Seth	26	2	-	-	-	2.0 IP
Rushing, Ryan	46	3	2	1	2	3.0 IP
Shaw, Eli	39	2	-	-	-	1.0 IP
Rybarczyk, Ty	57	5	2	2	0	4.0 IP

*pitching reflects career lows for (hits, runs, walks) with at least 3 IP; career highs for strikesouts, pitches

CAREER BESTS (at Indiana)

Hitters						
Player	Hits	Runs	Doubles	Triples	RBI's	Home Runs
Mathison, Carter	3	3	2	1	5	2
Taylor, Devin	4	4	2	1	5	2
Cerny, Tyler	4	4	2	1	6	2
Tibbitts, Brock	4	4	2	1	5	2
Pyne, Josh	4	4	2	1	5	1
Colopy, Morgan	3	3	1	1	5	1
Murrison, Sam	3	2	1	1	5	1
Schuyler, TJ	-	1	-	-	-	-
Carlson, Hayden	-	-	-	-	-	-
Sefcik, Cal	2	1	-	-	2	1
Wiggins, Andrew	4	3	1	-	3	1
Burckel, Brandon	1	2	1	-	1	1
Mitchell, Nick	4	5	2	1	6	1
Brenczewski, Joey	4	3	1	-	7	2
Shepard, AJ	1	-	-	-	2	1
Oliver, Jasen	4	3	1	1	8	2
Bode, Austin	2	1	1	-	-	-
Stadler, Jake	3	3	1	-	3	1

12 • CAL SEFCIK

6-0 • Fr. • INF • Palos Heights, III.

- No. 370 overall prospect in class of 2023 (PG)
 Underwent season-ending injury senior year
- Father, Kevin, played seven years in MLB

13 • ANDREW WIGGINS

6-4 • Fr. • OF • Indianapolis, Ind.

No. 37 overall prospect in class of 2023 (PG)
 High School All-American (PG, Collegiate Baseball)
 Played in 2022 PG All-American Classic game

33 • AJ SHEPARD

5-11 • R-Fr. • C • Manassas, Va.

- Made career debut on opening weekend
 Season-ending injury in 2022, 2023 and 2024
 No. 359 overall prospect in class of 2022 (PG)
- **44 JAKE STADLER** 6-1 • R-Jr. • C • Greenfield, Ind.
- Served as primary catcher the last month
 Played in 44 games at Purdue
- Two-time Academic All-Big Ten selection

OUT OF THE BULLPEN

35 • EVAN O'NEILL

- 6-4 Fr. RHP Alpharetta, Ga.
- Won't pitch in 2024 with injury
- Led high school to 6A state quarterfinals in Georgia
 No. 68 overall prospect in state of Georgia (PG)

39 • ELI SHAW

- 6-2 Fr. RHP Indianapolis, Ind.
- 2023 Marion County Player of the Year
- 2023 MIC Player of the Year
- 8-0 with 0.44 ERA as senior at Warren Central

21 • JACOB VOGEL

6-7 • R-Fr. • RHP • North Vernon, Ind.• Heavy fastball up to 94 mph at times

Made collegiate debut vs. Miami (Ohio) (Feb. 20, 2024)
 Redshirted initial season on campus

Second Team High School All-American

18 • GRANT HOLDERFIELD

Missed all of 2023 through injury

Made 25 appearances in his freshman season (2022)

Went 643 days between appearances at Indiana

• No. 442 overall prospect in class of 2023 (PG)

• Father, Adam, was a minor leaguer pitcher

6-3 • R-So. • LHP • Oak Park, III.

26 • SETH BENES

6-2 • Fr. • RHP • O'Fallon, Mo.

• Two uncles played in MLB

31 • EVAN WHITEAKER

34 • RYAN RUSHING

5-10 • Fr. • LHP • Bradenton, Fla.

6-4 • So. • RHP • West Chester, Ohio

Appeared in 13 games as a freshman

No. 15 prospect in Ohio in class of 2022 (PG)

High School national champion at IMG Academy

No. 215 overall prospect in class of 2023 (PG)

Part of strong sophomore class (Foley, Phillips, Risedorph)

TEAM SEASON RECORDS (all-time)


Category	Number
Total Wins - All Time	57 (1985)
Total Wins - Modern Era Scheduling	49 (2013)
Big Ten Wins - All Time	26 (2021)
Big Ten Wins - Traditional Scheduling	21 (2014)
Losses - All Time	35 (2007)

OFFENSIVE SEASON RECORDS (BBCOR era began in 2011)

Category	Number
Home Runs	95 (2019)
Hits	751 (1985)
Batting Average	.355 (1988)
Runs	639 (1985)
Doubles	138 (1984)

PITCHING SEASON RECORDS (all-time)

Category	Number
Strikeouts	600 (2022)
Staff ERA - lowest	1.97 (1968)



Brock Tibbitts in the 2024 Big Ten opener.

HI	TTING	i T01	'ALS/	/STRE/	AKS	
MULTI-HIT GAMES	2	3	4	5+	'24	Career
Pyne, Josh	9	5	1	-	15	54
Mitchell, Nick	11	4	1	-	16	56
Tibbitts, Brock	10	3	1	-	14	52
Mathison, Carter	10	2	-	-	12	48
Burckel, Brandon	-	-	-	-	-	23
Taylor, Devin	14	7	-	_	21	39
Cerny, Tyler	14	6	2	-	22	36
Colopy, Morgan	2	1	-	-	3	18
Stadler, Jake	8	1	-	-	9	9
Brenczewski, Joey	15	-	2	-	17	17
Oliver, Jasen	5	2	1	-	8	8
Bode, Austin	1	-	-	-	1	1
Wiggins, Andrew	2	-	1	-	3	3
Sefcik, Cal	2	-	-	-	2	2
MULTI-RBI GAMES	2	3	4	5+	'24	Career
Tibbitts, Brock	4	2	2	_	8	40
Taylor, Devin	2	3	2	-	7	24
Pyne, Josh	4	-	2	1	7	37
Mathison, Carter	7	4	-	-	11	41
Mitchell, Nick	7	3	2	1	13	25
Cerny, Tyler	7	5	3	-	15	24
Colopy, Morgan	2	1	-	1	4	16
Burckel, Brandon	-	-	-	-	-	3
Murrison, Samuel	-	-	-	-	-	3
Shepard, AJ	2	-	-	-	2	2
Brenczewski, Joey	5	3	-	1	9	9
Stadler, Jake	7	2	-	-	9	9*
Oliver, Jasen	-	1	1	1	3	3
Wiggins, Andrew	1	2	-	-	3	3
TEAM	-	-	-	-	-	

HITTING STREAKS	Current	'24 Long	Career
Mitchell, Nick	2	12	13*
Taylor, Devin	10	10	12
Pyne, Josh	3	8	12
Cerny, Tyler	8	8	11
Tibbitts, Brock	3	9	11
Mathison, Carter	2	3	12
Burckel, Brandon	1	1	7
Colopy, Morgan	-	3	9
Murrison, Samuel	1	1	6
Shepard, AJ	3	3	3
Brenczewski, Joey	-	11	11
Wiggins, Andrew	3	3	3
Stadler, Jake	-	3	3
Bode, Austin	1	3	3
Sefcik, Cal	-	3	3
Oliver, Jasen	-	13	13

REACHED BASED	Current	'24 Long	Career
Taylor, Devin	10	18	32
Mitchell, Nick	2	15	30*
Mathison, Carter	2	14	26
Pyne, Josh	20	20	29
Tibbitts, Brock	21	21	21
Cerny, Tyler	8	10	23
Burckel, Brandon	1	8	11*
Colopy, Morgan	1	7	11
Murrison, Samuel	2	2	8
Brenczewski, Joey	13	13	13
Wiggins, Andrew	6	6	6
Stadler, Jake	2	10	10
Sefcik, Cal	-	3	3
Bode, Austin	2	3	3
Shepard, AJ	3	3	3
Oliver, Jasen	-	14	14

							BIG TEN STA	NDING	S			
		B1G	Pct.	Н	Α	GB	Overall	Pct.	Н	Α	Ν	Streak
1.	Illinois	13-5	.722	8-1	5-4	-	28-16	.636	18-2	5-10	5-4	W2
2.	Indiana	12-6	.667	6-3	6-3	1	27-19-1	.574	15-10	10-6-1	2-3	W2
3.	Purdue	12-6	.667	6-3	6-3	1	31-17	.646	16-10	7-5	8-2	L2
4.	Nebraska	12-6	.667	6-3	6-3	1	30-16	.652	16-6	13-8	1-2	L1
5.	lowa	13-8	.619	8-1	5-7	1.5	28-18	.609	20-4	6-10	2-4	W3
6.	Michigan	11-7	.611	6-3	5-4	2	25-23	.521	15-7	8-10	2-6	W1
7.	Michigan State	9-9	.500	4-2	5-7	4	21-23	.477	11-8	5-6	5-9	L1
8.	Maryland	10-11	.476	5-4	5-7	4.5	31-18	.633	13-4	17-13	1-1	W1
9.	Ohio State	8-10	.444	5-4	3-6	5	23-22	.511	10-7	9-14	4-1	L2
10.	Minnesota	7-11	.400	3-6	4-5	6	21-21	.500	8-6	10-11	3-4	W1
11.	Penn State	7-11	.389	5-4	2-7	6	21-20	.512	9-7	7-11	5-2	L1
12.	Rutgers	4-14	.222	3-6	1-8	9	26-21	.553	12-7	14-14	0-0	L1
13.	Northwestern	2-16	.111	2-7	0-9	11	13-30	.302	4-9	9-21	0-0	L7

BIG TEN WEEKLY SCHEDULE

Friday, May 10th

Rutgers at Penn State (5:30 PM) Northwestern at Ohio State (6:00 PM) Purdue at Michigan (6:00 PM) Iowa at Illinois (7:00 PM) Michigan State at Minnesota (7:00 PM) Indiana at Nebraska (7:05 PM)

Saturday, May 11th

Rutgers at Penn State (2:00 PM) Purdue at Michigan (2:00 PM) Northwestern at Ohio State (2:00 PM) Michigan State at Minnesota (3:00 PM) Iowa at Illinois (4:00 PM) Maryland at Boston College (5:00 PM) Indiana at Nebraska (7:05 PM) Sunday, May 12th Rutgers at Penn State (1:00 PM) Purdue at Michigan (1:00 PM) Northwestern at Ohio State (2:00 PM) Michigan State at Minnesota (2:00 PM) Iowa at Illinois (2:00 PM) Indiana at Nebraska (2:00 PM) Maryland at Boston College (3:00 PM)

					CAREER	SITU
Runners On Base (H	I-AB)					
Name	'20	'21	'22	'23	Total	Avg.
Cerny, Tyler	ХХ	XX	ХХ	36-119	36-119	.303
Colopy, Morgan	ХХ	16-62	5-34	8-35	29-131	.221
Mathison, Carter	ХХ	ХХ	33-108	38-112	71-220	.323
Murrison, Samuel	ХХ	6-18	5-39	1-5	12-62	.194
Pyne, Josh	ХХ	XX	44-127	46-148	90-275	.327
Taylor, Devin	ХХ	XX	хх	35-104	35-104	.337
Tibbitts, Brock	ХХ	XX	32-107	51-126	83-290	.286
TOTAL				3	856-1,20 ⁻	1 .296

REER SITUATIONAL STATISTICS

Runners in Scoring I	Position	1 (H-AB)				
Name	'20	'21	'22	'23	Total	Avg.
Cerny, Tyler	XX	ХХ	ХХ	20-80	20-80	0.250
Colopy, Morgan	ХХ	10-44	3-21	7-22	20-87	0.230
Mathison, Carter	ХХ	XX	21-73	19-64	40-137	0.292
Murrison, Samuel	ХХ	1-8	3-25	1-1	5-34	0.147
Pyne, Josh	ХХ	XX	33-84	27-95	60-179	0.335
Taylor, Devin	ХХ	XX	ХХ	23-66	23-66	0.348
Tibbitts, Brock	ХХ	ХХ	19-70	34-82	53-152	0.349
TOTAL					221-735	.301

NOTE: at Indiana only through end of 2023*

* - Includes totals from previous school or previous season

HOW IT WAS WON

(* - Walk-off hit)

Overall

Big Ten At Home

On the Road

At Neutral Sites

In Day Games

In Night Games

vs. Teams .500 Or Better

vs. Left-Handed Starter

vs. Right-Handed Starter When Starter Receives Decision

When Scoring First

When Reliever Receives Decision

When Starter Goes 5+ Innings When Starter Goes <5 Innings

When Opponent Scores First

When Leading After 6 Innings

When Trailing After 6 Innings

When Leading After 8 Innings

When Tied After 6 Innings

vs. Teams Worse Than .500

vs. Top-10 Teams

vs. Top-25 Teams

Non-Conference

43-20 27-19-1

'23

1-1

2-3

25-10

16-8

26-4

14-12

3-3

33-12

10-8

24-16

20-3

15-3

19-16

26-6

11-7

34-15

27-7

16-13

35-1

3-16

5-3

40-0

1-19

2-0

9-1

11-4

16-12

9-4-0

6/1

1-10

12-5

12-5 18-0

2/1

3-0

31-4

12-16

33-3 8-15

2-2

29-8

23-15

16-8

18-4

10-8

13-11

13-8

17-1

6-8

10-4

12-2

0-1 9-2

4-0

2-2

6-8

11-4

11-3

28-17 20-13-1

INDIANA WHEN...

'22

1-4

1-4

17-18

10-14

15-9

8-19

17-20

10-12

14-22

13-10

10-6

17-26

12-18

15-14

13-7

14-25

17-12

10-20

20-5

6-26

1-1

24-2

4-4

27-32

Ш

'24

0-1

3-2

12-6

15-10

10-6-1

20-10-1

17-10-1

2-3

7-9

10-8

7-6

20-14

7-5

7-13

16-6

22-1

1-2

24-0

0-2

2-2

1-0

22-14

7-2-1

2/-

0-6

1-8 8-4-1

18-1

0/1

0-0-1

17-1

10-18 26-2

1-17-1

23-6

15-15

10-2

7-9

9-6

6-6

4-8

11-1

8-4

3-4

0-1

4-6

11-2

8-5

1-1-1

10-8-1

12-7-1

2-16-1

4-16-1

11-13-1

20-6-1

15-13-1

Below is a chart representing how the eventual game-winning run was recorded for Indiana in 2024.

Gm 1	<i>Opponent</i> Duke	Final 3-6	Player 	Inn.	Outs	Play	Score at Time
2	at Coastal Carolina	7-2	Burckel, Brandon	8	1	Solo Home Run	2-2
3	George Mason	9-3	Taylor, Devin	1	0	RBI Single	0-0
4	Miami (Ohio)	12-6	Tibbitts, Brock	5	0	Sacrifice Fly	4-4
5	at Baylor	8-4	Tibbitts, Brock	1	1	Sacrifice Fly	0-0
6	at Baylor	6-1	Tibbitts, Brock	1	2	RBI Single	0-0
7	at Baylor	15-5	Taylor, Devin	1	1	Two-Run Home Run	0-0
8	Purdue Fort Wayne	6-9					
9	Alabama	0-12					
10	Dallas Baptist	9-7	Tibbitts, Brock	7	1	Three-Run Triple	4-6
11	Arizona	1-12					
12	Northern Kentucky	11-5	Tibbitts, Brock	1	0	RBI Single	0-0
13	Troy	1-8				· · · · ·	
14	Troy	10-7	Brenczewski, Joey	3	2	RBI Double	5-5
15	Troy	11-15					
16	at Vanderbilt	5-13					
17	Illinois State	6-16					
18	Belmont	3-9					
19	Belmont	15-10	Tibbitts, Brock	7	0	Two-Run Home Run	9-10
20	Belmont	15-7	Tibbitts, Brock	2	2	RBI Walk	1-1
21	at Indiana State	7-15					
22	Illinois	1-9					
23	Illinois	8-1	Pyne, Josh	3	2	Two-Run Double	0-0
24	Illinois	8-15					
25	Middle Tennessee	12-5	Mitchell, Nick	1	2	RBI Double	0-0
26	at Butler	2-6					
27	Butler	11-2	Cerny, Tyler	1	0	RBI Double	0-0
28	Butler	22-3	Tibbitts, Brock	1	1	RBI Single	0-0
29	Butler	5-8				J	
30	Indiana State	16-7	Pyne, Josh	6	0	Two-Run Home Run	6-7
31	at Maryland	15-4	Mitchell, Nick	3	1	RBI Double	1-1
32	at Maryland	14-2	Mitchell, Nick	1	2	Three-Run Home Run	0-0
33	at Maryland	5-6					
34	Penn State	4-15					
35	Penn State	10-9	Taylor, Devin	9	2	Wild Pitch	9-9
36	Penn State	12-3	Brenczewski, Joey	2	0	Grand Slam	0-1
37	Evansville	4-5					
38	at Minnesota	7-1	Mitchell, Nick	3	1	Two-Run Double	0-0
39	at Minnesota	2-13					
40	at Minnesota	18-8	Cerny, Tyler	1	1	Three-Run Home Run	0-0
41	Ball State	7-7					
42	Rutgers	8-3	Brenczewski, Joey	1	2	Three-Run Home Run	0-0
43	Rutgers	12-6	Sefcik, Cal	2	1	RBI Single	1-1
44	Rutgers	18-6	Mathison, Carter	2	1	Two-Run Home Run	0-1
45	at Purdue	4-7					
46	at Purdue	10-2	Tibbitts, Brock	7	2	RBI Single	1-1
47	at Purdue	5-4	Cerny, Tyler	9	2	Fielding Error	4-4
48	at Nebraska	-	-	-	-	-	-
49	at Nebraska	-	-	-	-	-	-
50	at Nebraska	-	-	-	-	-	
51	at Louisville	-	-	-	-	-	
52	Michigan	-	-	-	-	-	
53	Michigan	-	-	-	-	-	
54	Michigan	-	-	-	-	-	

					CAREE	R GAME	WINNING PLAYS			W0=	Walk-ofi	fgame-wi	inning play
	'21	'22	'23	'24	W0	Career		'21	'22	'23	'24	W0	Career
Cerny, Tyler			7	3		10	Pyne, Josh		6	2	2	1	10
Colopy, Morgan	1		2		1	3	Taylor, Devin			5	3		8
Mathison, Carter		5	3	1		9	Tibbitts, Brock		3	6	9	1	18
Mitchell, Nick				4		4*	Burckel, Brandon				1		1
Murrison, Samuel		1				1	Brenczewski, Joey				3		3
							Sefcik, Cal				1		1

0-0	when Leduing After 8 minings	24-2
	When Trailing After 8 Innings	2-26
0-0	When Tied After 8 Innings	1-2
0-0	In One-Run Games	6-8
	In Two-Run Games	4-7
6-7	In 5+ Run Games	15-12
1-1		
0-0	Weekend Series W-L-T	6-7-0
	Series Sweeps/Times Swept	-/4
	Scoring 0-2 Runs	0-10
9-9	Scoring 3-5 Runs	2-8
0-1	Scoring 6-9 Runs	12-9
	Scoring 10+ Runs	13-5
0-0	Shutouts/Times Shut Out	3/4
	In Extra Innings	1-2
0-0	5	. –
	Opponent Scores 5 Runs Or Less	18-4
0-0	Opponent Scores 6 Runs Or More	9-28
1-1	Out-Hitting Opponent	19-10
0-1	Out-Hit by Opponent	6-20
	Hits Are Equal	2-2
1-1	Hitting A Home Run	19-19
4-4	Opponent Hits A Home Run	13-22
	••	
_	Errorless	9-8
	Committing One Error	14-10
	Committing 2+ Errors	4-14
	Opponent is Errorless	9-13
	Opponent Commits One Error	3-12
	Opponent Commits 2+ Errors	15-7
	Game 1 of Weekend	4-10
	Game 2 of Weekend	7-7
	Game 3 of Weekend	5-9
	Monday	1-0
	Tuesday	6-3
	Wednesday	3-0
winning play	Thursday	0-3
0 Career	Friday	5-8
10	Saturday	5-8
- 8	Sunday	8-10

*at Indiana only

ψ

Indiana Baseball Overall Statistics for Indiana (as of May 05, 2024) (All games Sorted by Batting avg)

2024 INDIANA BASEBALL STATS - OVERALL



Record: 27-19-1 Home: 15-10 Away: 10-6-1 Neutral: 2-3 Big Ten: 12-6

Player	avg	gp-gs	ab	r	h	2b	Зb	hr	rbi	tb	slg%	bb	hp	so	gdp	ob%	sf	sh	sb-att	ро	а	е	fld%
20 Mitchell, Nick	.359	41-41	156	52	56	13	2	5	48	88	.564	32	5	30	1	.467	6	0	5-5	63	3	4	.943
5 Taylor, Devin	.356	46-46	188	52	67	9	1 :	12	38	114	.606	31	3	28	3	.451	2	0	2-2	88	1	1	.989
23 Brenczewski, Joey	.356	40-34	132	32	47	9	0	3	39	65	.492	12	7	21	0	.434	1	1	3-4	172	5	3	.983
9 Tibbitts, Brock	.333	33-33	126	25	42	8	2	3	33	63	.500	15	8	24	0	.425	4	0	2-3	262	15	4	.986
8 Cerny, Tyler	.329	47-47	207	49	68	19	0	8	52	111	.536	9	8	37	1	.374	3	1	5-7	63	121	15	.925
32 Pyne, Josh	.299	47-47	194	38	58	20	0	3	32	87	.448	19	5	36	2	.369	4	1	5-7	25	67	8	.920
2 Oliver, Jasen	.286	35-31	119	21	34	5	2	4	21	55	.462	20	0	31	0	.388	0	1	1-1	35	57	8	.920
44 Stadler, Jake	.278	38-31	108	23	30	7	0	1	25	40	.370	23	7	15	1	.429	2	1	0-0	284	7	3	.990
3 Mathison, Carter	.242	47-47	182	47	44	11	0	12	35	91	.500	36	6	52	0	.377	4	0	5-5	114	1	0	1.000
28 Murrison, Sam	1.000	7-0	1	5	1	0	0	1	1	4	4.000	0	1	0	0	1.000		0	0-0	0	0	0	.000
13 Wiggins, Andrew	.311	29-13	45	18	14	3	0	3	12	26	.578	14	3	13	0	.492	1	0	0-0	2	0	0	1.000
33 Shepard, AJ	.300	3-3	10	2	3	0	0	2	4	9	.900	1	1	5	0	.417	0	0	0-0	6	1	0	1.000
42 Bode, Austin	.273	17-6	22	5	6	1	0	0	1	7	.318	9	2	6	0	.515	0	0	0-0	0	0	0	.000
10 Colopy, Morgan	.231	24-17	65	15	15	5	0	4	19	32	.492	12	2	27	0	.363	1	0	0-0	26	1	1	.964
12 Sefcik, Cal	.167	22-9	42	6	7	0	0	2	10	13	.310	5	0	12	0	.240	3	0	0-0	0	0	0	.000
15 Burckel, Brandon	.114	24-15	35	8	4	1	0	1	2	8	.229	5	3	9	0	.279	0	2	0-0	23	31	3	.947
6 Schuyler, TJ	.000	13-2	15	2	0	0	0	0	0	0	.000	1	0	8	0	.063	0	0	0-0	38	1	0	1.000
7 Carlson, Hayden	.000	10-1	6	0	0	0	0	0	0	0	.000	0	0	4	0	.000	0	0	0-0	5	6	1	.917
Totals	.300	47	1653	400	496	111	7	64	372	813	.492	244	61	358	8	.403	31	7	28-34	1222	364	60	.964
Opponents	.259	47	1619	329	420	74	0	76	310	722	.446	209	64	453	12	.364	12	13	28-36	1196	386	50	.969

LOB - Team (400), Opp (369). DPs turned - Team (23), Opp (26). CI - Team (3), Stadler, J. 3. IBB - Team (4), Taylor 2, Tibbitts 1, Oliver 1, Opp (4). Picked off - Cerny 2.

(All games Sorted by Earned run avg)

Player	era	w-l	app gs	cg	sho	sv	ip	h	r	er	bb	so	2b	3b	hr	b/avg	wp	hp	bk s	fa s	sha
14 Foley, Connor	4.53	4-1	10 10	0	0/0	0	47.2	27	24	24	31	67	4	0	7	.162	3	7	1	0	0
41 Bothwell, Ty	5.46	6-2	13 5	0	0/0	1	61.0	62	44	37	19	62	7	0	12	.254	5	8	0	2	0
21 Vogel, Jacob	0.51	1-0	15 0	0	0/0	0	17.2	10	2	1	8	19	1	0	1	.167	2	4	0	2	1
24 Buhr, Drew	3.13	1-1	16 0	0	0/0	0	31.2	28	12	11	12	39	6	0	3	.235	0	1	0	0	2
45 Tonghini, Julian	4.74	1-0	14 1	0	0/0	2	24.2	26	17	13	16	27	4	0	2	.265	3	3	0	0	2
19 Keyster, Brandon	5.62	1-0	16 2	0	0/0	0	16.0	12	11	10	4	16	3	0	1	.207	0	5	0	1	1
55 Decker-Petty, Ayda	5.88	1-1	12 1	0	0/0	1	26.0	25	18	17	13	23	5	0	5	.248	5	6	0	1	1
40 Phillips, Ethan	6.26	4-0	14 9	0	0/0	0	27.1	29	21	19	20	28	9	0	1	.269	3	7	0	2	0
43 Rybarczyk, Ty	7.29	2-2	99	0	0/0	0	21.0	29	19	17	7	25	3	0	8	.319	1	1	1	0	1
29 Kraft, Ryan	7.79	1-1	11 1	0	0/0	2	17.1	24	17	15	12	17	4	0	5	.320	0	3	1	1	1
51 Risedorph, Brayden	7.96	2-6	16 5	0	0/0	2	37.1	42	36	33	19	43	11	0	6	.273	3	3	0	0	2
16 Moffitt, Jack	7.97	1-2	13 1	0	0/0	0	20.1	24	23	18	10	20	5	0	5	.289	2	3	0	1	0
39 Shaw, Eli	9.00	0-0	90	0	0/0	0	9.0	9	10	9	6	12	1	0	2	.243	4	0	0	0	0
26 Benes, Seth	9.00	0-0	52	0	0/0	0	5.0	3	5	5	3	6	0	0	3	.158	0	0	0	0	0
34 Rushing, Ryan	9.82	0-0	90	0	0/0	0	11.0	11	12	12	13	10	1	0	1	.262	4	4	0	1	1
38 Katskee, Cooper	10.80	0-1	30	0	0/0	0	3.1	5	5	4	3	6	0	0	3	.357	2	0	0	1	0
31 Whiteaker, Evan	12.27	0-0	8 0	0	0/0	0	11.0	22	19	15	2	11	4	0	7	.393	1	1	0	0	0
18 Holderfield, Grant	13.50	1-1	90	0	0/0	1	10.2	15	17	16	10	14	2	0	2	.313	1	4	0	0	1
30 Manase, Seti	15.00	1-1	71	0	0/0	0	9.0	16	16	15	0	8	4	0	2	.372	1	4	0	0	0
2 Oliver, Jasen	27.00	0-0	1 0	0	0/0	0	0.1	1	1	1	1	0	0	0	0	.500	1	0	0	0	0
Totals	6.45	27-19	47 47	0	0/0	9	407.1	420	329	292	209	453	74	0	76	.259	41	64	3	12	13
Opponents	8.01	19-27	47 47	1	1/1	10	398.2	496	400	355	244	358	111	7	64	.300	45	61	3	31	7

PB - Team (12), Stadler, J. 7, Tibbitts 3, Schuyler 2, Opp (9). Pickoffs - Team (4), Bothwell 2, Rybarczyk 1, Foley 1, Opp (2). SBA/ATT - Stadler, J. (19-21), Tibbitts (5-10), Bothwell (7-8), Phillips, E. (2-5), Schuyler (4-5), Buhr (3-4), Foley (3-4), Vogel (1-2), Moffitt (1-2), Decker-Petty (2-2), Rushing (2-2), Risedorph (2-2), Tonghini (1-1), Whiteaker (1-1), Shaw (1-1), Benes (1-1), Keyster (1-1).

2024 INDIANA BASEBALL STATS - LAST 5 GAMES



Indiana Baseball Overall Statistics for Indiana (as of May 05, 2024) (Last 5 Sorted by Batting avg)



Ш

Record: 4-1 Home: 2-0 Away: 2-1 Big Ten: 4-1

Player	avg	gp-gs	ab	r	h	2b	3b	hr	rbi	tb	slg%	bb	hp	so g	jdp	ob%	sf	sh	sb-att	ро	а	e f	d%
5 Taylor, Devin	.500	5-5	22	8	11	1	1	4	7	26	1.182	1	1	1	0	.542	0	0	0-0	8	0	0 1	.000
20 Mitchell, Nick	.421	5-5	19	6	8	1	0	1	8	12	.632	4	1	4	1	.542	0	0	0-0	11	0	1 .	.917
23 Brenczewski, Joey	.389	5-5	18	5	7	0	0	0	3	7	.389	3	1	2	0	.500	0	0	1-1	19	1	0 1	.000
8 Cerny, Tyler	.348	5-5	23	3	8	3	0	1	7	14	.609	1	0	5	0	.375	0	0	0-0	7	24	1 .	.969
32 Pyne, Josh	.316	5-5	19	6	6	5	0	0	1	11	.579	2	3	4	0	.458	0	0	1-3	1	5	2	.750
9 Tibbitts, Brock	.308	3-3	13	2	4	0	0	0	1	4	.308	0	0	0	0	.308	0	0	0-1	28	1	0 1	.000
3 Mathison, Carter	.211	5-5	19	6	4	0	0	3	9	13	.684	1	0	4	0	.238	1	0	0-0	11	1	0 1	.000
44 Stadler, Jake	.188	5-5	16	5	3	2	0	0	1	5	.313	2	2	3	0	.350	0	0	0-0	32	2	1 .	.971
2 Oliver, Jasen	.133	5-5	15	1	2	1	0	0	2	3	.200	2	0	4	0	.235	0	0	0-0	4	11	0 1	.000
15 Burckel, Brandon	1.000	3-0	1	1	1	0	0	0	1	1	1.000	0	0	0	0	1.000	0	0	0-0	0	0	1 .	.000
12 Sefcik, Cal	.333	4-2	9	4	3	0	0	1	4	6	.667	2	0	1	0	.455	0	0	0-0	0	0	0	.000
7 Carlson, Hayden	.000	1-0	0	0	0	0	0	0	0	0	.000	0	0	0	0	.000	0	0	0-0	1	0	0 1	.000
13 Wiggins, Andrew	.000	1-0	0	1	0	0	0	0	1	0	.000	1	0	0	0	1.000	0	0	0-0	0	0	0	.000
10 Colopy, Morgan	.000	1-0	0	1	0	0	0	0	0	0	.000	0	0	0	0	.000	0	0	0-0	0	0	0	.000
42 Bode, Austin	.000	1-0	0	0	0	0	0	0	0	0	.000	0	0	0	0	.000	0	0	0-0	0	0	0	.000
6 Schuyler, TJ	.000	2-0	0	0	0	0	0	0	0	0	.000	0	0	0	0	.000	0	0	0-0	0	0	0	.000
Totals	.328	5	174	49	57	13	1	10	45	102	.586	19	8	28	1	.416	1	0	2-5	126	48	8	.956
Opponents	.250	5	160	25	40	6	0	3	23	55	.344	16	9	30	2	.349	1	5	6-7	123	41	2	.988

LOB - Team (30), Opp (41). DPs turned - Team (3), Opp (3). CI - Team (1), Stadler, J. 1. Picked off - Cerny 1.

(Last 5 Sorted by Earned run avg)

Player	era	w-l	app g	5 (cg	sho	sv	ip	h	r	er	bb	so	2b	3b	hr	b/avg	wp	hp	bk s	sfa s	sha
24 Buhr, Drew	0.00	1-0	2 ()	0	0/0	0	9.2	9	0	0	0	7	1	0	0	.265	0	0	0	0	2
55 Decker-Petty, Ayda	2.16	1-0	2 ()	0	0/0	0	8.1	1	3	2	3	8	0	0	0	.037	1	3	0	0	0
41 Bothwell, Ty	6.00	1-0	2	L	0	0/0	0	9.0	12	7	6	3	6	2	0	0	.300	2	3	0	0	0
21 Vogel, Jacob	0.00	1-0	1 ()	0	0/0	0	4.0	2	0	0	1	1	0	0	0	.167	0	1	0	1	1
45 Tonghini, Julian	0.00	0-0	1 ()	0	0/0	0	0.2	1	0	0	2	1	0	0	0	.333	1	0	0	0	0
14 Foley, Connor	2.25	0-0	1 :	L	0	0/0	0	4.0	2	1	1	2	2	0	0	0	.154	0	2	0	0	0
51 Risedorph, Brayden	11.57	0-1	1 ()	0	0/0	0	2.1	3	5	3	2	2	0	0	0	.273	0	0	0	0	0
43 Rybarczyk, Ty	17.18	0-0	2 2	2	0	0/0	0	3.2	9	7	7	2	3	2	0	3	.500	0	0	0	0	1
19 Keyster, Brandon	27.00	0-0	1 :	1	0	0/0	0	0.1	1	2	1	1	0	1	0	0	.500	0	0	0	0	1
Totals	4.29	4-1	5	5	0	0/0	0	42.0	40	25	20	16	30	6	0	3	.250	4	9	0	1	5
Opponents	9.66	1-4	5	5	0	0/0	1	41.0	57	49	44	19	28	13	1	10	.328	8	8	0	1	0

PB - Team (1), Stadler, J. 1. Pickoffs - Team (0), Opp (1). SBA/ATT - Stadler, J. (6-7), Buhr (1-2), Risedorph (2-2), Foley (1-1), Bothwell (1-1), Decker-Petty (1-1).

2024 INDIANA BASEBALL STATS - LAST 10 GAMES



Indiana Baseball Overall Statistics for Indiana (as of May 05, 2024) (Last 10 Sorted by Batting avg)

ψ

Record: 7-2-1 Home: 3-0 Away: 4-2-1 Big Ten: 7-2

Player	avg	gp-gs	ab	r	h	2b	3b	hr	rbi	tb	slg%	bb	hp	so g	jdp	ob%	sf	sh	sb-att	ро	а	е	fld%
5 Taylor, Devin	.452	10-10	42	17	19	3	1	5	10	39	.929	5	2	3	1	.531	0	0	0-0	21	0	0	1.000
23 Brenczewski, Joey	.400	10-10	40	11	16	3	0	1	10	22	.550	5	1	7	0	.478	0	0	1-1	50	2	0	1.000
20 Mitchell, Nick	.385	10-10	39	11	15	4	0	2	15	25	.641	6	2	7	1	.469	2	0	1-1	19	2	1	.955
32 Pyne, Josh	.333	10-10	42	11	14	7	0	0	1	21	.500	4	4	7	0	.440	0	0	2-4	2	12	2	.875
8 Cerny, Tyler	.271	10-10	48	7	13	4	0	2	11	23	.479	1	0	13	0	.280	1	0	1-1	12	35	2	.959
44 Stadler, Jake	.235	10-10	34	8	8	3	0	0	5	11	.324	5	2	4	1	.357	1	0	0-0	77	2	2	.975
2 Oliver, Jasen	.235	10-10	34	3	8	3	1	1	10	16	.471	5	0	10	0	.333	0	1	0-0	10	17	3	.900
3 Mathison, Carter	.171	10-10	41	10	7	2	0	4	12	21	.512	5	0	14	0	.255	1	0	0-0	21	1	0	1.000
15 Burckel, Brandon	1.000	3-0	1	1	1	0	0	0	1	1	1.000	0	0	0	0	1.000	0	0	0-0	0	0	1	.000
12 Sefcik, Cal	.353	7-4	17	6	6	0	0	2	7	12	.706	3	0	4	0	.429	1	0	0-0	0	0	0	.000
42 Bode, Austin	.333	3-1	3	2	1	0	0	0	0	1	.333	3	1	1	0	.714	0	0	0-0	0	0	0	.000
9 Tibbitts, Brock	.308	3-3	13	2	4	0	0	0	1	4	.308	0	0	0	0	.308	0	0	0-1	28	1	0	1.000
6 Schuyler, TJ	.000	4-1	6	0	0	0	0	0	0	0	.000	1	0	3	0	.143	0	0	0-0	14	1	0	1.000
10 Colopy, Morgan	.000	1-0	0	1	0	0	0	0	0	0	.000	0	0	0	0	.000	0	0	0-0	0	0	0	.000
7 Carlson, Hayden	.000	1-0	0	0	0	0	0	0	0	0	.000	0	0	0	0	.000	0	0	0-0	1	0	0	1.000
13 Wiggins, Andrew	.000	3-1	0	1	0	0	0	0	1	0	.000	1	0	0	0	1.000	0	0	0-0	0	0	0	.000
Totals	.311	10	360	91	112	29	2	17	84	196	.544	44	12	73	3	.398	6	1	5-8	261	81	14	.961
Opponents	.256	10	340	57	87	17	0	10	52	134	.394	38	14	87	2	.354	1	9	12-14	258	81	7	.980

LOB - Team (74), Opp (86). DPs turned - Team (3), Opp (5). CI - Team (2), Stadler, J. 2. IBB - Team (1), Oliver 1. Picked off - Cerny 1.

(Last 10 Sorted by Earned run avg)

Player	era	w-l	app gs	cg	sho	sv	ip	h	r	er	bb	so	2b	3b	hr	b/avg	wp	hp	bk s	sfa s	sha_
24 Buhr, Drew	2.08	1-0	3 0	0	0/0	0	13.0	11	3	3	2	10	1	0	1	.239	0	0	0	0	2
55 Decker-Petty, Ayda	3.27	1-0	4 0	0	0/0	0	11.0	7	5	4	4	9	1	0	1	.175	1	4	0	0	1
41 Bothwell, Ty	3.94	2-0	32	0	0/0	0	16.0	14	8	7	7	19	2	0	1	.222	2	3	0	0	0
21 Vogel, Jacob	0.00	1-0	3 0	0	0/0	0	7.0	3	0	0	3	5	0	0	0	.143	0	1	0	1	1
26 Benes, Seth	0.00	0-0	1 0	0	0/0	0	1.0	0	0	0	0	2	0	0	0	.000	0	0	0	0	0
14 Foley, Connor	2.25	0-0	1 1	0	0/0	0	4.0	2	1	1	2	2	0	0	0	.154	0	2	0	0	0
31 Whiteaker, Evan	4.50	0-0	2 0	0	0/0	0	2.0	3	2	1	0	1	2	0	0	.300	0	0	0	0	0
45 Tonghini, Julian	5.06	0-0	4 0	0	0/0	0	5.1	6	3	3	3	11	2	0	0	.273	2	1	0	0	1
19 Keyster, Brandon	6.23	1-0	32	0	0/0	0	4.1	3	4	3	2	3	2	0	0	.176	0	1	0	0	1
51 Risedorph, Brayden	7.00	1-1	31	0	0/0	1	9.0	13	9	7	5	8	0	0	2	.325	2	0	0	0	0
29 Kraft, Ryan	7.71	0-0	2 0	0	0/0	1	2.1	3	2	2	1	1	1	0	0	.375	0	0	0	0	1
16 Moffitt, Jack	9.00	0-0	1 0	0	0/0	0	1.0	2	1	1	1	2	1	0	0	.400	0	0	0	0	0
43 Rybarczyk, Ty	13.50	0-1	33	0	0/0	0	6.2	12	10	10	4	10	2	0	5	.400	1	0	0	0	1
39 Shaw, Eli	13.50	0-0	2 0	0	0/0	0	2.0	3	4	3	1	3	0	0	0	.300	2	0	0	0	0
34 Rushing, Ryan	13.50	0-0	2 0	0	0/0	0	1.1	1	2	2	3	1	0	0	0	.250	0	2	0	0	1
40 Phillips, Ethan	27.00	0-0	1 1	0	0/0	0	1.0	4	3	3	0	0	3	0	0	.571	0	0	0	0	0
Totals	5.17	7-2	10 10	0	0/0	2	87.0	87	57	50	38	87	17	0	10	.256	10	14	0	1	9
Opponents	8.79	2-7	10 10	1	0/0	1	86.0	112	91	84	44	73	29	2	17	.311	12	12	0	6	1

PB - Team (2), Stadler, J. 1, Schuyler 1, Opp (1). Pickoffs - Team (0), Opp (1). SBA/ATT - Stadler, J. (10-11), Schuyler (2-3), Bothwell (3-3), Decker-Petty (2-2), Risedorph (2-2), Buhr (1-2), Foley (1-1), Vogel (0-1), Whiteaker (1-1), Keyster (1-1), Tonghini (1-1).



Indiana Baseball Conference statistics for Indiana (as of May 05, 2024) (Big Ten games only Sorted by Batting avg)

ψ

Record: 12-6 Home: 6-3 Away: 6-3 Big Ten: 12-6

Player	avg	gp-gs	ab	r	h	2b	3b	hr	rbi	tb	slg%	bb	hp	so	gdp	ob%	sf	sh	sb-att	ро	а	e fl	d%
23 Brenczewski, Joey	.431	17-17	65	19	28	5	0	3	21	42	.646	7	3	9	0	.507	0	1	2-2	92	3	0 1	.000
20 Mitchell, Nick	.412	18-18	68	25	28	7	0	3	26	44	.647	15	2	16	1	.517	2	0	3-3	27	1	2.	.933
32 Pyne, Josh	.333	18-18	72	16	24	10	0	1	14	37	.514	8	4	11	0	.429	0	0	2-4	4	24	3.	.903
5 Taylor, Devin	.307	18-18	75	21	23	4	1	6	13	47	.627	8	3	12	1	.395	0	0	1-1	37	1	0 1	.000
8 Cerny, Tyler	.282	18-18	78	19	22	7	0	2	17	35	.449	4	3	17	0	.333	2	1	1-1	25	58	1.	.988
44 Stadler, Jake	.250	17-16	52	11	13	3	0	0	13	16	.308	11	3	6	1	.403	1	0	0-0	134	3	2.	.986
2 Oliver, Jasen	.232	18-18	69	9	16	3	1	1	11	24	.348	9	0	21	0	.321	0	1	0-0	20	36	3.	.949
3 Mathison, Carter	.200	18-18	70	16	14	4	0	5	15	33	.471	12	0	15	0	.310	2	0	4-4	47	1	0 1	.000
15 Burckel, Brandon	1.000	6-0	1	2	1	0	0	0	1	1	1.000	0	0	0	0	1.000	0	1	0-0	2	0	1.	.667
12 Sefcik, Cal	.273	11-5	22	6	6	0	0	2	7	12	.545	4	0	7	0	.370	1	0	0-0	0	0	0.	.000
9 Tibbitts, Brock	.261	6-6	23	3	6	0	0	0	2	6	.261	1	3	4	0	.370	0	0	0-1	55	3	0 1	.000
13 Wiggins, Andrew	.235	10-6	17	7	4	0	0	1	5	7	.412	6	1	6	0	.458	0	0	0-0	2	0	0 1	.000
10 Colopy, Morgan	.143	4-2	7	4	1	1	0	0	1	2	.286	2	0	3	0	.333	0	0	0-0	4	1	0 1	.000
42 Bode, Austin	.125	6-2	8	2	1	0	0	0	0	1	.125	3	1	3	0	.417	0	0	0-0	0	0	0.	.000
6 Schuyler, TJ	.000	7-0	3	0	0	0	0	0	0	0	.000	0	0	2	0	.000	0	0	0-0	8	0	0 1	.000
28 Murrison, Sam	.000	1-0	0	1	0	0	0	0	0	0	.000	0	0	0	0	.000	0	0	0-0	0	0	0.	.000
7 Carlson, Hayden	.000	1-0	0	0	0	0	0	0	0	0	.000	0	0	0	0	.000	0	0	0-0	1	0	0 1	000
Totals	.297	18	630	161	187	44	2	24	146	307	.487	90	23	132	3	.399	8	4	13-16	466	151	16 .	.975
Opponents	.259	18	606	114	157	25	0	25	104	257	.424	80	21	158	3	.363	4	8	13-15	458	156	13 .	.979

LOB - Team (136), Opp (141). DPs turned - Team (8), Opp (8). CI - Team (2), Stadler, J. 2. IBB - Team (0), Opp (1). Picked off - Cerny 1.

(Big Ten games only Sorted by Earned run avg)

Player	era	w-l	app gs	cg	sho	sv	ip	h	r	er	bb	so	2b	3b	hr l	b/avg	wp	hp	bk s	sfa s	sha
24 Buhr, Drew	1.31	1-0	60	0	0/0	0	20.2	15	3	3	4	21	3	0	1	.208	0	1	0	0	2
14 Foley, Connor	4.34	2-0	4 4	0	0/0	0	18.2	10	9	9	10	23	2	0	2	.156	1	4	0	0	0
41 Bothwell, Ty	6.75	3-2	64	0	0/0	0	29.1	32	25	22	12	29	5	0	7	.267	2	5	0	1	0
21 Vogel, Jacob	0.00	1-0	60	0	0/0	0	10.0	5	0	0	5	7	0	0	0	.152	0	1	0	1	1
40 Phillips, Ethan	0.00	0-0	21	0	0/0	0	2.2	2	0	0	4	0	0	0	0	.222	1	0	0	0	0
55 Decker-Petty, Ayda	4.91	1-0	50	0	0/0	1	14.2	12	9	8	6	14	3	0	2	.214	2	4	0	0	0
19 Keyster, Brandon	6.23	1-0	52	0	0/0	0	4.1	3	4	3	3	2	2	0	0	.176	0	1	0	0	1
51 Risedorph, Brayden	6.28	2-2	71	0	0/0	1	14.1	18	12	10	9	13	1	0	2	.295	2	0	0	0	0
43 Rybarczyk, Ty	7.90	1-1	55	0	0/0	0	13.2	19	14	12	5	17	3	0	7	.328	1	1	1	0	1
30 Manase, Seti	8.10	0-0	3 0	0	0/0	0	3.1	6	3	3	0	4	0	0	1	.375	1	0	0	0	0
39 Shaw, Eli	9.00	0-0	4 0	0	0/0	0	4.0	6	5	4	2	7	0	0	0	.333	2	0	0	0	0
31 Whiteaker, Evan	9.00	0-0	1 0	0	0/0	0	1.0	2	1	1	0	0	1	0	0	.400	0	0	0	0	0
26 Benes, Seth	9.00	0-0	1 0	0	0/0	0	1.0	1	1	1	0	2	0	0	1	.250	0	0	0	0	0
45 Tonghini, Julian	9.95	0-0	50	0	0/0	0	6.1	8	7	7	7	10	2	0	0	.308	3	2	0	0	2
18 Holderfield, Grant	10.80	0-0	2 0	0	0/0	0	1.2	3	2	2	4	1	0	0	0	.375	0	2	0	0	0
16 Moffitt, Jack	12.00	0-0	30	0	0/0	0	6.0	8	8	8	4	6	2	0	1	.348	2	0	0	1	0
29 Kraft, Ryan	18.00	0-1	21	0	0/0	1	2.0	3	4	4	1	1	0	0	1	.333	0	0	0	0	0
34 Rushing, Ryan	37.80	0-0	3 0	0	0/0	0	1.2	4	7	7	4	1	1	0	0	.571	1	0	0	1	1
Totals	6.03	12-6	18 18	0	0/0	3	155.1	157	114	104	80	158	25	0	25	.259	18	21	1	4	8
Opponents	8.55	6-12	18 18	1	0/0	2	152.2	187	161	145	90	132	44	2	24	.297	16	23	1	8	4

PB - Team (5), Stadler, J. 4, Tibbitts 1, Opp (4). Pickoffs - Team (3), Rybarczyk 1, Foley 1, Bothwell 1, Opp (1). SBA/ATT - Stadler, J. (12-13), Bothwell (4-4), Decker-Petty (2-2), Moffitt (1-2), Buhr (1-2), Risedorph (2-2), Shaw (1-1), Keyster (1-1), Schuyler (1-1), Tibbitts (0-1), Foley (1-1).

Indiana Baseball Team Game-by-Game for Indiana (as of May 05, 2024) Batting (All games)

Date	Opponent	ab	r	h	rbi	2b	3b	hr	tb	bb	ibb	sb	cs	hbps	ac	sf	gdp	k	ро	а	e	lob	avg
Feb 16	vs DUKE	35	3	9	3	1	0	2	16	3	0	0	0	1	0	0	1	13	27	11	2	9	.257
Feb 17	at Coastal Carolina	36	7	10	7	1	0	2	17	5	0	0	0	3	0	1	0	12	27	4	2	11	.268
Feb 18	vs MASON	40	9	12	8	1	0	3	22	5	0	1	0	1	1	0	0	12	27	12	2	11	.279
Feb 20	MIAMI	35	12	13	12	7	0	1	23	5	1	1	0	1	0	2	0	6	27	11	1	7	.301
Feb 23	at Baylor	36	8	13	6	5	0	1	21	5	0	0	0	0	0	2	1	8	27	11	1	8	.313
Feb 24	at Baylor	39	6	12	6	2	0	2	20	3	0	3	0	2	0	0	0	7	27	3	0	11	.312
Feb 25	at Baylor	39	15	14	14	1	1	4	29	4	0	0	0	3	0	0	0	8	24	5	1	7	.319
Feb 27	PFW	35	6	9	6	1	0	1	13	7	0	0	1	2	0	1	1	8	27	5	1	12	.312
Mar 1	vs Alabama	23	0	1	0	0	0	0	1	1	0	1	0	0	0	0	0	13	21	6	2	3	.292
Mar 2	vs Dallas Baptist	40	9	15	8	4	1	0	21	3	0	0	1	0	0	1	0	7	27	6	1	8	.302
Mar 3	vs Arizona	27	1	5	1	0	0	0	5	1	0	0	0	0	0	0	0	3	21	7	1	6	.294
Mar06	NORTHERN KENT	34	11	13	11	5	0	2	24	8	0	0	0	0	0	1	1	9	27	13	4	8	.301
Mar 09	TROY	31	1	5	1	1	0	1	9	3	0	0	0	1	0	0	0	9	27	6	0	7	.291
Mar 10	TROY	39	10	15	10	2	0	2	23	7	0	1	0	2	0	0	0	7	27	7	1	14	.299
Mar 10	TROY	37	11	9	11	4	1	1	18	10	0	0	1	2	0	1	0	7	27	5	2	12	.295
Mar 12	at Vanderbilt	34	5	7	5	0	0	0	7	4	0	0	0	4	0	1	1	13	24	10	1	11	.289
Mar 13	ILLINOIS STATE	32	6	11	6	2	0	0	13	1	0	0	0	1	0	0	0	5	21	9	2	7	.292
Mar 15	BELMONT	32	3	8	3	2	1	0	12	5	0	1	0	0	0	3	0	7	27	5	1	10	.290
Mar 16	BELMONT	38	15	14	15	6	0	2	26	8	0	0	0	5	0	2	0	8	27	6	0	14	.295
Mar 17	BELMONT	35	15	12	13	4	0	1	19	14	0	0	0	1	0	0	0	4	27	13	4	11	.297
Mar 19	at Indiana State	35	7	10	7	0	0	0	10	4	0	0	0	0	0	1	0	9	24	9	3	6	.296
*Mar 22	ILLINOIS	30	1	4	1	1	0	0	5	4	0	0	0	3	0	1	0	11	27	14	0	10	.290
*Mar 23	ILLINOIS	32	8	9	5	2	0	0	11	6	0	3	0	0	2	1	0	7	27	7	0	9	.290
*Mar 24	ILLINOIS	37	8	10	8	3	0	0	13	7	0	0	0	1	0	0	0	7	27	11	1	10	.289
Mar 26	MIDDLE TENNESS		12	15	12	2	0	4	29	6	0	2	0	2	0	1	0	5	27	4	2	11	.293
Mar 28	at Butler	31	2	6	2	0	0	0	6	3	0	0	0	0	0	1	0	8	24	11	2	6	.290
Mar 29	BUTLER	35	11	12	11	4	0	3	25	3	0	2	0	1	0	1	0	1	27	4	1	5	.292
Mar 30	BUTLER	38	22	20	21	2	1	5	39	7	0	1	0	1	0	1	0	7	21	2	1	7	.301
Mar 30	BUTLER	32	5	6	4	3	0	0	9	10	2	1	0	1	0	1	0	3	27	8	1	12	.298
Apr 02	INDIANA STATE	37	16	14	13	0	0	3	23	9	0	0	0	2	1	0	0	9	27	6	1	9	.300
*Apr 05	at Maryland	46	15	19	14	7	0	0	26	4	0	0	0	4	0	0	0	8	27	7	0	12	.305
*Apr 06	at Maryland	39	14	11	13	4	0	2	21	11	0	2	0	1	0	0	0	9	27	6	0	10	.304
*Apr 07	at Maryland	31	5	3	3	0	0	1	6	7	0	1	0	0	0	0	0	3	25	11	1	6	.299
*Apr 12	PENN STATE	31	4	5	3	0	0	0	5	6	0	0	0	0	1	0	0	11	27	9	2	7	.295
*Apr 13	PENN STATE	33	10	10	9	2	0	1	15	4	0	1	0	2	0	1	0	7	27	6	0	4	.295
*Apr 14	PENN STATE	39	12	16	12	0	0	3	25	5	0	2	0	1	0	0	0	9	27	9	1	9	.299
Apr 16	EVANSVILLE	32	4	7	4	3	0	0	10	2	0	0	0	1	1	1	0	5	27	4	1	6	.297
*Apr 20	at Minnesota	37	7		6	5	0	1	19	4	0	1	0	0	1	1	0	9	27	1	0	9	.297
*Apr 21	at Minnesota	29	2	8	2	2	0	0	10	1	0	0	0	0	0	1	0	7	18	4	1	8	.297
*Apr 21	at Minnesota	41	18	17	18	5	0	3	31	9	0	1	0	3	0	2	2	11	27	6	0	10	.300
Apr 24	at Ball State	48	7	12	6	4	0	0	16	8	1	1	0	1	0	1	0	13	36	10	3	15	.298
*Apr 26	RUTGERS	31	8	7	7	0	1	3	18	3	0	0	0	0	0	0	0	5	27	12	2	2	.297
*Apr 27	RUTGERS	39	12	16	12	2	1	3	29	4	0	0	1	2	0	0	0	8	27	7	0	9	.300
*Apr 28	RUTGERS	29	18	12	15	3	0	5	30	7	0	1	0	4	0	0	0	3	21	11	2	4	.302
*May 03	at Purdue	32	4	8	4	3	0	1	14	2	0	1	1	0	0	1	0	7	24	11	4	4	.301
*May 04	at Purdue	40	10	13	10	4	0	1	20	1	0	0	0	1	0	0	1	5	27	12	2	5	.301
*May 05	at Purdue	34	5	8	272	1	0	0	9	5	0	0	1	61	0	0	0	2594	27	264	0	8	.300
Totals		1653	400	496	312	111	1	04	813	244	4	28	6	61	7	31	ð	3281	222	364	00	400	.300

Ū

Indiana Baseball Team Game-by-Game for Indiana (as of May 05, 2024) Pitching (All games)

Date	Opponent	ip	h	r	er	bb	S 0	2b	3b	hr	wp	bk	hbp	dp	ibb	score	w-l	sv	era
Feb 16	vs DUKE	9.0	10	6	6	3	7	3	0	3	0	0	1	1	0	3-6	0-1	0	6.00
Feb 17	at Coastal Carolina	9.0	6	2	0	4	10	2	0	0	1	1	1	0	0	7-2	1-1	0	3.00
Feb 18	vs MASON	9.0	4	3	2	2	9	1	0	0	0	0	3	0	0	9-3	2-1	1	2.67
Feb 20	MIAMI	9.0	9	6	5	1	12	3	0	3	0	0	2	1	0	12-6	3-1	1	3.25
Feb 23	at Baylor	9.0	8	4	4	5	10	3	0	0	0	0	0	1	0	8-4	4-1	2	3.40
Feb 24	at Baylor	9.0	4	1	1	4	10	0	0	0	1	0	0	0	0	6-1	5-1	3	3.00
Feb 25	at Baylor	8.0	11	5	5	5	8	1	0	0	1	1	1	1	0	15-5	6-1	3	3.34
Feb 27	PFW	9.0	12	9	9	4	12	0	0	5	0	0	0	0	0	6-9	6-2	3	4.06
Mar 1	vs Alabama	7.0	11	12	10	5	5	4	0	1	2	0	5	1	0	0-12	6-3	3	4.85
Mar 2	vs Dallas Baptist	9.0	9	7	6	4	12	0	0	2	0	0	2	1	0	9-7	7-3	3	4.97
Mar 3	vs Arizona	7.0	10	12	12	6	8	2	0	0	1	0	1	1	0	1-12	7-4	3	5.74
Mar 06	NORTHERN KENT	9.0	9	5	2	7	9	3	0	0	0	0	0	3	0	11-5	8-4	4	5.42
Mar 09	TROY	9.0	10	8	8	6	13	1	0	4	1	0	2	0	0	1-8	8-5	4	5.62
Mar 10	TROY	9.0	8	7	6	10	8	1	0	1	0	0	0	0	0	10-7	9-5	5	5.65
Mar 10	TROY	9.0	10	15	14	12	14	2	0	3	3	0	3	0	0	11-15	9-6	5	6.23
Mar 12	at Vanderbilt	8.0	12	13	13	6	9	2	0	2	3	0	1	2	0	5-13	9-7	5	6.72
Mar 13	ILLINOIS STATE	7.0	15	16	13	3	4	2	0	4	1	0	2	1	0	6-16	9-8	5	7.20
Mar 15	BELMONT	9.0	7	9	6	3	9	0	0	3	1	0	0	0	0	3-9	9-9	5	7.13
Mar 16	BELMONT	9.0	10	10	10	5	15	2	0	3	0	0	2	0	0	15-10	10-9	5	7.29
Mar 17	BELMONT	9.0	10	7	1	3	8	2	0	1	0	0	3	1	0	15-7	11-9	5	6.96
Mar 19	at Indiana State	8.0	13	15	14	2	6	1	0	5	1	0	4	0	0	7-15	11-10	5	7.35
*Mar 22	ILLINOIS	9.0	10	9	9	7	3	2	0	0	1	0	2	1	0	1-9	11-11	5	7.43
*Mar 23	ILLINOIS	9.0	3	1	1	3	12	1	0	0	0	0	0	0	0	8-1	12-11	5	7.14
*Mar 24	ILLINOIS	9.0	20	15	15	9	8	4	0	3	2	0	1	0	0	8-15	12-12	5	7.48
Mar 26	MIDDLE TENNESS	9.0	8	5	4	1	18	1	0	1	0	0	0	0	0	12-5	13-12	6	7.33
Mar 28	at Butler	8.0	10	6	6	2	8	3	0	3	4	0	1	0	1	2-6	13-13	6	7.31
Mar 29	BUTLER	9.0	7	2	2	0	10	0	0	1	0	0	1	0	0	11-2	14-13	6	7.11
Mar 30	BUTLER	7.0	3	3	3	3	12	0	0	1	1	0	0	0	0	22-3	15-13	6	7.01
Mar 30	BUTLER	9.0	10	8	8	5	11	1	0	2	0	0	0	1	1	5-8	15-14	6	7.05
Apr 02	INDIANA STATE	9.0	9	7	7	5	16	2	0	2	1	0	3	0	1	16-7	16-14	6	7.05
*Apr 05	at Maryland	9.0	7	4	3	6	8	1	0	1	1	0	0	0	0	15-4	17-14	6	6.91
*Apr 06	at Maryland	9.0	4	2	2	4	13	0	0	0	2	0	2	0	0	14-2	18-14	6	6.75
*Apr 07	at Maryland	8.1	10	6	4	6	7	3	0	0	0	1	2	1	1	5-6	18-15	6	6.68
*Apr 12	PENN STATE	9.0	14	15	14	3	9	1	0	7	1	0	1	1	0	4-15	18-16	6	6.90
*Apr 13	PENN STATE	9.0	11	9	9	5	12	2	0	2	0	0	0	1	0	10-9	19-16	6	6.97
*Apr 14	PENN STATE	9.0	5	3	3	4	11	0	0	2	1	0	1	1	0	12-3	20-16	7	6.85
Apr 16	EVANSVILLE	9.0	4	5	5	8	10	1	0	1	1	0	3	0	0	4-5	20-17	7	6.80
*Apr 20	at Minnesota	9.0	3	1	1	5	16	0	0	1	0	0	0	0	0	7-1	21-17	7	6.64
*Apr 21	at Minnesota	6.0	11	13	12	6	12	3	0	2	3	0	0	0	0	2-13	21-18	7	6.84
*Apr 21	at Minnesota	9.0	12	8	8	5	9	1	0	4	0	0	1	0	0	18-8	22-18	8	6.87
Apr 24	at Ball State	12.0	14	7	6	5	12	6	0	0	0	0	2	0	0	7-7	22-18	8	6.79
*Apr 26	RUTGERS	9.0	7	3	3	1	8	1	0	0	3	0	2	0	0	8-3	23-18	9	6.70
*Apr 27	RUTGERS	9.0	11	6	6	2	8	3	0	0	1	0	3	0	0	12-6	24-18	9	6.68
*Apr 28	RUTGERS	7.0	5	6	5	2	4	0	0	3	0	0	1	1	0	18-6	25-18	9	6.68
*May 03	at Purdue	8.0	10	7	4	5	6	1	0	0	1	0	0	1	0	4-7	25-19	9	6.63
*May 04	at Purdue	9.0	7	2	1	3	4	0	0	0	1	0	2	1	0	10-2	26-19	9	6.51
*May 05	at Purdue	9.0	7	4	4	4	8	2	0	0	1	0	3	0	0	5-4	27-19	9	6.45
Totals		407.1	420	329	292	209	453	74	0	76	41	3	64	23	4	400-329	27-19	9	6.45

Ψ

2024 PRESEASON PRIMER

2023 Review

After starting a lineup consisting mostly of freshmen in 2022, the Hoosiers took a massive step forward in 2023 with a program filled with budding stars.

IU improved from 27 to 43 wins in 2023, a 16-win turnaround led by a strong sophomore core featuring Brock Tibbitts, Josh Pyne, Carter Mathison and transfer pitcher Luke Sinnard.

Along with a collection of talented freshmen in Devin Taylor ('23 Big Ten Freshman of the Year), Tyler Cerny, Brayden Risedorph and Connor Foley, IU returned to the NCAA Tournament for the first time since 2019.

The Hoosiers came within one win of a Super Regional date with overall No. 1 seed LSU, dropping the final two games of the regional to the hosts Kentucky.

IU finished second in the Big Ten but had a chance to clinch a share of the title on the final weekend. Taylor and relief pitcher Ryan Kraft were First Team All-Big Ten selections after dominating years.

Head coach Jeff Mercer tallied the first 40-win season of his headcoaching career and returned the Hoosiers to the 40-win plateau for the first time since 2014.

Phillip Glasser and Craig Yoho saw their names selected in the MLB Draft while IU totaled three Freshman All-Americans for the second-straight year.

A dominating force at home, IU won a record 26 games at Bart Kaufman Field and finished the season 26-4 in the friendly confines. IU finished 16-8 in Big Ten play, coming within a game of first-place Maryland for the title.

Peter Serruto's walk-off home run over Kentucky sent the Hoosiers to the NCAA Regional final for the first time since 2014 while Luke Sinnard broke IU's single-season strikeout record in 2023.

IU picked up wins over powerhouses Texas, Louisville and Auburn in 2023 to give it the highest RPI in the Big Ten at 30.

The Hoosiers return five position starters for the 2024 season.

2024 Preseason Primer

After an appearance in the NCAA Regional finals a season ago, the Indiana Baseball program gets ready to open the 2024 season in February with a roster full of young and dynamic talent.

Armed with an outstanding coaching staff and array of talented players, IU will be among the top contenders in the Big Ten across preseason publications come February.

The Core Five in the Field

Albeit graduating starting shortstop Phillip Glasser, a 10th round pick of the Washington Nationals, IU returns four of its five best offensive options as well as Glasser's replacement in sophomore Tyler Cerny.

Cerny (.276) along with junior Brock Tibbitts (.357), sophomore Devin Taylor (.315), junior Carter Mathison (.311) and junior Josh Pyne (.295) make up a stellar offensive core for head coach Jeff Mercer in 2024.

The five players, four of which are draft eligible in 2024, combined for 52 home runs last season and contributed 275 runs batted in for the Hoosiers. Mathison and Taylor will pair with Western Illinois transfer Nick Mitchell to make up one of the most potent offensive outfields in the entire country.

Testing the Team Early

No stranger to scheduling tough tests early in the non-conference season, Mercer has once again loaded up the first part of his schedule to test his program early.

IU will face seven NCAA tournament teams from last season across the first four weekends with a three-game set on the road at Baylor sprinkled in the same stretch.

The Hoosiers have faced an SEC team in the non-conference in each of Mercer's seasons at the helm. IU went to Tennessee (2019), LSU (2020) and Auburn (2023) and have had matchups in round robin tournaments in Texas against Arkansas (2022) and Alabama (2024).

Young and Deep on the Mound

Even without the services of right-handed pitcher Luke Sinnard, who is expected to miss the entire of the 2024 season, IU has a strong collection of arms that have continued to develop under third-year pitching coach Dustin Glant.

IU won't ride a traditional starting rotation, electing to attack each day of the weekend series one at a time. Seven pitchers return in 2024 who made at least 13 appearances on the mound last year including sophomore Brayden Risedorph (25), junior Ryan Kraft (21) and sophomore Connor Foley (20).

Grant Holderfield, who made 25 appearances as a freshman in 2022, makes his return to action after missing last year through injury. Impact transfers Ben Grable (Northwestern), Jack Moffitt (Gonzaga), Drew Buhr (Bellarmine) and Julian Tonghini (Boston College) add depth to IU's collection of options out of the bullpen.

The Big Ten Standard

Since IU's magical 2013 season, which took the program to its first College World Series, it has been the standard for the rest of the Big Ten when it comes to success.

Over the past seven years, IU has the joint-most wins in conference play (112). The Hoosiers have won the most Big Ten regular season titles (3) since 2013) while also making the most NCAA Tournament appearances (7) in the same span.

IU holds the longest streak of consecutive Big Ten Tournament appearances (10 straight) and has made four NCAA regional finals since 1999.

Since opening Bart Kaufman Field in 2013, IU has created one of the best home environments. The Hoosiers have 189 home wins in the time frame including a 26-4 record in 2023.

40 is the Magic Number

The standard of success in a college baseball season is eclipsing 40 wins. The Hoosiers did so last year in the regular season, winning the 40th game of the year on the final day at Michigan State before winning three more in the postseason.

Since college baseball went to a standard 56-game schedule in 1991, IU has had five 40-win seasons, all of which have resulted in NCAA Tournament bids. The Hoosiers will be searching for its first back-to-back 40-win seasons since 2013-14. IU has never won 40 regular season games in back-to-back years.

Over the course of the season, Mercer will be chasing 250 career wins. He is 31 shy of 250 and will be looking for his third season of 37+ wins in his first full four years (2020 and 2021 were shortened).

POLLS AND RANKINGS

NCBW	A POLL (April 22)	
Rank	Team	Record
1.	Texas A&M	35-5
2. 3.	Arkansas	34-6
	Tennessee	33-7
4.	Clemson	32-7
5. 6.	Duke	29-11
6.	Kentucky	32-7
7.	East Carolina	31-8
8.	Florida State	31-8
9.	Wake Forest	26-13
10.	Vanderbilt	29-11
11.	Oregon State	30-9
12.	Virginia	30-11
13.	Coastal Carolina	27-12
14.	North Carolina	30-10
15.	UC Irvine	28-8
16.	Louisiana	31-11
17.	Arizona	24-14
18.	Oregon	27-12
19.	South Carolina	27-13
20.	Oklahoma	24-14
21.	Georgia	29-10
22.	Indiana State	29-8
23.	Alabama	25-15
24.	NC State	22-15
25.	Oklahoma State	26-14

D1 Bas	seball (April 29)	
Rank	Team	Record
1.	Texas A&M	38-6
2.	Arkansas	37-7
3.	Tennessee	37-7
4.	Clemson	34-9
5.	East Carolina	35-8
6.	Oregon State	34-9
7.	Florida State	34-9
8.	Kentucky	33-9
9.	UC Irvine	32-8
10.	Duke	30-14
11.	Virginia	33-12
12.	North Carolina	33-11
13.	Wake Forest	27-16
14.	Oklahoma State	30-14
15.	South Carolina	29-14
16.	Mississippi State	29-15
17.	Vanderbilt	31-13
18	Louisiana	33-13
19.	Georgia	31-12
20.	NC State	25-16
21.	Arizona	26-16
22.	Oklahoma	26-15
23.	Alabama	28-16
24.	Indiana State	31-9
25.	Utah	29-13

Rank	Team	Record
1.	Texas A&M	38-6
2.	Arkansas	37-7
3.	Tennessee	37-7
4.	Clemson	34-9
5.	Florida State	34-9
6.	East Carolina	36-7
7.	North Carolina	33-11
8.	Duke	30-14
9.	Kentucky	33-9
10.	Virginia	32-12
11.	Oregon State	33-10
12.	UC Irvine	32-8
13.	NC State	25-16
14.	Vanderbilt	31-13
15.	Wake Forest	27-16
16.	Oklahoma State	30-15
17.	Alabama	28-16
18.	South Carolina	29-14
19.	Oklahoma	26-16
20.	West Virginia	26-16
21.	Oregon	29-14
22.	Louisiana	33-13
23.	Mississippi State	29-15
24.	Indiana State	31-9
25.	UCSB	28-11

THE MERCER ERA

The best 10 outputs from the Hoosiers since Jeff Mercer became the head baseball coach in 2019.

Offense

Runs	
26	Purdue (May 12, 2023)
23	Minnesota (April 25, 2021)
23	Morehead State (March 16, 2023)
22	Penn State (April 2, 2023)
22	Butler (March 30, 2024)
20	Kentucky (March 15, 2022)
20	Maryland (March 30, 2019)
19	Maryland (March 31, 2019)

Hits Purdue (May 12, 2023) 25 23 Kentucky (March 15, 2022) 22 Purdue (April 10, 2022) 20 Morehead State (March 15, 2023) Butler (March 30, 2024) 20 19 Iowa (May 19, 2022) Maryland (April 5, 2024) 19 Penn State (April 2, 2023) 18 18 Illinois (April 15, 2023) Ohio (April 22, 2023) 18 18 Canisius (March 15, 2019) Maryland (March 30, 2019) 18

Home Runs

9	Maryland (March 30, 2019)
8	Purdue (May 12, 2023)
6	Kentucky (March 15, 2022)
5	Indiana State (March 19, 2019)
5	Morehead State (March 16, 2023)
5	Ball State (April 16, 2019)
5	Butler (March 30, 2024)
5	Rutgers (April 28, 2024)

Pitching

SUIKEOUIS	
18	Middle Tennessee (March 26, 2024)
18	Maryland (May 26, 2022)
18	Penn State (March 13, 2021)
17	Maryland (March 31, 2019)
17	Clemson (Feb. 18, 2022)
17	Illinois (May 18, 2021)
17	lowa (April 8, 2023)
16	13 times: last at Minnesota (April 20, 2024)

Team

Run Differential	
+22	Minnesota (April 25, 2021)
+19	Butler (March 30, 2024)
+18	Morehead State (March 16, 2023)
+15	Purdue (May 12, 2023)
+15	Purdue (March 4, 2020)
+15	Maryland (March 30, 2019)
+15	Maryland (March 31, 2019)
+15	Ohio (April 22, 2023)
+14	Purdue Fort Wayne (March 8, 2023)
+13	Miami (Ohio) (March 1, 2022)
+13	Kentucky (March 15, 2022)
+13	Illinois (April 15, 2023)

NEWCOMERS

• Per the standard of the program, head coach Jeff Mercer has dipped into the transfer portal for positions of need while maintaing a firm commitment to recruiting the best talent in the Midwest.

 Nick Mitchell (OF, Western Illinois) is an Indiana native and was one of the best transfers available in the country while Andrew Wiggins (OF, Indianapolis, Ind.) was one of the top prep bats to make it to campus in the country.

Impact Transfers	2023 School
Burckel, Brandon (INF)	Houston
Moffitt, Jack (RHP)	Gonzaga
Mitchell, Nick (OF)	Western Illinois
Buhr, Drew (RHP)	Bellarmine
Tonghini, Julian (RHP)	Boston College
Grable, Ben (RHP)	Northwestern

Impact Freshmen	2023 National Ranking
Wiggins, Andrew (OF/RHP)	#37 (Perfect Game)
Oliver, Jasen (INF)	#142 (Perfect Game)
Rushing Ryan (LHP)	#215 (Perfect Game)

BACK FROM INJURY

• Season-ending injuries decimated key position groups for the Hoosiers in 2023. Grant Holderfield, a standout reliever in 2022, missed the entire year while IU's top prep offensive player, AJ Shepard, also missed the 2023 campaign.

 Both players are expected back in some capacity with Holderfield serving as a left-handed matchup option out of the bullpen and Shepard serving as a catcher and first baseman on rotation.

MISSING PIECES

 As is common in baseball, the Hoosiers will be without a handful of viable options for 2024. The notable is IU's single-season strikeout king, Luke Sinnard, who suffered an injury in the NCAA Regional.

Player	Position
Sinnard, Luke	RHP
Bakes, Brayden	OF
Bohnert, Matt	LHP
Grable, Ben	RHP
O'Neill, Evan	RHP

HOOSIER NOTES

MERCER STACKING UP WINS

 One of the best young coaches in the entire country, Mercer has continued a strong foundation of success in Bloomington. He is closing in on 250 career victories despite having the 2020 season canceled and the 2021 season shortened.

Career Wins

Year (School)	Wins
2024 (Indiana)	27
2023 (Indiana)	43
2022 (Indiana)	27
2021 (Indiana)	26*
2020 (Indiana)	9*
2019 (Indiana)	37
2018 (Wright State)	39
2017 (Wright State)	38
Career	246

THE HIGH SCHOOL MODEL

 Starting with the 2022 class, Mercer has begun to recruit high-level Midwest talent while showcasing the ability to get them to campus and develop them into professional talent.

• Some of the best players from Indiana (Tyler Cerny), Ohio (Devin Taylor), Illinois (Ryan Kraft), Michigan (Jasen Oliver) have chosen to come to Bloomington. IU's 2023 class was top-20 nationally by the Collegiate Baseball Newspaper with the 2024 and 2025 classes rated among the best in the country.

FRESHMEN IMPACT

 In line with vision of recruiting the best talent in the Midwest, freshmen at IU have come to campus and made an immediate impact for the Hoosiers.

First-Year Accomplishments

Player (Year)	Accomplishment
Devin Taylor ('23)	Big Ten Freshman of the Year
Devin Taylor ('23)	First Team All-Big Ten
Carter Mathison ('22)	Freshman Home Run Record

Big Ten Freshman All-Americans (since 2019)

7	Indiana
3	Maryland
3	lowa
3	Nebraska



Sophomore outfielder Devin Taylor

THE BIG TEN STANDARD

Over the last 12 years, the Indiana Baseball team has been the standard of excellence in the Big Ten Conference and has set the expectation for player development and team production in the Midwest.

Big Ten Wins (since 2016)

124	Indiana
123	Michigan
123	Nebraska
123	lowa
122	Maryland

Big Ten Tournament Streak (not contested in 2020 and 2021)

10 Indiana 9 Michigan 8 Iowa 4 Illinois

NCAA Tournament Appearances (since 2013)

/	Indiana
6	Maryland
5	Michigan
5	Nebraska

NCAA Regional Finals (since 1999, Big Ten years only)

5	Michigan
5	Minnesota
4	Indiana
4	Maryland
4	Ohio State

Big Ten Regular Season Titles (since 2013)

3	Indiana
2	Minnesota
2	Maryland
2	Nebraska
1	Illinois

SCOUTS IN THE STANDS

There will be a heavy presence of scouts in the stands at Bart Kaufman Field this spring with a large amount of draft-eligible players on the IU roster.

Juniors to Watch (likely to be MLB draft picks)

Carter Mathison	Fort Wayne, Ind.
Brock Tibbitts	New Albany, Ohio
Nick Mitchell	Carmel, Ind.
Ryan Kraft	Mokena, III.
Josh Pyne	Bloomfield, Ind.
Luke Sinnard*	Hendersonville, Tenn.
Grant Holderfield	Oak Park, III.

Draft Eligible Sophomores (among impact starters)

Connor Foley	Jasper, Ind.
Brayden Risedorph	Kendallville, Ind.
Tyler Cerny	Greenwood, Ind.

Top-10 Round MLB Draft Picks (under Jeff Mercer)

Round	Player (Team)
2	Matt Gorski (Pirates)
3	McCade Brown (Rockies)
5	Jack Perkins (Athletics)
6	Andrew Saalfrank (Diamondbacks)
6	Tanner Gordon (Braves)
7	Gabe Bierman (Marlins)
8	Craig Yoho (Brewers)
10	Phillip Glasser (Nationals)
10	Matt Litwicki (Red Sox)
10	Tommy Sommer (White Sox)

SEASON OPENING WEEKENDS

• For the first time under head coach Jeff Mercer, the Hoosiers opened the non-conference season in a round-robin invitational. Known for scheduling tough in the month of February, this year will be no different.

 After a close loss to No.12 Duke and its ace Jonathan Santucci, IU responded by beating No. 18 Coastal Carolina and George Mason by a combined score of 16-5.

Opening Weekends (under Mercer)

Year	Opponent	Record
2024	Duke, Coastal Carolina, George Mason	2-1
2023	at Auburn	1-2
2022	at Clemson	0-3
2021	Big Ten Only Schedule	-
2020	at LSU	1-2
2019	at Memphis	2-1

HOMEFIELD ADVANTAGE

- The Hoosiers reached 200 all-time wins at Bart Kaufman Field after
- a 12-3 dominant victory over Penn State on April 14th, 2024.

Bart Kaufman Record (opened in 2013)

Year	Record
2024	15-10
2023	26-4
2022	15-9
2021	14-6
2020*	3-2
2019	21-5
2018	21-5
2017	16-10-1
2016	19-6
2015	17-8
2014	18-3
2013	19-3
All-Time Wins	203

IMPACT FRESHMAN CLASS

• D1 Baseball ranked IU's incoming freshman class No. 20 in the nation with only players that signed and made it to campus considered for the list.

 Among the players mentioned by D1 Baseball included outfielder Andrew Wiggins (Indianapolis, Ind.), infielders Cal Sefcik (Palos Heights, III.) and Jasen Oliver (Almont, Mich.) and pitcher Ryan Rushing (Bradenton, Fla.).

TEAM NOTES

NO DAYS OFF IN THE NON-CONFERENCE

 Mercer has never backed away from scheduling tough in the non-conference, helping expose his teams to top talent early in the years. Excluding the Big Ten only schedule in 2021, Mercer has played some of the best teams in the country in the opening three weekends of the year.

Tough Non-Conference Foes (since Mercer arrived in 2019)

Year	Opponents
2024	Duke, Alabama, Baylor, Arizona, Coastal Carolina
2023	Auburn, Texas, East Carolina
2022	Clemson, Arkansas, Stanford
2020	LSU, Ole Miss, East Carolina
2019	Tennessee, Coastal Carolina, Oregon State

BOMBS AWAY

• Stacked from top to bottom with power in the lineup, IU has turned into a big offensive threat in the Big Ten and the nation. The 2023 Hoosiers turned in 77 home runs in 63 games and could be in store for a massive year, paced by the bats of Devin Taylor, Carter Mathison and Brock Tibbitts.

Most Home Runs (in two-year span)

Home Runs	Years
163	2018-2019
148	1985-1986
143	2017-2018
141*	2023-2024

PRESEASON PREDICTIONS

 Indiana, and Big Ten foe Iowa, have been at the top of all major outlets as the teams to beat in the conference this year. Iowa, which boasts an electric pitching staff and Indiana, which has one of the most talented offensive lineups in the nation, won't meet in the regular season but are expected to battle for the Big Ten crown.

• D1 Baseball projected Indiana and Iowa as the only two Big Ten teams to make the NCAA Tournament but have a multitude of programs in the "teams to watch" category.

• Both Indiana and Iowa have featured in the D1 Baseball and Baseball America polls.

Big Ten Rankings (baseball media outlets)

Outlet	Ranking
D1 Baseball	2nd
Big Ten Coaches	2nd



Sophomore pitcher Ethan Phillips

THE BREAKDOWN

Indiana's offense has been on a roll in 2024, threatening push this year's team into a number of top-10 categories in program history.

Led by juniors Carter Mathison, Brock Tibbitts and Josh Pyne and a collection of underclassmen in Devin Taylor, Tyler Cerny and Jasen Oliver, IU has its share of talented bats.

.300 Hitters (qualified hitters)

59 Nick Mitc	hell
56 Joey Brenczev	vski
56 Devin Ta	ylor
33 Brock Tibb	oitts
29 Tyler Ce	erny

8+ Home Runs

12	Carter Mathison
12	Devin Taylor
8	Tyler Cerny
50+ Hits	
68	Tyler Cerny
(7	Deuin Teuler

67	Devin Taylor
58	Josh Pyne
56	Nick Mitchell

Team Performances

Runs	
8+ Runs	25
10+ Runs	19
15+ Runs	8
20+ Runs	1

Hits	
10+ Hits	28
15+ Hits	8
20+ Hits	1
Misc.	2

10+ Hits and 10+ Walks	3
7+ XBH	8
3+ HR	11

Single Season - Team Runs Scored

Rank	Year	Runs
1.	1985	639
2.	1986	501
3.	1988	489
4.	2023	486
5.	1992	476
6.	1999	456
7.	1984	454
8.	1987	450
9.	2008	439
10.	2013	434
	2024	400

Single Season - Team Runs Per Game

Rank	Year	Runs Per Game
1.	1992	8.65
2.	1999	8.44
3.	1988	8.43
4.	1986	8.35
5.	1985	8.30
6.	2023	7.71
7.	1987	7.50
8.	2008	7.20
9.	1984	7.09
10.	2013	6.68
	2024	8.51

Single Season - Team Home Runs

Rank	Year	Home Runs
1.	2019	95
2.	2010	85
3.	1992	82
4.	1985	81
5.	2023	77
6.	2017	75
7.	2022	73
8.	2018	68
9.	1986	67
	1999	67
	2024	64

TEAM NUMBERS - OFFENSE

Single Season - Walks

Rank	Year	Walks
1.	1985	382
2.	1996	327
3.	1995	310
4.	1998	307
5.	1987	305
6.	1993	302
7.	2022	301
8.	1997	299
9.	1992	291
	2003	291
	2024	244

Single Season - Hit by Pitches

Rank	Year	HBP
1.	2008	86
2.	2009	75
	2023	75
4.	2013	73
5.	2010	72
6.	2018	70
7.	1999	68
	2019	68
9.	1997	66
10.	2017	65
	2024	61

Single Season - Doubles

Rank	Year	Doubles
1.	1984	138
2.	2013	134
3.	1992	131
	2023	131
5.	2010	127
6.	1986	126
7.	1985	120
	1991	120
9.	2009	119
	2008	119
	2024	111



Sophomore Tyler Cerny and freshman Jasen Oliver



Sophomores Tyler Cerny and Devin Taylor

THE RACE IS ON

This year is shaping up to be one of the best Big Ten title races in recent memory. Heading into the final three weeks of the year, five teams are separated by just one game.

All five teams in contention will play at least one of the other four teams in its immediate surrounding. IU has the toughest run-in with three of the other four top teams. The Hoosiers already played Illinois.

Big Ten Standings (as of May 6th)

Illinois	13-5
Indiana	12-6
Purdue	12-6
Nebraska	12-6
lowa	13-8
Michigan	11-7

The Remaining Schedule

Purdue	at MICH, vs. ILL
Illinois	vs. IOWA, at PUR
Nebraska	vs. IND, at MSU
Indiana	at NEB, vs. MICH
Michigan	vs. PUR, at IND
lowa	at ILL

RPI Leaders (as ofMay 6th)

Nebraska	21
Maryland	35
Illinois	61
Indiana	62
Ohio State	63
Rutgers	66
Purdue	69

The Hoosier Opportunity

Indiana has the chance to add needed wins to a resume that continues to grow. Despite all the injures and tough losses, IU has a chance to make a run in May.

Quad 1 Opportunities	at Nebraska (x3), at Louisville
Quad 3 Opportunities	vs. Cincinnati, vs. Michigan (x3)

THE MONTH OF APRIL

After a rough stretch in March, the Hoosiers completely flipped the script in the month of April. IU went 10-4-1 with wins over Indiana State, Maryland (x2) and Rutgers (x3). IU won all four Big Ten series and finished the month off with a dominant sweep of Rutgers, a series that saw the home team hit 11 home runs and score 38 runs.

Despite the struggles at times, the Hoosiers are set up nicely to make a run at their first Big Ten title since 2019. Both remaining opponents are currently slated to be Big Ten tournament teams are near IU in the standings.

April Stats (Indiana)

leam	
Record	10-4-1
Big Ten Record	9-3

Offense

Batting Average	.310 (168-542)
Runs	152
Doubles	37
Home Runs	25
Runs Batted In	137

Pitching

Earned Run Average	5.98
Strikeouts	155
Earned Runs	88

Big Ten Only Stats (Indiana)

Record	10-5
Big Ten Series	4-1
Month of April	9-3

SERIES WINNERS

IU has won five-straight B1G series and is going for six this weekend in Lincoln. A look at recent streaks of series wins.

Big Ten Series Consecutive Wins

2014	8
2016	6
2019	5
2024	5

TEAM NUMBERS - OFFENSE

Key Storylines for Month of May *Big Ten Up for Grabs*

As open as its been in a number of years, the Big Ten race will surely come down to the final weekend of the season. IU has two massive weekends left with a trip to Nebraska and a visit from Michigan and former IU head coach Tracy Smith.

Joey B and Nick Stay Hot

The month of April was very kind to Joey Brenczewski (R-Fr., 1B) and Nick Mitchell (Jr., RF). The pair of Indiana natives each hit above .400 in 15 games last month and combined for six home runs and 43 RBIs. In Big Ten play, both above .40 with 28 base knocks each.

Bullpen Getting the Job Done

A number of injuries have forced guys into big roles early in the year. The Hoosiers have found a number of arms to step up and give big performances ahead of the stretch run. Jacob Vogel (0.00 ERA in April), Drew Buhr (2.30 ERA) and Aydan Decker-Petty (2.31 ERA) were all phenomenal last month

Getting Some Guys Healthy

Brock Tibbitts, Andrew Wiggins and Connor Foley all returned in the weekend series at Purdue and provided a much-needed spark. Tibbitts missed the whole month but played first base all three games while Wiggins and Foley have missed the past two weeks but returned to their roles in May.


Work While You Wait

Cal Sefcik is the perfect embodiment of the "work while you wait" mantra that head coach Jeff Mercer preaches. Despite struggles in his first two months of college, Sefcik has been forced into the DH role due to injury.

In the weekend sweep of Rutgers, Sefcik had a pair of home runs and clutch hits including a big two-run home run on Friday and the goahead single on Saturday. His walk in the second inning on Sunday kickstarted a nine-run frame for the Hoosiers.



Graduate pitcher Drew Buhr



Junior Nick Mitchell

THE STANDARD

BY THE NUMBERS

Combined numbers of Mathison, Tibbitts and Pyne.

Career Games Played

Player	Career Games
Carter Mathison	169
Josh Pyne	166
Brock Tibbitts	155

Career Starts	
Player	Career Starts
Carter Mathison	165
Josh Pyne	165
Brock Tibbitts	153

Career Hits

Player	Career Hits
Josh Pyne	207
Brock Tibbitts	186
Carter Mathison	171

Career Home Runs

Player	Career Home Runs
Carter Mathison	41
Brock Tibbitts	22
Josh Pyne	15

Career RBI's

Career nors	
Player	Career RBI's
Josh Pyne	145
Brock Tibbitts	144
Carter Mathison	142

Career Doubles

Career Doubles	
Player	Career Doubles
Josh Pyne	56
Brock Tibbitts	38
Carter Mathison	37



 Brock Tibbitts, Josh Pyne and Carter Mathison helped make up the first full signing class that head coach Jeff Mercer brought to campus in program history. Signed in the 2020-21 school year and arriving on campus for the 2022 season, these three have been indespensable in the Hoosier lineup.

 In fact, there hasn't been a game since the beginning of 2022 that Mathison hasn't played in. There were only three that Pyne didn't appear in. Before an injury to Tibbitts in April of 2024, he had also appeared in every game.

TRIO NEWS AND NOTES

• Tibbitts, Pyne and Mathison have done lots of damage on the field in their time in Bloomington. The following reflects the items the three have achieved as IU players.

• Brock Tibbitts and Josh Pyne are looking to become the first pair of IU teammates from the same recruiting class to record 200+ career hits since Kyle Schwarber and Sam Travis (2012-14).

News and Notes

- Mathison has never missed a collegiate game
- All three players are from the Midwest
- All three were Freshman All-Americans
- Each has at least 170 career hits
- All of them have 150+ career starts
- Tibbitts has 186+ hits, 140+ RBIs and 20+ home runs

ALL-TIME GAMES PLAYED

• A list of all-time games played by Hoosiers in program history


Indiana All-Time Games Played (218+)

Rank	Name	GP	Year
1.	Mike Sabo	247*	1985-88
2.	Alex Smith	239*	1982-86
3.	Dustin DeMuth	236	2010-14
4.	Jerrud Sabourin	229	2008-11
5.	Bill Mueller	228*	1982-85
6.	Matt Braughler	226*	1993-96
7.	Michael Basil	223	2010-13
	Will Nolden	223	2011-15
9.	Logan Sowers	221	2015-18
10.	Mike Smith	218*	1989-92

* pre-modern era before regulated college baseball scheduling - Dustin Demuth (2010-14) holds modern era games played record



Junior catcher Brock Tibbitts



Junior outfielder Carter Mathison

THREE-HEADED MONSTER

IRONMEN

• Tibbitts ran a streak of 149-consecutive starts dating back to Feb. 25, 2022 vs. Arkansas. After coming off the bench in two of three games at Clemson, Tibbitts didn't miss a start until an injury held him out of the games at Maryland in 2024.

 He joined an elusive group of Hoosiers appear and make starts in consecutive game and enjoyed sustained success during their college careers. Only three other players (Jerrud Sabourin and Craig Dedelow) have made 130+ consecutive starts without missing a game since 2008.

Since 2008 (at least 130-straight starts with no missed games)

- Jerrud Sabourin, 220 games (March 9, 2008-2011)
- Craig Dedelow, 175 games (2015-17)
- Brock Tibbitts, 149 games (Feb. 25, 2022-April 2, 2024)
 Sam Travis, 130 games (May 18, 2012-2014)

FIRST IN THE LINEUP

 Carter Mathison has made his fair share of appearances on Jeff Mercer's lineup card in the past three years. In fact, there hasn't been an IU game in the past three seasons that hasn't featured an appearance from him.

• The center fielder will figure to be drafted in this summer's MLB draft. The last three-year player to never miss a game in his college career was one of the all-time greats, Sam Travis, who featured in all 184 games of his career from 2012-14.

Since 2012 (no missed games by a potential three-year player) • Sam Travis, 184 games (2012-14)

• Carter Mathison, 169 games (2022-Present)



Junior infielder Josh Pyne

DYNAMIC DUO

Josh Pyne has been an every day starter at the hot corner since arriving in Bloomington as a freshman in 2022. A fantastic defender, he's also one of IU's most consistent bats in the lineup.

Brock Tibbitts, a fellow 2024 draft prospect, has bene just as productive on the opposite side of the infield and helps form a pair of reliable bats for Mercer and Co.

Indiana All-Time Hits List

Rank	Name	Hits	Years
19.	Marty Wolfe	216	1989-92
20.	Bill Mueller	215	1982-85
21.	Josh Phegley	207	2007-09
	Josh Pyne	207	2022-
23.	Bill Jordan	203	1986-89
	Andrew Means	203	2006-08
	Brock Tibbitts	182	2022-
	Carter Mathison	169	2022-

Indiana All-Time RBI List

	Carter Mathison	142	2022-
	Brock Tibbitts	144	2022-
	Josh Pyne	145	2022-
12.	Jerrud Sabourin	161	2008-11
11.	Josh Phegley	162	2007-09
10.	Sam Travis	165	2012-14
9.	Bill Mueller	170	1982-85
8.	Matt Braughler	175	1993-96
Rank	Name	RBI	Years

Indiana All-Time Doubles List

6.	Josh Pyne	56	2022-
5.	Jerrud Sabourin	57	2008-11
4.	Bill Jordan	59	1986-89
	Alex Smith	61	1982-86
2.	Mickey Morandini	61	1985-88
1.	Dustin DeMuth	63	2011-14
Rank	Name	Doubles	Years

DEPTH AT EVERY POSITION

While Pyne, Cerny and Tibbitts are expected to be every day players, IU has no shortage of options to provide depth and competition in the infield.

First Baseman (potential options)

Brock Tibbitts	Junior
Joey Brenczewski	Redshirt Freshman
AJ Shepard	Redshirt Freshman
Jake Stadler	Redshirt Junior
Second Baseman (potential options)	
Jasen Oliver	Freshman
Cal Sefcik	Freshman
Shortstop (potential options)	
Tyler Cerny	Sophomore
Hayden Carlson	Freshman
Third Baseman (potential options)	
Josh Pyne	Junior
Brandon Burckel	Junior
Catcher (potential options)	
Brock Tibbitts	Junior
AJ Shepard	Redshirt Freshman
TJ Schuyler	Freshman
Jake Stadler	Redshirt Junior

PRODUCTIVE THREE-YEAR PLAYERS

• Brock Tibbitts and Josh Pyne are mirroring the success of a couple former IU players who spent the same three seasons in Bloomington. Kyle Schwarber and Sam Travis were both in the same recruiting class and mashed in three years of college baseball.

· IU's newest offensive duo will look to match the offensive numbers put up by the future big leaguers in just three years in Bloomington.

• Tibbitts played in the first 152 games of his career before picking up an injury in April of 2024.

Combined Hits (three-year teammates; same recruiting class)

474	Schwarber + Travis, 2012-14
393	Tibbitts + Pyne, 2022-24

Combined RBI's (three-)	year teammates; same recruiting class)
305	Schwarber + Travis, 2012-14
289	Tibbitts + Pyne, 2022-24

Combined Doubles (three-year teammates; same recruiting class)		
93	Schwarber + Travis, 2012-14	
94	Tibbitts + Pyne, 2022-24	

ALL-TIME NUMBERS

• Not only are Pyne and Tibbitts the veteran leaders of the team, but the pair of infield mainstays are starting to climb the ranks in IU's all-time record books.

Career Hits (first three seasons at Indiana)

At least 2	00 hits	
Rank	Player	Hits
1.	Jerrud Sabourin	268
2.	Alex Dickerson*	266
3.	Kyle Schwarber*	238
4.	Dustin DeMuth	237
5.	Sam Travis*	236
б.	Scott Donley	228
7.	Mickey Morandini*	212
8.	Josh Phegley*	207
	Josh Pyne	207
10.	Andrew Means	203
	Brock Tibbitts	186

* denotes future MLB player

INFIELDERS

JOLLY GETS GOING

- Jasen Oliver, one of the top recruits in IU's freshman class, was inserted into the starting lineup after the Troy series and has made an instant impact.

• Despite projecting as a potential future third baseman, Oliver has played at second base and hit throughout the bottom of the order. He had a four-hit, two-home run game against Middle Tennessee.

• His 13-game hitting streak ended on April 6th, 2024 but it was the sixth-longest streak by a true freshman at IU in the past 14 years.

True Freshman Hitting Streaks (since 2010)

Rank	Name	Hits	Year
1.	Sam Travis	17	2012
2.	Micah Johnson	16	2010
3.	Josh Pyne	15	2022
	Alex Dickerson	15	2009
5.	Ryan Fineman	14	2016
6.	Jasen Oliver	13	2024
7.	Devin Taylor	12	2023
8.	Tyler Cerny	11	2023
	Carter Mathison	11	2022
	Matt Gorski	11	2017

SOPHOMORE DUO

• Tyler Cerny and Devin Taylor have hit the cover off the ball in 2024, exchanging the team lead in hits over the past few weeks. Statistically, they've got the second most combined hits by a pair of Big Ten teammates (Rutgers).

90+ Hits (by a pair of teammates)

194 (99+95)	Dickerson + Sabourin (2010)
188 (98 +90)	Phegley + Means (2008)
135 (67 +68)	Taylor + Cerny (2024)

Indiana Single Season Hits List

Rank	Name	Hits	Year
8.	Dustin DeMuth	92	2013
	Kennard Jones	92	2002
	Dan Winters	92	1984
	Tyler Cerny	68	2024
	Devin Taylor	67	2024
	Josh Pyne	58	2024
	Nick Mitchell	56	2024



Junior infielder Josh Pvne

OFFENSIVE PRODUCTION IN THE OUTFIELD

The Hoosiers have one of, if not, the most outstanding offensive outfields in the Big Ten and one of the best in the entire country.

It is helped by the veteran **Carter Mathison**, another member of the elite junior class, who has become one of the best all-around bats in program history.

Indiana All-Time Home Runs List

Rank	Name	HR	Years
1.	Alex Dickerson	47	2009-11
	Mike Smith	47	1989-92
	Mike Sabo	47	1985-88
4.	Vasili Spanos	43	2000-03
	Alex Smith	43	1982-86
6.	Carter Mathison	41	2022-
7.	Kyle Schwarber	40	2012-14
8.	Logan Sowers	37	2015-18
	Mckey Morandini*	37	1985-88
10.	Bill Mueller	36	1982-85

First Three Seasons - Home Runs List

At least 34 home runs

/10/00/00	5 / //0///0///0///5		
Rank	Name	HR	Years
1.	Alex Dickerson*	47	2009-11
2.	Carter Mathison	41	2022-
3.	Kyle Schwarber*	40	2012-14
4.	Matt Lloyd	37	2017-19
5.	Kevin Orie	34	1991-93
		indicates f	uture MLB player*

EXPERIENCE GALORE

Indiana boasts one of the most veteran outfields in the entire country. Four of the six players have at least two years of college baseball under their belts while Devin Taylor started 50+ games a season ago.

Career Appearances (in college)

Carter Mathison	169
Nick Mitchell	136*
Morgan Colopy	132
Sam Murrison	101
Devin Taylor	101
Andrew Wiggins	28
-	* hegan career at Western Illinois

* began career at Western Illin

FREE BASES

IU's outfield trio has been patient at the plate, working good counts and taking the free bases when they're there. Devin Taylor, who is pitched around plenty, and Carter Mathison are among the leaders in the conference in walks.

Indiana Single Season Walks List

Rank	Name	Walks	Years
8.	Josh Phegley	45	2009
	Phil Dauphin	45	1989
10.	Logan Kaletha	44	2018
	Kyle Schwarber	44	2014
	Benji Clause	44	1998
	Marty Wolfe	44	1991
	Mickey Morandini	44	1987
	Carter Mathison	36	2024
	Nick Mitchell	32	2024
	Devin Taylor	31	2024

OUTSTANDING OUTFIELD BATS

• Carter Mathison, Devin Taylor and Nick Mitchell are scheduled to feature as IU's three primary outfielders in some form in 2024. One of the most lethal offensive outfield trios in the country, IU's success at the plate will be heavily influenced by these three.

Combined Numbers (Mathison, Mitchell and Taylor)

Hits	487
RBI's	337
Home Runs	79
Doubles	93
Runs	379

MITCHELL FINDS HIS ROOTS

 Nick Mitchell, who spent his first two years at Western Illinois, is an Indiana native and played high school ball at Carmel. A .348 hitter in his first two years of college baseball, Mitchell was one of the biggest names available in the transfer portal.

THE NEXT GREAT FRESHMAN

• A product of Heritage Christian in Indianapolis, Andrew Wiggins was one of the best prep bats to make it to campus this year and could figure to be the next star outfielder at Indiana.

• Grant Richardson (2019), Carter Mathison (2022) and Devin Taylor (2023) all played significant roles in their first years and Wiggins could factor into the lineup as an outfielder or designated hitter.

Wiggins' Accomplishments (High School)

- 2023 No. 37 Overall Prospect (Perfect Game)
- 2023 No. 2 Overall Prospect in Indiana (Perfect Game)
- 2023 Collegiate Baseball High School All-American
- 2022 Perfect Game All-American Classic Participant

DEFENSIVE DEPTH

 A two-time Ironman Challenge champion at Indiana (IU's version of the Omaha Challenge), Morgan Colopy is in his fifth year of college baseball. One of the best defensive players in the Big Ten, Colopy is a reliable substitute for Jeff Mercer late in games.

• Colopy, who was named a top-50 senior by Perfect Game ahead of the 2024 season, is perhaps the best fifth outfielder in the Big Ten and the nation. IU has one of the deepest outfield groups in the conference with five/six guys that can play at any position.

OUTFIELDERS

ONE TO WATCH

 After an outstanding freshman season, that saw Taylor be named First Team All-Big Ten, Big Ten Freshman of the Year and a Freshman All-American, the Cincinnati, Ohio native is being tabbed for a big sophomore campaign.

Preseason Honors (Devin Taylor)

Outlet	Honor
Perfect Game	Second Team All-American
Perfect Game	No. 7 Ranked Sophomore
Perfect Game	No. 8 on Class of 2025 Draft Board
Perfect Game	Big Ten Player of the Year
D1 Baseball	Big Ten Player of the Year
D1 Baseball	No. 1 Big Ten 2025 Draft Prospect
Baseball America	Big Ten Player of the Year
Golden Spikes	Watch List
Big Ten	Preseason Player to Watch

EARLY RETURN ON TALENT

• Since being inserted into the starting lineup in March of 2023, Taylor has hit the cover off the ball. He hit 16 home runs in his rookie campaign (No. 2 among freshmen in program history) and already has six to the tally in 2024.

Most Home Runs in First Two Seasons (at Indiana)

1. Alex Dickerson	38
2. Carter Mathison	29
3. Devin Taylor	28*
4. Kyle Schwarber	26
5. Mike Sabo	22

TAYLOR AND CERNY HIT KINGS

 Since being inserted into the starting lineup last year, Devin Taylor and Tyler Cerny have done nothing but hit the cover off the ball. The two have been mainstays for Jeff Mercer's squad and stack up among the best hitters in their first two years of college.

Most Hits in First Two Seasons on Campus (at least 129, since 2000)

Tyler Cerny	129
Devin Taylor	130
10. Josh Phegley	131
9. Evan Crawford	134
8. Brock Tibbitts	144
7. Dustin DeMuth	145
6. Micah Johnson	147
5. Josh Pyne	148
4. Sam Travis	151
3. Kyle Schwarber	155
2. Jerrud Sabourin	180
1. Alex Dickerson	187



Junior outfielder Nick Mitchell

BIG GAME ARMS

Ty Bothwell, best remembered for his heroics on the mound in the NCAA Regional final, has produced solid numbers through his career in Bloomington.

Indiana All-Time Strikeouts

Rank	Name	K's	Years
5.	Kyle Hart	237	2012-16
б.	Brian Partenheimer	235	1994-97
7.	Bob Scafa	229	1991-94
8.	Ty Bothwell	211	2020-
9.	Claron Veller	204	1929-31

Connor Foley, who became a starter for the first time this year, is quickly racking up strikeouts that put him among the best in program history

Indiana Single-Season Strikeouts

Rank	Name	K's	Year
7.	Pauly Milto	100	2019
8.	Andrew Saalfrank	98	2019
9.	Jonathan Stiever	97	2018
-	McCade Brown	97	2021
	Connor Foley	67	2024

Bothwell and Ryan Kraft are climbing the career ranks in appearances as reliable options for the Hoosiers

Indiana All-Time Appearances

	Ryan Kraft	57	2022-
	Ty Bothwell	60	2020-
	Scott Mudd	68	1992-95
	Brian Partenheimer	68	1994-97
	Ryan Smith	68	2000-03
9.	B.J. Sabol	68	2016-18
Rank	Name	Apps.	Years

HOMEGROWN HOOSIERS

IU will have a big collection of talented arms that were born and raised in the state. Heavy starters **Connor Foley** and **Brayden Risedorph** lead the way with a bevy of talented local players.

Indiana Natives (Pitchers)

Connor Foley	Jasper, Ind./Jasper
Jacob Vogel	North Vernon, Ind./Jennings County
Drew Buhr	Austin, Ind./Austin
Eli Shaw	Indianapolis, Ind./Warren Central
Ty Bothwell	Hebron, Ind./Boone Grove
Brayden Risedorph	Kendallville, Ind./East Noble
Aydan Decker-Petty	New Castle, Ind./New Castle

PUNCH 'EM OUT

Despite some early struggles on the mound, IU's staff has settled in nicely. The Hoosiers feature a collection of arms with different pitches, different arm slots and the ability to go long distances.

Over the course of that, IU has again began to ring up a bunch of batters. Team strikeouts have been a staple since Dustin Glant became pitching coach.

Single Season - Team Strikeouts

Rank	Year	Strikeouts
1.	2022	600
2.	2023	598
3.	2019	558
4.	2015	493
5.	2018	471
6.	2021	462
7.	1999	456
8.	2024	453
9.	2009	439

ASKED TO DO A LOT

• Left-handed pitcher Ryan Kraft has been a reliable option out of the bullpen for Jeff Mercer and pitching coach Dustin Glant over the past two years. Although he has struggled in 2024, he has been a valuable piece of the bullpen.

• After taking his lumps to the tune of a 9.78 ERA in his freshman year, Kraft came through with a 2.48 ERA in 61.2 IP during his sophomore campaign. The last pitcher to make 20+ appearances in three-straight years for IU was B.J. Sabol (2016-18).

Yearly Appearances (Ryan Kraft)

2024	11
2023	21
2022	25

BIG GAME TY

 A solid piece for the Hoosiers over his time in Bloomington, sixthyear senior Ty Bothwell has taken his game to the next level in 2024.
 He's now turned into the Friday starter since the Butler weekend has given everything he's got to the team.

 In games against Troy and Belmont, he gave the Hoosiers an opportunity to take the lead but the offense couldn't come through in either contest. He threw a gem at Minnesota with a career-high 13 strikeouts across seven innings.

2024 Statstics

• 6-2, 5.46 ERA, 62 K, 19 BB, 37 ER, 1 SV

FOLEY TAKES MASSIVE STEP FORWARD

• One of the most physically imposing players on the IU roster, sophomore right-hander Connor Foley (6-5, 235) has taken over the Saturday role on the mound and run with it.

• Despite not making a start in 2023, Foley has gone 4-1 (4.74 ERA) through nine starts this season. He conceded just four runs while striking out 21 batters in wins over No. 18 Coastal Carolina, Baylor and No. 25 Dallas Baptist.

 He touched 99 mph against Dallas Baptist and has developed a pair of off-speed pitches to go with his strong fastball. Despite not traveling the first handful of weekends in 2023, Foley has become one of the best arms in the program.

 IU is 8-1 in games that Foley starts. He began Big Ten play with 14-consecutive scoreless innings. His back flared up in the second inning against Penn State where he allowed eight runs. He missed the start against Minnesota and Rutgers, however.

PITCHERS

BIG TIME PERFORMANCES

 Down 8-0 in the second inning of Saturday's contest against Penn State, having been blown out the night before, the IU bullpen was called to salvage the rest of the game and potentially the season.

• The Hoosiers proceeded to outscore Penn State 22-4 in the final 16 innings of the weekend series, winning the final two games and giving IU a jolt of energy from unexpected arms.

Bullpen Contributions (April 13th and 14th vs. Penn State)

Player	Stats
Drew Buhr	4.1 IP, 3 H, 0 R, 8 K
Jacob Vogel	1.0 IP, 1 H, 1 K
Brayden Risedorph	2.0 IP, 2 H, 1 R, 2 K, W
Ty Rybarczyk*	4.0 IP, 2 H, 2 R, 5 K, W
Aydan Decker-Petty	4.1 IP, 3 H, 1 R, 6 K, SV
	*

* was the starter but went longer than expected

BIG ARMS, LITERALLY

 If you include Luke Sinnard, who will take a medical redshirt in 2024, IU boasts some of the tallest pitchers in the nation. IU's three biggest pitchers would make a formidable front court in basketball.

Size on the Mound (Pitchers)

Player	Height
Luke Sinnard*	6-8
Jacob Vogel	6-7
Jack Moffitt	6-7
-	* medical redshirt in 2024

TRYING TO FIND A ROLE

 Without Luke Sinnard, Ben Grable, Matthew Bohnert and Ty Rybarczyk (for the first month), IU has had to dip into the entire bullpen to piece together innings. The beginning of games has especially been a struggle so far.

• The following pitchers have had to take on bigger roles than expected and are trying to find where they fit into the rotation.


New Guys Stepping Up

Player	'24 Stats
Jacob Vogel	1-0, 0.51 ERA, 15 app.
Drew Buhr	1-1, 3.13 ERA, 16 app.
Brandon Keyster	1-0, 5.62 ERA, 16 app.
Aydan Decker-Petty	1-1, 5.88 ERA, 12 app.



Sophomore pitcher Connor Foley

					LINEUP NOTES					
SAME PV	GAME OFFENSIVE STARTER	c c								
заме-вт Date	Opponent	1	2	3	4	5	6	7	8	
2/16	Duke	Mathison	Pyne	Taylor	Tibbitts	Cerny	Shepard	Stadler	Colopy	Burck
2/17	Coastal Carolina	Mathison	Pyne	Taylor	Tibbitts	Cerny	Stadler	Shepard	Colopy	Burck
2/18	George Mason	Mathison	Pyne	Taylor	Tibbitts	Cerny	Shepard	Colopy	Sefcik	Burck
2/20	Miami (Ohio)	Mathison	Pyne	Taylor	Tibbitts	Cerny	Brenczewski	Wiggins	Sefcik	Burck
2/23	Baylor	Mathison	Pyne	Taylor	Tibbitts	Cerny	Stadler	Sefcik	Colopy	Burck
2/24	Baylor	Mathison	Pyne	Taylor	Tibbitts	Cerny	Stadler	Sefcik	Colopy	Burck
2/25	Baylor	Mathison	Pyne	Taylor	Tibbitts	Cerny	Mitchell	Brenczewski	Colopy	Burch
2/27	Purdue Fort Wayne	Mathison	Pyne	Taylor	Tibbitts	Cerny	Mitchell	Brenczewski	Colopy	Carls
3/1	Alabama	Mitchell	Taylor	Tibbitts	Mathison	Pyne	Stadler	Cerny	Brenczewski	Burch
3/2	Dallas Baptist	Mitchell	Pyne	Taylor	Tibbitts	Mathison	Cerny	Brenczewski	Bode	Burck
3/3	Arizona	Mitchell	Pyne	Taylor	Tibbitts	Mathison	Cerny	Brenczewski	Colopy	Burck
3/6	Northern Kentucky	Mitchell	Pyne	Taylor	Tibbitts	Mathison	Cerny	Stadler	Colopy	Burch
3/9	Troy	Mitchell	Taylor	Tibbitts	Mathison	Pyne	Cerny	Stadler	Wiggins	Burck
3/10	Troy	Mitchell	Taylor	Tibbitts	Mathison	Cerny	Pyne	Colopy	Brenczewski	Burck
3/10	Troy	Mitchell	Taylor	Tibbitts	Mathison	Cerny	Pyne	Bode	Stadler	Burck
3/12	Vanderbilt	Mitchell	Taylor	Tibbitts	Mathison	Pyne	Cerny	Brenczewski	Colopy	Burch
3/13	Illinois State	Mitchell	Taylor	Tibbitts	Mathison	Pyne	Cerny	Bode	Stadler	Oliv
3/15	Belmont	Mitchell	Taylor	Tibbitts	Mathison	Pyne	Cerny	Bode	Stadler	Oliv
3/16	Belmont	Mitchell	Pyne	Tibbitts	Mathison	Cerny	Brenczewski	Colopy	Stadler	Oliv
3/17	Belmont	Mitchell	Pyne	Taylor	Tibbitts	Cerny	Mathison	Colopy	Brenczewski	Oliv
3/19	Indiana State	Mitchell	Pyne	Taylor	Tibbitts	Cerny	Mathison	Colopy	Stadler	Oliv
3/22	Illinois	Mitchell	Cerny	Taylor	Tibbitts	Mathison	Pyne	Stadler	Colopy	Oliv
/23	Illinois	Mathison	Cerny	Taylor	Tibbitts	Mitchell	Pyne	Brenczewski	Oliver	Sef
3/24	Illinois	Mathison	Cerny	Taylor	Tibbitts	Mitchell	Pyne	Brenczewski	Oliver	Colo
3/26	Middle Tennessee	Mathison	Cerny	Taylor	Tibbitts	Mitchell	Pyne	Brenczewski	Oliver	Colo
3/28	Butler	Mathison	Cerny	Taylor	Tibbitts	Mitchell	Brenczewski	Pyne	Oliver	Stadl
3/29	Butler	Mathison	Cerny	Taylor	Tibbitts	Mitchell	Brenczewski	Pyne	Oliver	Wiggi
3/30	Butler	Mathison	Cerny	Taylor	Tibbitts	Mitchell	Brenczewski	Pyne	Wiggins	Oliv
3/30	Butler	Mathison	Cerny	Taylor	Tibbitts	Mitchell	Oliver	Wiggins	Pyne	Stad
4/2	Indiana State	Mathison	Cerny	Taylor	Tibbitts	Mitchell	Oliver	Wiggins	Brenczewski	Py
4/5	Maryland	Mathison	Oliver	Taylor	Cerny	Mitchell	Brenczewski	Stadler	Pyne	Wiggi
1/6	Maryland	Mathison	Oliver	Taylor	Cerny	Mitchell	Brenczewski	Stadler	Pyne	Wiggi
4/7	Maryland	Mathison	Oliver	Taylor	Cerny	Mitchell	Brenczewski	Stadler	Pyne	Wiggi
4/12	Penn State	Mathison	Oliver	Taylor	Cerny	Mitchell	Brenczewski	Stadler	Pyne	Bo
4/13	Penn State	Mathison	Oliver	Taylor	Cerny	Mitchell	Brenczewski	Stadler	Pyne	Wiggi
4/14	Penn State	Mathison	Pyne	Taylor	Cerny	Mitchell	Wiggins	Brenczewski	Stadler	Oliv
4/16	Evansville	Mathison	Pyne	Mitchell	Cerny	Taylor	Brenczewski	Wiggins	Oliver	Schuy
4/20	Minnesota	Mathison	Pyne	Mitchell	Cerny	Taylor	Brenczewski	Stadler	Oliver	Wiggi
4/21	Minnesota	Mathison	Pyne	Mitchell	Cerny	Taylor	Brenczewski	Stadler	Sefcik	Oliv
4/21	Minnesota	Mathison	Pyne	Taylor	Cerny	Mitchell	Brenczewski	Stadler	Bode	Oliv
1/24	Ball State	Mathison	Pyne	Taylor	Cerny	Mitchell	Brenczewski	Stadler	Oliver	Schuy
1/26	Rutgers	Taylor	Pyne	Mitchell	Cerny	Brenczewski	Stadler	Oliver	Mathison	Sef
4/27	Rutgers	Taylor	Pyne	Mitchell	Cerny	Brenczewski	Stadler	Oliver	Mathison	Sef
4/28	Rutgers	Taylor	Pyne	Mitchell	Cerny	Brenczewski	Stadler	Sefcik	Mathison	Oliv
5/3	Purdue	Taylor	Pyne	Mitchell	Cerny	Brenczewski	Stadler	Tibbitts	Mathison	Oliv
5/4	Purdue	Taylor	Pyne	Mitchell	Cerny	Brenczewski	Tibbitts	Mathison	Stadler	Oliv
5/5	Purdue	Taylor	Pyne	Mitchell	Cerny	Brenczewski	Tibbitts	Mathison	Stadler	Oliv
5/10	Nebraska	-	-	-	-	-	-	-	-	-
5/11	Nebraska	-	-	-	-	-	-	-	-	
5/12	Nebraska	-	-	-	-	-	-	-	-	
5/14	Louisville	-	-	-	-	-	-	-	-	
5/16	Michigan	-	-	-	-	-	-	-	-	
5/17	Michigan		-			-	-			
5/18	Michigan	-	-	-	-	-	-	-	-	



Redshirt senior outfielder Morgan Colopy

CAREER GAMES PLAYED AT INDIANA (Offense, min. 60 apps.)


Player	GP/GS
Carter Mathison	169/165
Brock Tibbitts	155/153
Josh Pyne	166/165
Morgan Colopy	132/82
Sam Murrison	101/34
Tyler Cerny	106/104
Devin Taylor	101/98

CAREER GAMES PLAYED AT INDIANA (Pitching, min. 20 apps.)

Player	APP/GS
Ty Bothwell	60/21
Ryan Kraft	57/4
Brayden Risedorph	41/10
Grant Holderfield	34/2
Connor Foley	30/10
Seti Manase	21/14
Ethan Phillips	29/11
Evan Whiteaker	21/2

Ψ

					LINEUP NOTES					
AME_RV	GAME DEFENSIVE STARTERS									
ate	Opponent	C	1B	2B	3B	SS	LF	CF	RF	
2/16	Duke	Stadler	Tibbitts	Burckel	Pyne	Cerny	Taylor	Mathison	Colopy	Shep
/17	Coastal Carolina	Stadler	Tibbitts	Burckel	Pyne	Cerny	Taylor	Mathison	Colopy	Sher
/18	George Mason	Tibbitts	Shepard	Burckel	Pyne	Cerny	Taylor	Mathison	Colopy	Se
/20	Miami (Ohio)	Tibbitts	Brenczewski	Burckel	Pyne	Cerny	Taylor	Mathison	Wiggins	Se
/23	Baylor	Stadler	Tibbitts	Burckel	Pyne	Cerny	Taylor	Mathison	Colopy	S
/24	Baylor	Stadler	Tibbitts	Burckel	Pyne	Cerny	Taylor	Mathison	Colopy	S
/25	Baylor	Tibbitts	Brenczewski	Burckel	Pyne	Cerny	Taylor	Mathison	Colopy	Mit
/27	Purdue Fort Wayne	Tibbitts	Brenczewski	Carlson	Pyne	Cerny	Taylor	Colopy	Mitchell	Math
/1	Alabama	Stadler	Tibbitts	Burckel	Pyne	Cerny	Taylor	Mathison	Mitchell	Brencze
/2	Dallas Baptist	Tibbitts	Brenczewski	Burckel	Pyne	Cerny	Taylor	Mathison	Mitchell	
/3	Arizona	Tibbitts	Brenczewski	Burckel	Pyne	Cerny	Taylor	Mathison	Colopy	Mit
/6	Northern Kentucky	Stadler	Tibbitts	Burckel	Pyne	Cerny	Taylor	Colopy	Mitchell	Math
/9	Troy	Stadler	Tibbitts	Burckel	Pyne	Cerny	Taylor	Mathison	Mitchell	Wio
/10	Troy	Tibbitts	Brenczewski	Burckel	Pyne	Cerny	Taylor	Mathison	Colopy	Mit
/10	Troy	Stadler	Tibbitts	Burckel	Pyne	Cerny	Taylor	Mathison	Mitchell	
/12	Vanderbilt	Tibbitts	Brenczewski	Burckel	Pyne	Cerny	Colopy	Mathison	Mitchell	1
/13	Illinois State	Stadler	Tibbitts	Oliver	Pyne	Cerny	Taylor	Mathison	Mitchell	
/15	Belmont	Stadler	Tibbitts	Oliver	Pyne	Cerny	Taylor	Mathison	Mitchell	
/16	Belmont	Tibbitts	Brenczewski	Oliver	Pyne	Cerny	Союру	Mathison	Mitchell	St
/17	Belmont	Tibbitts	Brenczewski	Oliver	Pyne	Cerny	Taylor	Mathison	Colopy	Mit
/19	Indiana State	Stadler	Tibbitts	Oliver	Pyne	Cerny	Taylor	Colopy	Mitchell	Mat
/22	Illinois	Stadler	Tibbitts	Oliver	Pyne	Cerny	Taylor	Mathison	Colopy	Mit
23	Illinois	Tibbitts	Brenczewski	Oliver	Pyne	Cerny	Taylor	Mathison	Mitchell	9
/24	Illinois	Tibbitts	Brenczewski	Oliver	Pyne	Cerny	Taylor	Mathison	Colopy	Mit
/26	Middle Tennessee	Tibbitts	Brenczewski	Oliver	Pyne	Cerny	Taylor	Mathison	Colopy	Mit
/28	Butler	Stadler	Tibbitts	Oliver	Pyne	Cerny	Taylor	Mathison	Mitchell	Brencze
/29	Butler	Tibbitts	Brenczewski	Oliver	Pyne	Cerny	Taylor	Mathison	Mitchell	Wig
/30	Butler	Tibbitts	Brenczewski	Oliver	Pyne	Cerny	Taylor	Mathison	Mitchell	Wig
/30	Butler	Stadler	Tibbitts	Oliver	Pyne	Cerny	Taylor	Mathison	Mitchell	Wig
/2	Indiana State	Tibbitts	Brenczewski	Oliver	Pyne	Cerny	Taylor	Mathison	Mitchell	Wig
/5	Maryland	Stadler	Brenczewski	Oliver	Pyne	Cerny	Taylor	Mathison	Mitchell	Wi
/6	Maryland	Stadler	Brenczewski	Oliver	Pyne	Cerny	Taylor	Mathison	Mitchell	Wig
/7	Maryland	Stadler	Brenczewski	Oliver	Pyne	Cerny	Taylor	Mathison	Mitchell	Wig
/12	Penn State	Stadler	Brenczewski	Oliver	Pyne	Cerny	Taylor	Mathison	Mitchell	
/13	Penn State	Stadler	Brenczewski	Oliver	Pyne	Cerny	Taylor	Mathison	Mitchell	Wi
/14	Penn State	Stadler	Brenczewski	Oliver	Pyne	Cerny	Taylor	Mathison	Mitchell	Wi
/16	Evansville	Schuyler	Brenczewksi	Oliver	Pyne	Cerny	Taylor	Mathison	Mitchell	Wig
/20	Minnesota	Stadler	Brenczewski	Oliver	Pyne	Cerny	Taylor	Mathison	Mitchell	Wi
/21	Minnesota	Stadler	Brenczewski	Oliver	Pyne	Cerny	Taylor	Mathison	Mitchell	2
/21	Minnesota	Stadler	Brenczewski	Oliver	Pyne	Cerny	Taylor	Mathison	Mitchell	
/24	Ball State	Schuyler	Brenczewski	Oliver	Pyne	Cerny	Taylor	Mathison	Mitchell	St
26	Rutgers	Stadler	Brenczewski	Oliver	Pyne	Cerny	Taylor	Mathison	Mitchell	0
27	Rutgers	Stadler	Brenczewski	Oliver	Pyne	Cerny	Taylor	Mathison	Mitchell	0
/28	Rutgers	Stadler	Brenczewski	Oliver	Pyne	Cerny	Taylor	Mathison	Mitchell	9
/3	Purdue	Stadler	Tibbitts	Oliver	Pyne	Cerny	Taylor	Mathison	Mitchell	Brencze
/4	Purdue	Stadler	Tibbitts	Oliver	Pyne	Cerny	Taylor	Mathison	Mitchell	Brencze
/5	Purdue	Stadler	Tibbitts	Oliver	Pyne	Cerny	Taylor	Mathison	Mitchell	Brencze
/10	Nebraska	-	-	-	-	-	-	-	-	
/11	Nebraska	-	-	-	-	-	-	-	-	
/12	Nebraska	-	-	-	-	-	-	-	-	
/14	Louisville	-	-	-	-	-	-	-	-	
/16	Michigan	-	-	-	-	-	-	-	-	
/17	Michigan	-	-	-	-	-	-	-	-	
/18	Michigan	-	-	-	-	-	-	-	-	



Sophomore infielder Tyler Cerny

2024 PITCHING APPEARANCES

2024 PITCHING APPEAR	ANCES		
Player	GP/GS	IP	Strikeouts
Connor Foley	10/10	47.2	67
Brayden Risedorph	16/5	37.1	43
Ryan Kraft	11/0	17.1	17
Grant Holderfield	9/0	10.2	14
Ethan Phillips	14/9	27.1	28
Jack Moffitt	13/1	20.1	20
Evan Whiteaker	8/0	11.0	11
Drew Buhr	16/0	31.2	39
Ty Bothwell	13/6	61.0	62
Jacob Vogel	15/0	17.2	19
Ryan Rushing	9/0	11.0	10
Julian Tonghini	14/1	24.2	27
Seth Benes	5/2	5.0	6
Eli Shaw	9/0	9.0	12
Seti Manase	7/0	9.0	8
Aydan Decker-Petty	12/1	26.0	23
Cooper Katskee	3/0	3.1	6
Brandon Keyster	16/2	16.0	16
Ty Rybarczyk	9/9	21.0	25

2024 OFFENSIVE APPEARANCES

2024 OFFENSIVE APPE	ARANCES		
Player	GP/GS	Batting Avg.	Hits
Brock Tibbitts	33/33	.333	42
Devin Taylor	46/46	.356	67
Josh Pyne	47/47	.299	58
Carter Mathison	47/47	.242	44
Tyler Cerny	47/47	.329	68
Nick Mitchell	41/41	.359	56
Brandon Burckel	24/15	.114	4
Joey Brenczewski	40/34	.356	47
Andrew Wiggins	29/13	.311	14
Jake Stadler	38/31	.278	30
Jasen Oliver	35/31	.286	34
TJ Schuyler	13/2	.000	0
AJ Shepard	3/3	.300	3
Hayden Carlson	10/1	.000	0
Morgan Colopy	24/17	.231	15
Cal Sefcik	22/9	.167	7
Sam Murrison	7/0	1.000	1
Austin Bode	17/6	.273	6

Ψ



Below is a listing of decisions (win or loss), holds and saves/blown saves from the Indiana bullpen in 2024.

NOTE: A hold occurs when a relief pitcher enters the game in a save situation and maintains the team's lead, while recording at least one out. In order for a pitcher to be credited with a hold one of two conditions must be met: 1) He enters with a lead of three runs or less and maintains that lead while recording at least one out. 2) He enters the game with the tying run on-deck, at the plate or on the bases, and records an out.

Opponent	Result	Pitcher	Line
Coastal Carolina	Win (1)	Bothwell, Ty	5.0 IP, 4 H, 2 ER, 3 K
George Mason	Win (1)	Manase, Seti	2.1 IP 1 H, 1 R, 2 K
-	Save (1)	Tonghini, Julian	3.0 IP, 1 H, 2 K
Miami (Ohio)	Win (1)	Holderfield, Grant	1.0 IP, 1 H
	Hold (1)	Buhr, Drew	1.1 IP, 1 H, 2 K
Baylor	Win (1)	Tonghini, Julian	3.2 IP, 1 H, 2 K
	Save (1)	Holderfield, Grant	2.0 IP, 1 H, 4 K
Baylor	Save (1)	Bothwell, Ty	3.0 IP, 3 H, 1 R, 3 K
Baylor	Win (1)	Kraft, Ryan	2.2 IP, 5 H, 1 R, 2 K
Purdue Fort Wayne	Loss (1)	Katskee, Cooper	1.2 IP, 4 H, 3 R, 4 K
Dallas Baptist	Win (2)	Bothwell, Ty	4.2 IP, 6 H, 3 R, 2 ER, 5 K
Arizona	Loss (1)	Holderfield, Grant	1.1 IP, 3 H, 6 ER, 3 BB, 1 K
Northern Kentucky	Save (2)	Tonghini, Julian	3.1 IP, 1 H, 4 K
Troy	Win (1)	Moffitt, Jack	3.2 IP, 2 H, 1 R, 0 ER, 4 K
	Save (1)	Kraft, Ryan	3.0 IP, 1 H, 1 R, 3 K
Troy	Loss (1)	Buhr, Drew	1.2 IP, 3 H, 3 R, 2 ER, 3 K
Belmont	Win (2)	Phillips, Ethan	1.0 IP, 2 H, 1 R, 1 ER, 2 K
Indiana State	Loss (3)	Risedorph, Brayden	1.1 IP, 4 H, 6 R, 6 ER, 2 K
Illinois	Loss (1)	Bothwell, Ty	3.0 IP, 3 H, 4 R, 4 ER, 2 BB, 0 K
Middle Tennessee	Save (1)	Risedorph, Brayden	2.0 IP, 1 H, 0 R, 0 ER, 6 K
Butler	Loss (4)	Risedorph, Brayden	2.2 IP, 2 H, 3 R, 3 ER, 2 BB, 2 K
Indiana State	Win (4)	Phillips, Ethan	2.0 IP, 2 H, 1 R, 1 ER, 4 K
Maryland	Hold (1)	Phillps, Ethan	0.2 IP, 0 H, 2 BB
	Hold (1)	Keyster, Brandon	0.1 IP, 0 H, 0 R
Maryland	Loss (5)	Risedorph, Brayden	0.1 IP, 2 H, 1 R, 1 ER, 1 K
Penn State	Win (1)	Risedorph, Brayden	2.0 IP, 2 H, 1 R, 1 ER, 2 K
Penn State	Save (1)	Decker-Petty, Aydan	4.1 IP, 3 H, 1 R, 1 ER, 6 K
Evansville	Loss (2)	Moffitt, Jack	0.2 IP, 1 H, 3 R, 3 ER, 2 BB
Minnesota	Save (2)	Kraft, Ryan	1.1 IP, 0 H, 0 R, 1 K
Rutgers	Hold (1)	Tonghini, Julian	3.0, 1 H, 0 R, 6 K
	Save (2)	Risedorph, Brayden	3.0 IP, 4 H, 1 R, 1 ER, 1 K
Rutgers	Win (1)	Buhr, Drew	5.0 IP, 4 H, 0 R, 4 K
Rutgers	Win (1)	Decker-Petty, Aydan	4.2 IP, 0 H, 1 R, 0 ER, 2 K
Purdue	Loss (6)	Risedorph, Brayden	2.1 IP, 3 H, 5 R, 3 ER, 2 K
Purdue	Win (6)	Bothwell, Ty	5.0 IP, 5 H, 1 R, 0 ER, 2 K
Purdue	Win (1)	Vogel, Jacob	4.0 IP, 2 H, 0 R, 0 ER, 1 K

	THE LAST TIME AN INDIANA TEAM
Won 15+ Consecutive Games	18 - March 10-April 6, 2013
Won 10+ Consecutive Games	12 - February 28-March 22, 2015
Won 10+ Consecutive Big Ten Games	10 - March 28-April 25, 2014
Won 5+ Consecutive Big Ten Games	6 - May 5-14, 2023
Lost 5+ Consecutive Games	5 - May 16-23, 2021
Lost 5+ Consecutive Big Ten Games	5 - May 16-23, 2021
Swept a Three-Game Series	Rutgers; April 26-28, 2024
at Home	Rutgers; April 26-28, 2024
on The Road	at Baylor, February 23-25, 2024
Swept a Non-Conference Three-Game Serie	s at Baylor, February 23-25, 2024
at Home	Ohio; April 21-23, 2023
on The Road	at Baylor, February 23-25, 2024
Swept a Three-Game Big Ten Series	Rutgers; April 26-28, 2024
at Home	Rutgers; April 26-28, 2024
on The Road	at Northwestern; May 5-7, 2023
Was Swept in a Three-Game Series	Maryland; April 28-30, 2023
at Home	Maryland; April 28-30, 202
on The Road	at Iowa; May 19-21, 2022
Was Swept in a Three-Game Non-Conferen	te Series at Troy; March 11-13, 2022
at Home	Minnesota ; April 22-23, 201
on The Road	at Troy; March 11-13, 2022
Was Swept in a Three-Game Big Ten Series	Maryland; April 28-30, 202
at Home	Maryland; April 28-30, 202
on The Road	at Iowa; May 19-21, 2022
Played An Extra-Inning Game	T, 7-7 (12 innings) - at Ball State; April 24, 2024
Won An Extra-Inning Game	W, 5-2 (12 innings) - at Northwestern; May 6, 2023
Lost An Extra-Inning Game	L, 5-6 (11 innings) – vs. Maryland; May 26, 2022 ‡
Played Consecutive Extra-Inning Games	April 2 & 4, 2017; Nebraska (T, 1-1; 11 innings), Ball State (W, 3-2; 11 innings
Played Three Consecutive Extra-Inning Games	March 15-17, 2011; vs. Jacksonville (W, 7-6; 10 innings), vs. UMass (W, 11-10; 11 innings), vs. Bucknell (L, 4-5; 10 innings)
Won Consecutive Games in Extra Innings	March 15-16, 2011; vs. Jacksonville (W, 7-6; 10 innings), vs. UMass (W, 11-10; 11 innings)
Won on a Walk-Off	W, 10-9 - Penn State; April 13, 2024
	Devin Taylor scored on a wild pitch in the ninth inning
Won Consecutive Games Via A Walk-Off	April 11 & 13, 2012; Indiana State (W, 8-7), Michigan State (W, 3-2)
	Chris Sujka RBI bunt single in the ninth inning
	Michael Basil scored on wild pitch in ninth inning

Threw a No-Hitter	McCade Brown (5 IP), Braydon Tucker (4 IP); Illinois, April 10, 2021
Held Opponent To 1 Hit	Minnesota; May 15, 2022
Held Opponent To 2 Hits	Purdue Fort Wayne; March 8, 2022
Struck Out 20+ Batters	21 - Ball State; April 18, 2018
Struck Out 15+ Batters	16 - Minnesota; April 20, 2024
Did Not Issue A Walk	Butler; March 29, 2024
Shut Out An Opponent	at Northwestern (4-0); May 5, 2023
at Home	lowa (2-0); April 8, 2023
on The Road	at Northwestern (4-0); May 5, 2023
Neutral Site Game	vs. Washington (1-0); March 18, 2019
Postseason Game	vs. Texas Southern (6-0); June 2, 2018 %
Back-To-Back Shutouts	2014 (Western Kentucky [1-0], Michigan State [7-0])
Three Straight Shutouts	March 24-26, 1988 (at Butler [14-0], at Rose-Hulman [10-0], at Rose-Hulman [2-0)
Four Straight Shutouts	April 6-10, 1937 (Carleton [8-0], DePauw [7-0], Miami (Ohio) [10-0], Miami (Ohio) [7-0])
Shut Out A Big Ten Opponent	at Northwestern (4-0); May 5, 2023
at Home	lowa (2-0); April 8, 2023
on The Road	at Northwestern (4-0); May 5, 2023
Neutral Site	vs. Michigan (5-0); May 22, 2014 #

GOING YARD

Ψ

Below is a listing of home runs for the 2024 season, including some exapneded data when available.

Game	Name	Inning	On Base	Distanc
1	Cerny, Tyler	6	1	364 fee
1	Mathison, Carter	7	1	402 fee
2	Burckel, Brandon	8	0	350 fee
2	Shepard, AJ	9	1	398 fee
3	Shepard, AJ	3	1	385 fee
3	Colopy, Morgan	3	0	372 fee
3	Mathison, Carter	8	2	418 fee
4	Pyne, Josh	3	2	402 fee
5	Colopy, Morgan	3	1	410 fee
6	Taylor, Devin	3	0	403 fee
6	Colopy, Morgan	4	0	355 fee
7	Taylor, Devin	1	1	398 fee
7	Tibbitts, Brock	3	0	423 fee
7	Colopy, Morgan	7	3	357 fee
, 7	Taylor, Devin	8	0	411 fee
8	Mathison, Carter	8	2	423 fee
12	Wiggins, Andrew	3	1	423100
12	Stadler, Jake	5	1	410 fee
13	Mitchell, Nick	1	0	406 fee
14	Mathison, Carter	3	1	348 fee
14	Taylor, Devin	7	1	335 fee
15	Mathison, Carter	4	1	418 fee
19	Cerny, Tyler	3	2	456 fee
19	Tibbitts, Brock	7	1	386 fee
20	Cerny, Tyler	7	1	350 fee
25	Oliver, Jasen	3	2	360 fee
25	Oliver, Jasen	8	2	
25	Murrison, Sam	8	2	410 fee
25	Mathison, Carter	8	2	387 fee
27	Cerny, Tyler	5	1	427 fee
27	Taylor, Devin	5	0	422 fee
27	Tibbitts, Brock	6	1	122100
28	Wiggins, Andrew	1	1	433 fee
28	Mitchell, Nick	2	3	426 fee
28	Cerny, Tyler	3	2	379 fee
28	Taylor, Devin	5	0	375 fee
		5	-	
28	Oliver, Jasen		2	412 fee
30	Cerny, Tyler	4	3	369 fee
30	Pyne, Josh	6	1	
30	Mathison, Carter	7	0	436 fee
32	Mitchell, Nick	1	2	385 fee
32	Pyne, Josh	6	2	338 fee
33	Taylor, Devin	4	0	390 fee
35	Wiggins, Andrew	7	1	431 fee
36	Brenczewski, Joey	2	3	410 fee
36	Mathison, Carter	2	0	409 fee
36	Brenczewski, Joey	4	0	420 fee
38	Mathison, Carter	6	1	396 fee
40	Cerny, Tyler	1	2	430 fee
40	Oliver, Jasen	7	2	395 fee
40	Taylor, Devin	7	1	414 fee
42	Brenczewski, Joey	1	2	361 fee
42		7	1	428 fee
	Sefcik, Cal			
42	Mitchell, Nick	7	1	351 fee
43	Taylor, Devin	1	0	444 fee
43	Taylor, Devin	4	0	382 fee
43	Mathison, Carter	8	1	368 fee
44	Mathison, Carter	2	1	451 fee
44	Cerny, Tyler	2	3	399 fee
44	Sefcik, Cal	2	1	402 fee
	Taylor, Devin	5	0	433 fee
44				
	Mitchell, Nick	6	1	351 fee
44 44 45	Mitchell, Nick Taylor, Devin	6 8	1	351 fee 433 fee

ψ

THE LAST TIME AN INDIANA BATTER HAD..

Hit for the Cycle	Josh Phegley; Valparaiso, March 2, 2008
Walk-Off Hit	Morgan Colopy (2-run HR); Iowa, April 8, 2023
Walk-Off Home Run	Morgan Colopy (2-run HR); Iowa, April 8, 2023
8+ At-Bats	8 - Jeremy Houston; Ball State, April 18, 2018
5 Hits	5 - Phillip Glasser; Bellarmine, March 11, 2023
4+ Hits	4 - Joey Brenczewski; Penn State, April 14, 2024
2+ Hits In An Inning	Carter Mathison (bottom seventh; single and single); Baylor, Feb. 25, 2024
6 Runs Scored	6 - Phillip Glasser; Purdue, May 12, 2023
5+ Runs Scored	5 - Nick Mitchell; Maryland, April 5, 2024
4+ Runs Scored	5 - Nick Mitchell; Maryland, April 5, 2024
3+ Doubles	3 - Phillip Glasser; Kentucky, March 15, 2022
2+ Triples	2 - Casey Rodriguez; College of Charleston, February 28, 2015
4 Home Runs	4 - Byron Bradley; Tri-State, March 5, 1992
3+ Home Runs	3 - Grant Richardson; Maryland, March 30, 2019
2+ Home Runs	2 - Devin Taylor; Rutgers, April 27, 2024
Inside-The-Park Home Rur	
Pinch Hit Home Run	Andrew Wiggins (3rd inning, 2-run HR); Northern Kentucky, March 6, 2024
Leadoff Home Run (Top or	
2+ HR In An Inning	Hunter Jessee (bottom sixth; solo HR & 3-run HR); Purdue, May 12, 2023
Hit a Grand Slam	Joey Brenczewski; Penn State, April 14, 2024
A Walk-Off Grand Slam	Logan Kaletha; vs. South Alabama, February 18, 2018
10+ RBIs	Never
9+ RBIs	9 - Mike Smith; Milwaukee, March 1, 1992
8+ RBIs	8 - Jasen Oliver; Minnesota - 2, April 21, 2024
7+ RBIs	8 - Jasen Oliver; Minnesota - 2, April 21, 2024
15+ Total Bases	15 - Josh Phegley; at Northwestern, March 24, 2007
10+ Total Bases	11 - Devin Taylor; Rutgers, April 27, 2024
5+ Walks	5 - Logan Sowers; Ball State, April 18, 2018
4+ Walks	4 - Nick Mitchell; Belmont, March 17, 2024
3+ Walks	3 - Jake Stadler; Maryland, April 6, 2024
4+ Stolen Bases	4 - Micah Johnson; Evansville, March 27, 2011
3+ Stolen Bases	3 - Tyler Cerny; Butler, February 28, 2023
Stole Home	Carter Mathison; Illinois, March 23, 2024

THE LAST TIME AN INDIANA PITCHER HAD...

N/A
McCade Brown (5 IP), Braydon Tucker (4 IP); Illinois, April 10, 2021
Mark Gramer (7 IP); Rose-Hulman, April 25, 1984
Bradley Brehmer; vs. Illinois, May 27, 2022 #
Kyle Hart (9.0 IP); Georgia Southern, April 21, 2012
Kyle Hart (9.0 IP); Georgia Southern, April 21, 2012
Tyler Tufts (7.0 IP); at Penn State, April 29, 2006
Pauly Milto (9.0 IP); vs. Texas Southern, June 2, 2018 %
Tyler Tufts (7.0 IP); at Penn State, April 29, 2006
Tyler Tufts (7.0 IP); at Penn State, April 29, 2006
Pauly Milto (9.0 IP); vs. Texas Southern, June 2, 2018 %
16 - McCade Brown; Penn State, March 13, 2021
16 - McCade Brown; Penn State, March 13, 2021
13 - Ty Bothwell; Minnesota, April 21, 2024



Morgan Colopy hits a walk-off home run against lowa in 2023.

THE LAST TIME AN INDIANA OFFENSE..

Scored 40+ Runs	45 - Butler; April 11, 1896
Scored 30+ Runs	30 - IU-Southeast; April 30, 1997
Scored 25+ Runs	26 - Purdue; May 12, 2023
Scored 20+ Runs	22 - Butler - 1; March 30, 2024
Scored 15+ Runs	18 - Rutgers; April 28, 2024
Scored 10+ Runs In An Inning	11 (7th inning) - Indiana State; March 21, 2023
Scored 9+ Runs In An Inning	9 (2nd inning) - Rutgers; April 28, 2024
Scored 8+ Runs In An Inning	8 (6th Inning) - Rutgers; April 28, 2024
Had 30+ Hits	N/A
Had 25+ Hits	25 - Purdue; May 12, 2023
Had 20+ Hits	20 - Butler - 1; March 30, 2024
Had 20+ Hits in Back-to-Back Games	N/A
Had 9+ Home Runs	9 - at Maryland; March 30, 2019
Had 8+ Home Runs	8 - Purdue; May 12, 2023
Had 7+ Home Runs	8 - Purdue; May 12, 2023
Had 6+ Home Runs	8 - Purdue; May 12, 2023
Had 5+ Home Runs	5 - Rutgers; April 28, 2024
Hit Back-To-Back Home Runs	5th Inning, Tyler Cerny (two-run) and Devin Taylor (solo) - Butler - 1; March 30, 2024
Hit Back-To-Back-To-Back Home Runs	
5	Murrison (solo) and Carter Mathison (solo) - Middle Tennessee; March 26, 2024
Had 3+ Triples	3 - vs. Valparaiso; March 2, 2008
Had 9+ Doubles	9 - Kentucky; March 15, 2022
Had 8+ Doubles	9 - Kentucky; March 15, 2022
Had 7+ Doubles	7 - Miami (Ohio); February 20, 2024
Had 6+ Doubles	6 - Maryland; April 5, 2024
Had 15+ Walks	16 - Ball State; April 18, 2018
Had 10+ Walks	11 - Maryland; April 6, 2024
Had 10+ Stolen Bases	12 - Indiana State; April 18, 2006
Had 9+ Stolen Bases	9 - at North Florida; March 14, 2007
Had 8+ Stolen Bases	8 - Butler; February 28, 2023
Didn't Strikeout in a Game	Iowa; April 1, 2012
Had Two or Fewer Strikeouts	1 - Butler; March 29, 2024
Was Shut Out	vs. Alabama (0-12); March 1, 2024
at Home	Penn State (0-3); April 5, 2019
on The Road	at Indiana State (0-4); April 4, 2023

THE LAST TIME AN INDIANA DEFENSE HAD...

Turned 5+ Double Plays	6 - at Michigan State; May 17, 2008
Turned 4+ Double Plays	4 - vs. Texas A&M June 3, 3018 %
Turned 3+ Double Plays	3 - at Illinois-2; April 15, 2023
Turned A Triple Play	vs. Radford; May 30, 2015 %
Had 5+ Errors	5 - vs. Nebraska; May 8, 2021
Had 4+ Errors	4 - at Purdue; May 3, 2024
Threw Out 4 Base Runners	4 - Northern Illinois; March 17, 2018
Threw Out 3 Base Runners	3 - at Texas; February 26, 2023



BART KAUFMAN FIELD

Bart Kaufman Field Dedication: April 27, 2013 Capacity: 2,500

On August 19, 2011, the Indiana University Board of Trustees approved plans for a new baseball—softball complex. These new fields would be located just north of Assembly Hall, near the intersection of the 45/46 bypass and Fee Lane.


The new baseball field would replace Sembower Field, which had been the Hoosiers' home field since 1951. On February 15, 2012, Indiana University announced that the new baseball field would be named after Bart Kaufman, CEO of the Indianapolis-based Kaufman Financial Corporation, and an Indiana baseball alumnus. This announcement came after Kaufman pledged \$2.5 million to the construction of a new stadium.

Construction began on Bart Kaufman Field in May 2012, and was finished in March 2013; the stadium was formally dedicated on April 27 of that year. The Hoosiers' first game in the stadium was March 20, 2013, with a 15–1 win over Miami University. On December 19, 2017, Indiana University Athletics announced plans to install an LED video scoreboard, beyond the outfield wall. The size of the new scoreboard is estimated to be 26.8 feet (8.16 m) high by 48.7 (14.84 m) feet wide.


Installation of the new scoreboard was completed prior to the start of the 2018 season, with it being utilized for the Hoosiers' home opener on March 6, 2018, against Cincinnati.

The facility has a clubhouse and locker room, training area and team rooms, indoor and outdoor hitting cages, turf field, press box, lights for night play, bench and stadium chair seating, entry plaza, picnic area, concessions and restrooms.

The stadium hosted an NCAA Regional in its first two years of existence; it marked the first two times the IU baseball program has played tournament games on campus. Bart Kaufman Field hosted its first Big Ten baseball tournament from May 24 to 28, 2017.



Phillip Glasser vs. top-10 Louisville in 2023



Carter Mathison celebrates a win over Minnesota in 2022.

RECORDS

BART KAUFMAN FIELD ATTENDANCE RECORDS (all games)

DART RAOTMAN TILLD ATTENDANCE RECORDS (un guines)				
Rank	Attendance	Opponent	Date	
1.	4,312	Stanford\$	5/31/14	
2.	4,125	Youngstown State\$	5/30/14	
3.	3,862	Purdue	5/4/14	
4.	3,661	Purdue	5/3/14	
5.	3,524	Stanford\$	6/1/14	
б.	3,328	Rutgers	4/11/14	
7.	3,248	Minnesota	5/17/14	
8.	3,214	Austin Peay\$	6/2/13	
9.	3,193	Ohio State	5/15/15	
10.	3,101	Morehead State	4/12/14	
11.	3,077	Louisville	5/16/17	
12.	3,045	Valparaiso	5/31/13	
13.	3,003	Purdue	5/2/14	
14.	2,969	Penn State	4/6/19	
15.	2,961	Michigan State	4/19/14	
16.	2,918	Illinois	5/13/16	
17.	2,911	Cal State Fullerton	3/15/15	
18.	2,882	Kentucky	5/8/18	
19.	2,813	Rutgers	4/2/15	
20.	2,783	Xavier	5/7/17	

BART KAUFMAN FIELD ATTENDANCE RECORDS (Big Ten only)

Rank	Attendance	Opponent	Date
		Purdue	5/4/14
1.	3,862		
2.	3,661	Purdue	5/3/14
3.	3,328	Rutgers	4/11/14
4.	3,248	Minnesota	5/17/14
5.	3,193	Ohio State	5/15/15
6.	3,003	Purdue	5/2/14
7.	2,969	Penn State	4/6/19
8.	2,961	Michigan State	4/19/14
9.	2,918	Illinois	5/13/16
10.	2,813	Rutgers	4/2/15

NOTE (\$): NCAA Regional